Introduction to MS Dynamics NAV IX. (Transfers Orders)

Ing.J.Skorkovský,CSc.

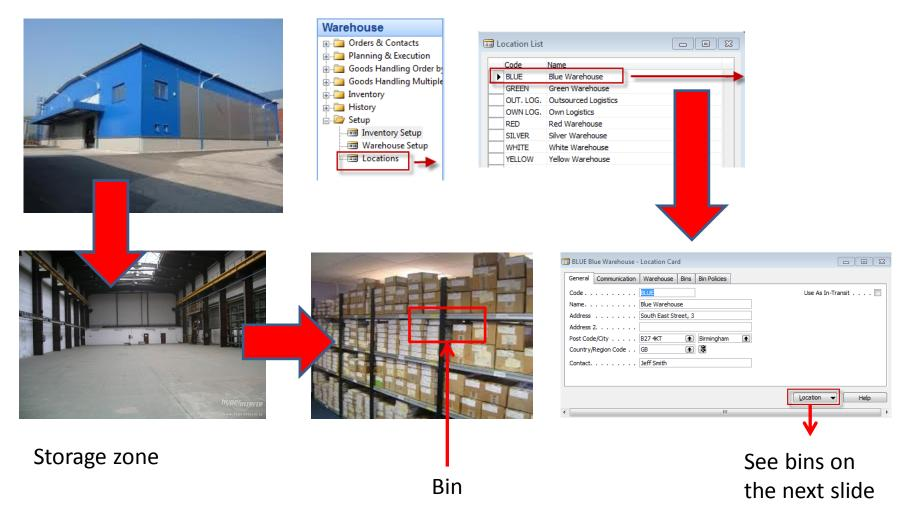
MASARYK UNIVERSITY BRNO, Czech Republic Faculty of economics and business administration Department of corporate economy

Transfers and locations

- Benefits
 - Direct control of transfers : where (locations)do we have what (items) at any moment..
 - Responsibility of workers in warehouse (Pickers and Pullers)
 - Responsibility of drivers
 - Setup enables item tracking (batches, lots)
 - Better calculation of transport times due to specification of inbound and outbound handling times as well as time of delivery depending on setup of shipping agent services

Locations and bins I.

Storage hall (Location)



Location White and its bins

I Location WHITE Item LS-75 - Bin Content

Bin Code	Bin Type Code	Zone Code	Bin Ranking	Fixed	Default	Item No.	Quantity
S-01-0001			0	~	~	LS-75	
W-01-0001	PUTPICK	PICK	100	~		LS-75	
W-01-0002	PUTPICK	PICK	90	~		LS-75	
W-05-0001	PUT AWAY	BULK	60			LS-75	1
W-05-0010	PUT AWAY	BULK	50	~		LS-75	
W-05-0011	PUT AWAY	BULK	50	~		LS-75	
W-09-0001	SHIP	SHIP	200			LS-75	10

Code	Description	Empty
W-01-000		[
W-01-000		*
W-01-000		~
W-02-000		
W-02-000		✓
W-02-000		
W-03-000		

General Communication	Warehouse Bins Bin Policies	
Code	WHITE	Use As In-Transit 🕅
Name	White Warehouse	
Address	Merrily Grove Avenue 6, 2	•
Address 2		
Post Code/City	WC1 2GS 🚯 West End Lane 🕥	•
Country/Region Code	GB 💼 🖏	
Contact		
		Location V Help

Basic warehouse movements

Put-away

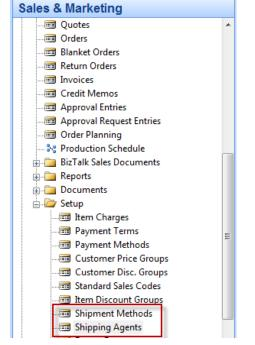



Locations and basic setup shipment

General	Communicat	ion	Warehouse	Bins	Bin Policies	
Code			BLUE			
Name			Blue Warehou	se		
Address			South East Str	reet, 3		
Address	2					
Post Cod	e/City		827 4K T	٦	Birmingham	1
Country/	Region Code		GB	٦		
Contact.			Jeff Smith			



General Communication Warehouse Bins Bin Policies	
Require Receive	Default Bin Selection
Require Shipment	Outbound Whse. Han 2D
Require Put-away 🔲	Inbound Whse. Handli 1D
Use Put-away Worksheet	Base Calendar Code 👔
Require Pick 🔲	Customized Calendar . No
Bin Mandatory	Use Cross-Docking





Sales and Marketing Setup)

Shipment methods

Code	Description
CFR	Cost and Freight
CIF	Cost Insurance and Freight
CIP	Carriage and Insurance Paid
CPT	Carriage Paid to
DAF	Delivered at Frontier
DDP	Delivered Duty Paid
DDU	Delivered Duty Unpaid
DELIVERY	DELIVERY
DEQ	Delivered ex Quay
DES	Delivered ex Ship
EXW	Ex Warehouse
FAS	Free Alongside Ship
FCA	Free Carrier
FOB	Free on Board
PICKUP	Pickup at Location



Line

Help

Shipment agents

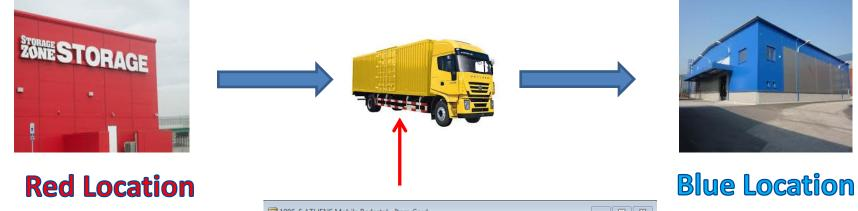
Code	Name	Internet Address
DHL	DHL Systems, Inc.	www.dhl.com/track/track.post-track?a
FEDEX	Federal Express Corporation	www.fedex.com/cgi-bin/track_it?trk_n
OWN LOG.	Own Logistics	
UPS	United Parcel Service of America, Inc.	wwwapps.ups.com/tracking/tracking.c

Agent services and Transfer routes

Code	Description	Agent services		Base Calendar Code	Customized Calendar
NEXT DAY	Next day delivery		1D		No
STANDARD	Standard delivery		2D		No

Warehouse								
Planning & Execution								
Image: Transfer Orders Image: Transfer Orde		Transfe	r Rou	tes				
Pick Worksheets								
Pick Worksheets Movement Worksheets	Transfer	. Transfer-from Name	BLUE	GREEN	RED	SILVER	WHITE	YELLOW
	Transfer	. Transfer-from Name Blue Warehouse	BLUE	GREEN	RED OUT. LOG.	SILVER	WHITE OWN LOG.	YELLOW
			BLUE	GREEN		SILVER		
Movement Worksheets Item Reclass. Journals Page Reports Documents Setup Inventory	BLUE	Blue Warehouse	BLUE OUT, LOG,	GREEN	OUT. LOG.	SILVER	OWN LOG.	OUT. LOG.
Movement Worksheets Item Reclass. Journals For the second s	BLUE GREEN	Blue Warehouse Green Warehouse		GREEN	OUT. LOG.	SILVER	OWN LOG.	OUT. LOG.
mem Movement Worksheets mem Item Reclass. Journals mem Reports mem Documents for the Setup Inventory	BLUE GREEN RED	Blue Warehouse Green Warehouse Red Warehouse		GREEN	OUT. LOG.	SILVER	OWN LOG.	OUT. LOG.

Transfer order



1906-S ATHENS Mobile Pedestal - Item Card	
General Invoicing Replenishment Planning Foreign Trade Ite	em Tracking E-Commerce Warehouse
No	Search Description ATHENS MOBILE
Description ATHENS Mobile Pedestal	Inventory
Base Unit of Measure PCS	Qty. on Purch. Order 50
Bill of Materials	Qty. on Prod. Order 0
Shelf No	Qty. on Component Lines 0
Automatic Ext. Texts	Qty. on Sales Order 33
Created From Nonstoc	Qty. on Service Order 0
Item Category Code	Service Item Group
Product Group Code	Blocked
	Last Date Modified 11.12.10
Item ▼ Sales ▼ Pu	urchases 🔻 Functions 👻 Help

Item by Location (from button Item)

1	🗈 1906-S ATHENS Mobile Pedestal - Items by Location 📃 🖂								
Op	Options								
	Show Items in Transit Show Column Name								
No. Description BLUE GREEN RED SILVER WHITE YELLOW									
	Z100	Lever	0	0	2	0	0	▲ 0	
	1896-S	ATHENS Desk	2	49	11	0	12	160	
	1900-S	PARIS Guest Chair, black	52	41	46	0	0	160	
₽	1906-S	ATHENS Mobile Pedestal	70	88	56	0	0	0	
-	1908-S	LONDON Swivel Chair, blue	234	57	14	0	0	0	
	1920-S	ANTWERP Conference Table	31	65	10	0	7	0	
	1924-W	CHAMONIX Base Storage Unit	1	8	2	0	0	15	
	1928-S	AMSTERDAM Lamp	149	-19	55	0	0	97	
	1928-W	ST.MORITZ Storage Unit/Drawers	4	23	-1	0	0	41	
	1936-S	BERLIN Guest Chair, yellow	46	46	50	0	0	0	
	1952-W	OSLO Storage Unit/Shelf	9	-1	7	0	0	0	
	1960-S	ROME Guest Chair, green	145	0	24	0	0	0 =	
	1964-S	TOKYO Guest Chair, blue	58	60	29	0	0	0	
	1964-W	INNSBRUCK Storage Unit/G.Door	16	27	-2	0	0	8	
	1968-S	MEXICO Swivel Chair, black	235	14	15	0	0	0	
	1968-W	GRENOBLE Whiteboard, red	0	4	4	0	0	10	
	1972-S	MUNICH Swivel Chair, yellow	35	-1	-4	0	0	90 👻	

Transfer Order

General Transfer-from Transfer-to Foreign Trade	
No 1011 🖉	Posting Date 09.09.12
Transfer-from Code RED 👔	Department Code SALES
Transfer-to Code BLUE	Project Code
In-Transit Code OUT. LOG.	Assigned User ID
	Status Open

Item No. Descripti	n	Quantity	Reserved Quantity Inbnd.	Reserved Quantity Shipped	Unit of Measure Code	Qty. to Ship	Quantity Shipped	Qty. to Receive	-	Shipment Date	Receipt Date
▶ 1896-S ATHENS	Desk	1			PCS	1				09.09.12	11.09.12

General Transfer-from Transfer-to Foreign Trade		General Transfer-from Transfer-to Foreign Trade	
Transfer-from Name 2 Transfer-from Address . Main Ashford Street, 2 Transfer-from Address 2. Transfer-from Post Co TN27 6YD Ashford Transfer-from Contact Carole Poland	Shipment Date 09.09.12 Outbound Whse. Hand	General Transfer-to Name	Receipt Date 11.09.12 Inbound Whse. Handli 1D

Next day (1 D) + Inbound Whse.Handling Time (1D) = 2D -> 9.9.12 + 2D = 11.9.2012

Posting TO (2 times F11)

2	t Dynamics 🕅											
Item No.	Description	Quantity	Reserved Quantity Inbnd.	Reserved Quantity Shipped	Reserved Quantity Outbnd.	Unit of Measure Code	Qty. to Ship	Quantity Shipped	Qty. to Receive	Quantity Received	Shipment Date	Receipt Date
1896-S	ATHENS Desk		1			PCS			1	1	09.09.1	2 11.09.12

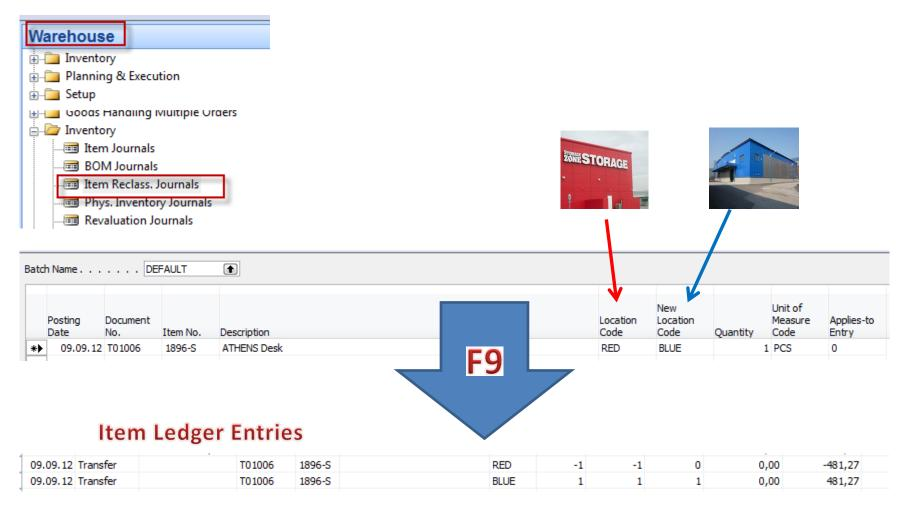


Item Ledger Entries

26.01.12 Sale	Sales Shipment	102035 1	1896-S	RED	-1	-1	0	649,40	-481,27
26.01.12 Sale	Sales Shipment	102035 1	1896-S	RED	-1	-1	0	649,40	-481,27
09.09.12 Transfer	Transfer Shipment	108006 1	1896-S	RED	-1	-1	0	0,00	-481,27
09.09.12 Transfer	Transfer Shipment	108006 1	1896-S	OUT	1	1	0	0,00	481,27
09.09.12 Transfer	Transfer Receipt	109003 1	1896-S	OUT	-1	-1	0	0,00	-481,27
09.09.12 Transfer	Transfer Receipt	109003 1	1896-S	BLUE	1	1	1	0,00	481,27

The time is same instead of having two dates 9.9.12 and 11.9.12. The reason is as follows : both movement were posted at same date !!

Transfer by use of Item Reclass.Journal



End of the section

