MS Dynamics – nothing simpler



Jaromír Skorkovský

Training Manager

Anytime

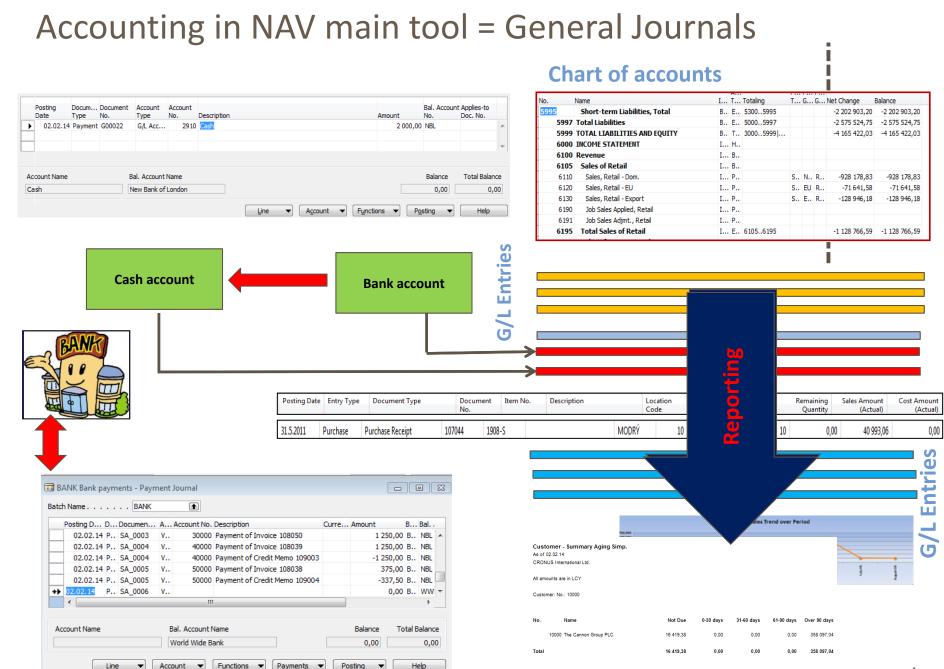
Agenda – concise screening of MS Dynamics NAV

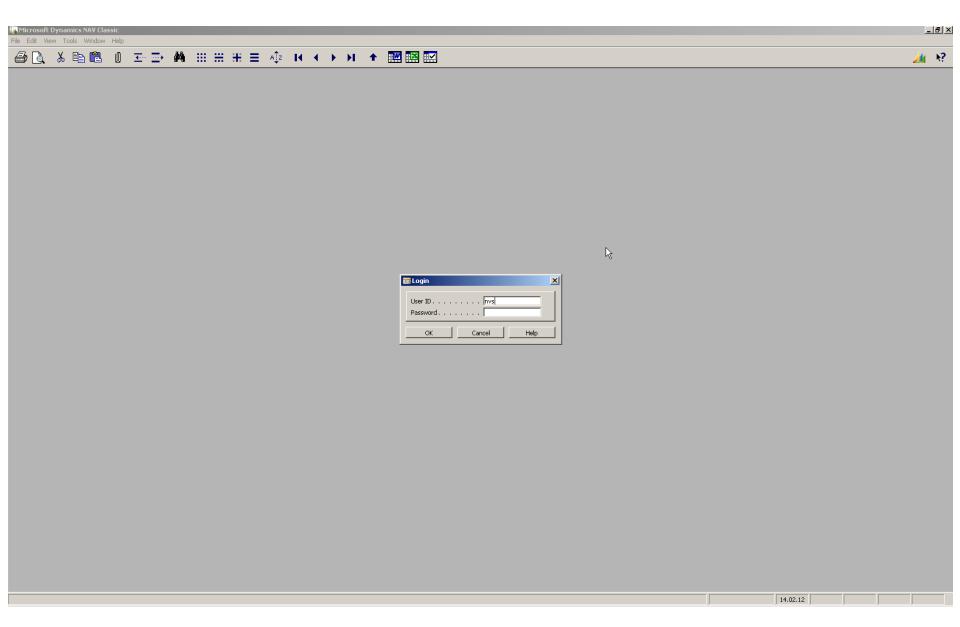
- Short Live introduction—sales-replenishment-purchase-general ledger(International world wide demo database -WW)
- PWP Nothing simpler form sequences and basic logic
- Live system (www database Financial Management)
 - Chart of accounts structure entries->Navigation
 - Budget
 - Setup Posting Group ->main setup in order to ensure proper and simple booking in the background of NAV
- Reporting standard
- Accounting Schedules reason, type of reports,...
- MS Dynamics Role Tailored Client live show principles
- Discussion

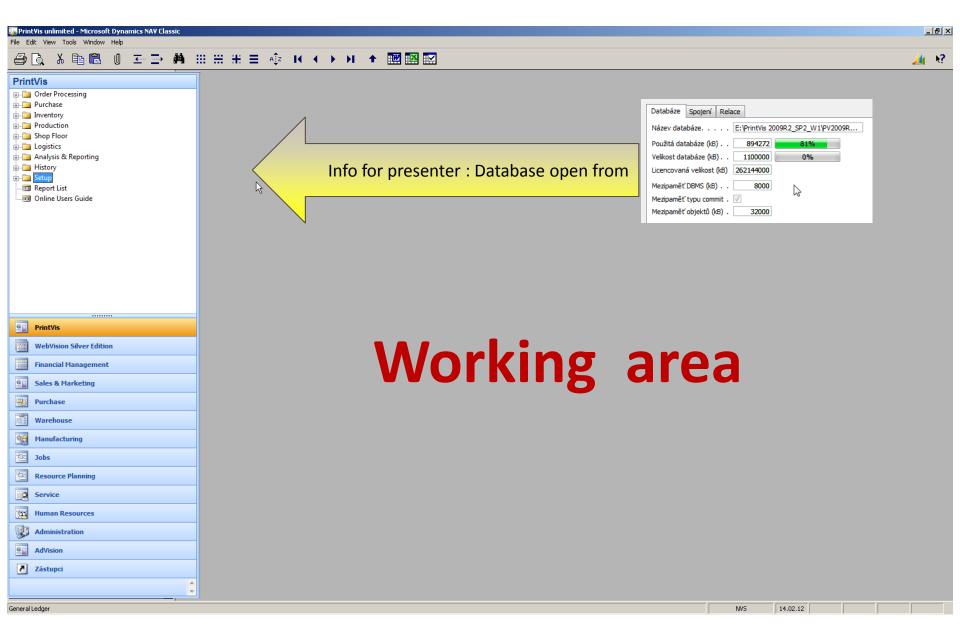
Operating Equipment

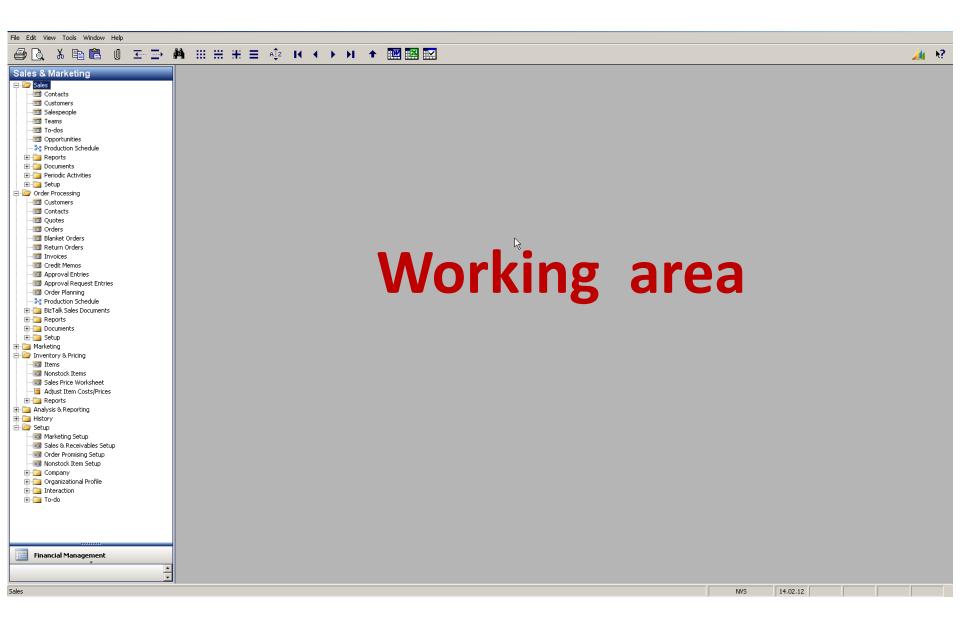
582 872,18

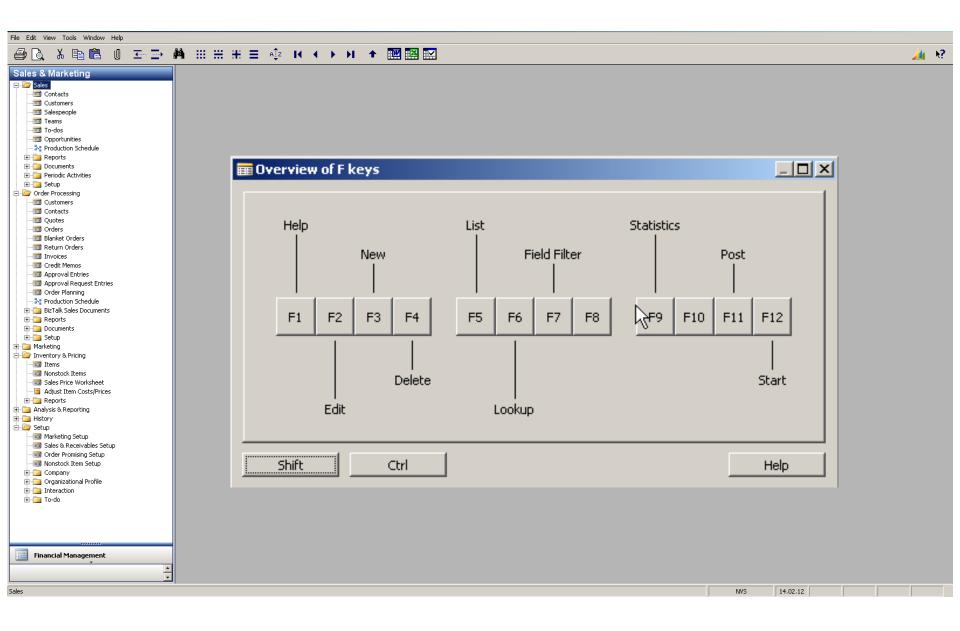
582 872,18

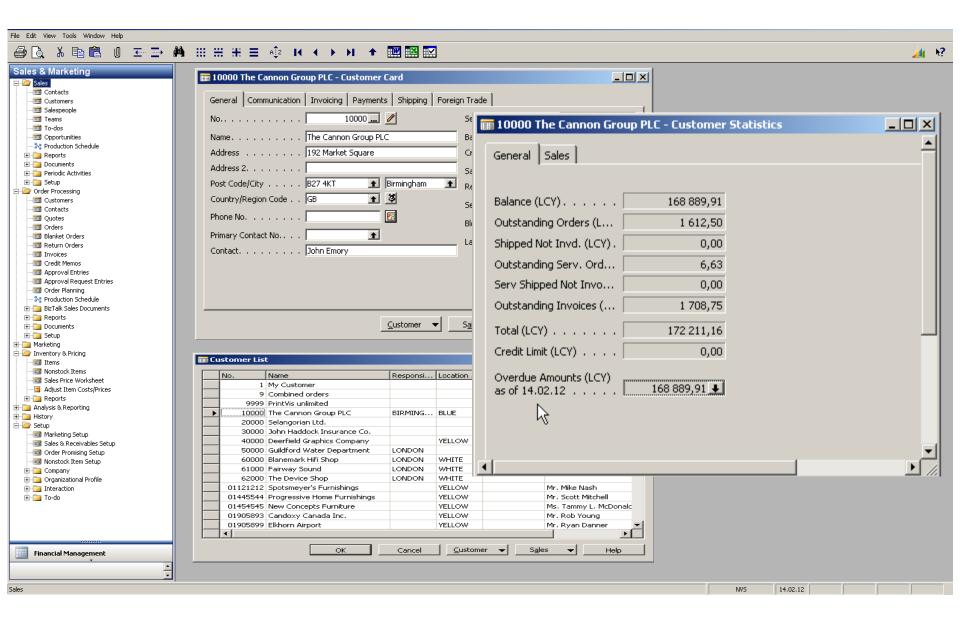


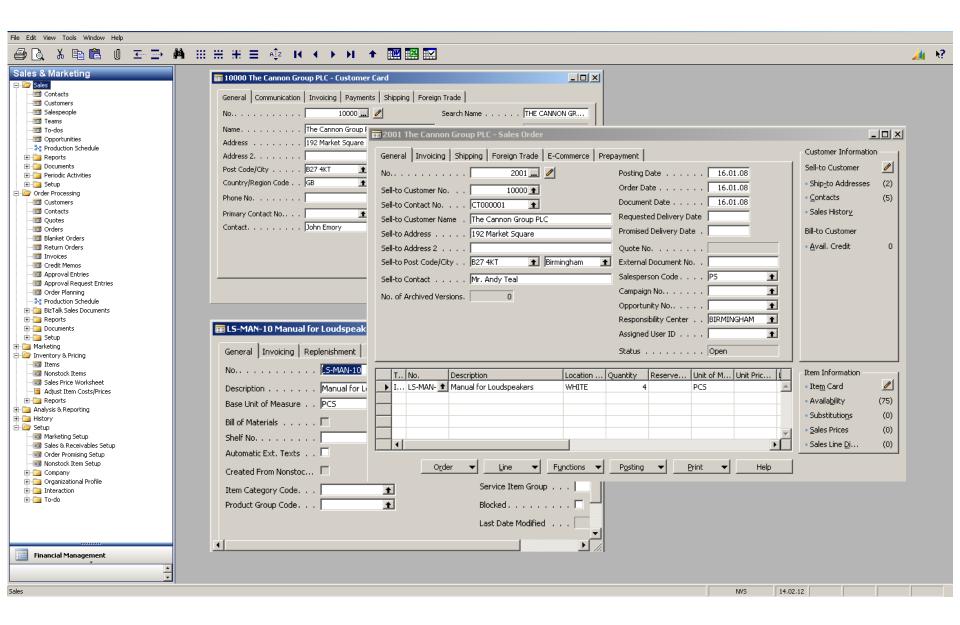


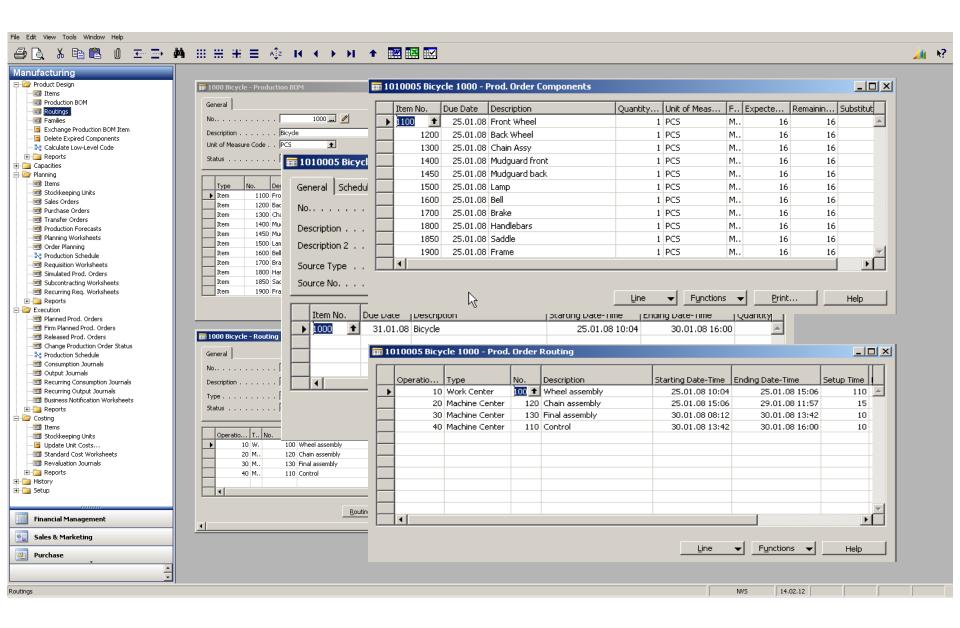


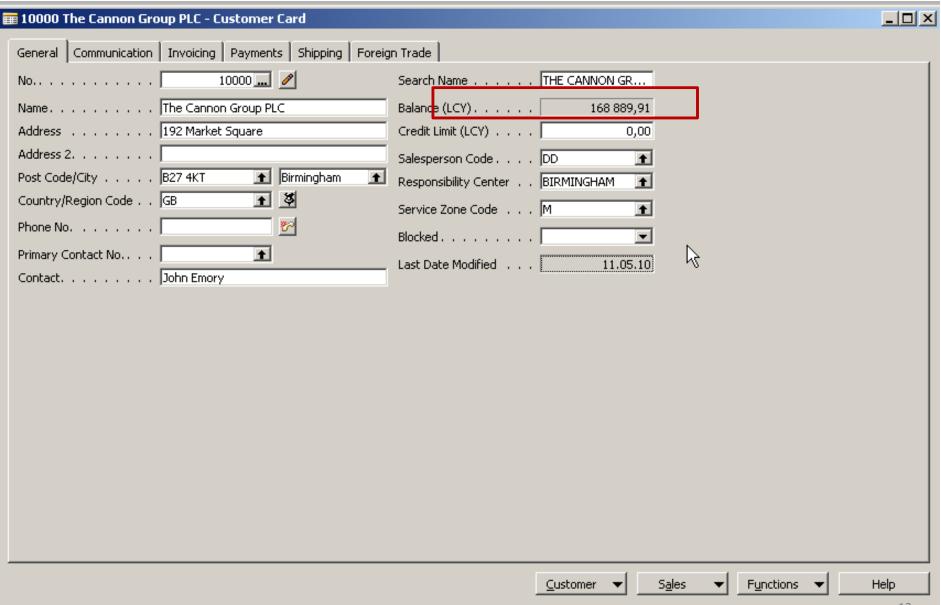


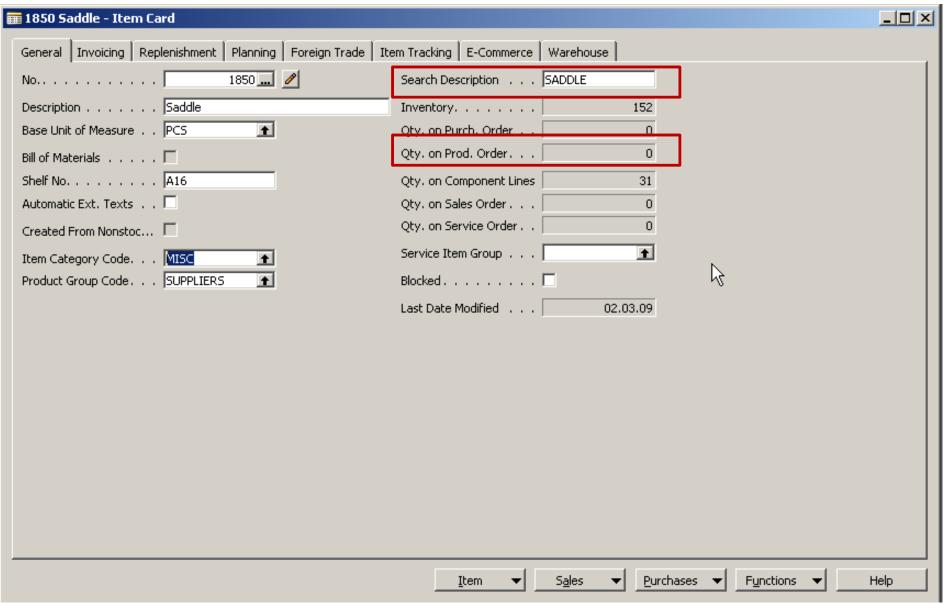


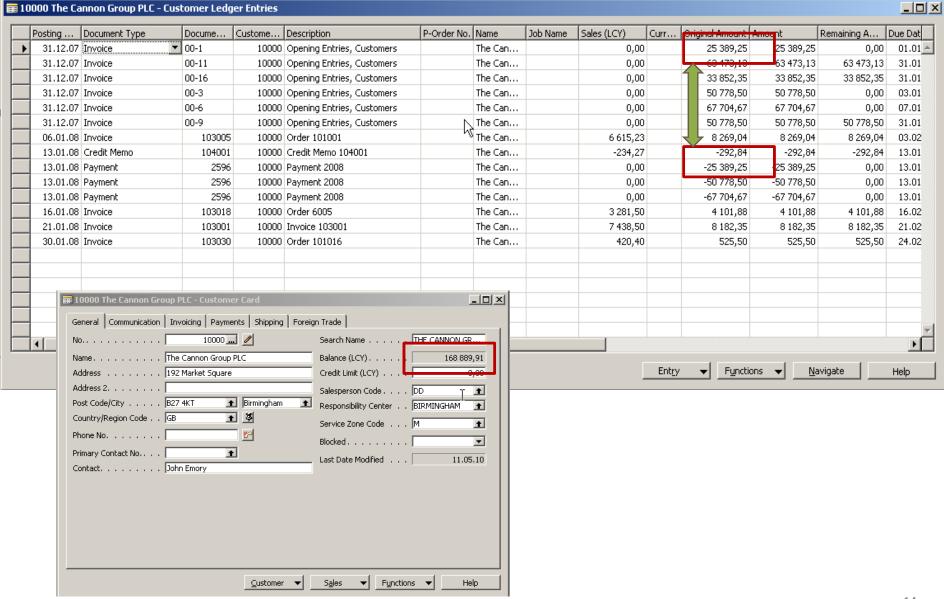


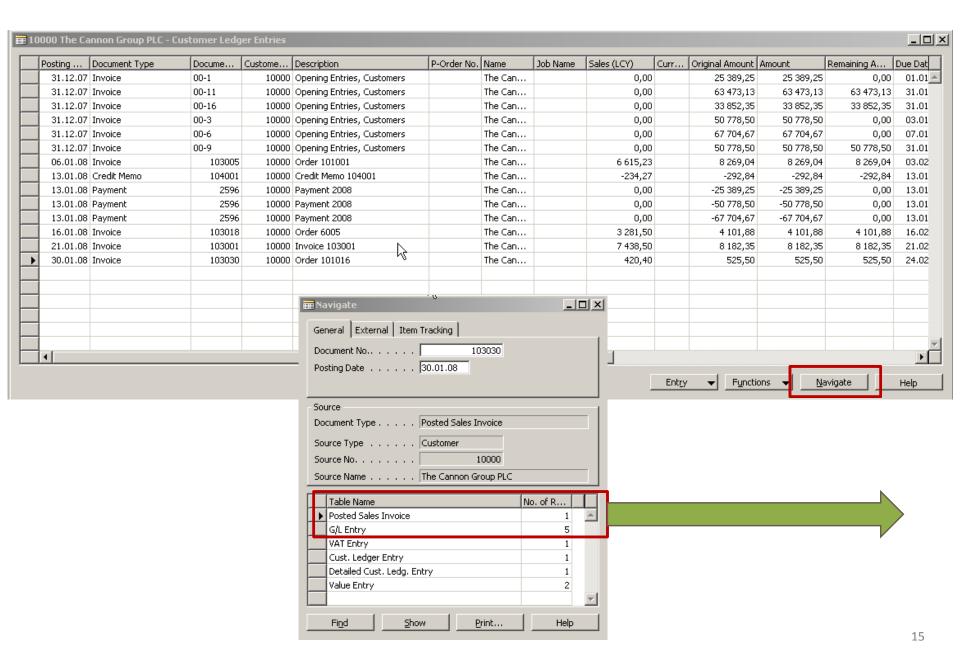




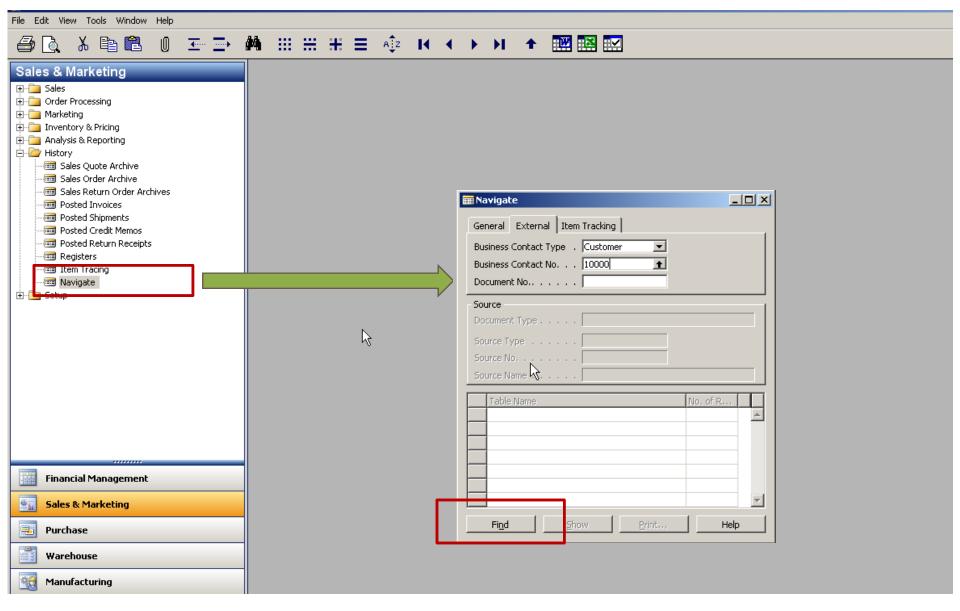


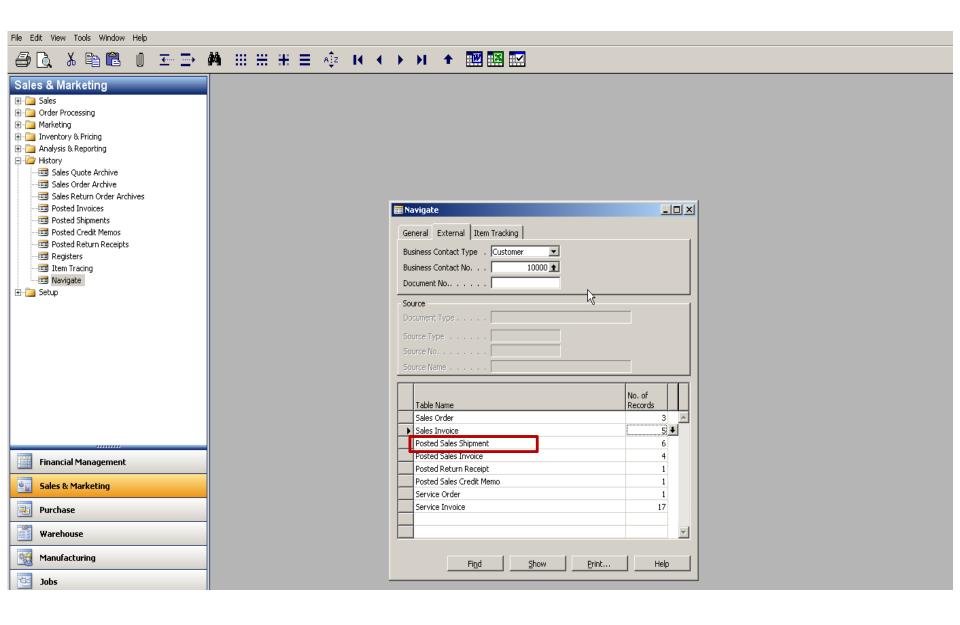


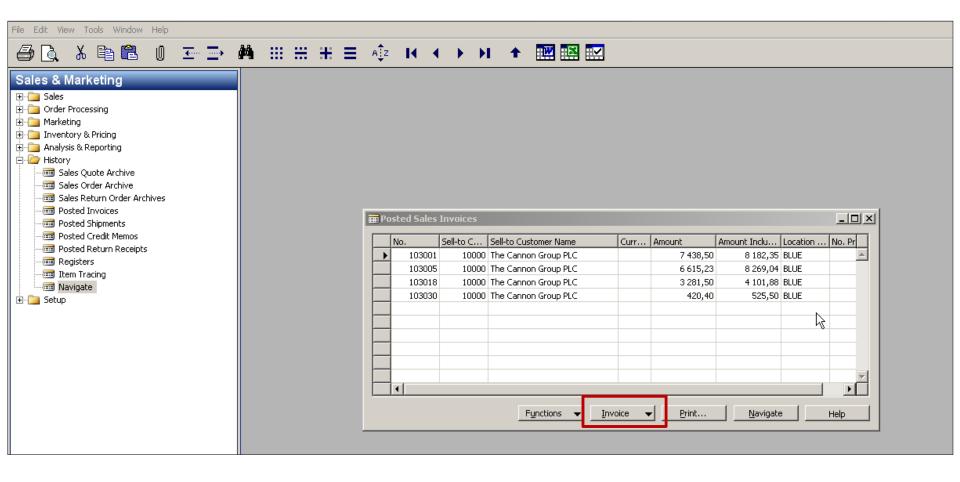


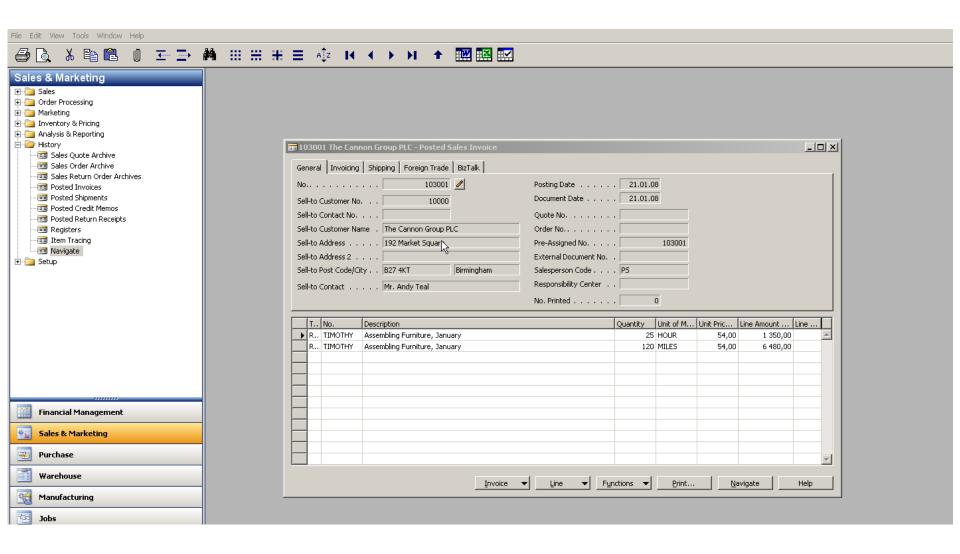


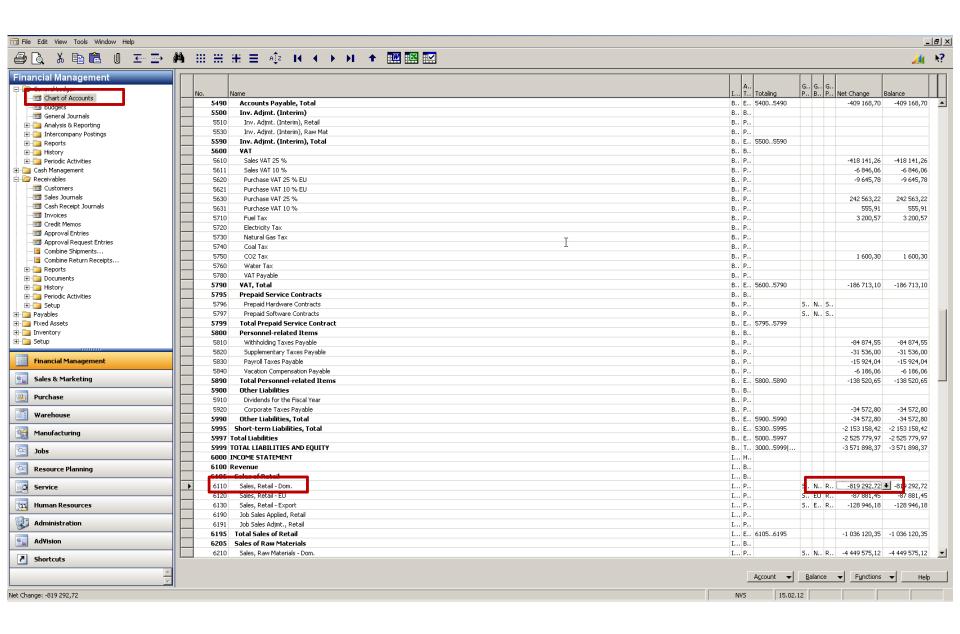
🚃 103030 The Cannon Group PLC - Posted Sales Invoice						_				
General Invoicing Shipping Foreign Trade BizTalk										
No	Posting Date	. 30.01.0	8							
Sell-to Customer No 10000	. 24.01.08									
Sell-to Contact No	Quote No		_							
Sell-to Customer Name . The Cannon Group PLC	Order No									
Sell-to Address 192 Market Square	Pre-Assigned No		101010							
Sell-to Address 2										
Sell-to Post Code/City B27 4KT Birmingham	Scirco Hadress 2									
Sell-to Contact Mr. Andy Teal Responsibility Center										
Solito College 1 1 1 1 1 military roa	No. Printed 0									
		. ,	_							
T No. Description		Quantity	Unit of M	Unit Pric		Line				
I 1920-5 ANTWERP Conference Table		1	PCS	420,40	420,40					
						7				
										
<u>I</u> nvoice ▼	Line ▼ Fur	nctions 🔻	Print	<u>N</u> a	avigate	Help				

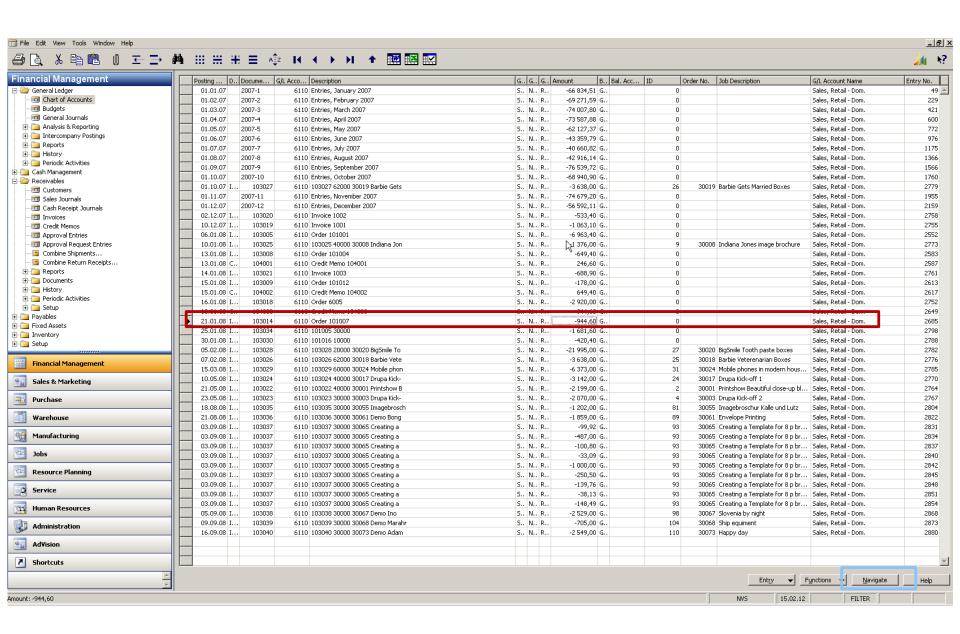


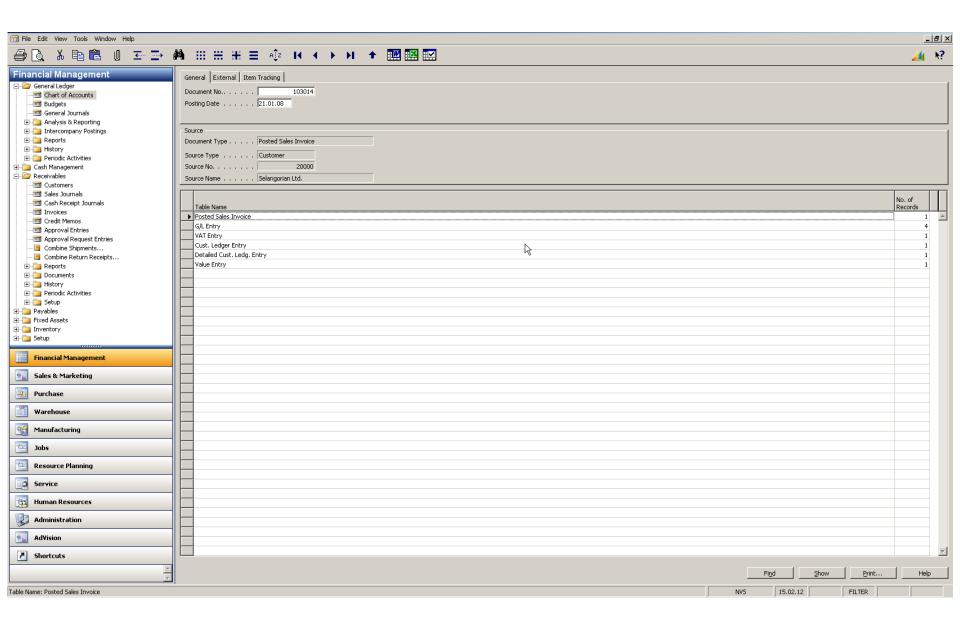


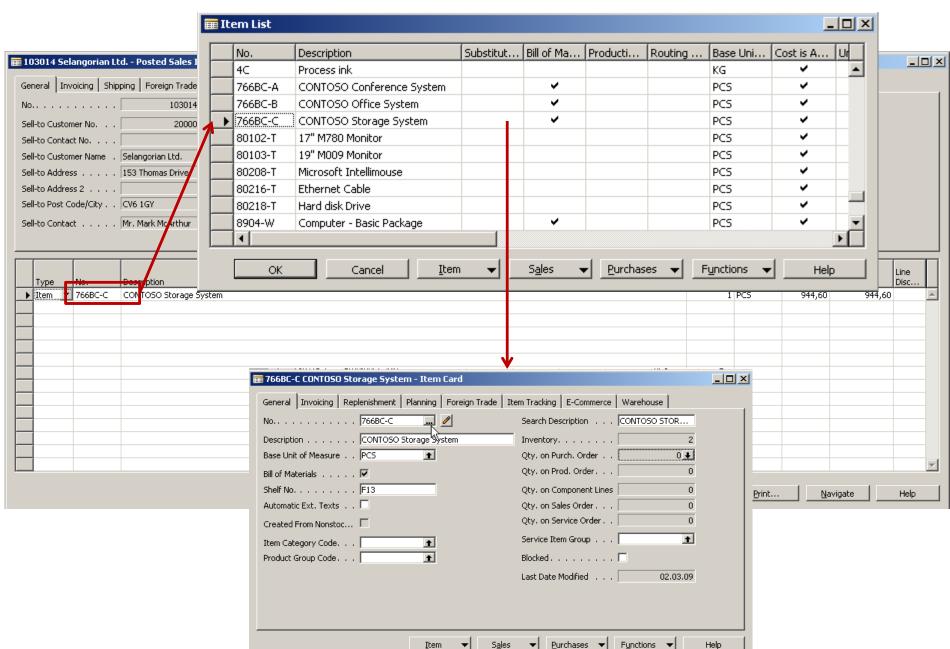


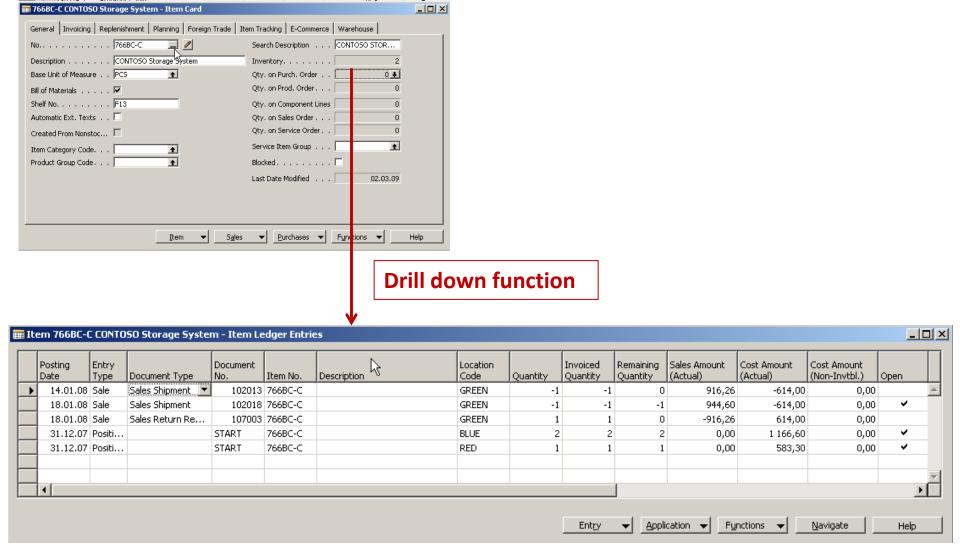


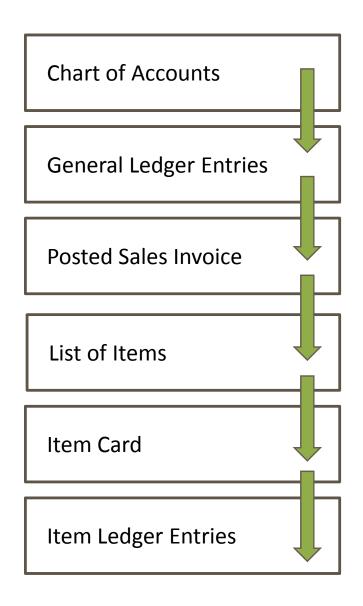


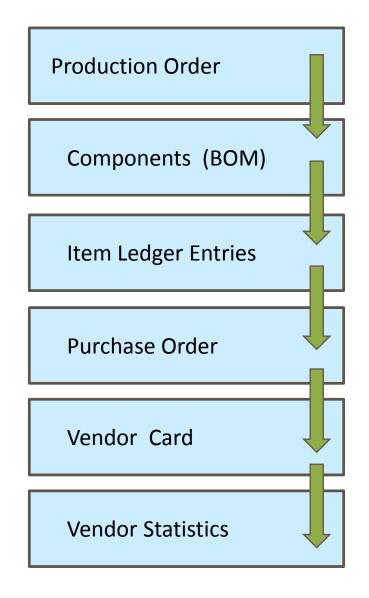












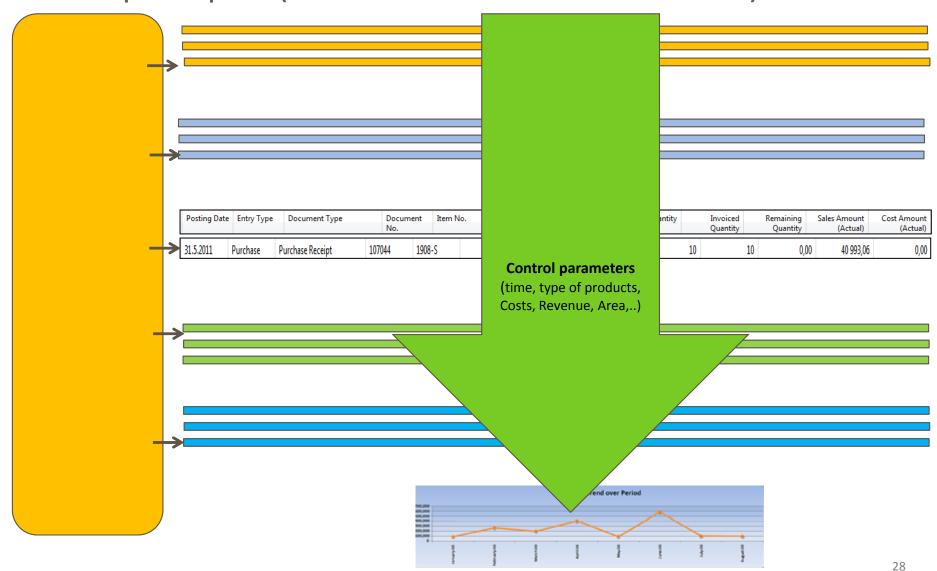
WHAT WAS PRESENTED SO FAR

WHAT CAN BE ALSO SHOWN

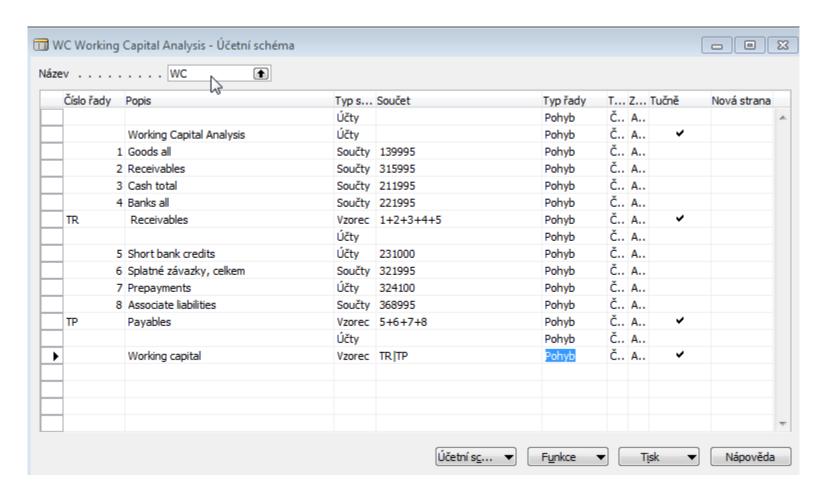
Reporting (NAV tools or JETs)



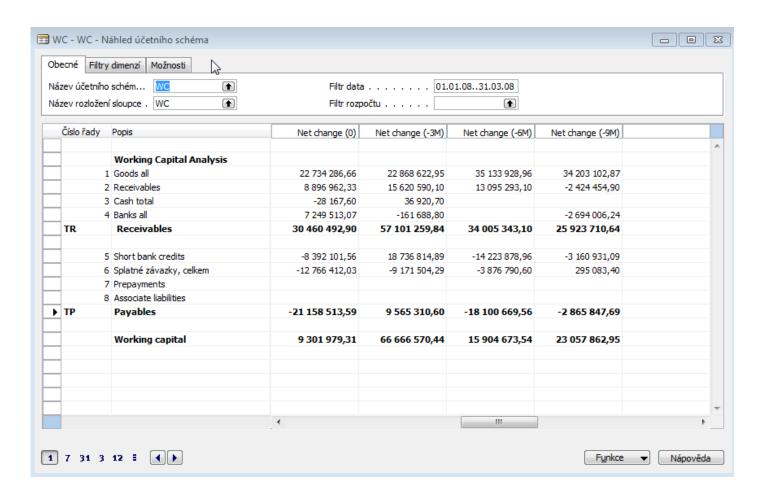
Main principles (source tables and their entries)



Working capital – setup of the accounting schedule from NAV



Working capital – Show of the results from NAV



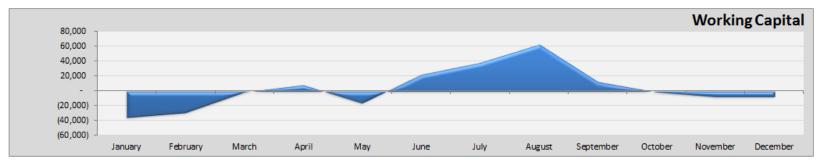
Working capital – Show of the results from JETs

Working Capital & Current Ratio

Report Date 8/2

8/23/2011

	le constant de la con				20:	2011						
	January	February	March	April	May	June	July	August	September	October	November	December
Current Assets	74,405	(90,939)	(16,110)	136,096	(92,528)	101,144	(155,777)	174,615	(363,170)	1,015	72,525	(72,789)
Current Liabilities	109,902	(62,118)	(14,989)	127,587	(76,890)	78,566	(193,757)	112,467	(376,168)	2,070	79,494	(65,841)
Working Capital	(35,497)	(28,821)	(1,121)	8,508	(15,638)	22,579	37,980	62,148	12,998	(1,055)	(6,969)	(6,948)
Current Ratio	0.68	1.46	1.07	1.07	1.20	1.29	0.80	1.55	0.97	0.49	0.91	1.11





Item Category

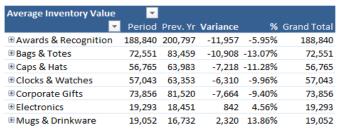
Inventory - Dashboard

Location



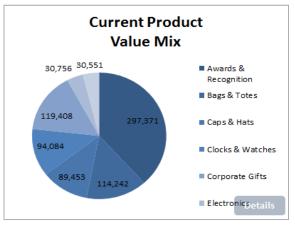


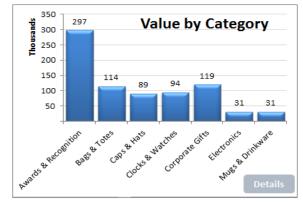
1



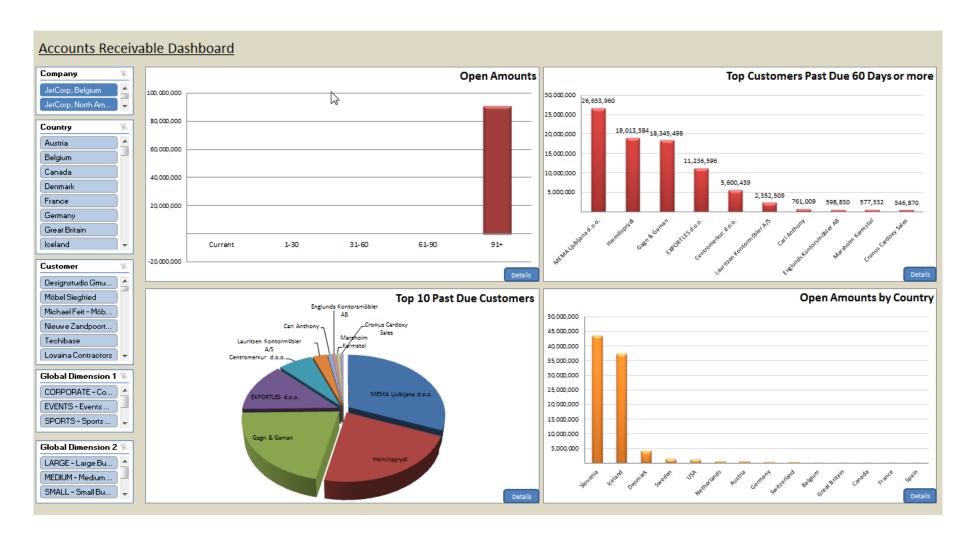


¥K

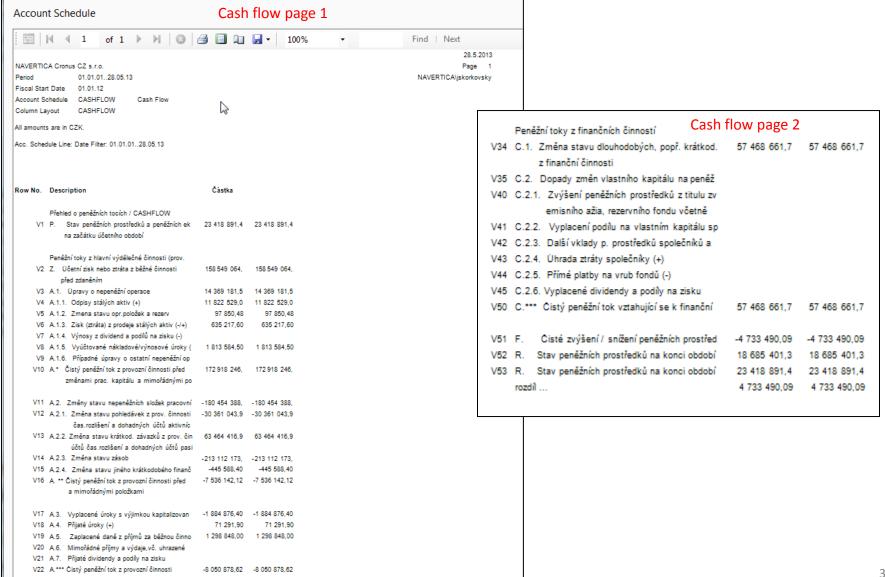




Some chosen analysis examples (JETs)



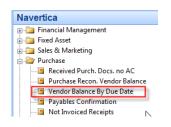
Some chosen analysis examples (directly from NAV)



On line analysis example generated over database by JETS

Account Receivables with Details

On line analysis example generated over database by directly from NAV

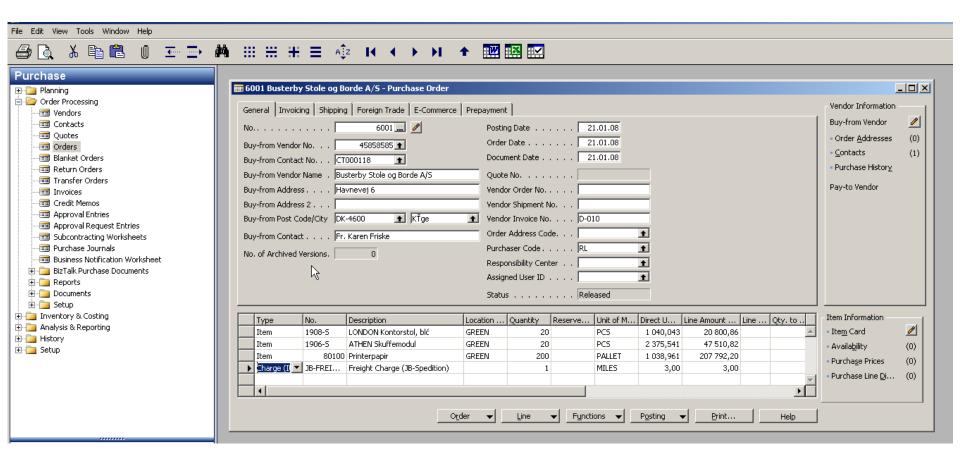


Vendor Balance by Due Date to 28.05.13 28. May 2013 NAVERTIGA Cronus GZ s.r.o. Page 1 Vendor No.: 10000..60000, Date Filter: "..28.05.13 jskorkovsky

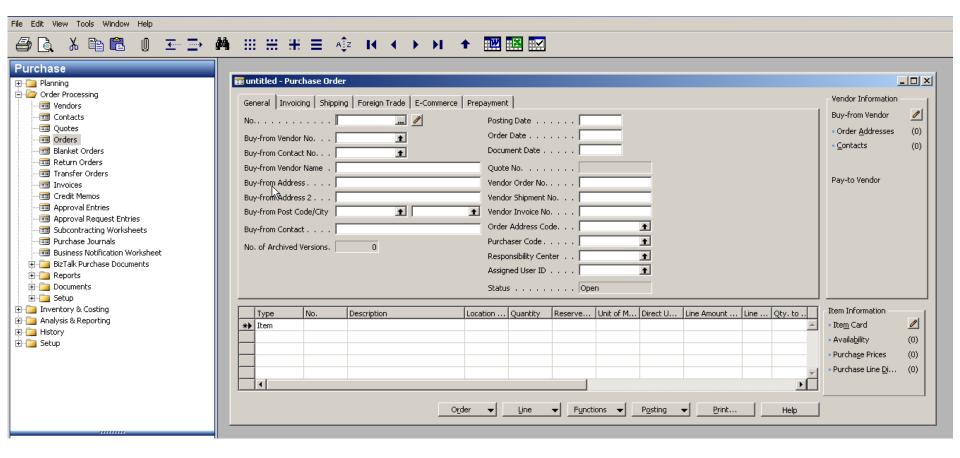
	To Due Date	30D	60D	90D	180D	360D More than 360		Total
\$								
Total for 10000 UP Liberec s.p.	-145 199,00	0,00	-358,31	-7 490,00	-10 445,25	43 033,00	-4 242 801,16	-4 363 260,72
Total for 20000 TON s.r.o.	0,00	0,00	0,00	0,00	-2 040,00	-330,00	-327 831,77	-330 201,77
Total for 21218838 Top Bureau	0,00	0,00	0,00	0,00	-2 726,68	0,00	0,00	-2 726,68
Total for 30000 Mach a spol. v.o.s.	0,00	0,00	0,00	0,00	-10 756,74	0,00	-2 713 583,02	-2 724 339,76
Total for 31580305 Beekhuysen BV	-2 199,90	0,00	0,00	0,00	0,00	0,00	0,00	-2 199,90
Total for 32456123 Groene Kater BVBA	0,00	0,00	0,00	0,00	0,00	0,00	-1 156 373,40	-1 156 373,40
Total for 33012999 Club Euroamis	0,00	0,00	0,00	0,00	0,00	0,00	-270 000,00	-270 000,00
Total for 34110257 Importaciones S.A.	0,00	0,00	0,00	0,00	0,00	0,00	-18 000,00	-18 000,00
Total for 38458653 IVERKA POHISTVO d.o.o.	0,00	0,00	0,00	0,00	0,00	0,00	-40 000,00	-40 000,00
Total for 40000 PILA s.r.o.	0,00	-10 800,00	-5 760,00	-120,00	0,00	-97,20	-586 817,38	-603 594,58
Total for 42125678 UP Ostrov s.p.	0,00	0,00	-121,00	0,00	0,00	0,00	100,00	-21,00
Total for 42784512 TON s.r.o.	0,00	0,00	0,00	0,00	0,00	0,00	-18 000,00	-18 000,00
Total for 42895623 Mach & spol. v.o.s.	0,00	0,00	0,00	0,00	0,00	0,00	-120,00	-120,00
Total for 43258545 Sägewerk Mittersill	0,00	0,00	0,00	0,00	0,00	0,00	2 499,00	2 499,00
Total for 44127904 WoodMart Supply Co.	0,00	0,00	0,00	0,00	-2 468,07	0,00	0,00	-2 468,07
Total for 46558855 Kinnareds Träindustri AB	0,00	0,00	0,00	0,00	0,00	0,00	-21 120,02	-21 120,02
Total for 49454647 VAG - Jürgensen	0,00	0,00	0,00	0,00	0,00	0,00	-9 918 093,00	-9 918 093,00
Total for 49494949 KKA Büromaschinen Gmbh	0,00	0,00	0,00	0,00	0,00	0,00	-12 510 327,00	-12 510 327,00
Total for 49989898 JB-Spedition	0,00	0,00	0,00	0,00	0,00	-1 515,00	-450 000,00	-451 515,00
Total for 50000 ElektroProfis.r.o.	0,00	0,00	0,00	0,00	0,00	-6 000,00	-225 000,00	-231 000,00
Total for 60000 Louka Global, s.r.o.	0,00	0,00	0,00	0,00	0,00	0,00	-31 011,60	-31 011,60
Total for report	-147 398,90	-10 800,00	-6 239,31	-7 610,00	-28 436,74	35 090,80	-32 526 479,35	-32 691 873,50

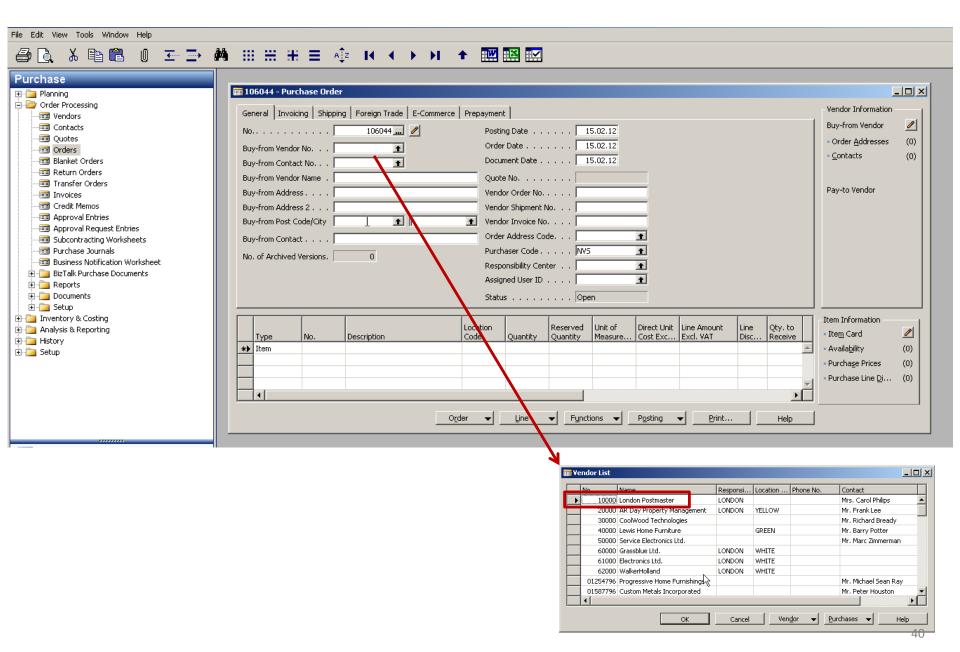
Simple business case

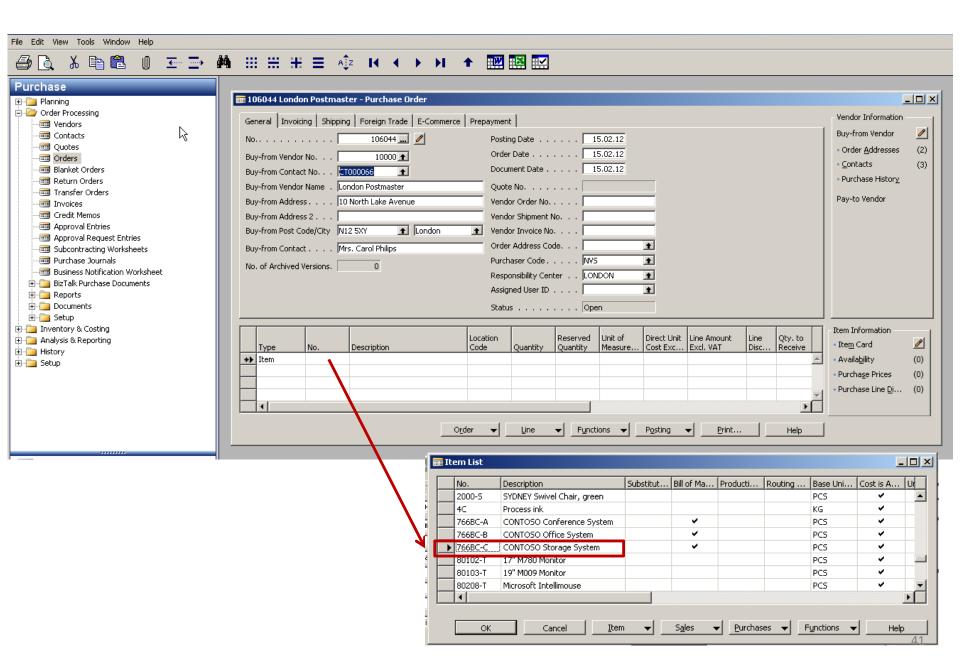
- Purchase order creation
- Booking (posting, registering to the system)
- Impacts in transactions (G/L, Logistic, payables)
- Some examples of MS Dynamics NAV financial reports

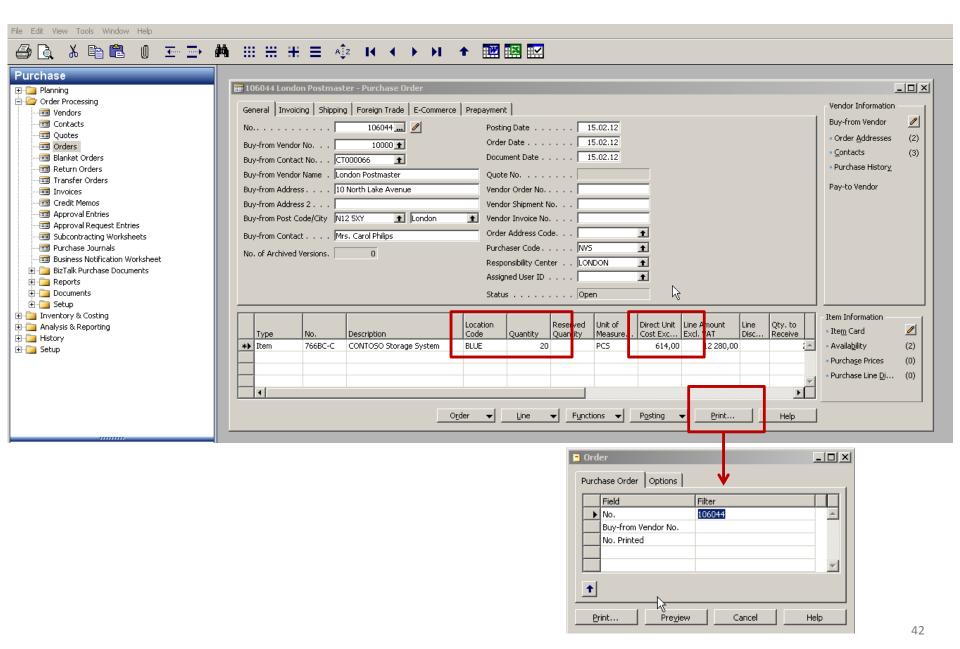


F3









Order Page 1

London Postmaster Mrs. Carol Philips 10 North Lake Avenue London, N12 5XY Great Britain

CRONUS, London RC.

Jack S. Richins Kensington Street, 22 N12 5XY London

Phone No. +44-999 154642 Fax No. +44-999 154625 VAT Reg. No. GB777777777 Giro No. 888-9999 Bank

PrintVis unlimited Ltd. Account No. 99-99-888

15. February 2012

106044 Order No. Prices Including VAT No

Q

Buy-from Vendor No. 10000

VAT Registration No. 895741963 Purchaser Novavision Software

Allow Unit of Direct Unit Disc. Invoice VAT No. % Disc. Description Quantity Measu Cost Identifier Amount 766BC-C CONTOSO Storage System 20 Piece 614,00 Yes VAT25 12 280,00 Total GBP Excl. VAT 12 280,00 25% VAT 3 070,00 Total GBP Incl. VAT 15 350,00

VAT Amount Specification

VAT Identifier	VAT %	Line Amount	Inv. Disc. Base Amount	Invoice Discount Amount	VAT Base	VAT Amount
VAT25	25	12 280,00	12 280,00	0,00	12 280,00	3 070,00
Total		12 280,00	12 280,00	0,00	12 280,00	3 070,00

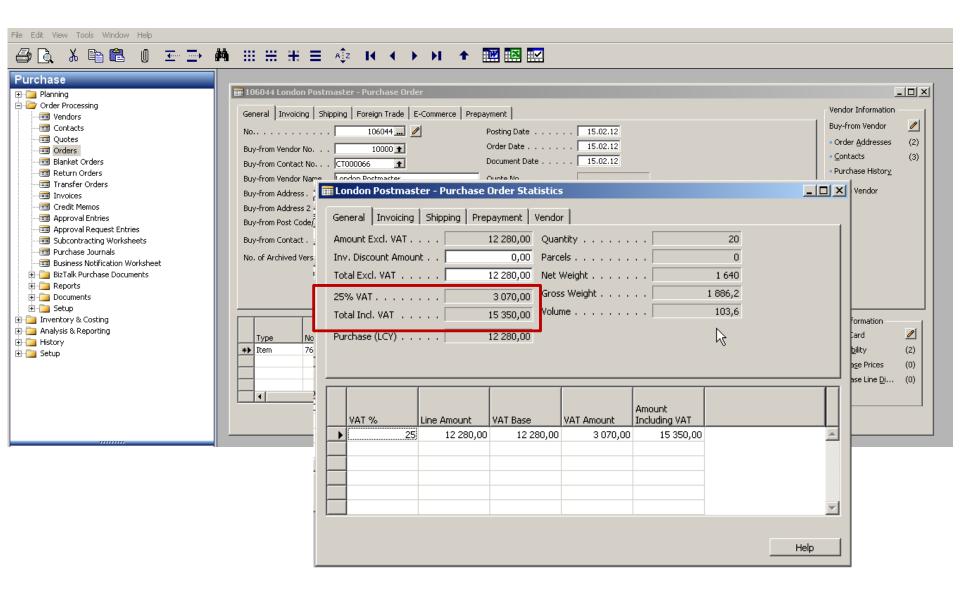
Payment Terms

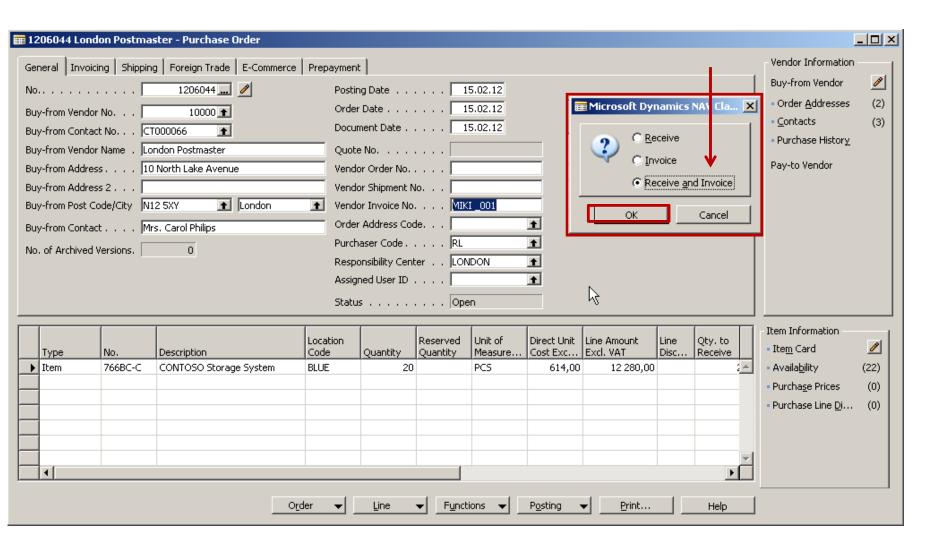
Current Month

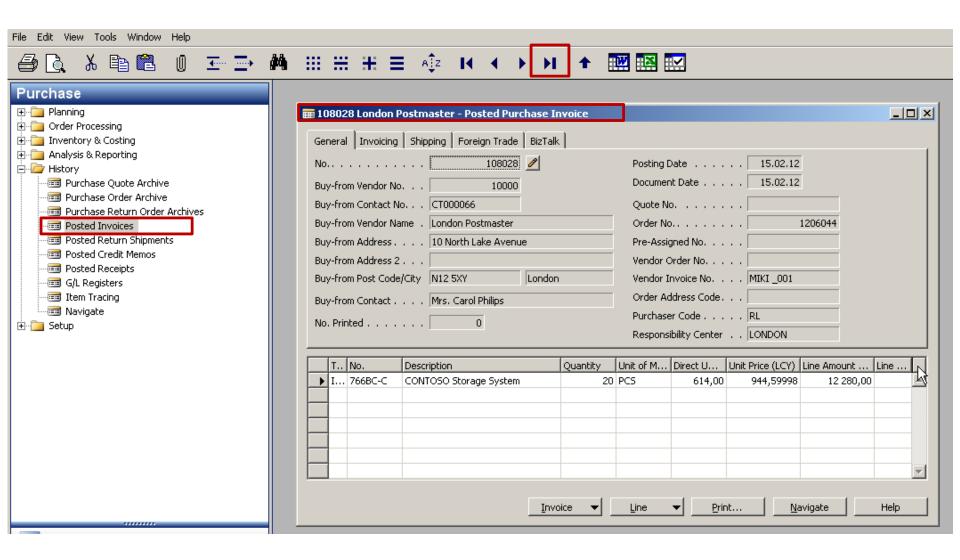
Shipment Method Cost Insurance and Freight

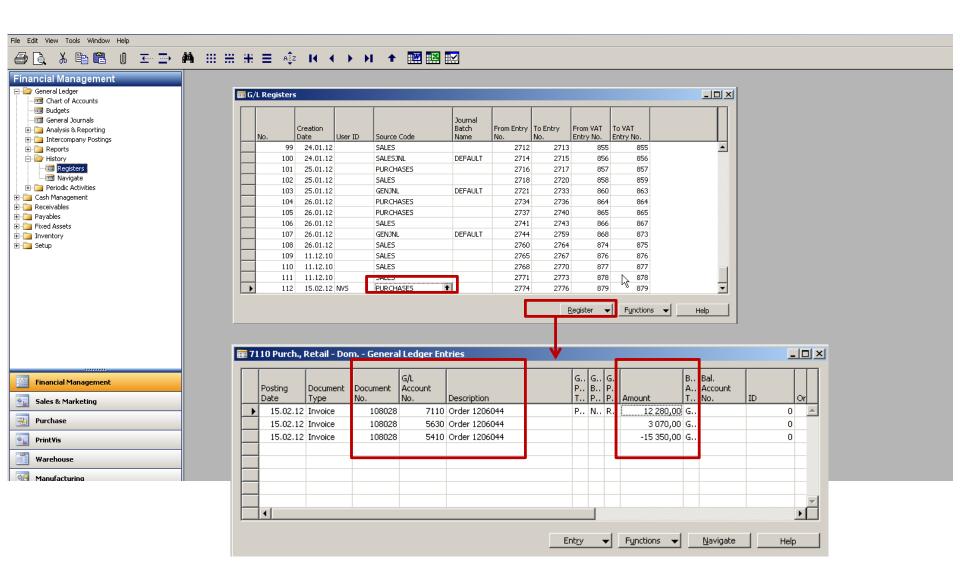
Ship-to Address

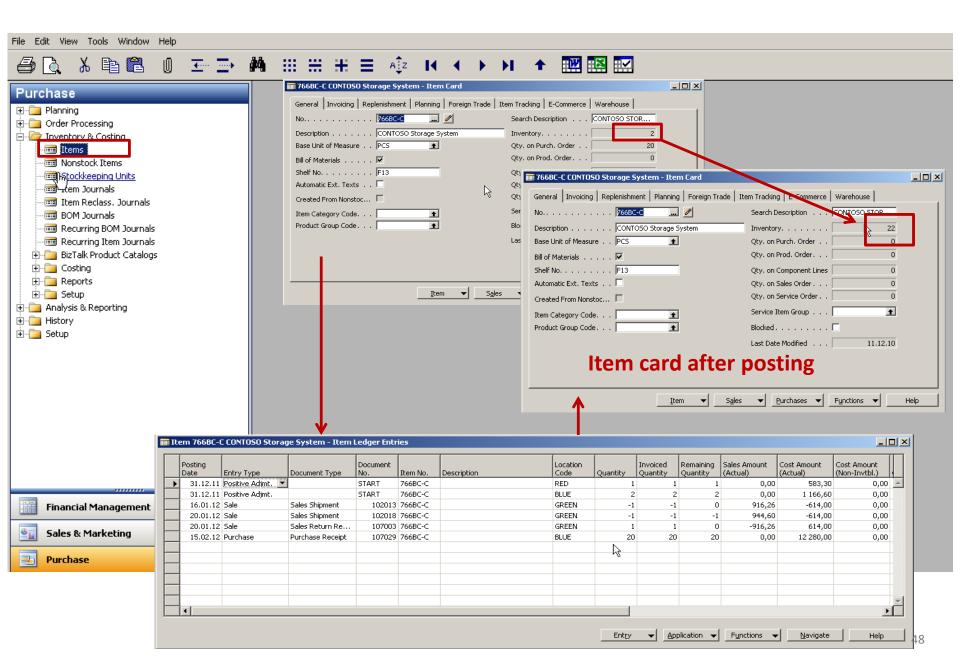
CRONUS International Ltd. 5 The Ring Westminster London, W2 8HG Great Britain

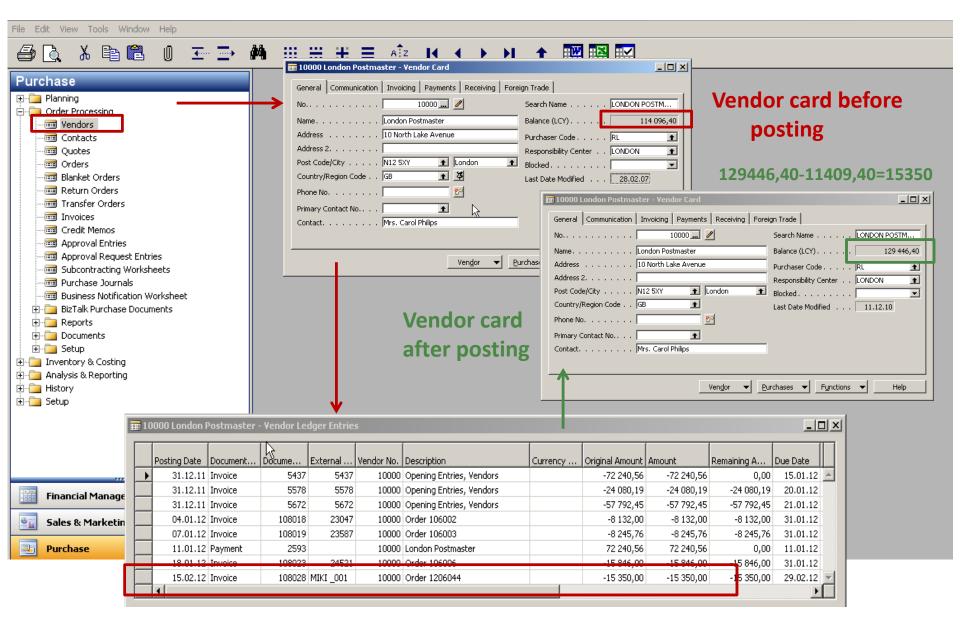


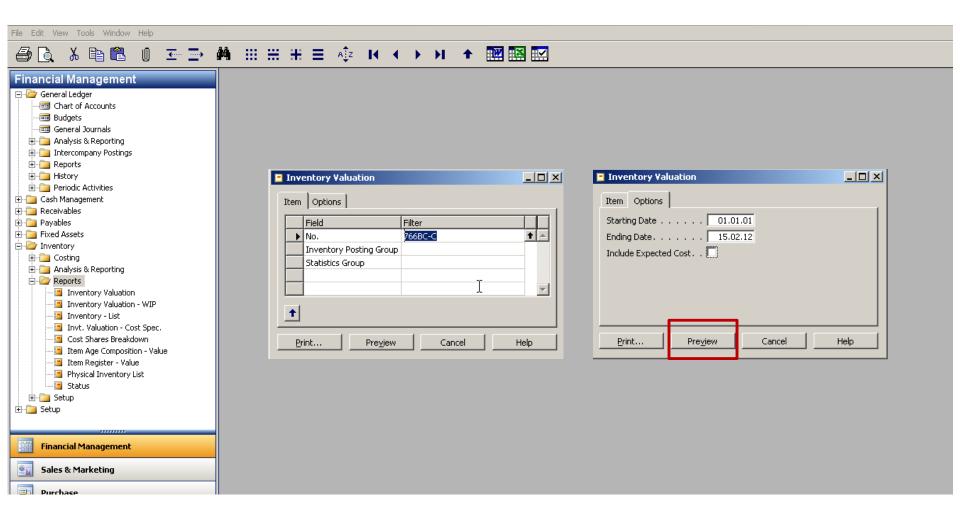


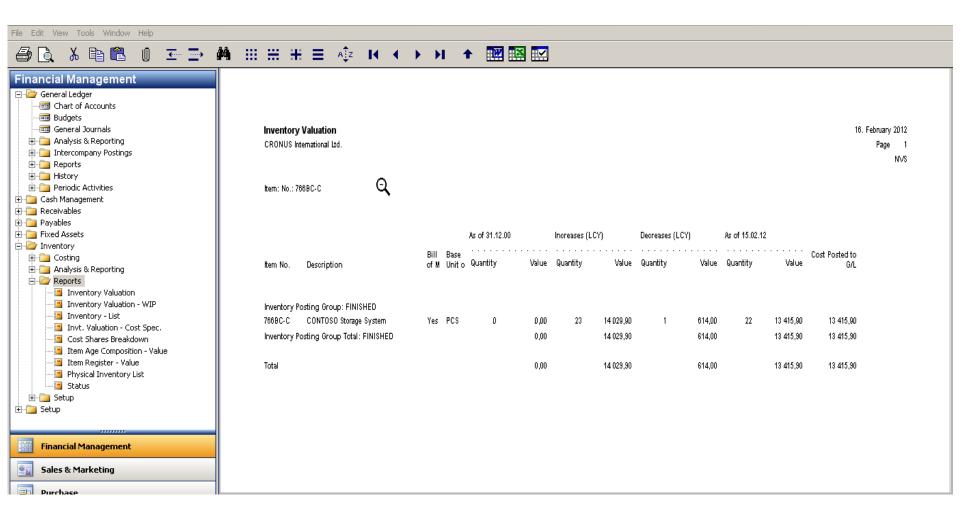


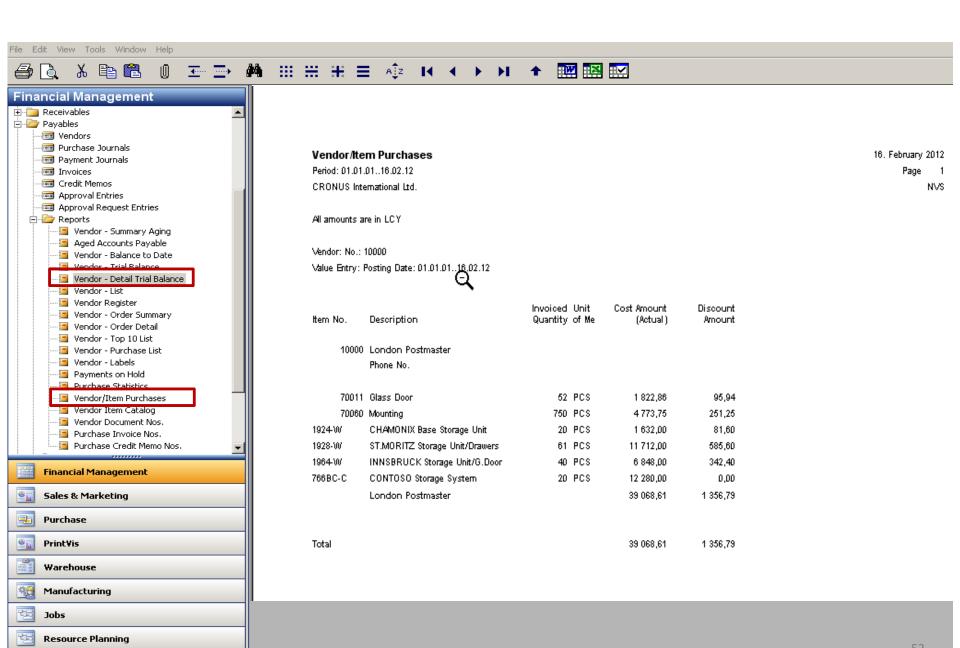












Chosen financial MS Dynamics NAV reports I

Customer - Summary Aging

26. August 2013 Page 1

CRONUS International Ltd.

Balance Due

				01.01.08	01.04.08	01.07.08		
No.	Name		before	31.03.08	30.06.08	30.09.08	after	Balance
10000	The Cannon Group PLC		0,00	168 364,41	0,00	0,00	2 232,63	170 597,04
20000	Selangorian Ltd.		0,00	96 049,99	0,00	0,00	178,50	96 228,49
30000	John Haddock Insurance Co.		0,00	348 615,40	0,00	0,00	3 637,50	352 252,90
40000	Deerfield Graphics Company		0,00	1 328,88	0,00	0,00	0,00	1 328,88
50000	Guildford Water Department		666,75	0,00	0,00	0,00	0,00	666,75
61000	Fairway Sound		0,00	0,00	0,00	0,00	62,50	62,50
62000	The Device Shop		0,00	0,00	0,00	0,00	500,00	500,00
01445544	Progressive Home Furnishings	USD	0,00	2 688,58	0,00	0,00	0,00	2 688,58
01454545	New Concepts Furniture	USD	0,00	398 602,67	0,00	0,00	0,00	398 602,67
31505050	Woonboulevard Kuitenbrouwer	EUR	0,00	0,00	0,00	0,00	574,10	574,10
32656565	Antarcticopy	EUR	0,00	3 744,29	0,00	0,00	0,00	3 744,29
34010100	Libros S.A.	EUR	0,00	39,14	0,00	0,00	0,00	39,14
34010199	Corporación Beta	EUR	0,00	39,14	0,00	0,00	0,00	39,14
34010602	Helguera industrial	EUR	0,00	332,69	0,00	0,00	0,00	332,69
35451236	Gagn & Gaman	ISK	0,00	101 178,64	0,00	0,00	0,00	101 178,64
35963852	Heimilisprydi	ISK	0,00	233 445,40	0,00	0,00	0,00	233 445,40
42147258	BYT-KOMPLET s.r.o.	CZK	0,00	68 066,58	0,00	0,00	0,00	68 066,58
43687129	Designstudio Gmunden	EUR	0,00	3 621,48	0,00	0,00	0,00	3 621,48
46897889	Englunds Kontorsmöbler AB	SEK	0,00	9 123,91	0,00	0,00	0,00	9 123,91
47563218	Klubben	NOK	0,00	134 945,03	0,00	0,00	0,00	134 945,03
49525252	Beef House	EUR	0,00	9 200,00	0,00	0,00	0,00	9 200,00
49633663	Autohaus Mielberg KG	EUR	0,00	6 000,00	0,00	0,00	0,00	6 000,00
Total (LCY)			666,75	870 898,72	0,00	0,00	7 007,14	878 572,61

Chosen financial MS Dynamics NAV reports II

Customer Detailed Aging

26. August 2013 Page 1

As of 01.01.13

CRONUS International Ltd.

Posting	Document			Months Curre	Remaining	Remaining
Date	No.	Description	Due Date	Due Code	Amount	Amt. (LCY)
100	00 The Canno	on Group PLC				
100	Phone No.					
31.12.07	00-11	Opening Entries, Customers	31.01.08	59	63 473,13	63 473,13
31.12.07	00-16	Opening Entries, Customers	31.01.08	59	33 852,35	33 852,35
31.12.07	00-9	Opening Entries, Customers	31.01.08	59	50 778,50	50 778,50
06.01.08	103005	Order 101001	03.02.08	58	8 269,04	8 269,04
13.01.08	104001	Credit Memo 104001	13.01.08	59	-292,84	-292,84
16.01.08	103018	Order 6005	16.02.08	58	4 101,88	4 101,88
21.01.08	103001	Invoice 103001	21.02.08	58	8 182,35	8 182,35
05.01.09	103026	Invoice 1007	05.02.09	46	1 100,00	1 100,00
05.01.09	103030	Order 1004	05.02.09	46	632,63	632,63
01.11.12	103032	Order 1007	05.02.09	46	500,00	500,00
01.11.12	103033	Order 1008	01.12.12	1	500,00	500,00
01.11.12	103034	Order 1009	01.12.12	1	250,00	250,00
01.11.12	103035	Order 1010	01.12.12	1	250.00	250.00
	The Canno	on Group PLC			171 597,04	171 597,04
200	00 Selangoria Phone No	ın Ltd.				
31.12.07		Opening Entries, Customers	31.01.08	59	38 083,88	38 083,88
31.12.07	8-00	Opening Entries, Customers	10.01.08	59	48 845,77	48 845,77
13.01.08	103008	Order 101004	23.01.08	59	787,40	787,40
15.01.08	103009	Order 101012	27.01.08	59	215,83	215,83
21.01.08	103014	Order 101007	28.01.08	59	1 145,33	1 145,33
21.01.08	103002	Invoice 103002	04.02.08	58	6 971,78	6 971,78
	Selangoria	ın Ltd.			96 049.99	96 049,99

Chosen financial MS Dynamics NAV reports III

Customer - Detail Trial Bal.

Period: 01.01.01..26.08.13 CRONUS International Ltd. 26. August 2013 Page 1

This report also includes customers that only have balances.

Customer: Date Filter: 01.01.01..26.08.13

Posting Date	Docu Type	Document No.	Description	Amount	Remaining Amount	Applies-to Balance (LCY) Doc. No.	Due Date	Entry No.
100	00 The	Cannon Grou	p PLC					
	Phor	ne No.						
						0,00		
31.12.07	Invoic	00-1	Opening Entries, Customer	25 389,25	0,00	25 389,25	01.01.08	2441
31.12.07	Invoic	00-11	Opening Entries, Customer	63 473,13	63 473,13	88 862,38	31.01.08	2445
31.12.07	Invoic	00-16	Opening Entries, Customer	33 852,35	33 852,35	122 714,73	31.01.08	2455
31.12.07	Invoic	00-3	Opening Entries, Customer	50 778,50	0,00	173 493,23	03.01.08	2461
31.12.07	Invoic	00-6	Opening Entries, Customer	67 704,67	0,00	241 197,90	07.01.08	2467
31.12.07	Invoic	00-9	Opening Entries, Customer	50 778,50	50 778,50	291 976,40	31.01.08	2473
06.01.08	Invoic	103005	Order 101001	8 269,04	8 269,04	300 245,44	03.02.08	2555
13.01.08	Credit	104001	Credit Memo 104001	-292,84	-292,84	299 952,60	13.01.08	2590
13.01.08	Paym	2596	Payment 2008	-25 389,25	0,00	274 563,35		2591
13.01.08	Paym	2596	Payment 2008	-50 778,50	0,00	223 784,85		2593
13.01.08	Paym	2596	Payment 2008	-87 704,87	0,00	156 080,18		2595
16.01.08	Invoic	103018	Order 6005	4 101,88	4 101,88	160 182,06	16.02.08	2754
21.01.08	Invoic	103001	Invoice 103001	8 182,35	8 182,35	168 364,41	21.02.08	2692
05.01.09	Invoic	103026	Invoice 1007	1 100,00	1 100,00	169 464,41	05.02.09	2782
05.01.09	Invoic	103027	Prepayment Invoice, Order	180,75	0,00	169 645,16	05.02.09	2785
05.01.09	Paym	G00003	The Cannon Group PLC	-180,75	0,00	169 464,41		2787
05.01.09	Invoic	103028	Order 1003	723,00	0,00	170 187,41	05.02.09	2793
05.01.09	Paym	G00004	The Cannon Group PLC	-723,00	0,00	169 464,41		2795
05.01.09	Invoic	103029	Prepayment Invoice, Order	271,13	0,00	169 735,54	05.02.09	2799
05.01.09	Paym	G00005	The Cannon Group PLC	-271,13	0,00	169 464,41		2801
05.01.09	Invoic	103030	Order 1004	632,63	632,63	170 097,04	05.02.09	2807
01.11.12	Invoic	103032	Order 1007	500,00	500,00	170 597,04	05.02.09	3253
01.11.12	Invoic	103033	Order 1008	500,00	0,00	171 097,04	01.12.12	3259
01.11.12	Invoic	103034	Order 1009	250,00	0,00	171 347,04	01.12.12	3265
01.11.12	Invoic	103035	Order 1010	250,00	0,00	171 597,04	01.12.12	3268
28.02.13	Paym	G00008	The Cannon Group PLC	-250,00	0,00	171 347,04		3382
28.02.13	Paym	G00009	The Cannon Group PLC	-750,00	0,00	170 597,04		3384
		The Cannon	Group PLC			170 597,04		

Chosen financial MS Dynamics NAV reports IV

Reconstruction Customer Balance

NAVERTICA Cronus 5.00 SP1

26. August 2013 Page 1 FUGAS

Filters Posting Date: "..26.08.13

Customer No.	Name	Posting Do I Date Typ I		Document No.	Due Date	Curre Code	Amount	Amount (LCY)
0000	BYT-KOMPLET s.r.o.	30.06.07 Inv		SMO0000005	30.07.07		4,00	4,00
0000	BYT-KOMPLET s.r.o.	13.01.08 Cre		104001	13.01.08		-10 468,43	-10 468,43
0000	BYT-KOMPLET s.r.o.	16.01.08 Inv		103018	16.02.08		146 727,00	148 727,00
0000	BYT-KOMPLET s.r.o.	20.01.09 Cre		104007	20.01.09		-29 750,00	-29 750,00
0000	BYT-KOMPLET s.r.o.	22.01.09 Inv		103032	22.02.09		2 520,00	2 520,00
0000	BYT-KOMPLET s.r.o.	26.01.09 Pay		G04001	26.01.09		-1 000,00	-1 000,00
0000	BYT-KOMPLET s.r.o.	26.03.09 Cre		104011	26.03.09		-2 380,00	-2 380,00
0000	BYT-KOMPLET s.r.o.	22.09.09 Inv		SMO0000001	22.10.09		552,00	552,00
0000	BYT-KOMPLET s.r.o.	25.09.09 Inv		SMO0000002	25.10.09		1 063,00	1 063,00
0000	BYT-KOMPLET s.r.o.	13.10.09 Inv		103099	13.11.09		2 142,00	2 142,00
0000	BYT-KOMPLET s.r.o.	10.11.09 Inv		103108	10.11.09		2 380,00	2 380,00
0000	BYT-KOMPLET s.r.o.	18.11.09 Inv		103109	18.12.09		1 665 862,55	1 665 862,55
0000	BYT-KOMPLET s.r.o.	18.11.09 Inv		SMO0000004	18.12.09		940,00	940,00
0000	BYT-KOMPLET s.r.o.	18.02.10 Cre		104014	18.02.10		-11 900,00	-11 900,00
0000	BYT-KOMPLET s.r.o.	19.02.10 Inv		103136	19.03.10		4 560,00	4 560,00
0000	BYT-KOMPLET s.r.o.	09.06.10 Fin		106002	09.07.10		14 863,95	14 863,95
0000	BYT-KOMPLET s.r.o.	30.07.10 Fin		106003	30.08.10		4 385 285,95	4 385 285,95
0000	BYT-KOMPLET s.r.o.	15.07.13 Inv		103241	15.08.13		60 000,00	60 000,00
			Total Due fo	or Currency Code	e:		6 231 402,02	6 231 402,02
0000	BYT-KOMPLET s.r.o.	01.06.08 Pay		010608	01.06.08	EUR	-119,00	-3 570,00
0000	BYT-KOMPLET s.r.o.	05.05.10 Cre		104019	05.05.10	EUR	-600,00	-15 663,00
0000	BYT-KOMPLET s.r.o.	07.05.10 Pay		010613	07.05.10	EUR	-200,00	-5 240,00
0000	BYT-KOMPLET s.r.o.	07.05.10 Pay		PLATBA05	07.05.10	EUR	-100,00	-2 620,00
0000	BYT-KOMPLET s.r.o.	07.05.10 Pay		PLATBA05	07.05.10	EUR	-120,00	-3 144,00
0000	BYT-KOMPLET s.r.o.	07.05.10 Pay		PLATBA05	07.05.10	EUR	-20,00	-524,00
0000	BYT-KOMPLET s.r.o.	07.05.10 Pay		PLATBA05	07.05.10	EUR	-200,00	-5 240,00
0000	BYT-KOMPLET s.r.o.	16.05.10 Inv		103158	16.06.10	EUR	4 300,00	113 950,00
			Total Due fo	or Currency Code	e:	EUR	2 941,00	77 949,00

Total Due for Customer: 10000

6 309 351,02

Chosen financial MS Dynamics NAV reports V

Customer Balance by Due Date to 26.08.13

NAVERTICA Cronus 5.00 SP1

Customer No.: 10000, Date Filter: "..26.08.13

26. August 2013 Page 1 FUGAS

Posting Date	Documen Type	Document No.	Amount (LCY) Due Date	To Due Date	30D	60D	90D	180D	360D I	More than 360	Total
Customer	No.	10000									
30.06.07	Invoice	SMO0000005	4,00 30.07.07	0,00	0,00	0,00	0,00	0,00	0,00	4,00	4,00
13.01.08	Credit Me	104001	-10 468,43 13.01.08	0,00	0,00	0,00	0,00	0,00	0,00	-10 468,43	-10 468,43
16.01.08	Invoice	103018	146 727,00 16.02.08	0,00	0,00	0,00	0,00	0,00	0,00	146 727,00	146 727,00
01.06.08	Payment	010608	-3 570,00 01.06.08	0,00	0,00	0,00	0,00	0,00	0,00	-3 570,00	-3 570,00
20.01.09	Credit Me	104007	-29 750,00 20.01.09	0,00	0,00	0,00	0,00	0,00	0,00	-29 750,00	-29 750,00
22.01.09	Invoice	103032	9 520,00 22.02.09	0,00	0,00	0,00	0,00	0,00	0,00	2 520,00	2 520,00
26.01.09	Payment	G04001	-1 000,00 26.01.09	0,00	0,00	0,00	0,00	0,00	0,00	-1 000,00	-1 000,00
26.03.09	Credit Me	104011	-2 380,00 26.03.09	0,00	0,00	0,00	0,00	0,00	0,00	-2 380,00	-2 380,00
22.09.09	Invoice	SMO0000001	552,00 22.10.09	0,00	0,00	0,00	0,00	0,00	0,00	552,00	552,00
25.09.09	Invoice	SMO0000002	1 063,00 25.10.09	0,00	0,00	0,00	0,00	0,00	0,00	1 063,00	1 063,00
13.10.09	Invoice	103099	2 142,00 13.11.09	0,00	0,00	0,00	0,00	0,00	0,00	2 142,00	2 142,00
10.11.09	Invoice	103108	2 380,00 10.11.09	0,00	0,00	0,00	0,00	0,00	0,00	2 380,00	2 380,00
18.11.09	Invoice	103109	6 040 440,00 18.12.09	0,00	0,00	0,00	0,00	0,00	0,00	1 665 862,55	1 665 862,55
18.11.09	Invoice	SMO0000004	940,00 18.12.09	0,00	0,00	0,00	0,00	0,00	0,00	940,00	940,00
18.02.10	Credit Me	104014	-11 900,00 18.02.10	0,00	0,00	0,00	0,00	0,00	0,00	-11 900,00	-11 900,00
19.02.10	Invoice	103136	4 560,00 19.03.10	0,00	0,00	0,00	0,00	0,00	0,00	4 560,00	4 560,00
05.05.10	Credit Me	104019	-15 663,00 05.05.10	0,00	0,00	0,00	0,00	0,00	0,00	-15 663,00	-15 663,00
07.05.10	Payment	010613	-18 340,00 07.05.10	0,00	0,00	0,00	0,00	0,00	0,00	-5 240,00	-5 240,00
07.05.10	Payment	PLATBA05	-2 820,00 07.05.10	0,00	0,00	0,00	0,00	0,00	0,00	-2 620,00	-2 620,00
07.05.10	Payment	PLATBA05	-3 144,00 07.05.10	0,00	0,00	0,00	0,00	0,00	0,00	-3 144,00	-3 144,00
07.05.10	Payment	PLATBA05	-524,00 07.05.10	0,00	0,00	0,00	0,00	0,00	0,00	-524,00	-524,00
07.05.10	Payment	PLATBA05	-5 240,00 07.05.10	0,00	0,00	0,00	0,00	0,00	0,00	-5 240,00	-5 240,00
16.05.10	Invoice	103158	380 000,00 16.06.10	0,00	0,00	0,00	0,00	0,00	0,00	113 950,00	113 950,00
09.06.10	Finance C	106002	14 863,95 09.07.10	0,00	0,00	0,00	0,00	0,00	0,00	14 863,95	14 863,95
30.07.10	Finance C	106003	4 385 285,95 30.08.10	0,00	0,00	0,00	0,00	0,00	0,00	4 385 285,95	4 385 285,95
15.07.13	Invoice	103241	60 000,00 15.08.13	0,00	60 000,00	0,00	0,00	0,00	0,00	0,00	60 000,00
Total for	10000 BYT-K	OMPLET s.r.o.		0,00	60 000,00	0,00	0,00	0,00	0,00	6 249 351,02	6 309 351,02
Total for I	report			0,00	60 000,00	0,00	0,00	0,00	0,00	6 249 351,02	6 309 351,02

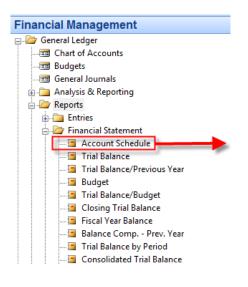
Chosen financial MS Dynamics NAV reports IV

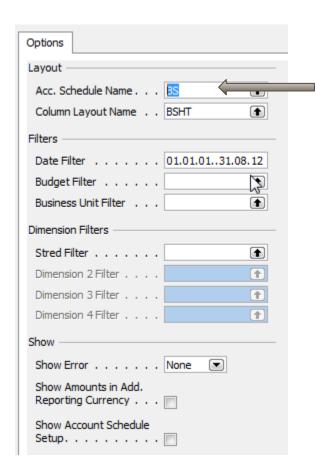
 Customer - Order Detail
 26. August 2013

 Shipment Date:
 Page 1

 NAVERTICA Cronus 5.00 SP1
 FUGAS

Shipment Date Type No. Description	Quantity	Outstanding Quantity		Unit Price Excl. VAT	Line Discount Amount	Inv. Discount Amount	Outstanding Orders
10000 BYT-KOMPLET s.r.o.							
Order No. 1011 22.01.09							
22.01.09 Item 1001 Cestovní blcykl	12	12	12	4 000,00	0,00	0,00	48 000,00
Order No. 1044 28.12.09							
28.12.09 Item 1908-S Otočná židle LONDÝN, m	10	5	5	4 630,00	0,00	0,00	23 150,00
Order No. 1063 09.04.10 09.04.10 Item 1000 Blcvki	1	1	1	4 000.00	0.00	0.00	4 000.00
Order No. 1078 20.11.10	1	1	1	+000,00	0,00	0,00	+000,00
30.11.10 Reso ALEXANDE Alexander Holy	25	25	25	100.00	0.00	0.00	2 500.00
30.11.10 Reso ALEXANDE Alexander Holy	120		120	2 000.00	0.00	0.00	240 000,00
30.11.10 Item 1960-S Křeslo ŘÍM, zelené	20	20	20	4 700.00	0.00	0.00	94 000.00
Order No. 1080 17.03.11					-,		
03.04.11 Item A1 Vypalek A	100	100	100	0,00	0,00	0,00	0,00
Order No. 1098 17.08.11							
17.06.11 Item 80005 Počítač III 866 MHz	3	3	3	780,00	0,00	0,00	2 340,00
Order No. 1122 16.02.13							
15.02.13 Item O2 Modelový odlítek (dávka)	10	10	10	18 000,00	0,00	0,00	180 000,00
Order No. 1128 28.03.13							
28.03.13 Item VYR2 Podestava VYR2	10	10	10	21 000,00	0,00	0,00	210 000,00
Order No. 1130 23.06.13							
28.05.13 Item LS-75 Reproduktor, třešefi, 75W	1	1	1	79,00	0,00	0,00	79,00
Order No. 2001 18.01.08							
16.01.08 Item LS-MAN-10 Manual k reproduktor0m	4	4	4	0,00	0,00	0,00	0,00
Order No. 2008 18.01.08	40	40	40				
16.01.08 Item LS-MAN-10 Manuál k reproduktorům Order No. 2011 18.01.08	10	10	10	0,00	0,00	0,00	0,00
16.01.08 item LS-150 Reproduktor, t/e\$efi. 150	10	10	10	129.00	0.00	0.00	1 290.00
BYT-KOMPLET s.r.o.				123,00	5,55	0,00	806 369.00
STORES SET SILE.							





Name	Description
BS	Balance Sheet*
CASH03	Cash Flow
CONTRA	Contract Billing
DEFAULT	Default Schedule
DETAIL_IS	Detailed Income Statement - Use Dims for filtering down
DET_IS_M	Detailed Income Statement - Use Manufacturer Dim
DET_IS_SP	Detailed Income Statement - Use Salesper on Dim
IS	Basic Income Statement/dobré
IS_A_VS_B	Income Statement Actual vs Budget
IS_M	Basic Income Statement - Use Manufacturer Dim
IS_SP	Basic Income Statement - Use Salesperson Dim
SERV	Service Income Statement
SUMM_REV	Summary Revenue
SUM_RE	Summary Revenue - Use Manufacturer Dim
SUM_RE	Summary Revenue - Use Salesperson Dim

Print	Preview Cancel Help	
 ↓ _		_

See next slides

Account Schedule

Navertica SA

Period 01.01.01..31.08.12

Fiscal Start Date 01.07.11

Account Schedule BS Balance Sheet*

Column Layout BSHT

S

All amounts are in ZAR.

Acc. Schedule Line: Date Filter: 01.01.01..31.08.12

Description	Actual	Prior Month Actual	% Change	Year End Actual	% Change	
ASSETS						
Non Current Assets	3 886 984	3 886 984		3 903 984	0	3 886 983,6
Fixed Assets	3 886 984	3 886 984		3 903 984	0	3 886 983,6
Intangible Assets						
Investments						
Deferred Tax						
Amounts Owing by Affiliated Companies						
Current Assets	591 891	521 933	13	1 078 973	-45	591 890,55
Inventories						
Trade and Other Receivables	224 566	90 244	149	224 191	0	224 565,50
Other Debtors	600	600		600		600,00
Taxation						
Bank Balances	366 725	431 089	-15	854 182	-57	366 725,05
Total Assets	4 478 874	4 408 917	2	4 982 956	-10	4 478 874,1
EQUITY AND LIABILITIES						
Capital & Reserves	114 529	203 692	-44	-633 357	-118	114 529,17

PAGE 1

Account Schedule

Navertica SA

Period 01.01.01..31.08.12

Fiscal Start Date 01.07.11

Account Schedule BS Balance Sheet*

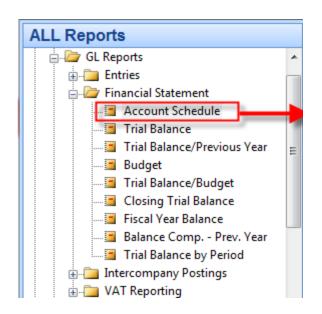
Column Layout BSHT

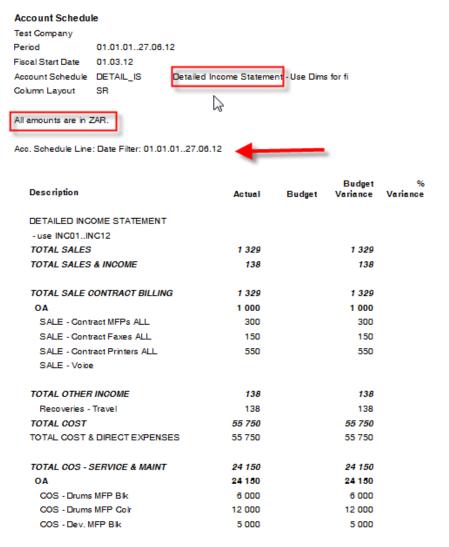


All amounts are in ZAR.

Acc. Schedule Line: Date Filter: 01.01.01..31.08.12

Description	Actual	Prior Month Actual	% Change	Year End Actual	% Change	
Share Capital	-100	-100		-100		-100,00
Share Premium						
Distributable Reserves	114 629	203 792	-44	-633 257	-118	114 629,17
Current Liabilities	-4 593 403	-4 612 609	0	-4 349 599	6	-4 593 403,
Loans Payable						
Amounts Owing by Affiliated Companies						
Shareholder's	-3 886 549	-3 886 549		-3 886 549		-3 886 549,
Taxation						
Accounts Payable	-435 295	-453 163	-4	-5 218	8 242	-435 295,28
Other Creditors	-271 559	-272 897	0	-457 832	-41	-271 558,79
Total Equity and Liabilities	-4 478 874	-4 408 916	2	-4 982 956	-10	-4 478 873,
	0	0		0		0,26





PAGE 1

Account Schedule

Test Company

Period 01.01.01..27.06.12

Fiscal Start Date 01.03.12

Account Schedule DETAIL_IS Detailed Income Statement - Use Dims for fi

Column Layout SR

All amounts are in ZAR.

V

Acc. Schedule Line: Date Filter: 01.01.01..27.06.12

Description	Actual	Budget	Budget Variance	% Variance
GOS - Dev. MFP Goir	3 000		3 000	
GOS - No Chrg Cons Print Colr	-750		-750	
COS - No Chrg Drum MFP Blk	-600		-600	
GOS - No Chrg Dev. MFP Blk	-500		-500	
TOTAL COS - CONSUMABLES	31 600		31 600	
OA	31 600		31 600	
GOS - Gons MFP Golr	10 000		10 000	
COS - Cons Printer Colr	12 000		12 000	
COS - Cons NON ITEC	9 600		9 600	
GROSS INCOME	1 467		1 467	
TESTFORMULA	329		329	
GROSS PROFIT	57 079		57 079	
TESTFORMULA	-329		-329	

PAGE 2

Account Schedule

Test Company

Period 01.01.01..27.06.12

Fiscal Start Date 01.03.12

Account Schedule DETAIL_IS Detailed Income Statement - Use Dims for fi

Column Layout SR

All amounts are in ZAR.

Acc. Schedule Line: Date Filter: 01.01.01..27.06.1

Description	Actual	Budget	Budget Variance	% Variance
BEFORE INTEREST AND TAXES	56 888		56 888	
NET INCOME BEFORE TAXES	57 217		57 217	
TESTFORMULA	329		329	
NET INCOME AFTER TAXES	57 217		<i>57 2</i> 17	
TESTFORMULA	329		329	
RETAINED INCOME CY	57 217		57 217	
TESTFORMULA	329		329	





Thank you for your time

Miki Skorkovský, Navertica South Africa