Introduction to MS Dynamics NAV XI. (WHM)

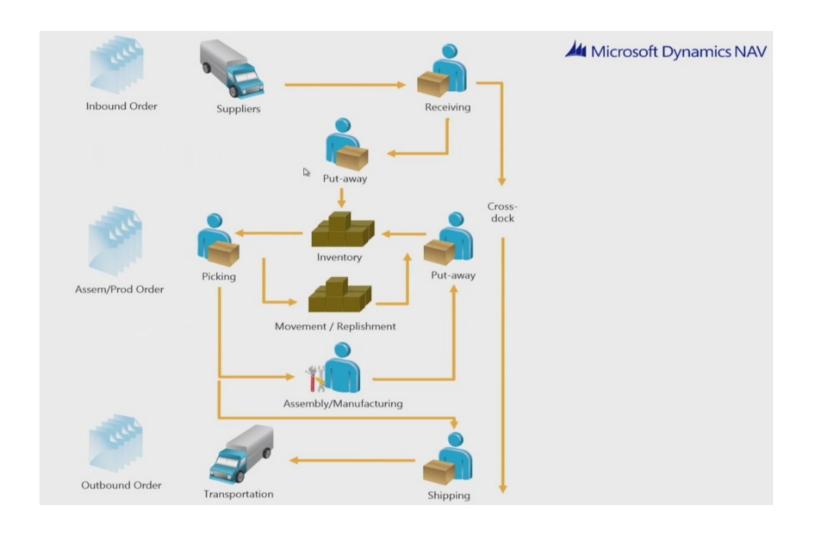
Ing.J.Skorkovský,CSc.

MASARYK UNIVERSITY BRNO, Czech Republic
Faculty of economics and business administration
Department of corporate economy

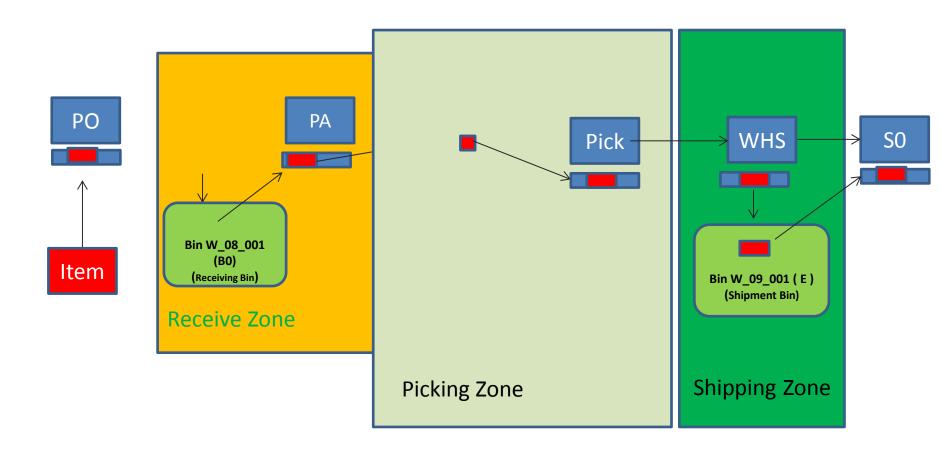
Simplified Warehouse Management (WM)

- Use of location White-see setup next slides
- WM creates another types of entries than Item Ledger Entries, Reservation Entries or Value Entries – Warehouse Entries
- Causes of these entries are another stock operations :
 - Receipt
 - Put-away
 - Pick
 - Shipment

Warehouse workflow



Main WM Outline



WHR=Warehouse Receipt; PA=Put-away; PO=Purchase Order; SO=Sales Order

Location White I

Warehouse	General Communication Warehouse Bins Bin Policies
Warehouse Orders & Contacts Planning & Execution Goods Handling Order by Order Inventory History Setup Warehouse Setup Locations Warehouse Setup	General Communication Warehouse Bins Bin Policies Require Receive
Shipment Shipment Bin Code	Adjustment Adjustment Bin Code W-11-0001 Cross-Dock Cross-Dock Bin Code W-14-0001 Bill of Material Inbound BOM Bin Code . Outbound BOM Bin Code .

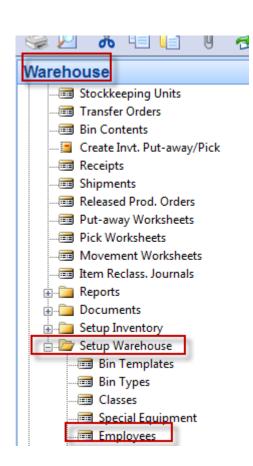
Location White II

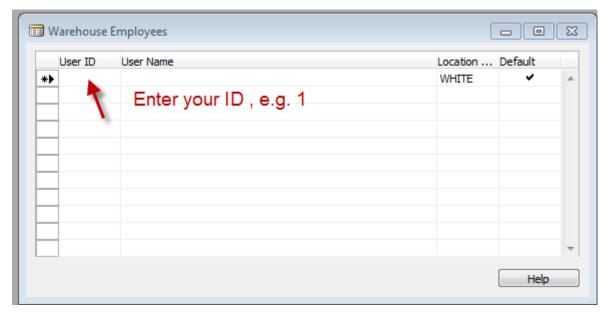
	General Communication Warehouse Bins Bin Policies			
	Receipt Receipt Bin Code	Adjustment Adjustment Bin Code W-11-0001 Cross-Dock Cross-Dock Bin Code W-14-0001		
	Production Open Shop Floor Bin C W-07-0001	Inbound BOM Bin Code .		
	Inbound Production Bi W-07-0002 Outbound Production W-07-0003	Outbound BOM Bin Code.		
Code	Description	<u> </u>	Empty Defau	ılt

W-08-0001

U

Setup if ID exists and we have to assign warehouse employee

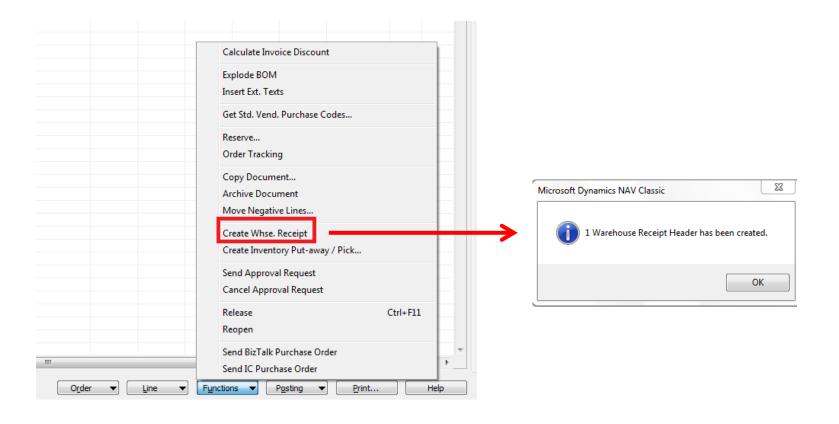




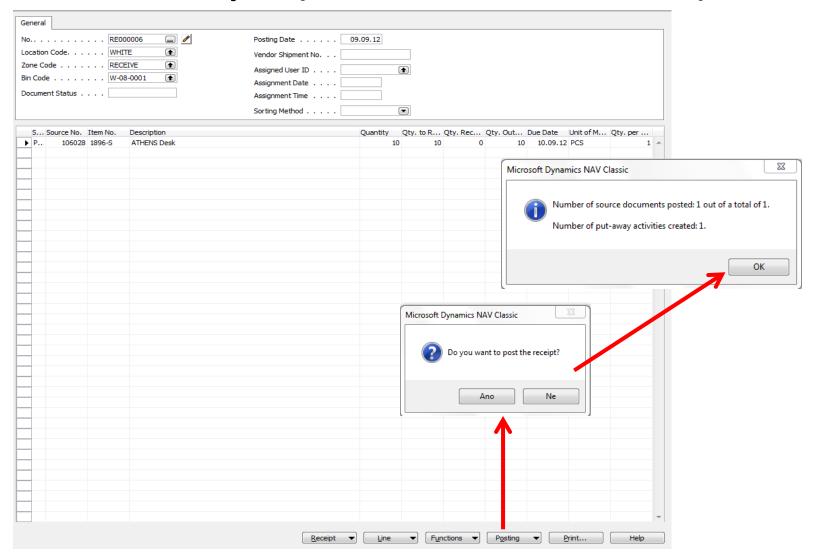
PO and Open->Release

General Invoicing Shipping Foreign Trade E- No	Posting Date	Vendor Information Buy-from Vendor Order Addresses (2) Contacts Purchase History Pay-to Vendor
Type No. Description Item 1896-S ATHENS Desk	Code Quantity Quantity Measure Cost Excl. VAT Disco Receive WHITE 10 PCS 506,60 5 066,00	Item Information Item Card Availability (10) Purchase Prices (0) Purchase Line Di (0)
- I	Order ▼ Line ▼ Functions ▼ Posting ▼ Print Help	

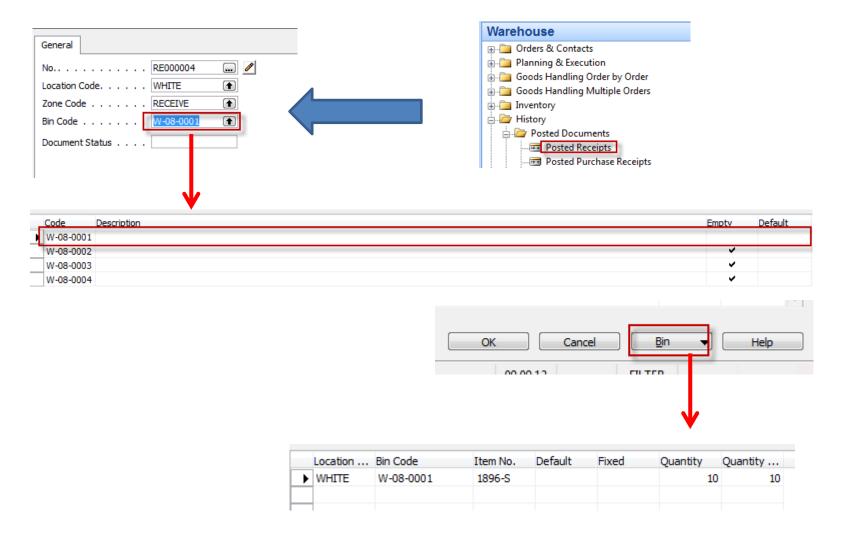
Creation of the Warehouse Receipt



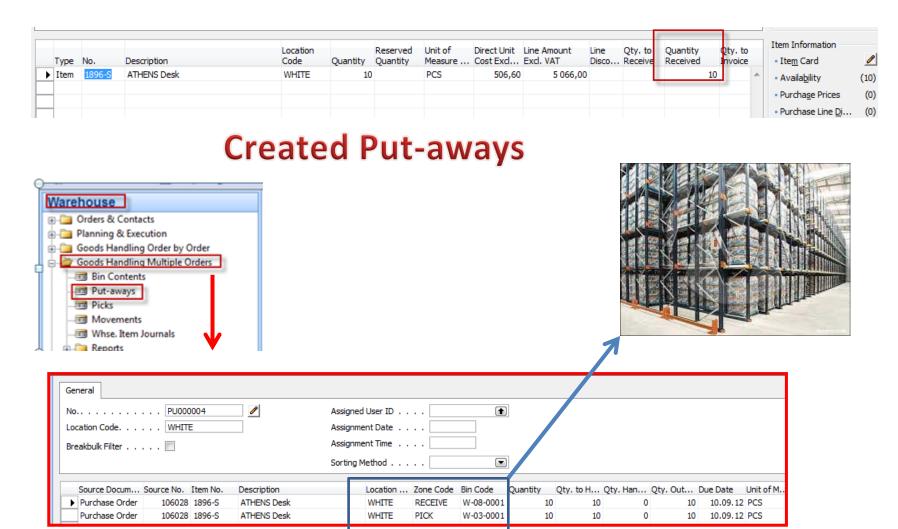
WH Receipt (F11->PA created)



Receipt bin content

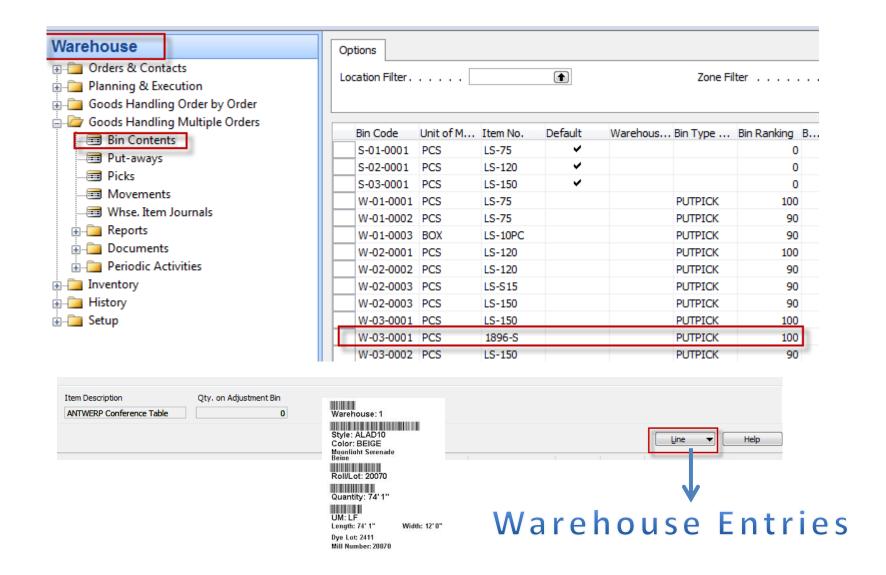


PO Lines after WH Receipt was posted



You can show a column there Action /Take-Place)

Registering Put-aways (F11)

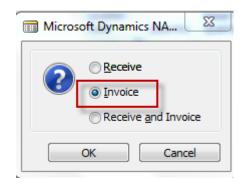


Warehouse Entries

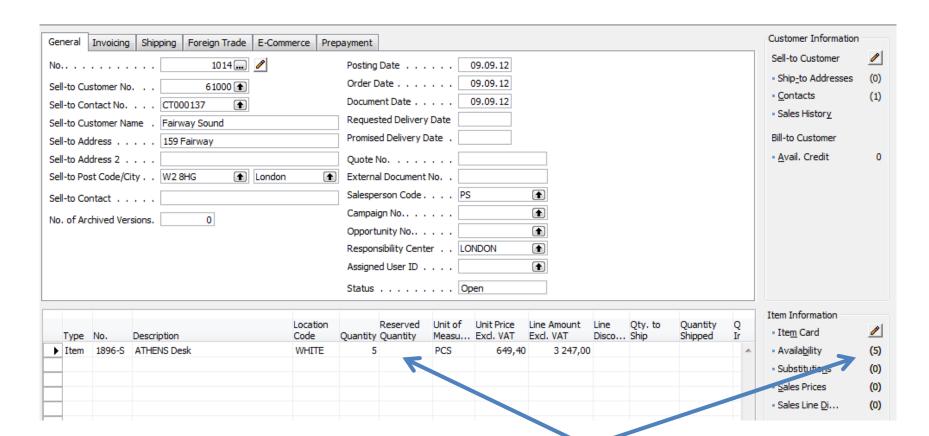
	Location						Variant		Unit of Measure !
Entry Type	Code	Lot No.	Zone Code	Bin Code	Item No.	Description	Code	Quantity	Code
Movement	WHITE		PICK	W-03-0001	1896-S			10	PCS



Posting PO (only Invoice)

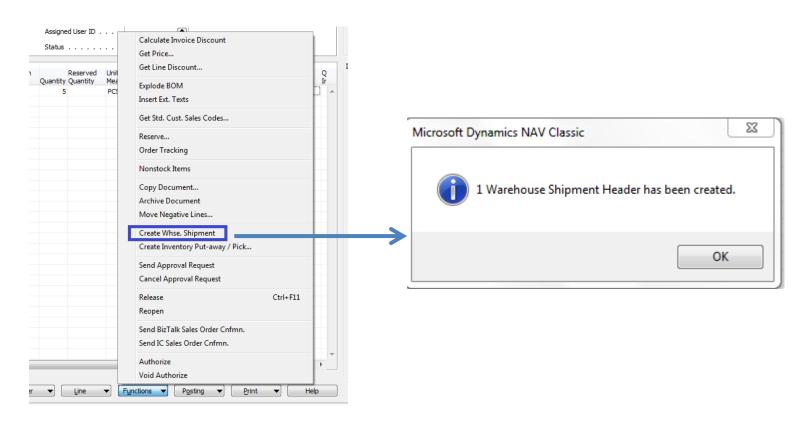


Sales Order

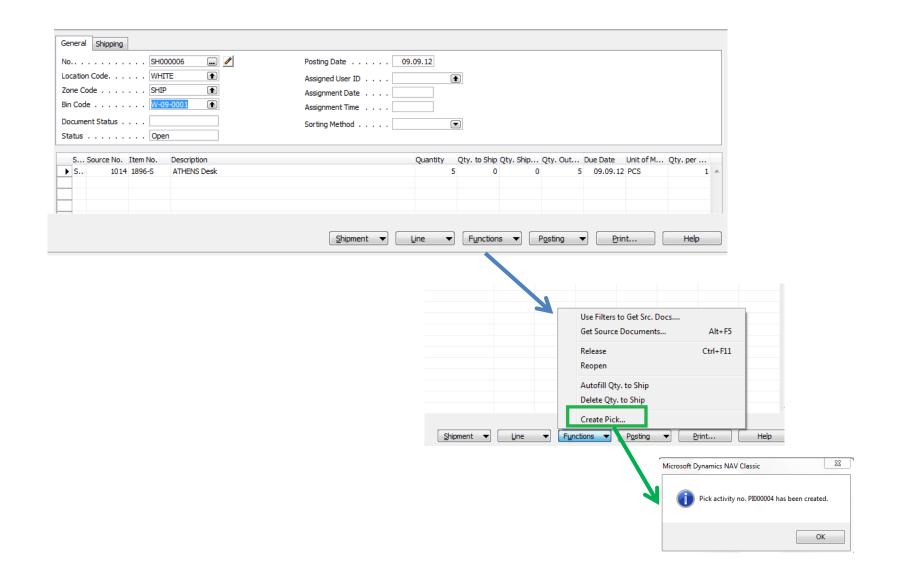


Creation of Warehouse Shipment

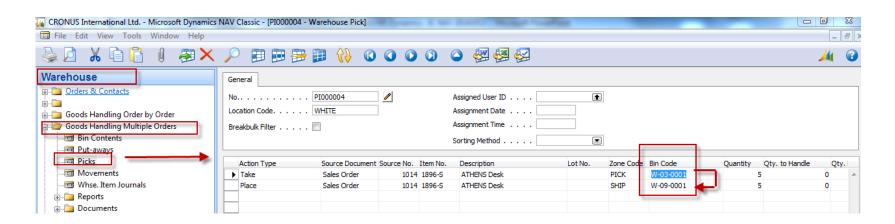
Before WHS creation change SO status from Open to Released!!



WHS Document and Pick Creation



Created Pick





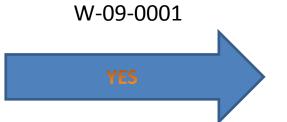
W-03-0001



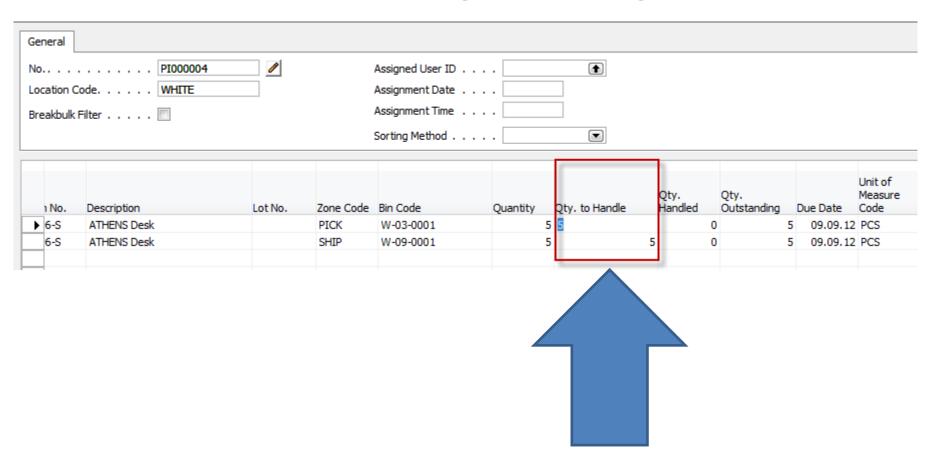
Microsoft Dynamics NAV Classic

Do you want to register the Pick Document?

Ano Ne

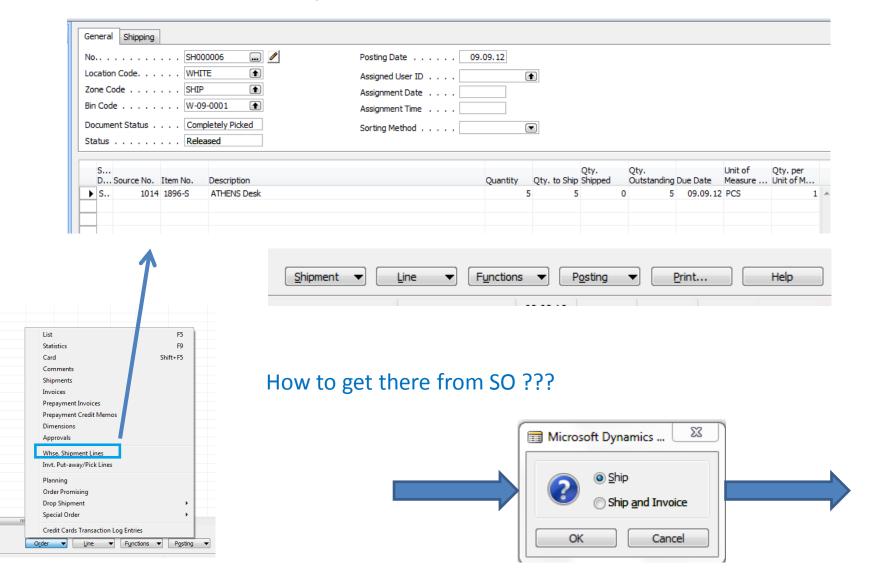


Before Registering ...



Enter Quantity to Handle

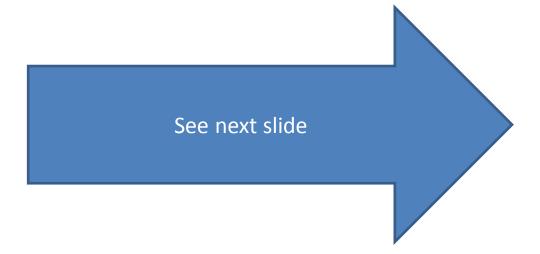
WH Shipment document



SO -Post only Invoice

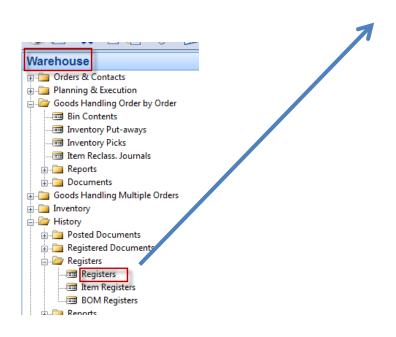


Warehouse Entries



Warehouse Entries

Entry Type	Location Code	Zone Code	Bin Code	Item No.	Whse. Document No.	Description	Source No.		Unit of Measure Code	Source Document	Source Line No.	Whse. Documen
Positive Adjmt.	WHITE	RECEIVE	W-08-0001	1896-S	R_000004		106028	10	PCS	P. Order	10000	Receipt
Movement	WHITE	RECEIVE	W-08-0001	1896-S	R_000004		106028	-10	PCS	P. Order	10000	Receipt
Movement	WHITE	PICK	W-03-0001	1896-S	R_000004		106028	10	PCS	P. Order	10000	Receipt
Movement	WHITE	PICK	W-03-0001	1896-S	SH000006		1014	-5	PCS	S. Order	10000	Shipment
Movement	WHITE	SHIP	W-09-0001	1896-S	SH000006		1014	5	PCS	S. Order	10000	Shipment
Negative Adimt.	WHITE	SHIP	W-09-0001	1896-S	S 000002		1014	-5	PCS	S. Order	10000	Shipment



Comment: use filter F7=Item No.=1896-S in order to only Item used in our model!!!

End of the section XI.

