MS Dynamics – nothing simpler

# NAVERTICA ()

Jaromír Skorkovský

Training Manager

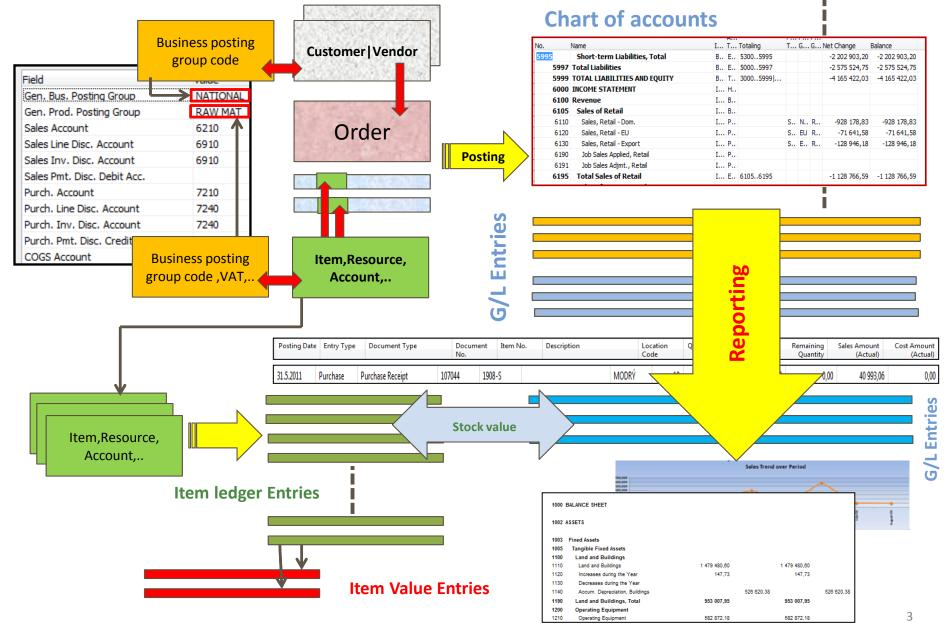
Anytime

# Agenda – concise screening of MS Dynamics NAV

- Short Live introduction—sales-replenishment-purchase-general ledger (International world wide demo database –WW or Czech database, company Cronus)
- PWP Nothing simpler form sequences and basic logic
- Live system (WW database or Czech database Cronus Financial Management)
  - Chart of accounts structure entries->Navigation
  - Budget
  - Setup Posting Group ->main setup in order to ensure proper and simple booking in the background of NAV
- Reporting standard
- Accounting Schedules reason, type of reports,...
- MS Dynamics Role Tailored Client live show principles
- Discussion

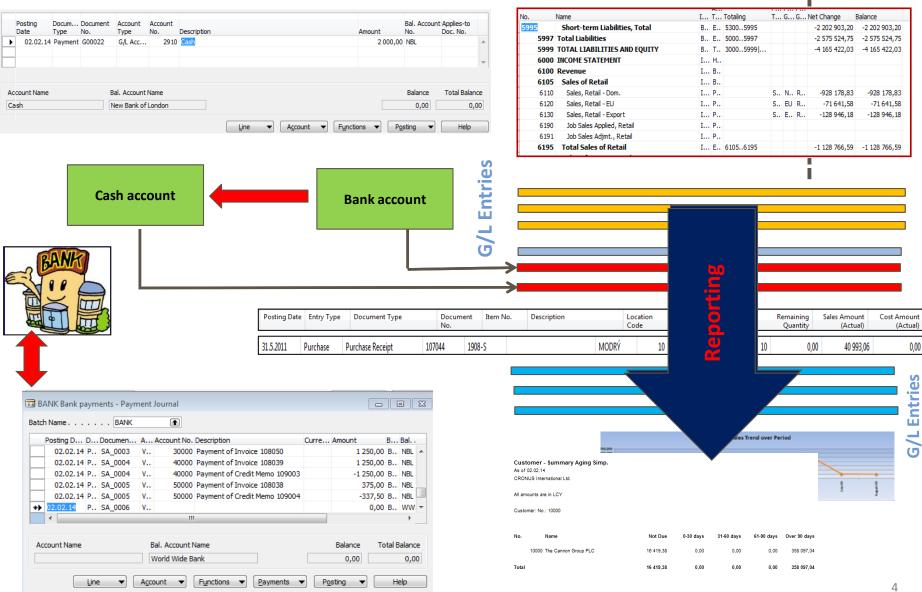
Main principles of reporting

# Accounting in NAV in one perspective (home study)



# Accounting in NAV main tool = General Journals (home study)

Chart of accounts



\_ 8 ×

🟄 k?

Microsoft Dynamics NAV Cl

File Edit View Tools Window Help

#### 🗁 💽, 🎖 🖹 🛍 🕕 🖅 🗰 ⅲ ☵ ☵ ☱ 🏘 K 🔹 🕨 🖈 🗰 🔜 🗠



 $\triangleright$ 

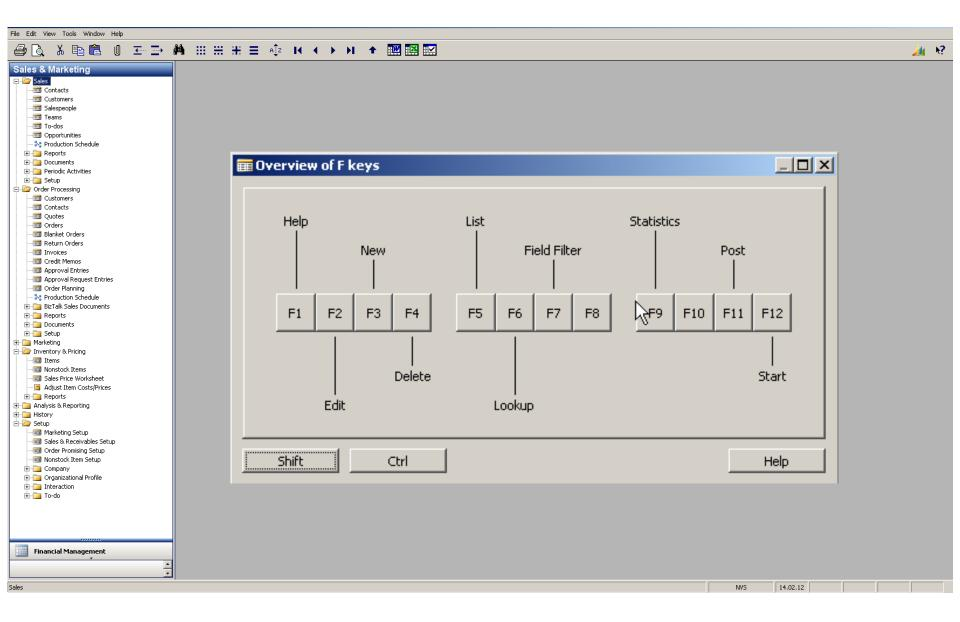
PrintVis unlimited - Microsoft Dynamics NAV Classic File Edit View Tools Window Help		_ 8 ×
		🔏 😽
PrintVis Crder Processing Purchase Final Inventory Production Constraints Analysis & Reporting Final History Final Report List Constraints Online Users Guide	Info for presenter : Database open from         Info for presenter : Database open from         Weikost databáze (HS) .<	
PrintVis         Image: PrintVis	Working area	

🚈 k?

File Edit View Tools Window Help

#### 🗁 🗋 👗 🖺 🛍 🕕 프 글 🗰 🖽 ☵ ☵ ☱ 🌵 ዞ ◀ ▸ ਮ 🛧 🏧 🕮 🔛

					<u>23</u> ~÷
Statisticing         Statistics         Statistics <tr< td=""><td>ſe</td><td>8</td><td>14.02.12</td><td></td><td></td></tr<>	ſe	8	14.02.12		



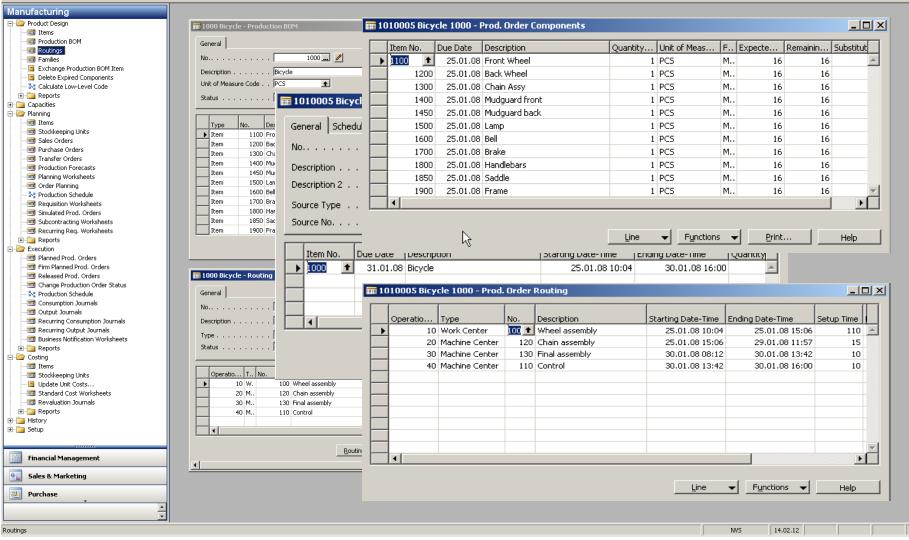
File Edit View Tools Window Help		<u>///</u>
Sales & Marketing		2
Sales     Contacts     Customers	General Communication Invoicing Payments Shipping Foreign Trade	
	General       Communication       Invoking       Payments       Shipping       Foreign Trade         No	
jales	NW5 14.02.12	

File Edit View Tools Window Help		
🕭 🗟 👗 🛍 🛍 🛛 📼 革 🖊		<u>/4 h?</u>
Sales & Marketing	🗰 10000 The Cappon Group PLC - Customer Card	
Sales         Image: Contacts	Image: The Cannon Group PLC - Customer Card         General       Communication       Invoicing       Payments       Shipping       Foreign Trade         No       The Cannon Group I       Search Name       THE CANNON GR         Name.       The Cannon Group I       Search Name       THE CANNON GR         Name.       The Cannon Group I       Search Name       THE CANNON GR         Address       The Cannon Group I       Search Name       Post Code/City         Address 2       Foreign Trade       E-Commerce       Prepayment         No.       2001 Im       Posting Date       Order Date         Phone No.       Sell-to Contact No.       Contact No.       Contact No.       Contact No.         Primary Contact No.       John Emory       Sell-to Address 2       Sell-to Address 2       Requested Delivery Date         Sell-to Address 2       Sell-to Address 2       Quote No.       Sell-to Address 2       Quote No.       Sell-to Address 2       Sell-to Contact No.       Sell-to Contact No.       Sell-to Contact No.       <	16.01.08       - Ship_to Addresses (2)         16.01.08       - ⊆ontacts (5)         5ales History       Bill-to Customer         Bill-to Customer       0
Approval Request Entries     Approval Request Entries     Order Planning     Setup     Documents     Documents     Marketing     Marketing     Marketing     Setup     Marketing     Setup     Marketing     Setup     Additional Marketing     Setup     Setup     Additional Marketing     Setup     Additional Marketing     Setup     Additional Marketing     Setup     Setup     Additional Marketing     Setup     Additional Marketing     Setup     Setup     Setup     Setup     Setup     Additional Marketing     Setup     S	Sel-to Concact       Implify Andy Teal       Subportant Code (111)         No. of Archived Versions.       0       Campaign No         Opportunity No       Responsibility Center       8         General       Invoicing       Replenishment       Status       0         No       S-MAN-10       Status       0         T       No.       Description       Location       Quantity         Reserve       Unit of       I       LS-MAN-1       Manual for Loudspeakers	
Reports	Base Unit of Measure PCS	- Availa <u>b</u> ility (75)
Analysis & Reporting     Analysis & Reporting     Analysis & Reporting	Bill of Materials	Substitutions (0)
Setup     Marketing Setup     Sales & Receivables Setup     Soles & Receivables Setup     Soles & Receivables Setup     Soles & Receivables Setup     Soles & Receivables     Company     Organizational Profile     To-do	Shelf No. Automatic Ext. Texts   Automatic Ext. Texts Image: Constraint of the second se	Sales Prices (0)     Sales Line Di (0)      Help
Financial Management		
jales —		NV5 14.02.12

🟄 k?

File Edit View Tools Window Help

#### 🗁 🗋 👗 🖹 🛍 🗉 🏧 📰 🖽 🖽 🖽 🗮 🗮 🗮 🔛



🗰 10000 The Cannon Group PLC - Customer Card	
General Communication Invoicing Payments Shipping Foreig	gn Trade
No 10000 📶 🥒	Search Name THE CANNON GR
Name The Cannon Group PLC	Balance (LCY) 168 889,91
Address	Credit Limit (LCY) 0,00
Address 2	Salesperson Code DD
Post Code/City B27 4KT 💽 Birmingham 主	Responsibility Center BIRMINGHAM
Country/Region Code GB 👚 💆	Service Zone Code M
Phone No 📃 📂	Blocked
Primary Contact No	Last Date Modified 11.05.10
Contact John Emory	
	<u>C</u> ustomer ▼ S <u>a</u> les ▼ Functions ▼ Help

📻 1850 Saddle - Item Card		
General Invoicing Replenishment Planning Foreign Trade Ite	em Tracking E-Commerce Warehouse	_
No	Search Description SADDLE	
Description Saddle	Inventory	
Base Unit of Measure PCS	Qty. on Parch. Order 0	
Bill of Materials	Qty. on Prod. Order 0	
Shelf No	Qty. on Component Lines 31	
Automatic Ext. Texts 📪 🗔	Qty. on Sales Order 0	
Created From Nonstoc	Qty. on Service Order 0	
Item Category Code MISC 💽	Service Item Group	
Product Group Code SUPPLIERS	Blocked	
	Last Date Modified 02.03.09	

Item

 $\mathbf{T}$ 

S<u>a</u>les

Purchases 💌

Functions 🔻

Help

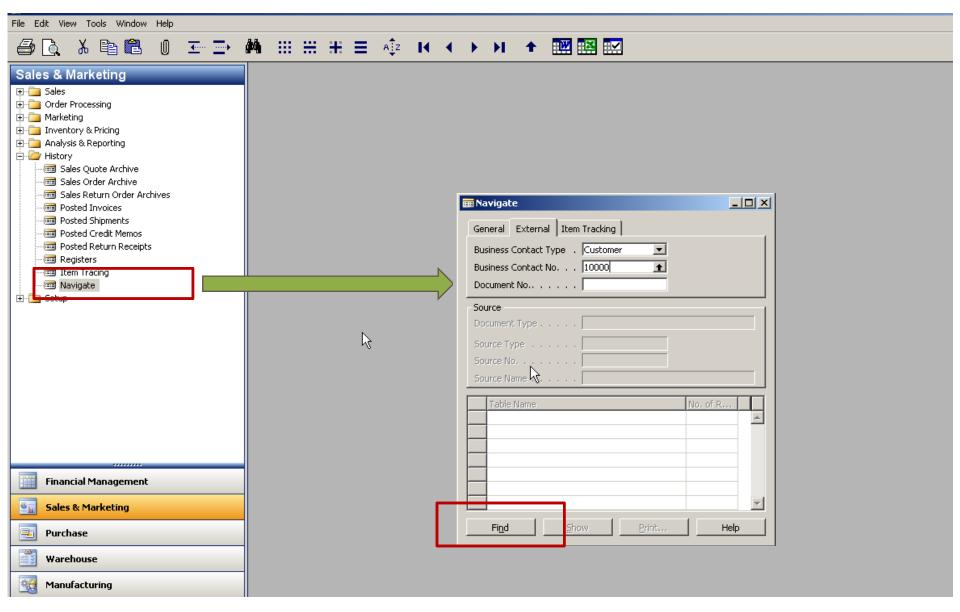
	ing	Document Type	Docume	Custome	Description	P-Order No.	Name	Job Name	Sales (LCY)	Curr	Original Amount	Amoont	Remaining A	Due Da
31	.12.07	Invoice	00-1	10000	Opening Entries, Customers		The Can		0,00		25 389,25	25 389,25	0,00	01.0
31	.12.07	Invoice	00-11	10000	Opening Entries, Customers		The Can		0,00		63 173,13	63 473,13	63 473,13	31.0
31	.12.07	Invoice	00-16	10000	Opening Entries, Customers		The Can		0,00		33 852,35	33 852,35	33 852,35	31.0
31	.12.07	Invoice	00-3	10000	Opening Entries, Customers		The Can		0,00		50 778,50	50 778,50	0,00	03.0
31	.12.07	Invoice	00-6	10000	Opening Entries, Customers		The Can		0,00		67 704,67	67 704,67	0,00	07.0
31	.12.07	Invoice	00-9	10000	Opening Entries, Customers		The Can		0,00		50 778,50	50 778,50	50 778,50	31.0
06	5.01.08	Invoice	103005	10000	Order 101001	N	The Can		6 615,23		8 269,04	8 269,04	8 269,04	03.0
13	3.01.08	Credit Memo	104001	10000	Credit Memo 104001		The Can		-234,27		-292,84	-292,84	-292,84	13.0
13	3.01.08	Payment	2596	10000	Payment 2008		The Can		0,00		-25 389,25	25 389,25	0,00	13.0
13	3.01.08	Payment	2596	10000	Payment 2008		The Can		0,00		-50 778,50	-50 778,50	0,00	13.0
13	3.01.08	Payment	2596	10000	Payment 2008		The Can		0,00		-67 704,67	-67 704,67	0,00	13.0
16	5.01.08	Invoice	103018	10000	Order 6005		The Can		3 281,50		4 101,88	4 101,88	4 101,88	16.0
21	.01.08	Invoice	103001	10000	Invoice 103001		The Can		7 438,50		8 182,35	8 182,35	8 182,35	21.0
30	0.01.08	Invoice	103030	10000	Order 101016		The Can		420,40		525,50	525,50	525,50	24.0
	Ger	0000 The Cannon Group neral Communication Ir		ents   Shipping		THE CANNON GR								
1	Ger No Nai Ad	neral Communication Ir 	ivoicing Payme 10000 _	ents   Shipping 	Search Name	The Cannon GB 168 889				Entry	▼ Functi	ions ▼	avigate	Help
(	Ger No Nai Ad	neral Communication Ir 	woicing Paym 10000 _ e Cannon Group 2 Market Square	ents   Shipping // PLC	Search Name	THE CANNON GB 168 889 DD T	9,91			Entry	▼ Functi	ions 🔻 <u>N</u> a	avigate	
1	Ger No Nai Adi Pos	neral Communication Ir 	ivoicing Paym 10000 . e Cannon Group 2 Market Square 7 4KT .	ents   Shipping  PLC Birmingham	Search Name	THE CANNON GB 168 889 DD T	,91			Entry	▼ Functi	ions ▼	avigate	<u>,</u>
<u> </u>	Ger No Nai Adi Pos	neral Communication Ir 	ivoicing Paym 10000 . e Cannon Group 2 Market Square 7 4KT .	ents Shipping	Search Name	THE CANNON GR 168 889 DD T BIRMINGHAM	),91 ,00			Entry	▼ Functi	ions ▼	avigate	<u>,</u>
(	Ger No Adu Pos Cou	neral Communication Ir 	ivoicing Paym 10000 . e Cannon Group 2 Market Square 7 4KT .	ents   Shipping  PLC Birmingham	Search Name	THE CANNON GR 168 889 DD T BIRMINGHAM	,91 ,00 •			Entry	▼ Functi	ions 🚽 📃	avigate	Help
1	Ger No Adu Adu Pos Cou	neral Communication Ir ame	voicing Paym 10000 e Cannon Group 2 Market Square 7 4KT 1	ents Shipping	Search Name	THE CANNON GR 168 889 CD T BIRMINGHAM M	),91 ),91 1 1 1 1 1 1 1			Entry	▼ Functi	ions 🚽 <u>N</u> a	avigate	<u>,</u>
	Ger No Ad Ad Pos Co Pho	neral Communication Ir me	voicing Paym 10000 e Cannon Group 2 Market Square 7 4KT 1 1	ents Shipping PLC Birmingham S	Search Name	THE CANNON GR 168 889 CD T BIRMINGHAM M	),91 ),91 1 1 1 1 1 1 1			Ent <u>r</u> y	▼ Functi	ions 🔻 📃	avigate	
	Ger No Ad Ad Pos Co Pho	ineral Communication Ir ime	voicing Paym 10000 e Cannon Group 2 Market Square 7 4KT 1 1	ents Shipping PLC Birmingham S	Search Name	THE CANNON GR 168 889 CD T BIRMINGHAM M	),91 ),91 1 1 1 1 1 1 1			Entry	F <u>u</u> ncti	ions	avigate	
	Ger No Ad Ad Pos Co Pho	ineral Communication Ir ime	voicing Paym 10000 e Cannon Group 2 Market Square 7 4KT 1 1	ents Shipping PLC Birmingham S	Search Name	THE CANNON GR 168 889 CD T BIRMINGHAM M	),91 ),91 1 1 1 1 1 1 1			Entry	▼ Functi	ions ▼	avigate	
	Ger No Ad Ad Pos Co Pho	ineral Communication Ir ime	voicing Paym 10000 e Cannon Group 2 Market Square 7 4KT 1 1	ents Shipping PLC Birmingham S	Search Name	THE CANNON GR 168 889 CD T BIRMINGHAM M	),91 ),91 1 1 1 1 1 1 1			Entry	▼ Functi	ions 🗸 📃	avigate	
	Ger No Ad Ad Pos Co Pho	ineral Communication Ir ime	voicing Paym 10000 e Cannon Group 2 Market Square 7 4KT 1 1	ents Shipping PLC Birmingham S	Search Name	THE CANNON GR 168 889 CD T BIRMINGHAM M	),91 ),91 1 1 1 1 1 1 1			Entry	▼ Functi	ions	avigate	

Posting	Document Type	Docume	Custome	Description	P-Order No.	Name	Job Name	Sales (LCY)	Curr	Original Amount Ar	nount	Remaining A	Due Da
31.12.07		00-1	10000	Opening Entries, Customers		The Can		0,00		25 389,25	25 389,25		
31.12.07	Invoice	00-11	10000	Opening Entries, Customers		The Can		0,00		63 473,13	63 473,13	63 473,13	31.0
31.12.07	Invoice	00-16	10000	Opening Entries, Customers		The Can		0,00		33 852,35	33 852,35	33 852,35	31.0
31.12.07	Invoice	00-3	10000	Opening Entries, Customers		The Can		0,00		50 778,50	50 778,50	0,00	03.0
31.12.07	Invoice	00-6	10000	Opening Entries, Customers		The Can		0,00		67 704,67	67 704,67	0,00	07.0
31.12.07	Invoice	00-9	10000	Opening Entries, Customers		The Can		0,00		50 778,50	50 778,50	50 778,50	31.0
06.01.08	Invoice	103005	10000	Order 101001		The Can		6 615,23		8 269,04	8 269,04	8 269,04	03.0
13.01.08	Credit Memo	104001	10000	Credit Memo 104001		The Can		-234,27		-292,84	-292,84	-292,84	13.0
13.01.08	Payment	2596	10000	Payment 2008		The Can		0,00		-25 389,25	-25 389,25	0,00	13.0
13.01.08	Payment	2596	10000	Payment 2008		The Can		0,00		-50 778,50	-50 778,50	0,00	13.0
13.01.08	Payment	2596	10000	Payment 2008		The Can		0,00		-67 704,67	-67 704,67	0,00	13.0
16.01.08	Invoice	103018	10000	Order 6005		The Can		3 281,50		4 101,88	4 101,88	4 101,88	16.0
21.01.08	Invoice	103001	10000	Invoice 103001		The Can		7 438,50		8 182,35	8 182,35	8 182,35	21.0
30.01.08	Invoice	103030	10000	Order 101016		The Can		420,40		525,50	525,50	525,50	24.0
				Source Document Type		nvoice			Ent <u>ry</u>	✓ Functions	· · · · · · · · · · · · · · · · · · ·	avigate	Help
				Source Type	1	10000 Youp PLC		_					
				Table Name       Posted Sales Invoice       G/L Entry       VAT Entry       Cust. Ledger Entry		N	o. of R 1 5 1 1						

📰 103030 The Cannon Group PLC - Posted Sales Invoice	
General Invoicing Shipping Foreign Trade BizTalk	
No 103030 🥒	Posting Date
Sell-to Customer No 10000	Document Date 24.01.08
Sell-to Contact No	Quote No
Sell-to Customer Name . The Cannon Group PLC	Order No
Sell-to Address 192 Market Square	Pre-Assigned No
Sell-to Address 2	External Document No
Sell-to Post Code/City B27 4KT Birmingham	Salesperson Code PS
Sell-to Contact Mr. Andy Teal	Responsibility Center
	No. Printed 0

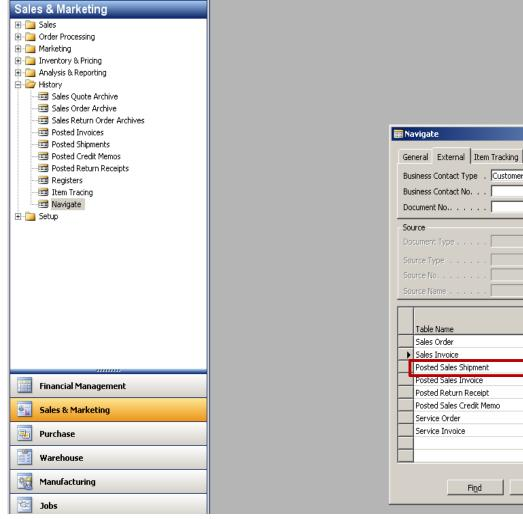
	т	No.	Description	Quantity	Unit of M	Unit Pric	Line Amount	Line	
•	I	1920-5	ANTWERP Conference Table		PCS	420,40			4
									-

	Invoice	-	Line	-	Functions 👻	Print	<u>N</u> avigate	Help	
--	---------	---	------	---	-------------	-------	------------------	------	--



File Edit View Tools Window Help

#### 🕘 🗋 👗 🖺 🛍 🕕 🖅 🔿 📫 🖽 🖽 🗄 🗄 🗮 🗮 🗮 🔛

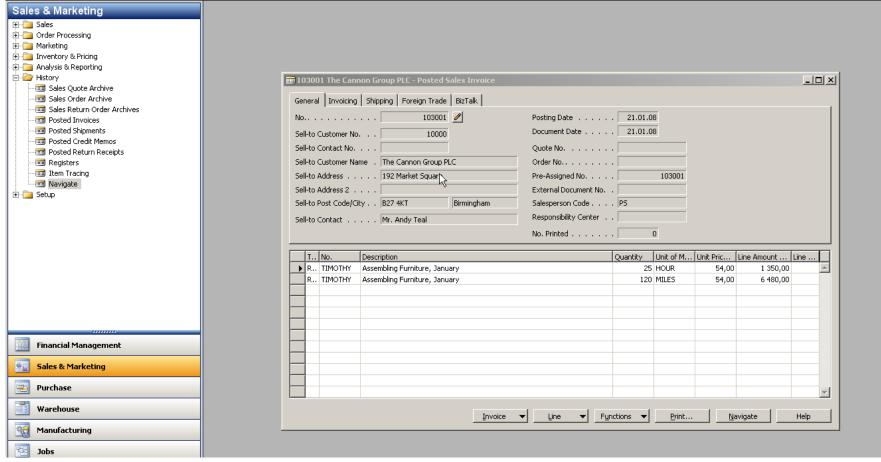


∎ Navigate		×I
General External Item Tracking		
Business Contact Type . Customer		
Business Contact No 10000 🛨		
Document No		
Source		1
Document Type	_	
Source Type		
Source No		
Source Name	_	
		-
Table Name	No. of Records	
Sales Order	3 🔺	1
Sales Invoice	5 +	
Posted Sales Shipment	6	
Posted Sales Invoice	4	
Posted Return Receipt Posted Sales Credit Memo	1	
Service Order	1	
Service Order	17	
Find Show Print	Help	

File Edit View Tools Window Help				
🕘 🗟 👗 🛍 🛍 🛛 🖭 🚍	M 🖽 🕀 🗄	Ħ ⊟ AĴZ I4 4 →	N 🛧 🕅 🖾 🔽	
Sales & Marketing Sales Order Processing Marketing Analysis & Reporting Sales Quote Archive Sales Order Archive Sales Return Order Archives Soles Return Order Archives Soles Return Receipts Soles Return Receipts Registers Registers Setup Setup		■ Posted Sales Invoices No. Sell-to C 103001 1000 103005 1000 103018 1000		

File Edit View Tools Window Help





File Edit View Tools Window Help

#### 🗁 🗋 👗 🖺 🛍 🕕 프 글 🗰 🖽 ☵ ☵ ☱ 🌵 ዞ ◀ ▸ ਮ 🛧 🏧 🖼 🔛

1	<b>h?</b>

Financial Management		
E- Consultadyn	No. Name	A G G G G I. G I. I. Totaling P B P Net Change Balance
- Chart of Accounts	No. Valle 5490 Accounts Payable, Total	B., E., 5400.,5490 -409 168,70 -409 168,70
- Budgets	5500 Inv. Adjini. (Interim)	B., B.,
	5510 Inv. Admit. (Interim), Retail	B P
🗄 🚞 Analysis & Reporting	5530 Inv. Admit. (Interim), Rew Mat	B., P.,
Intercompany Postings		B., E., 55005590
🕀 🧰 Reports	5590 Inv. Adjmt. (Interim), Total 5600 VAT	B., B.,
History		
😟 🧰 Periodic Activities	5610 Sales VAT 25 %	B. P418 141,26 -418 141,26
🗄 💼 Cash Management	5611 Sales VAT 10 %	B P6 846,06 -6 846,06
	5620 Purchase VAT 25 % EU	B P9645,78 -9645,78
Customers	5621 Purchase VAT 10 % EU	B. P.,
Sales Journals	5630 Purchase VAT 25 %	B., P., 242 563,22 242 563,22
Cash Receipt Journals	5631 Purchase VAT 10 %	B., P., 555,91 555,91
	5710 Fuel Tax	B., P., 3 200,57 3 200,57
	5720 Electricity Tax	B., P.,
Approval Entries	5730 Natural Gas Tax T	B., P.,
Approval Request Entries	5740 Coal Tax	B., P.,
Combine Shipments	5750 CO2 Tax	B., P., 1600,30 1600,30
Combine Return Receipts	5760 Water Tax	B., P.,
	5780 VAT Payable	B., P.,
Documents	5790 VAT, Total	B., E., 56005790 -186 713,10 -186 713,10
🕀 💼 History	5795 Prepaid Service Contracts	B., B.,
🗄 💼 Periodic Activities	5796 Prepaid Hardware Contracts	B., P., S., N., S.,
😟 💼 Setup	S790 Prepaid Sharware Contracts	B. P. S. N. S.
Payables		B., E., 57955799
terencery terencery terencery terencery	5800 Personnel-related Items	B., B.,
E Setup	5810 Withholding Taxes Payable	B., P., -84 874,55 -84 874,55
	5820 Supplementary Taxes Payable	B., P., -31 536,00 -31 536,00
Financial Management	5830 Payroll Taxes Payable	B., P., -15 924,04 -15 924,04
	5840 Vacation Compensation Payable	B., P., -6 186,06 -6 186,06
Sales & Marketing	5890 Total Personnel-related Items	B., E., 58005890 -138 520,65 -138 520,65
	5900 Other Liabilities	B., B.,
E Purchase	5910 Dividends for the Fiscal Year	B., P.,
	5920 Corporate Taxes Payable	B., P., -34 572,80 -34 572,80
Warehouse	5990 Other Liabilities, Total	B., E., 59005990 -34 572,80 -34 572,80
247	5995 Short-term Liabilities, Total	B., E., 53005995 -2 153 158,42 -2 153 158,42
Manufacturing	5997 Total Liabilities	B., E., 50005997 -2 525 779,97 -2 525 779,97
Jobs	5999 TOTAL LIABILITIES AND EQUITY	B., T., 30005999 3 571 898,37 -3 571 898,37
Jobs	6000 INCOME STATEMENT	I H
Resource Planning	5100 Revenue	I B
		I B
Service	6110 Sales, Retail - Dom.	I P 5. N R819 292,72 🕨 -819 292,72
EQ Service	6120 Sales, Retail - EU	I P 5 EU R87 881,45 -87 881,45
Human Resources	6130 Sales, Retai - Export	I P 5 E R128 946,18 -128 946,18
	6190 Job Sales / recail	I P
Administration	6.190 Job Sales Adplied, roctail	I P
San Advision	6195 Total Sales of Retail	I E 61056195 -1 036 120,35 -1 036 120,35
	6205 Sales of Raw Materials	
Shortcuts	6210 Sales, Raw Materials - Dom.	I P 5 N R4 449 575,12 -4 449 575,12
		Account 🗸 Balance 🖌 Functions 🖌 Help
Net Change: -819 292,72		NV5 15.02.12
		,

\_ <u>8 ×</u>

🔏 K?

📰 File Edit View Tools Window Help

#### 

nancial Management	Posting D., Docume G/L Acco Description	G., G., G., Amount	B., Bal. Acc	ID O	der No. Job Description	G/L Account Name	Entry No.
🗁 General Ledger	01.01.07 2007-1 6110 Entries, January 2007	S., N., R., -66 834	51 G	0		Sales, Retail - Dom.	49
	01.02.07 2007-2 6110 Entries, February 2007	S., N., R., -69 271	59 G	0		Sales, Retail - Dom.	229
🛅 Budgets	01.03.07 2007-3 6110 Entries, March 2007	S., N., R., -74 007	80 G	0		Sales, Retail - Dom.	421
🛅 General Journals	01.04.07 2007-4 6110 Entries, April 2007	S., N., R., -73 587	88 G	0		Sales, Retail - Dom.	600
🗄 🛅 Analysis & Reporting	01.05.07 2007-5 6110 Entries, May 2007	5 N R62 127	37 G	0		Sales, Retail - Dom.	772
🗄 🛅 Intercompany Postings	01.06.07 2007-6 6110 Entries, June 2007	S., N., R., -43 359	79 G	0		Sales, Retail - Dom.	976
🗄 🛅 Reports	01.07.07 2007-7 6110 Entries, July 2007	5 N R40 660	82 G.,	0		Sales, Retail - Dom.	1175
🗄 🧰 History	01.08.07 2007-8 6110 Entries, August 2007	5 N R42 916		0		Sales, Retail - Dom.	1366
🗄 🚞 Periodic Activities	01.09.07 2007-9 6110 Entries, September 2007	S., N., R., -76 539		0		Sales, Retail - Dom.	1566
🚞 Cash Management	01.10.07 2007-10 6110 Entries, October 2007	S., N., R., -68 940		0		Sales, Retail - Dom.	1760
Receivables	01.10.07 I 103027 6110 103027 62000 30019 Barbie Gets	S., N., R., -3 638		26	30019 Barbie Gets Married Boxes	Sales, Retail - Dom.	2779
- 🛅 Customers	01.11.07 2007-11 6110 Entries, November 2007	S., N., R., -74679		0	Soors barble dets Married boxes	Sales, Retail - Dom.	1955
		S., N., R., -56 592		0			215
				0		Sales, Retail - Dom.	
	02.12.07 I 103020 6110 Invoice 1002		40 G	-		Sales, Retail - Dom.	275
- Credit Memos	10.12.07 I 103019 6110 Invoice 1001	5 N R1 063		0		Sales, Retail - Dom.	275
- 🧰 Approval Entries	06.01.08 I 103005 6110 Order 101001	5 N R6 963		0		Sales, Retail - Dom.	255
- 🧰 Approval Request Entries	10.01.08 I 103025 6110 103025 40000 30008 Indiana Jon	5 N R		9	30008 Indiana Jones image brochure		277
Combine Shipments	13.01.08 I 103008 6110 Order 101004		40 G	0		Sales, Retail - Dom.	258
Combine Return Receipts	13.01.08 C 104001 6110 Credit Memo 104001	5 N R 246	60 G	0		Sales, Retail - Dom.	258
E Peports	14.01.08 I 103021 6110 Invoice 1003	S., N., R., -688	90 G	0		Sales, Retail - Dom.	276
Documents	15.01.08 I 103009 6110 Order 101012	S., N., R., -178	00 G	0		Sales, Retail - Dom.	261
🗄 🚞 History	15.01.08 C., 104002 6110 Credit Memo 104002	5 N R 649	40 G	0		Sales, Retail - Dom.	261
E in Periodic Activities	16.01.08 I 103018 6110 Order 6005	5., N., R., -2 920	00 G.,	0		Sales, Retail - Dom.	275
± - 🧰 Setup		e 11 e e11	60 G.			Cales Patal Parma	264
Payables	21.01.08 I 103014 6110 Order 101007	5., N., R., -944	60 G	0		Sales, Retail - Dom.	268
Fixed Assets	25.01.08 I 103034 6110 101005 30000	S., N., R., -1 681		0		Sales, Retail - Dom.	279
Inventory	30.01.08 I 103030 6110 101016 10000		40 G.,	0		Sales, Retail - Dom.	278
🔁 Setup	05.02.08 I 103028 6110 101018 10000 05.02.08 I 103028 6110 103028 20000 30020 BigSmile To	S., N., R., -21 995		27	30020 BigSmile Tooth paste boxes	Sales, Retail - Dom.	278
						,	
Financial Management	07.02.08 I 103026 6110 103026 62000 30018 Barbie Vete	5 N R3 638		25	30018 Barbie Veterenarian Boxes	Sales, Retail - Dom.	277
- -	15.03.08 I 103029 6110 103029 60000 30024 Mobile phon	5 N R6 373		31	30024 Mobile phones in modern hous		278
Sales & Marketing	10.05.08 I 103024 6110 103024 40000 30017 Drupa Kick-	5 N R3 142		24	30017 Drupa Kick-off 1	Sales, Retail - Dom.	277
-	21.05.08 I 103022 6110 103022 40000 30001 Printshow B	5., N., R., -2199		2	30001 Printshow Beautiful close-up b	,	276
Purchase	23.05.08 I 103023 6110 103023 30000 30003 Drupa Kick-	S., N., R., -2 070	00 G	4	30003 Drupa Kick-off 2	Sales, Retail - Dom.	276
Purchase	18.08.08 I 103035 6110 103035 30000 30055 Imagebrosch	5 N R1 202	00 G	81	30055 Imagebroschur Kalle und Lutz	Sales, Retail - Dom.	280
Warehouse	21.08.08 I 103036 6110 103036 30000 30061 Demo Bong	S., N., R., -1859	00 G	89	30061 Envelope Printing	Sales, Retail - Dom.	282
-	03.09.08 I 103037 6110 103037 30000 30065 Creating a	5 N R99	92 G.,	93	30065 Creating a Template for 8 p br	Sales, Retail - Dom.	283
Manufacturing	03.09.08 I 103037 6110 103037 30000 30065 Creating a	S., N., R., -487	00 G	93	30065 Creating a Template for 8 p br	Sales, Retail - Dom,	283
5	03.09.08 I 103037 6110 103037 30000 30065 Creating a		80 G	93	30065 Creating a Template for 8 p br		283
Jobs	03.09.08 I 103037 6110 103037 30000 30065 Creating a		09 G	93	30065 Creating a Template for 8 p br		284
	03.09.08 I 103037 6110 103037 30000 30065 Creating a	5., N., R., -1000		93	30065 Creating a Template for 8 p br		284
Resource Planning	03.09.08 I 103037 6110 103037 30000 30065 Creating a		50 G	93	30065 Creating a Template for 8 p br		284
J						,	
Service	03.09.08 I 103037 6110 103037 30000 30065 Creating a		76 G	93	30065 Creating a Template for 8 p br	,	284
3	03.09.08 I 103037 6110 103037 30000 30065 Creating a		13 G.,	93	30065 Creating a Template for 8 p br		285
Human Resources	03.09.08 I 103037 6110 103037 30000 30065 Creating a		49 G	93	30065 Creating a Template for 8 p br		285
- Haman Resources	05.09.08 I 103038 6110 103038 30000 30067 Demo Ino	5 N R2 529	00 G	98	30067 Slovenia by night	Sales, Retail - Dom.	286
Administration	09.09.08 I 103039 6110 103039 30000 30068 Demo Marahr	S., N., R., -705	00 G	104	30068 Ship equiment	Sales, Retail - Dom.	287
, namest doon	16.09.08 I 103040 6110 103040 30000 30073 Demo Adam	S., N., R., -2 549	00 G	110	30073 Happy day	Sales, Retail - Dom.	288
AdVision						· · · · · · · · · · · · · · · · · · ·	
Shortcuts							
-						number 1 No. 1	
					Ent <u>r</u> y 🔻	Functions <u>N</u> avigate	Help

📰 File Edit View Tools Window Help								- 8 ×
🕘 🗟 👗 🖺 🛍 🛛 🖭 🚍							1	<b>k?</b>
Financial Management	General External Item Tracking							
🖃 🗁 General Ledger								1
Chart of Accounts	Document No							
	Posting Date [21.01.08							
- 🗐 General Journals								
🗄 🚞 Analysis & Reporting								
Intercompany Postings	Source							-
🕀 🧰 Reports	Document Type Posted Sales Invoice							
🕀 🧰 History								
主 🛅 Periodic Activities	Source Type Customer							
🕀 🧰 Cash Management	Source No							
😑 🦢 Receivables	Source Name Selangorian Ltd.							
- Customers								
							No. of	
Cash Receipt Journals	Table Name						Records	
	Posted Sales Invoice						1	<b>A</b>
	G/L Entry						4	
Approval Entries	VAT Entry						1	
Approval Request Entries							1	
	Cust. Ledger Entry Detailed Cust. Ledg. Entry						1	
Combine Record Receipts	Value Entry						1	ī I
Documents							-	
History							-	
Periodic Activities							-	-
🗄 🛅 Setup							-	-
Fixed Assets								
🗄 🛅 Inventory								
⊕ 💼 Setup								
Financial Management								
Sales & Marketing								
Purchase								
Warehouse								
Manufacturing								
								-
Jobs								
🔁 Resource Planning								
Service							_	
Human Resources								
<b>Administration</b>								
AdVision								
Shortcuts								~
A					<b></b> 1	1	1	1
			Find		Show	Print	Help	P
Table Name: Posted Sales Invoice		N∀S		15.02.12		FILTER		

	No.	Description	Substitut	. Bill of Ma	Producti	Routing	. Base Uni	Cost is A	Ur	
elangorian Ltd Posted Sales I	4C	Process ink					KG	~	<b></b>	
nvoicing Shipping Foreign Trade	766BC-A	CONTOSO Conference System		~			PCS	¥		
	766BC-B	CONTOSO Office System		~			PCS	~		
omer No 20000	▶ 766BC-C	CONTOSO Storage System		~			PCS	~		
act No	80102-T	17" M780 Monitor					PCS	~		
omer Name . Selangorian Ltd.	80103-T	19" M009 Monitor					PCS	~		
ess 153 Thomas Drive	80208-T	Microsoft Intellimouse					PCS	~		
ess 2	80216-T	Ethernet Cable					PCS	~		
Code/City CV6 1GY	80218-T	Hard disk Drive					PCS	~		
tact Mr. Mark McArthur	8904-W	Computer - Basic Package		¥			PCS	~	-	
	•									
	ОК	Cancel It	em 🚽	S <u>a</u> les ·	→ Purchas	ses 🚽	Functions	- Heli	.	F
Ne. Destruction				200						
766BC-C CONTOSO Storage Syste	m						1 PCS	944,60	944	<b>1</b> ,60
			····· •				_			
	📰 766B	C-C CONTOSO Storage System - Item (	ard							
	Genera	I Invoicing Replenishment Planning	Foreign Trade   Ite	em Tracking   E-Cu	ommerce Ware	nouse				
							1			
			-							
		otion CONTOSO Storage S	em	Inventory		2				
				Qty. on Purch. Qty. on Prod. O		0				
		1aterials 🔽								
		lo		Qty. on Compon		0	Prin	t <u>N</u> a	vigate	
		atic Ext. Texts 🗖		Qty. on Sales Or		0				
	Create	d From Nonstoc 🗖		Qty. on Service		0				
	Item C	ategory Code 📃 主		Service Item Gro	oup	Ť				
		t Group Code 🔹 🔒 👘		Blocked	🗖					
	Produc									
	Produc			Last Date Modifi	ed	02.03.09				
	Produc			Last Date Modifi	ed	02.03.09				

	· · · · · · · · · · ·	
🗰 766BC-C CONTOSO Storage System - Item Card		<u> </u>
General Invoicing Replenishment Planning Foreign Trade It	em Tracking   E-Commerce   Warehouse	
No	Search Description CONTOSO STOR	
Description CONTOSO Storage System	Inventory	
Base Unit of Measure PCS	Qty. on Purch. Order 👝 🔤 👤	
Bill of Materials 🔽	Qty. on Prod. Order 0	
Shelf No	Qty. on Component Lines 0	
Automatic Ext. Texts	Qty. on Sales Order 0	
Created From Nonstoc 🗖	Qty. on Service Order 0	
Item Category Code	Service Item Group	
Product Group Code	Blocked	
	Last Date Modified 02.03.09	
Item 👻 Sales		Help
<u>Trem</u> <u>Dēles</u>		
		• • • •

Drill down function

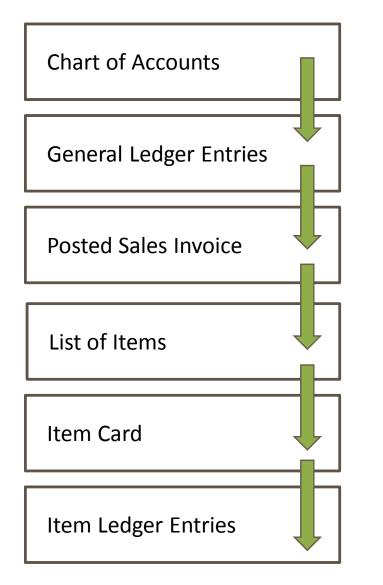
#### 📰 Item 766BC-C CONTOSO Storage System - Item Ledger Entries

		Document Type	No.	Item No.	Description "	Location Code						Cost Amount (Non-Invtbl.)	Open
1.01.08	Sale	Sales Shipment 💌	102013	766BC-C		GREEN	-1	-1	0	916,26	-614,00	0,00	
3.01.08	Sale	Sales Shipment	102018	766BC-C		GREEN	-1	-1	-1	944,60	-614,00	0,00	~
3.01.08	Sale	Sales Return Re	107003	766BC-C		GREEN	1	1	0	-916,26	614,00	0,00	
.12.07	Positi		START	766BC-C		BLUE	2	2	2	0,00	1 166,60	0,00	~
.12.07	Positi		START	766BC-C		RED	1	1	1	0,00	583,30	0,00	~
B.	.01.08	.01.08 Sale	01.08 Sale Sales Return Re 12.07 Positi	01.08         Sale         Sales Return Re         107003           12.07         Positi         START	01.08         Sale         Sales Return Re         107003         766BC-C           12.07         Positi         START         766BC-C	01.08         Sales         Sales Return Re         107003         766BC-C           12.07         Positi         START         766BC-C	O1.08         Sale         Sales Return Re         107003         766BC-C         GREEN           12.07         Positi         START         766BC-C         BLUE	O1.08         Sales         Sales Return Re         107003         766BC-C         GREEN         1           12.07         Positi         START         766BC-C         BLUE         2	O1.08         Sale         Sales Return Re         107003         766BC-C         GREEN         1         1           12.07         Positi         START         766BC-C         BLUE         2         2	O1.08         Sales         Sales Return Re         107003         766BC-C         GREEN         1         1         0           12.07         Positi         START         766BC-C         BLUE         2         2         2	O1.08         Sales         Sales Return Re         107003         766BC-C         GREEN         1         1         0         -916,26           12.07         Positi         START         766BC-C         BLUE         2         2         0,00	O1.08         Sale         Sales Return Re         107003         766BC-C         GREEN         1         1         0         -916,26         614,00           12.07         Positi         START         766BC-C         BLUE         2         2         0,00         1166,60	O1.08         Sale         Sales Return Re         107003         766BC-C         GREEN         1         1         0        916,26         614,00         0,00           12.07         Positi         START         766BC-C         BLUE         2         2         0,00         1166,60         0,00

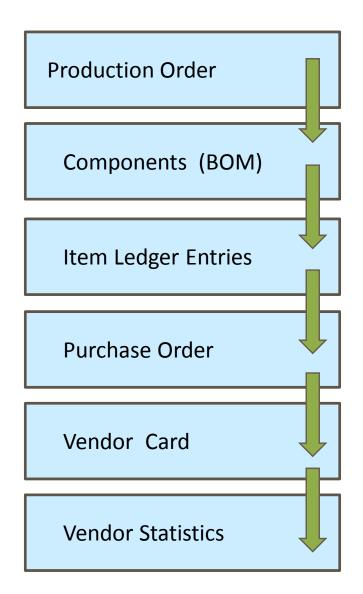
Entry

Help

- D ×



#### WHAT WAS PRESENTED SO FAR

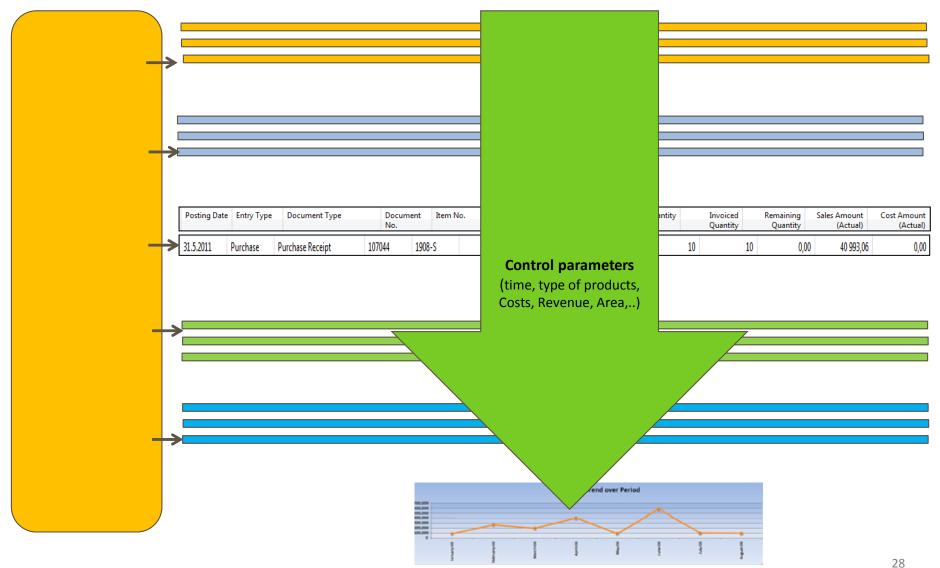


### WHAT CAN BE ALSO SHOWN

# Reporting (NAV tools or JETs)



## Main principles (source tables and their entries)



Working capital – setup of the accounting schedule from NAV

Číslo řady	Popis	Typ s	Součet	Typ řady	T	Z	Tučně	Nová stran
		Účty		Pohyb	Č	Α		
	Working Capital Analysis	Účty		Pohyb	Č	Α	~	
1	Goods all	Součty	139995	Pohyb	Č	Α		
2	2 Receivables	Součty	315995	Pohyb	Č	Α		
3	3 Cash total	Součty	211995	Pohyb	Č	Α		
4	Banks all	Součty	221995	Pohyb	Č.,	Α		
TR	Receivables	Vzorec	1+2+3+4+5	Pohyb	Č	Α	~	
		Účty		Pohyb	Č	Α		
5	5 Short bank credits	Účty	231000	Pohyb		Α		
e	o Splatné závazky, celkem	Součty	321995	Pohyb		Α		
7	Prepayments	Účty	324100	Pohyb		Α		
8	Associate liabilities	Součty	368995	Pohyb		Α		
TP	Payables		5+6+7+8	Pohyb		Α		
		Účty		Pohyb		Α		
	Working capital	Vzorec	TR TP	Pohyb	Č	Α	~	
1								

• Working capital – Show of the results from NAV

zev účetr	ního schém 🚾 🗈	Filtr data	01.0	1.0831.03.08		
zev rozlo	žení sloupce . WC 👔	Filtr rozp	očtu	٦		
Číslo řad	y Popis	Net change (0)	Net change (-3M)	Net change (-6M)	Net change (-9M)	
	Wedles Control to a bails					
	Working Capital Analysis 1 Goods all	22 734 286,66	22 868 622,95	35 133 928,96	34 203 102,87	
	2 Receivables	8 896 962,33	15 620 590,10	13 095 293,10	-2 424 454,90	
	3 Cash total	-28 167,60	36 920,70	15 055 255,10	-2 -2 - 2 - 7 - 7 - 7 - 7 - 7 - 7 - 7 -	
	4 Banks all	7 249 513,07	-161 688,80		-2 694 006,24	
TR	Receivables	30 460 492,90	57 101 259,84	34 005 343,10	25 923 710,64	
	5 Short bank credits	-8 392 101,56	18 736 814,89	-14 223 878,96	-3 160 931,09	
	6 Splatné závazky, celkem	-12 766 412,03	-9 171 504,29	-3 876 790,60	295 083,40	
	7 Prepayments					
1	8 Associate liabilities					
ТР	Payables	-21 158 513,59	9 565 310,60	-18 100 669,56	-2 865 847,69	
	Working capital	9 301 979,31	66 666 570,44	15 904 673,54	23 057 862,95	

1 7 31 3 12 1 4 🕨

Funkce 👻 Nápověda

## Working capital – Show of the results from JETs

#### **Working Capital & Current Ratio**

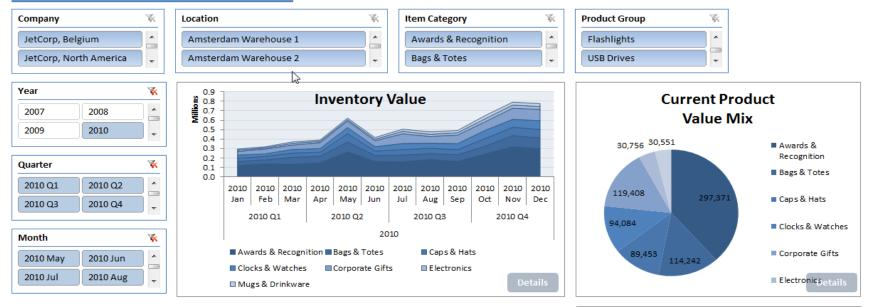
Report Date 8/23/2011

		<b>▶</b> 2011										
	January	February	March	April	May	June	July	August	September	October	November	December
Current Assets	74,405	(90,939)	(16,110)	136,096	(92,528)	101,144	(155,777)	174,615	(363,170)	1,015	72,525	(72,789)
Current Liabilities	109,902	(62,118)	(14,989)	127,587	(76,890)	78,566	(193,757)	112,467	(376,168)	2,070	79,494	(65,841)
Working Capital	(35,497)	(28,821)	(1,121)	8,508	(15,638)	22,579	37,980	62,148	12,998	(1,055)	(6,969)	(6,948)
Current Ratio	0.68	1.46	1.07	1.07	1.20	1.29	0.80	1.55	0.97	0.49	0.91	1.11

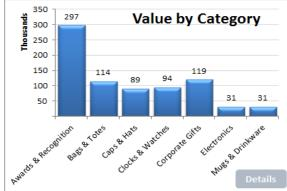




#### **Inventory - Dashboard**



Average Inventory Value	-				
	Period	Prev. Yr	Variance	%	Grand Total
Awards & Recognition	188,840	200,797	-11,957	-5.95%	188,840
■ Bags & Totes	72,551	83,459	-10,908	-13.07%	72,551
	56,765	63,983	-7,218	-11.28%	56,765
	57,043	63,353	-6,310	-9.96%	57,043
	73,856	81,520	-7,664	-9.40%	73,856
Electronics	19,293	18,451	842	4.56%	19,293
Mugs & Drinkware	19,052	16,732	2,320	13.86%	19,052



# Some chosen analysis examples (JETs)

#### Accounts Receivable Dashboard Company W. **Open Amounts** Top Customers Past Due 60 Days or more -JetCorp, Belgium 100.000.000 30,000,000 26.653.960 JetCorp, North Am. 25,000,000 80.000.000 16 Country 19,013,584<sub>18,345,498</sub> 20,000,000 . Austria 60,000,000 15,000,000 Belgium 11.236.596 Canada 10.000.000 40.000,000 5,600,439 Denmark 5.000.000 2,352,509 France 761,009 598,830 577,332 546,870 20.000.000 . Herminonth Contraction - FROM LESGO Germany Great Britain loeland Current 1-30 31-60 61-90 91+ ÷ -20,000,000 Customer W. Designstudio Gmu... . Möbel Siegfried **Top 10 Past Due Customers** Open Amounts by Country Englunds Kontorsmöbler Michael Feit - Möb. ΔB 50,000,000 Nieuwe Zandpoort... Cronus Cardoxy Carl Anthony 45,000,000 Sales Techibase Mary Lauritzen Kontorm¢ble msto 40,000,000 Ka A/S Lovaina Contractors Centromerkur d.o.o. 35.000.000 Global Dimension 1 30,000,000 25.000.000 CORPORATE - Co... . MEMA Ljubljana d.o.o XPORTLES d.o.o. EVENTS - Events. 20,000,000 SPORTS - Sports ... 15,000,000 10.000.000 Gagn & Gaman **Global Dimension 2** 5,000,000 leimilisprydi LARGE - Large Bu... spreete reterie contract set of the spreete contract set of the se MEDIUM - Medium .. SMALL - Small Bu...

## Some chosen analysis examples (directly from NAV)

Account Schedule	Cash flow page 1				
□     < 1 of 1 → H   ③	🦪 🗐 🛄 🖌 - 🛛 100%	Find   Next			
NAVERTICA Cronus CZ s.r.o. Period 01.01.0128.05.13 Fiscal Start Date 01.01.12 Account Schedule CASHFLOW Cash Flow	Ν	28.5.2013 Page 1 NAVERTICA\jskorkovsky			
Column Layout CASHFLOW	$\searrow$		Cash	flow page 2	
All amounts are in CZK.			Penezhi toky z hilanomon cimiosti	now page 2	
Acc. Schedule Line: Date Filter: 01.01.0128.05.13		V34 (	C.1. Změna stavu dlouhodobých, popř. krátkod. z finanční činnosti	57 468 661,7	57 468 661,7
		V35 (	C.2. Dopady změn vlastního kapitálu na peněž		
Row No. Description	Částka	V40 (	C.2.1. Zvýšení peněžních prostředků z titulu zv		
Přehled o peněžních tocích / CASHFLOW			emisního ažia, rezervního fondu včetně		
V1 P. Stav peněžních prostředků a peněžních ek	23 418 891.4 23 418 891.4	141	C.2.2. Vyplacení podílu na vlastním kapitálu sp		
na začátku účetního období					
			C.2.3. Další vklady p. prostředků společníků a		
Peněžní toky z hlavní výdělečné činnosti (prov.		V43 (	C.2.4. Úhrada ztráty společníky (+)		
V2 Z. Účetní zisk nebo ztráta z běžné činnosti před zdaněním	158 549 064, 158 549 064,	V44 (	C.2.5. Přímé platby na vrub fondů (-)		
V3 A.1. Úpravy o nepeněžní operace	14 369 181,5 14 369 181,5	V45 (	C.2.6. Vyplacené dividendy a podíly na zisku		
V4 A.1.1. Odpisy stálých aktiv (+)	11 822 529,0 11 822 529,0		C.*** Čistý peněžní tok vztahující se k finanční	E7 460 664 7	E7 460 664 7
V5 A.1.2. Zmena stavu opr.položek a rezerv	97 850,48 97 850,48	V50 (	C.*** Cisty penezni tok vztanujíci se k financhi	57 468 661,7	57 468 661,7
V6 A.1.3. Zisk (ztráta) z prodeje stálých aktiv (-/+)	635 217,60 635 217,60				
V7 A.1.4. Výnosy z dividend a podílů na zisku (-)		V51 F	F. Čisté zvýšení / snížení peněžních prostřed	-4 733 490,09	-4 733 490,09
V8 A.1.5. Vyúčtované nákladové/výnosové úroky ( V9 A.1.6. Případné úpravy o ostatní nepeněžní op	1 813 584,50 1 813 584,50	V52	R. Stav peněžních prostředků na konci období	18 685 401.3	18 685 401.3
V10 A.* Čistý peněžní tok z provozní činnosti před	172 918 246, 172 918 246,		R. Stav peněžních prostředků na konci období	23 418 891.4	23 418 891.4
změnami prac. kapitálu a mimořádnými po					
		,	rozdíl	4 733 490,09	4 733 490,0
V11 A.2. Změny stavu nepeněžních složek pracovní	-180 454 388, -180 454 388,				
V12 A.2.1. Změna stavu pohledávek z prov. činnosti čas.rozlišení a dohadných účtů aktivníc	-30 361 043,9 -30 361 043,9				
cas.rozliseni a donadných učtu aktivnic V13 A.2.2. Změna stavu krátkod, závazků z prov. čin	63 464 416.9 63 464 416.9				
účtů čas.rozlišení a dohadných účtů pasi					
V14 A.2.3. Změna stavu zásob	-213 112 173, -213 112 173,				
V15 A.2.4. Změna stavu jiného krátkodobého finanč	-445 588,40 -445 588,40				
V16 A. ** Čistý peněžní tok z provozní činnosti před a mimořádnými položkami	-7 536 142,12 -7 536 142,12				
V17 A.3. Vyplacené úroky s výjimkou kapitalizovan	-1 884 876,40 -1 884 876,40				
V18 A.4. Přijaté úroky (+)	71 291,90 71 291,90				
V19 A.5. Zaplacené daně z příjmů za běžnou činno	1 298 848,00 1 298 848,00				
V20 A.6. Mimořádné příjmy a výdaje,vč. uhrazené					
V21 A.7. Přijaté dividendy a podíly na zisku V22 A.*** Čistý peněžní tok z provozní činnosti	-8 050 878.62 -8 050 878.62				

## On line analysis example generated over database by JETS

# **Account Receivables with Details**

## On line analysis example generated over database by directly from NAV

#### Navertica

÷.	📕 Fin	ancial Management	
÷- 🗋	Fix	ed Asset	
÷-	🛛 Sal	es & Marketing	
ė. 🛛	🖢 Pu	rchase	
		Received Purch. Docs. no AC	
		Purchase Recon. Vendor Balanc	e
	🔳	Vendor Balance By Due Date	1
		Payables Confirmation	
		Not Invoiced Receipts	

#### Vendor Balance by Due Date to 28.05.13 NAVERTICA Cronus CZ s.r.o. Vendor No.: 10000..60000, Date Filter: "..28.05.13

28. May 2013 Page 1 jskorkovsky

	To Due Date	30D	60D	90D	180D	360D	More than 360	Total
2								
Total for 10000 UP Liberec s.p.	-145 199,00	0,00	-358,31	-7 490,00	-10 445,25	43 033,00	-4 242 801,16	-4 363 260,72
Total for 20000 TON s.r.o.	0,00	0,00	0,00	0,00	-2 040,00	-330,00	-327 831,77	-330 201,77
Total for 21218838 Top Bureau	0,00	0,00	0,00	0,00	-2 726,68	0,00	0,00	-2 726,68
Total for 30000 Mach a spol. v.o.s.	0,00	0,00	0,00	0,00	-10 756,74	0,00	-2 713 583,02	-2 724 339,76
Total for 31580305 Beekhuysen BV	-2 199,90	0,00	0,00	0,00	0,00	0,00	0,00	-2 199,90
Total for 32456123 Groene Kater BVBA	0,00	0,00	0,00	0,00	0,00	0,00	-1 156 373,40	-1 156 373,40
Total for 33012999 Club Euroamis	0,00	0,00	0,00	0,00	0,00	0,00	-270 000,00	-270 000,00
Total for 34110257 Importaciones S.A.	0,00	0,00	0,00	0,00	0,00	0,00	-18 000,00	-18 000,00
Total for 38458653 IVERKA POHISTVO d.o.o.	0,00	0,00	0,00	0,00	0,00	0,00	-40 000,00	-40 000,00
Total for 40000 PILA s.r.o.	0,00	-10 800,00	-5 760,00	-120,00	0,00	-97,20	-586 817,38	-603 594,58
Total for 42125678 UP Ostrovs.p.	0,00	0,00	-121,00	0,00	0,00	0,00	100,00	-21,00
Total for 42784512 TON s.r.o.	0,00	0,00	0,00	0,00	0,00	0,00	-18 000,00	-18 000,00
Total for 42895623 Mach & spol. v.o.s.	0,00	0,00	0,00	0,00	0,00	0,00	-120,00	-120,00
Total for 43258545 Sägewerk Mittersill	0,00	0,00	0,00	0,00	0,00	0,00	2 499,00	2 499,00
Total for 44127904 WoodMart Supply Co.	0,00	0,00	0,00	0,00	-2 468,07	0,00	0,00	-2 468,07
Total for 46558855 Kinnareds Träindustri AB	0,00	0,00	0,00	0,00	0,00	0,00	-21 120,02	-21 120,02
Total for 49454647 VAG - Jürgensen	0,00	0,00	0,00	0,00	0,00	0,00	-9 918 093,00	-9 918 093,00
Total for 49494949 KKA Büromaschinen Gmbh	0,00	0,00	0,00	0,00	0,00	0,00	-12 510 327,00	-12 510 327,00
Total for 49989898 JB-Spedition	0,00	0,00	0,00	0,00	0,00	-1 515,00	-450 000,00	-451 515,00
Total for 50000 ElektroProfis.r.o.	0,00	0,00	0,00	0,00	0,00	-6 000,00	-225 000,00	-231 000,00
Total for 60000 Louka Global, s.r.o.	0,00	0,00	0,00	0,00	0,00	0,00	-31 011,60	-31 011,60
Total for report	-147 398,90	-10 800,00	-6 239,31	-7 610,00	-28 436,74	35 090,80	-32 526 479,35	-32 691 873,50

# Simple business case

- Purchase order creation
- Booking (posting, registering to the system)
- Impacts in transactions (G/L, Logistic, payables)
- Some examples of MS Dynamics NAV financial reports

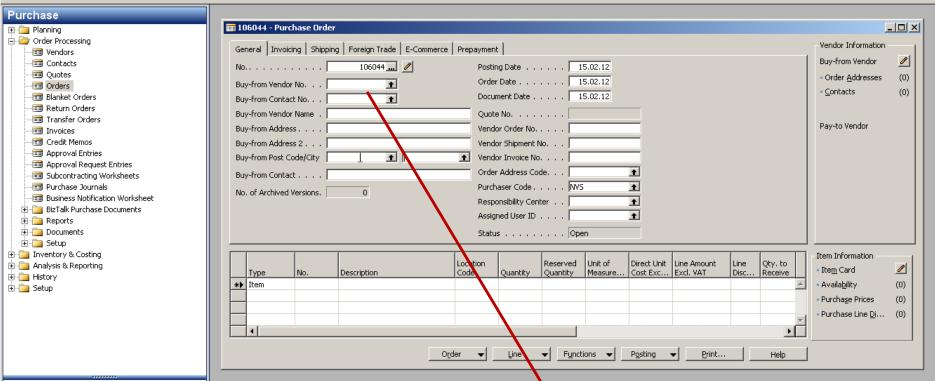
File Edit View Tools Window Help - 王- 王- 桷 田 田 田 田 王 王 永 ・ ・ ・ ・ ・ ・ 田 本 🔤 🖾 🔛 ኤ 🖻 💼 Ø a 🗟 Purchase 🗰 6001 Busterby Stole og Borde A/S - Purchase Order \_ D × 🕀 📄 Planning 🗄 🦢 Order Processing Vendor Information General Invoicing Shipping Foreign Trade E-Commerce Prepayment - 🚾 Vendors Buy-from Vendor 1 and Contacts Posting Date . . . . . . 21.01.08 No.. . . . . . . . . . . . . 6001 … 🥒 📼 Quotes Order Addresses (0)Order Date . . . . . . . . 21.01.08 Buy-from Vendor No. . . 45858585 🛨 - Crders Contacts (1)Document Date . . . . . 21.01.08 📼 Blanket Orders Buy-from Contact No. . . CT000118 + Purchase History 📼 Return Orders Buy-from Vendor Name . Busterby Stole og Borde A/S Quote No. . . . . . . . 📼 Transfer Orders Pay-to Vendor Buy-from Address . . . Havnevej 6 Vendor Order No. . . . - Invoices - Credit Memos Buy-from Address 2 . . . Vendor Shipment No. . . - 🔠 Approval Entries 🚹 KŤge Buy-from Post Code/City DK-4600 Vendor Invoice No. . . . D-010 📼 Approval Request Entries Order Address Code. . . Buy-from Contact . . . Fr. Karen Friske 1 Subcontracting Worksheets Purchaser Code . . . . . RL t 📼 Purchase Journals No. of Archived Versions. 0 - Business Notification Worksheet Responsibility Center , , t 🗄 🛅 BizTalk Purchase Documents  $\mathbb{R}$ Assigned User ID . . . . + 🕀 🧰 Reports 🗄 🧰 Documents Status . . . . . . . . Released 🗄 🧰 Setup Inventory & Costing Item Information Туре No. Description Location ... Quantity Reserve... Unit of M... Direct U... Line Amount ... Line ... Qty. to ... 🗄 🛅 Analysis & Reporting Ø 1908-5 LONDON Kontorstol, blć GREEN 20 PCS 1 040,043 20 800,86 . Item Card Item 🗄 🧰 History Item 1906-S ATHEN Skuffemodul GREEN 20 PCS 2 375,541 47 510,82 (0)Availability 🗄 🚞 Setup 80100 Printerpapir GREEN 200 207 792,20 Item PALLET 1 038,961 Purchase Prices (0)Charge (I 🔽 JB-FREI... Freight Charge (JB-Spedition) MILES 1 3,00 3,00 Purchase Line <u>D</u>i... (0)• Order 👻 Line 👻 Functions 👻 Posting 🚽 🗸 Print... Help

**F3** 

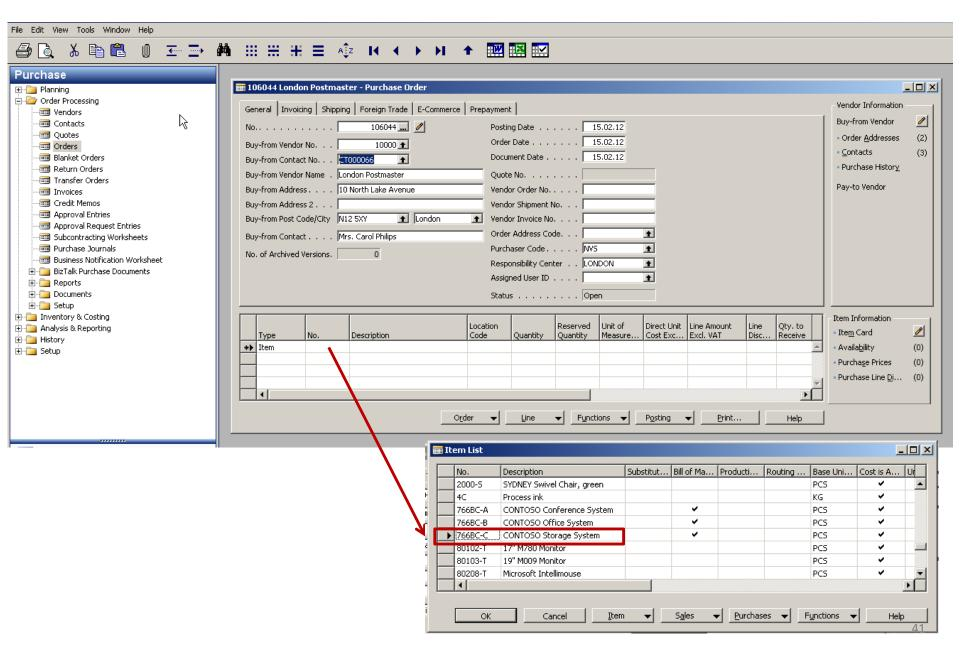
## 😂 🗟, Ӽ 🖺 🛍 🕕 프→ 🚧 ::: ::: ::: = ヘ≩ ।< < > >। ◆ 🔛 🖼 🔛

Purchase		
🕀 💼 Planning	🖬 🖬 untitled - Purchase Order	
en- Corder Processing ↓ ↓ ↓ ↓ ↓ ↓ ↓ ↓ ↓ ↓ ↓ ↓ ↓ ↓ ↓ ↓ ↓ ↓ ↓	General Invoicing Snipping Foreign Irade E-Commerce Prepayment	Vendor Information
Contacts Quotes Guotes	No       Posting Date         Buy-from Vendor No       Image: Contact No         Buy-from Contact No       Image: Contact No         Buy-from Vendor Name       Quote No	Buy-from Vendor
Documents     Setup     Inventory & Costing     Analysis & Reporting     Setup     Setup     Setup	Type No. Description Location Quantity Reserve Unit of M Direct U Line Amount Line Qty. to	Item Information Item Card Availability (0) Purchase Prices (0) Purchase Line Di (0)

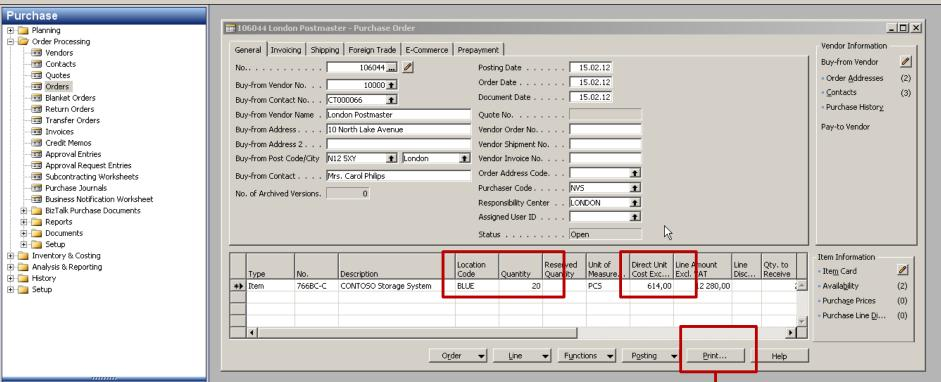
## 🕘 🗋 👗 🖺 🛍 🕕 🖅 🎒 🔠 🖽 🖽 🖽 🖽 🗮 🗮 🗮 🔛



No	Name		Responsi	Location	Phone No.	Contact
10000	London Postmaster		LONDON			Mrs. Carol Philips
20000	AR Day Property Manag	ement	LONDON	YELLOW		Mr. Frank Lee
30000	CoolWood Technologies				Mr. Richard Bready	
40000	Lewis Home Furniture		GREEN		Mr. Barry Potter	
50000	Service Electronics Ltd.					Mr. Marc Zimmerman
60000	Grassblue Ltd.		LONDON	WHITE		
61000	Electronics Ltd.		LONDON	WHITE		
62000	WalkerHolland		LONDON	WHITE		
01254796	Progressive Home Furnis	hing				Mr. Michael Sean Ray
01587796	Custom Metals Incorpora	ated				Mr. Peter Houston
•						



## 🕘 🗋 👗 🖺 🛍 🗉 🖅 🏟 ::: ::: :: : = 🞼 । < > > > → 🕋 🔜 🔜

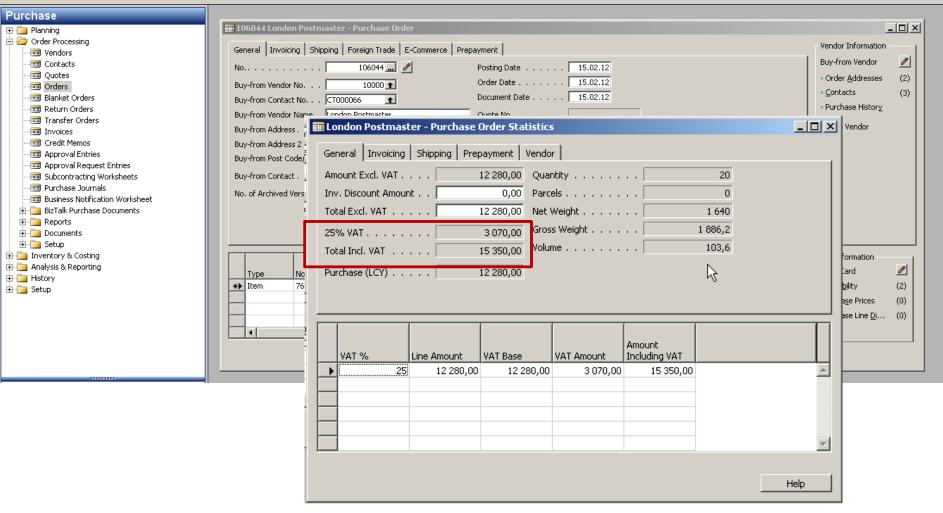


Ord			_0
Purd	hase Order Options		
	Field	Filter	
	No.	106044	
	Buy-from Vendor No.		
	No. Printed		
	N		
E	rint Pre <u>v</u> iew	Cancel	Help

						Order			
						Page 1			
London Post Mrs. Carol Pl 10 North Lak London, N12 Great Britain	hilips æ Avenue ? 5XY	1				Jack S. Kensin	<b>IS, Lond</b> Richins gton Str Ƴ Londo	s eet, 22	
		Q				Phone Fax No VAT Re Giro No Bank Accour	g. No. ).	+44-999 154 +44-999 154 GB7777777 888-9999 PrintVis unlir 99-99-888	625 77
Buy-from Ver	ndor No.	10000				15. Fet	oruary 20	012	
VAT Registra Purchaser	ation No.	89574196 Novavisior				Order I Prices	lo. Includin	1060 g VAT No	44
No.	Descr	iption		Quantity	Unit of Measu	Direct Unit Disc. Cost %	Allow Invoic Disc.	e VAT Identifier	Amount
766BC-C	CONT	OSO Storag	je System	20	Piece	614,00	Yes	VAT25	12 280,00
						Total GBP 25% VAT Total GBP			<b>12 280,00</b> 3 070,00 <b>15 350,00</b>
VAT Amount	Specific	ation							
VAT Identifie	۲	VAT %	Line Amount		isc. Base Amount	Invoice Discount Amount		VAT Base	VAT Amount
VAT25		25	12 280,00		12 280,00	0,00		12 280,00	3 070,00
Total			12 280,00		12 280,00	0,00		12 280,00	3 070,00
Payment Ter Shipment Me			rrent Month st Insurance and	d Freight					
Ship-to Addr CRONUS Int 5 The Ring Westminster London, W2 Creat Britain	ernationa , 8HG	al Ltd.							

Great Britain

## 🕘 🗋 👗 🖺 🛍 🗉 🖅 🌺 🌐 🕂 🕂 🗮 🔜 🔛



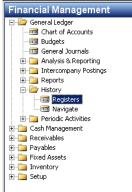
🖀 1206044 London Postmaster - Purchase Order		<u>_0×</u>
General Invoicing Shipping Foreign Trade E-Commerce Pre	Payment	Information
General Involcing Shipping Foreign Trade E-Commerce Press         No	Posting Date 15.02.12   Order Date 15.02.12   Document Date 15.02.12   Quote No. 15.02.12   Quote No. 15.02.12   Quote No. 15.02.12   Vendor Order No. 15.02.12   Vendor Order No. 15.02.12   Vendor Order No. 15.02.12   Vendor Order No. 15.02.12   Order Address Code. 15.02.12   Order Address Code. 15.02.12   Purchaser Code. RL   Responsibility Center LONDON   Assigned User ID 1	om Vendor Addresses (2) acts (3) ase History Vendor
Type     No.     Description     Loc.       Item     766BC-C     CONTOSO Storage System     BLU       Item     1     1     1       Item     1     1     1	Line Amount     Line	—

🕘 💽 👗 🖹 🖺 Purchase 🖅 📄 Planning 🗰 108028 London Postmaster - Posted Purchase Invoice \_ 🗆 🗵 🗄 🛅 Order Processing General Invoicing Shipping Foreign Trade BizTalk 🗄 🛅 Inventory & Costing 🗄 🛅 Analysis & Reporting No.... 108028 🥖 Posting Date . . . . . . 15.02.12 🗄 🗁 History Document Date . . . . . 15.02.12 Purchase Quote Archive Buy-from Vendor No. . . 10000 Purchase Order Archive Quote No. . . . . . . . Buy-from Contact No. . . CT000066 Purchase Return Order Archives Buy-from Vendor Name . London Postmaster Order No. . . . . . . . . 1206044 - Posted Invoices Posted Return Shipments Buy-from Address . . . . 10 North Lake Avenue Pre-Assigned No. . . . . Posted Credit Memos Buy-from Address 2 . . . Vendor Order No. . . . 📼 Posted Receipts Buy-from Post Code/City N12 5XY London Vendor Invoice No. . . . MIKI \_001 -🔠 G/L Registers Order Address Code. . . 🛲 Item Tracing . Buy-from Contact . . . Mrs. Carol Philips 📼 Navigate Purchaser Code . . . . . RL No. Printed . . . . . . . 0 🗄 🛅 Setup Responsibility Center . . LONDON Quantity Unit of M... Direct U... Unit Price (LCY) Line Amount ... Line ... T., No. Description ▶ I... 766BC-C CONTOSO Storage System 20 PCS 614,00 944,59998 12 280,00 Invoice 🔻 Line 💌 Print... Navigate Help

File Edit View Tools Window Help

File Edit View Tools Window Help

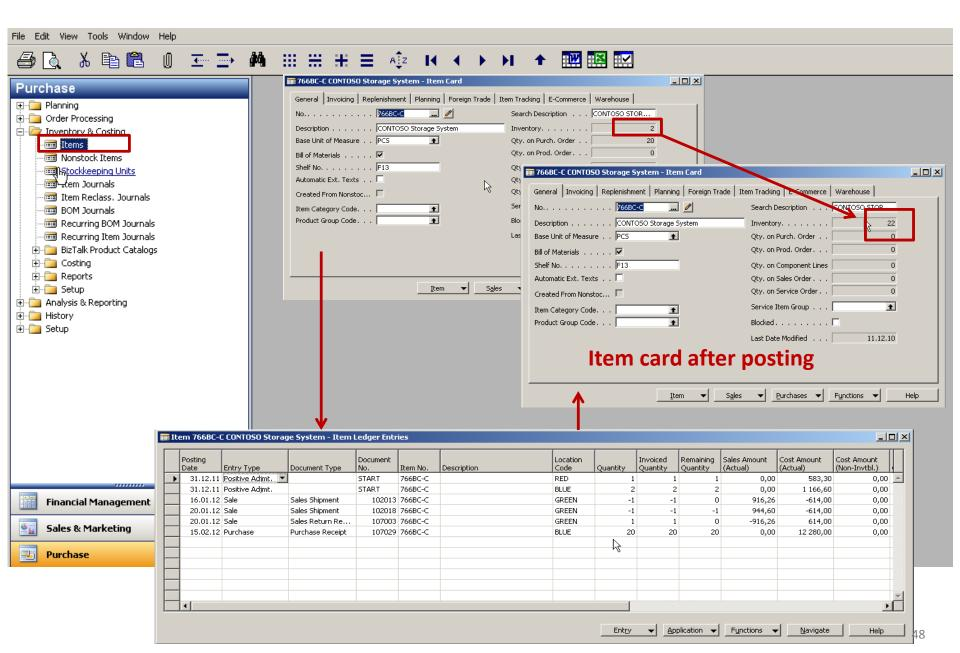
## 🚑 🗟, 🕹 🛍 🛍 🕕 조금 🛤 🖽 🖽 🖽 Ξ 🐗 🖬 🗰 🗮 🔛

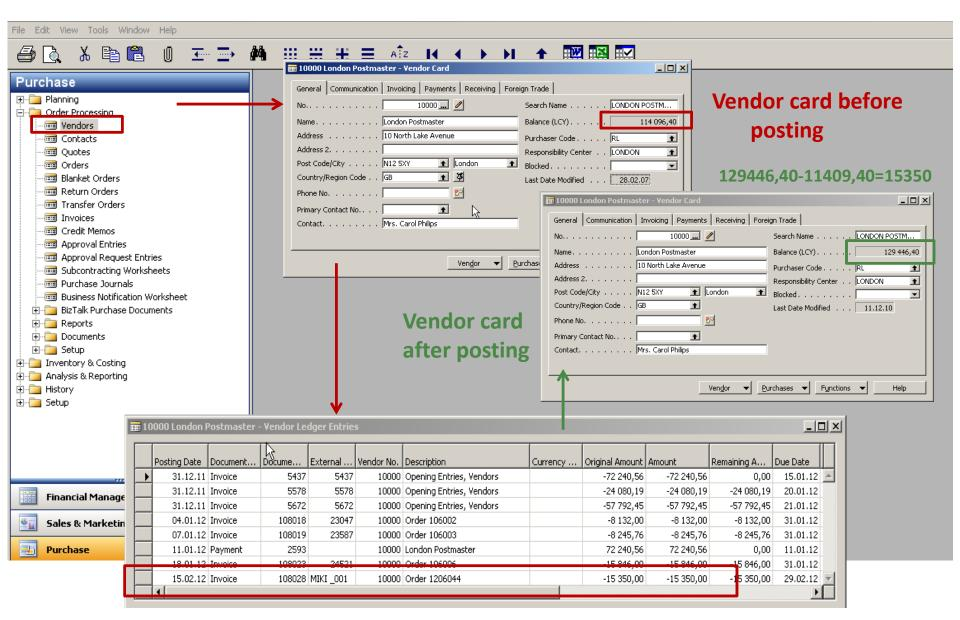


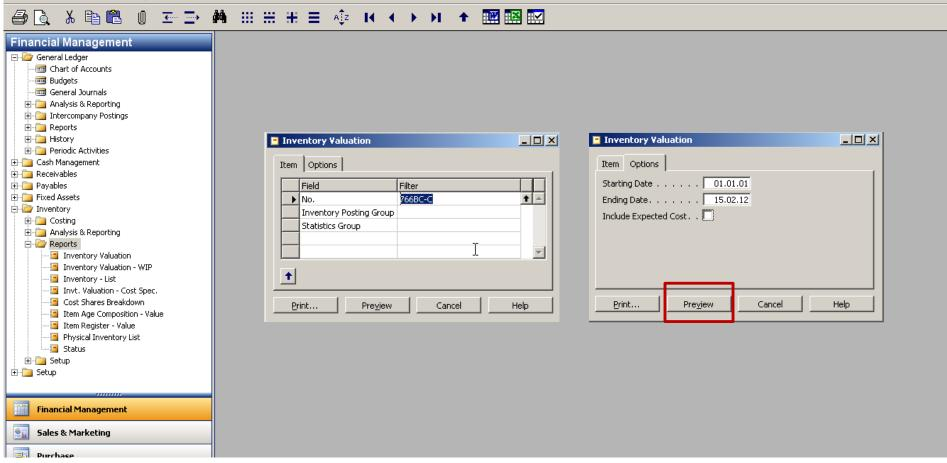
	No.	Creation Date	User ID	Source Code	Journal Batch Name	From Entry No.	To Entry No.	From VAT Entry No.	To VAT Entry No.	
	99	24.01.12		SALES		2712	2713	855	855	
	100	24.01.12		SALESJNL	DEFAULT	2714	2715	856	856	
	101	25.01.12		PURCHASES		2716	2717	857	857	
	102	25.01.12		SALES		2718	2720	858	859	
	103	25.01.12		GENJNL	DEFAULT	2721	2733	860	863	
	104	26.01.12		PURCHASES		2734	2736	864	864	
	105	26.01.12		PURCHASES		2737	2740	865	865	
	106	26.01.12		SALES		2741	2743	866	867	
	107	26.01.12		GENJNL	DEFAULT	2744	2759	868	873	
	108	26.01.12		SALES		2760	2764	874	875	
	109	11.12.10		SALES		2765	2767	876	876	
	110	11.12.10		SALES		2768	2770	877	877	
	111	11.12.10		JALEJ		2771	2773	878	878	
•	112	15.02.12	NVS	PURCHASES	+	2774	2776	879	<sup>r%</sup> 879	

Posting Date			G/L Account No.	Description	P	G B P	Ρ.		Α	Bal. Account No.	ID	Or
15.02.12	Invoice	108028	7110	Order 1206044	Ρ	N	R.	12 280,00	G			D
15.02.12	Invoice	108028	5630	Order 1206044				3 070,00	G.,			D
15.02.12	Invoice	108028	5410	Order 1206044				-15 350,00	G			D
1												

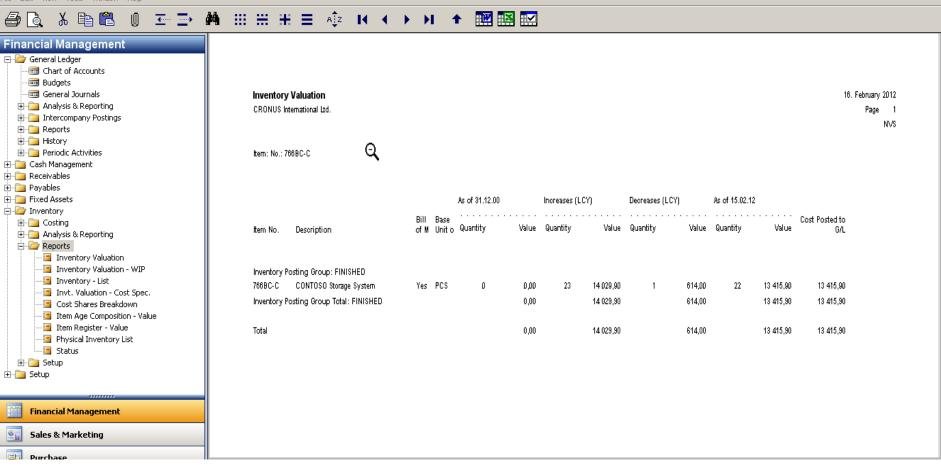
Financial Management
Sales & Marketing
🗾 Purchase
PrintVis
Warehouse
Manufacturing







File Edit View Tools Window Help



Constant

#### 

Invoiced Unit

Quantity of Me

52 PCS

750 PCS

20 PCS

61 PCS

40 PCS

20 PCS

Cost Amount

(Actual)

1 822,86

4 773,75

1 632,00

11 712,00

6 848,00

12 280,00

39 068,61

39 068,61

Discount

Amount

95,94

251,25

81,60

585,60

342,40

1 356,79

1 356,79

0,00

Financial Management			
🗄 💼 Receivables			
🚊 🦢 Payables			
Purchase Journals		Vendor/Ite	m Purchases
Payment Journals			
Invoices		Period: 01.01.	
		CRONUS Inte	mational Ltd.
Approval Request Entries			
		All amounts ar	re in LCY
Vendor - Summary Aging			
🛅 Aged Accounts Payable			
Vendor - Balance to Date		Vendor: No.: 1	0000
Vendor - Trial Balance		Value Entry: P	osting Date: 01.01.0116.02.12
🔄 Vendor - Detail Trial Balance			્ય
Vendor - List			•
Vendor - Order Summary			
Vendor - Order Detail		ltem No.	Description
Vendor - Top 10 List			
🔁 Vendor - Purchase List		10000	London Postmaster
Vendor - Labels			Phone No.
Payments on Hold			
Purchase Statistics		70011	Since Base
- Vendor/Item Purchases			Glass Door
Vendor Item Catalog		70060	Mounting
Purchase Invoice Nos.		1924-W	CHAMONIX Base Storage Unit
Purchase Credit Memo Nos.	-	1928-W	ST.MORITZ Storage Unit/Drawers
		1964-W	INNSBRUCK Storage Unit/G.Door
Financial Management			*
		766BC-C	CONTOSO Storage System
Sales & Marketing			London Postmaster
E Purchase			
Print¥is		Total	
Warehouse			
Manufacturing			
Jobs			
5003			

16. February 2012 Page 1 NVS

## Chosen financial MS Dynamics NAV reports I

Customer - Summary Aging

CRONUS International Ltd.

26. August 2013

#### Page 1

#### Balance Due

				01.01.08	01.04.08	01.07.08		
No.	Name		before	31.03.08	30.06.08	30.09.08	after	Balance
10000	The Cannon Group PLC		0.00	168 364.41	0.00	0.00	2 232.63	170 597.04
	Selangorian Ltd.		0.00	96 049.99	0.00	0.00	178.50	96 228,49
	John Haddock Insurance Co.		0.00	348 615,40	0.00	0.00	3 637.50	352 252,90
40000	Deerfield Graphics Company		0.00	1 328.88	0.00	0.00	0.00	1 328.88
	Guildford Water Department		666.75	0.00	0.00	0.00	0.00	666.75
61000	Fairway Sound		0,00	0,00	0,00	0,00	62,50	62,50
62000	The Device Shop		0,00	0,00	0,00	0,00	500,00	500,00
01445544	Progressive Home Furnishings	USD	0,00	2 688,58	0,00	0,00	0,00	2 688,58
01454545	New Concepts Furniture	USD	0,00	398 602,67	0,00	0,00	0,00	398 602,67
31505050	Woonboulevard Kuitenbrouwer	EUR	0,00	0,00	0,00	0,00	574,10	574,10
32656565	Antarcticopy	EUR	0,00	3 744,29	0,00	0,00	0,00	3 744,29
34010100	Libros S.A.	EUR	0,00	39,14	0,00	0,00	0,00	39,14
34010199	Corporación Beta	EUR	0,00	39,14	0,00	0,00	0,00	39,14
34010602	Helguera industrial	EUR	0,00	332,69	0,00	0,00	0,00	332,69
35451238	Gagn & Gaman	ISK	0,00	101 178,64	0,00	0,00	0,00	101 178,64
35963852	Heimilisprydi	ISK	0,00	233 445,40	0,00	0,00	0,00	233 445,40
42147258	BYT-KOMPLET s.r.o.	CZK	0,00	68 066,58	0,00	0,00	0,00	68 066,58
43687129	Designstudio Gmunden	EUR	0,00	3 621,48	0,00	0,00	0,00	3 621,48
46897889	Englunds Kontorsmöbler AB	SEK	0,00	9 123,91	0,00	0,00	0,00	9 123,91
47563218	Klubben	NOK	0,00	134 945,03	0,00	0,00	0,00	134 945,03
49525252	Beef House	EUR	0,00	9 200,00	0,00	0,00	0,00	9 200,00
49633663	Autohaus Mielberg KG	EUR	0,00	6 000,00	0,00	0,00	0,00	6 000,00
Total (LCY)			666,75	870 898,72	0,00	0,00	7 007,14	878 572,61

## Chosen financial MS Dynamics NAV reports II

**Customer Detailed Aging** 

As of 01.01.13 CRONUS International Ltd. 26. August 2013

Page 1

Posting Date	Document No.	Description	Due Date	Months Curre Due Code	Remaining Amount	Remaining Amt. (LCY)							
100	10000 The Cannon Group PLC           Phone No.           31.12.07 00-11         Opening Entries, Customers         31.01.08         59         63.473.13         63.473.13												
31.12.07	00-11	Opening Entries, Customers	31.01.08	59	63 473,13	63 473,13							
31.12.07	00-16	Opening Entries, Customers	31.01.08	59	33 852,35	33 852,35							
31.12.07	00-9	Opening Entries, Customers	31.01.08	59	50 778,50	50 778,50							
06.01.08	103005	Order 101001	03.02.08	58	8 269,04	8 269,04							
13.01.08	104001	Credit Memo 104001	13.01.08	59	-292,84	-292,84							
16.01.08	103018	Order 6005	16.02.08	58	4 101,88	4 101,88							
21.01.08	103001	Invoice 103001	21.02.08	58	8 182,35	8 182,35							
05.01.09	103026	Invoice 1007	05.02.09	46	1 100,00	1 100,00							
05.01.09	103030	Order 1004	05.02.09	46	632,63	632,63							
01.11.12	103032	Order 1007	05.02.09	46	500,00	500,00							
01.11.12	103033	Order 1008	01.12.12	1	500,00	500,00							
01.11.12	103034	Order 1009	01.12.12	1	250,00	250,00							
01.11.12	103035	Order 1010	01.12.12	1	250.00	250.00							
	The Canno	on Group PLC			171 597,04	171 597,04							
200	00 Selangoria Phone No.	in Ltd.											
31.12.07	00-14	Opening Entries, Customers	31.01.08	59	38 083,88	38 083,88							
31.12.07	00-8	Opening Entries, Customers	10.01.08	59	48 845,77	48 845,77							
13.01.08	103008	Order 101004	23.01.08	59	787,40	787,40							
15.01.08	103009	Order 101012	27.01.08	59	215,83	215,83							
21.01.08	103014	Order 101007	28.01.08	59	1 145,33	1 145,33							
21.01.08	103002	Invoice 103002	04.02.08	58	6 971,78	6 971,78							
	Selangoria	in Ltd.			96 049,99	96 049,99							

## Chosen financial MS Dynamics NAV reports III

Customer - Detail Trial Bal. Period: 01.01.01..26.08.13 CRONUS International Ltd. 28. August 2013 Page 1

This report also includes customers that only have balances. Customer: Date Filter: 01.01.01..28.08.13

Posting Date	Docu Type	Document No.	Description	Amount	Remaining Amount	Ar Balance (LCY) D	pplies-to oc. No. Due Date	Entry No.
100	00 The	Cannon Grou	p PLC					
	Phor	ne No.						
						0,00		
31.12.07	Invoic	00-1	Opening Entries, Customer	25 389,25	0,00	25 389,25	01.01.08	2441
31.12.07	Invoic	00-11	Opening Entries, Customer	63 473,13	63 473,13	88 862,38	31.01.08	2445
31.12.07	Invoic	00-16	Opening Entries, Customer	33 852,35	33 852,35	122 714,73	31.01.08	2455
31.12.07	Invoic	00-3	Opening Entries, Customer	50 778,50	0,00	173 493,23	03.01.08	2461
31.12.07	Invoic	00-6	Opening Entries, Customer	67 704,67	0,00	241 197,90	07.01.08	2467
31.12.07	Invoic	00-9	Opening Entries, Customer	50 778,50	50 778,50	291 976,40	31.01.08	2473
06.01.08	Invoic	103005	Order 101001	8 269,04	8 269,04	300 245,44	03.02.08	2555
13.01.08	Credit	104001	Credit Memo 104001	-292,84	-292,84	299 952,60	13.01.08	2590
13.01.08	Paym	2596	Payment 2008	-25 389,25	0,00	274 563,35		2591
13.01.08	Paym	2596	Payment 2008	-50 778,50	0,00	223 784,85		2593
13.01.08	Paym	2596	Payment 2008	-67 704,67	0,00	156 080,18		2595
16.01.08	Invoic	103018	Order 6005	4 101,88	4 101,88	160 182,06	16.02.08	2754
21.01.08	Invoic	103001	Invoice 103001	8 182,35	8 182,35	168 364,41	21.02.08	2692
05.01.09	Invoic	103026	Invoice 1007	1 100,00	1 100,00	169 464,41	05.02.09	2782
05.01.09	Invoic	103027	Prepayment Invoice, Order	180,75	0,00	169 645,16	05.02.09	2785
05.01.09	Paym	G00003	The Cannon Group PLC	-180,75	0,00	169 464,41		2787
05.01.09	Invoic	103028	Order 1003	723,00	0,00	170 187,41	05.02.09	2793
05.01.09	Paym	G00004	The Cannon Group PLC	-723,00	0,00	169 464,41		2795
05.01.09	Invoic	103029	Prepayment Invoice, Order	271,13	0,00	169 735,54	05.02.09	2799
05.01.09	Paym	G00005	The Cannon Group PLC	-271,13	0,00	169 464,41		2801
05.01.09	Invoic	103030	Order 1004	632,63	632,63	170 097,04	05.02.09	2807
01.11.12	Invoic	103032	Order 1007	500,00	500,00	170 597,04	05.02.09	3253
01.11.12	Invoic	103033	Order 1008	500,00	0,00	171 097,04	01.12.12	3259
01.11.12	Invoic	103034	Order 1009	250,00	0,00	171 347,04	01.12.12	3265
01.11.12	Invoic	103035	Order 1010	250,00	0,00	171 597,04	01.12.12	3268
28.02.13	Paym	G00008	The Cannon Group PLC	-250,00	0,00	171 347,04		3382
28.02.13	Paym	G00009	The Cannon Group PLC	-750,00	0,00	170 597,04		3384
		The Cannor	Group PLC			170 597,04		

## Chosen financial MS Dynamics NAV reports IV

Recons	truction (	Customer	Balance
--------	------------	----------	---------

NAVERTICA Cronus 5.00 SP1

Filters Posting Date: "...26.08.13

Customer Posting Do External Curre Due Date Amount (LCY) No. Name Date Typ Document No. Document No. Code Amount 10000 BYT-KOMPLET s.r.o. 30.06.07 Inv SMO000005 30.07.07 4,00 4,00 10000 BYT-KOMPLET s.r.o. 13.01.08 Cre 104001 13.01.08 -10 468.43 -10 468.43 10000 BYT-KOMPLET s.r.o. 16.01.08 Inv 103018 16.02.08 146 727.00 146 727.00 10000 BYT-KOMPLET s.r.o. 20.01.09 Cre 104007 20.01.09 -29 750,00 -29 750,00 BYT-KOMPLET s.r.o. 22.01.09 Inv 10000 103032 22.02.09 2 520,00 2 520,00 10000 BYT-KOMPLET s.r.o. 26.01.09 Pay G04001 26.01.09 -1 000,00 -1 000,00 10000 BYT-KOMPLET s.r.o. 26.03.09 Cre 104011 26.03.09 -2 380.00 -2 380,00 BYT-KOMPLET s.r.o. 22.09.09 Inv SMO0000001 552.00 10000 22.10.09 552.00 10000 BYT-KOMPLET s.r.o. 25.09.09 Inv SMO000002 25.10.09 1 063.00 1 063.00 10000 BYT-KOMPLET s.r.o. 13.10.09 Inv 103099 13.11.09 2 142.00 2 142.00 10000 BYT-KOMPLET s.r.o. 10.11.09 Inv 103108 10.11.09 2 380,00 2 380.00 10000 BYT-KOMPLET s.r.o. 18.11.09 Inv 103109 18.12.09 1 665 862,55 1 665 862,55 10000 BYT-KOMPLET s.r.o. 18.11.09 Inv SMO000004 18.12.09 940,00 940,00 10000 BYT-KOMPLET s.r.o. 18.02.10 Cre 104014 18.02.10 -11 900.00 -11 900,00 BYT-KOMPLET s.r.o. 19.02.10 Inv 103136 19.03.10 4 560.00 4 560,00 10000 BYT-KOMPLET s.r.o. 10000 09.06.10 Fin 106002 09.07.10 14 863,95 14 863,95 BYT-KOMPLET s.r.o. 4 385 285.95 10000 30.07.10 Fin 106003 30.08.10 4 385 285.95 10000 BYT-KOMPLET s.r.o. 15.07.13 Inv 103241 15.08.13 60 000.00 60 000.00 Total Due for Currency Code: 6 231 402.02 6 231 402.02 10000 BYT-KOMPLET s.r.o. 01.06.08 Pay 010608 01.06.08 EUR -119,00 -3 570,00 10000 BYT-KOMPLET s.r.o. 05.05.10 Cre 104019 05.05.10 EUR -600,00 -15 663,00 07.05.10 Pay 10000 BYT-KOMPLET s.r.o. 010613 07.05.10 EUR -200,00 -5 240,00 10000 BYT-KOMPLET s.r.o. 07.05.10 Pav PLATBA05 07.05.10 EUR -100.00 -2 620,00 BYT-KOMPLET s.r.o. 07.05.10 Pay PLATBA05 07.05.10 EUR -120,00 -3 144,00 10000 BYT-KOMPLET s.r.o. 10000 07.05.10 Pay PLATBA05 07.05.10 EUR -20,00 -524,00 BYT-KOMPLET s.r.o. 10000 07.05.10 Pav PLATBA05 07.05.10 EUR -200.00 -5 240.00 10000 BYT-KOMPLET s.r.o. 16.05.10 Inv 103158 16.06.10 EUR 4 300,00 113 950,00 2 941.00 77 949.00 Total Due for Currency Code: EUR

Total Due for Customer: 10000

6 309 351,02

\*

26. August 2013

Page 1 FUGAS

## Chosen financial MS Dynamics NAV reports V

NAVERTIC	CA Cronus 5.	-	e to 26.08.13							:	26. August 2013 Page 1 FUGAS
Posting Date	Documen Type	Document No.	Amount (LCY) Due Date	To Due Date	30D	60D	90D	180D	360D I	More than 360	Total
Customer	No	10000									
30.06.07	Invoice	SMO0000005	4,00 30.07.07	0,00	0,00	0,00	0,00	0,00	0,00	4,00	4,00
13.01.08	Credit Me	104001	-10 468,43 13.01.08	0.00	0.00	0.00	0.00	0.00	0.00	-10 468,43	-10 468,43
16.01.08	Invoice	103018	146 727,00 16.02.08	0,00	0,00	0,00	0,00	0,00	0.00	146 727.00	146 727.00
01.06.08	Payment	010608	-3 570,00 01.06.08	0,00	0,00	0,00	0,00	0,00	0,00	-3 570,00	-3 570,00
20.01.09	Credit Me	104007	-29 750.00 20.01.09	0,00	0,00	0,00	0,00	0,00	0.00	-29 750.00	-29 750.00
22.01.09	Invoice	103032	9 520,00 22.02.09	0,00	0,00	0,00	0,00	0,00	0,00	2 520,00	2 520,00
26.01.09	Payment	G04001	-1 000,00 28.01.09	0,00	0,00	0,00	0.00	0,00	0,00	-1 000,00	-1 000,00
26.03.09	Credit Me	104011	-2 380,00 28.03.09	0,00	0,00	0,00	0.00	0.00	0.00	-2 380,00	-2 380,00
22.09.09	Invoice	SMO000001	552,00 22.10.09	0,00	0,00	0,00	0,00	0,00	0,00	552,00	552,00
25.09.09	Invoice	SMO000002	1 063,00 25.10.09	0,00	0,00	0,00	0,00	0,00	0,00	1 063,00	1 063,00
13.10.09	Invoice	103099	2 142,00 13.11.09	0,00	0,00	0,00	0,00	0,00	0,00	2 142,00	2 142,00
10.11.09	Invoice	103108	2 380,00 10.11.09	0,00	0,00	0,00	0,00	0,00	0,00	2 380,00	2 380,00
18.11.09	Invoice	103109	6 040 440,00 18.12.09	0,00	0,00	0,00	0,00	0,00	0,00	1 665 862,55	1 665 862,55
18.11.09	Invoice	SMO000004	940,00 18.12.09	0,00	0,00	0,00	0,00	0,00	0,00	940,00	940,00
18.02.10	Credit Me	104014	-11 900,00 18.02.10	0,00	0,00	0,00	0,00	0,00	0,00	-11 900,00	-11 900,00
19.02.10	Invoice	103136	4 560,00 19.03.10	0,00	0,00	0,00	0,00	0,00	0,00	4 560,00	4 560,00
05.05.10	Credit Me	104019	-15 663,00 05.05.10	0,00	0,00	0,00	0,00	0,00	0,00	-15 663,00	-15 663,00
07.05.10	Payment	010613	-18 340,00 07.05.10	0,00	0,00	0,00	0,00	0,00	0,00	-5 240,00	-5 240,00
07.05.10	Payment	PLATBA05	-2 620,00 07.05.10	0,00	0,00	0,00	0,00	0,00	0,00	-2 620,00	-2 620,00
07.05.10	Payment	PLATBA05	-3 144,00 07.05.10	0,00	0,00	0,00	0,00	0,00	0,00	-3 144,00	-3 144,00
07.05.10	Payment	PLATBA05	-524,00 07.05.10	0,00	0,00	0,00	0,00	0,00	0,00	-524,00	-524,00
07.05.10	Payment	PLATBA05	-5 240,00 07.05.10	0,00	0,00	0,00	0,00	0,00	0,00	-5 240,00	-5 240,00
16.05.10	Invoice	103158	380 000,00 16.06.10	0,00	0,00	0,00	0,00	0,00	0,00	113 950,00	113 950,00
09.06.10	Finance C	106002	14 863,95 09.07.10	0,00	0,00	0,00	0,00	0,00	0,00	14 863,95	14 863,95
30.07.10	Finance C	106003	4 385 285,95 30.08.10	0,00	0,00	0,00	0,00	0,00	0,00	4 385 285,95	4 385 285,95
15.07.13	Invoice	103241	60 000,00 15.08.13	0,00	60 000,00	0,00	0,00	0,00	0,00	0,00	60 000,00
Total for 1	10000 BYT-K	OMPLET s.r.o.		0,00	60 000,00	0,00	0,00	0,00	0,00	6 249 351,02	6 309 351,02
Total for r	report			0,00	60 000,00	0,00	0,00	0,00	0,00	6 249 351,02	6 309 351,02

## Chosen financial MS Dynamics NAV reports IV

Customer - Order Detall	26. August 2013
Shipment Date:	Page 1
NAVERTICA Cronus 5.00 SP1	FUGAS

Shipment Date Type No. Description	Quantity	Outstanding Quantity		Unit Price Excl. VAT	Line Discount Amount	Inv. Discount Amount	Outstanding Orders	
10000 BYT-KOMPLET s.r.o.								
Order No. 1011 22.01.09								
22.01.09 item 1001 Cestovní bicyki	12	12	12	4 000,00	0,00	0,00	48 000,00	
Order No. 1044 28.12.09								
28.12.09 Item 1908-S Otočná židle LONDÝN, m	10	5	5	4 630,00	0,00	0,00	23 150,00	
Order No. 1053 09.04.10								
09.04.10 litem 1000 Blcykl	1	1	1	4 000,00	0,00	0,00	4 000,00	
Order No. 1079 30.11.10								
30.11.10 Reso ALEXANDE Alexander Holy	25	25	25	100,00	0,00	0,00	2 500,00	
30.11.10 Reso ALEXANDE Alexander Holy	120	120	120	2 000,00	0,00	0,00	240 000,00	
30.11.10 Item 1960-S K7esio RIM, zelené	20	20	20	4 700,00	0,00	0,00	94 000,00	
Order No. 1080 17.03.11								
03.04.11 Item A1 Výpalek A	100	100	100	0,00	0,00	0,00	0,00	
Order No. 1098 17.08.11								
17.06.11 Item 80005 Počítač III 866 MHz	3	3	3	780,00	0,00	0,00	2 340,00	
Order No. 1122 15.02.13								
15.02.13 litem O2 Modelový odlítek (dávka)	10	10	10	18 000,00	0,00	0,00	180 000,00	
Order No. 1128 28.03.13								
28.03.13 Item VYR2 Podestava VYR2	10	10	10	21 000,00	0,00	0,00	210 000,00	
Order No. 1130 28.05.13								
28.05.13 Item LS-75 Reproduktor, t/eSeft, 75W	1	1	1	79,00	0,00	0,00	79,00	
Order No. 2001 16.01.08								
16.01.08 Item LS-MAN-10 Manual k reproduktorům	4	4	4	0,00	0,00	0,00	0,00	
Order No. 2008 18.01.08								
16.01.08 Item LS-MAN-10 Manual k reproduktorum	10	10	10	0,00	0,00	0,00	0,00	
Order No. 2011 18.01.08								
16.01.08 Item LS-150 Reproduktor, t/e5eft, 150	10	10	10	129,00	0,00	0,00	1 290,00	
BYT-KOMPLET s.r.o.							805 359,00	



Options
Layout
Acc. Schedule Name BS
Column Layout Name BSHT
Filters
Date Filter 01.01.0131.08.12
Budget Filter
Business Unit Filter
Dimension Filters
Stred Filter
Dimension 2 Filter
Dimension 3 Filter
Dimension 4 Filter
Show
Show Error None
Show Amounts in Add. Reporting Currency
Show Account Schedule Setup

Name	Description
BS	Balance Sheet*
CASH03	Cash Flow
CONTRA.	Contract Billing
DEFAULT	Default Schedule
DETAIL_IS	S Detailed Income Statement - Use Dims for filtering down
DET_IS_M	Detailed Income Statement - Use Manufacturer Dim
DET_IS_S	P Detailed Income Statement - Use Salespering Dim
IS	Basic Income Statement/dobré
IS_A_VS_	B Income Statement Actual vs Budget
IS_M	Basic Income Statement - Use Manufacturer Dim
IS_SP	Basic Income Statement - Use Salesperson Dim
SERV	Service Income Statement
SUMM_RE	V Summary Revenue
SUM_RE	. Summary Revenue - Use Manufacturer Dim
SUM RE	. Summary Revenue - Use Salesperson Dim



## See next slides

#### Account Schedule

01.01.0131.08.12	
01.07.11	
BS	Balance Sheet*
BSHT	N
	S.
	01.07.11 BS



All amounts are in ZAR.

Acc. Schedule Line: Date Filter: 01.01.01..31.08.12

Description	Actual	Prior Month Actual	% Change	Year End Actual	% Change	
ASSETS						
Non Current Assets	3 886 984	3 886 984		3 903 984	0	3 886 983,6
Fixed Assets	3 886 984	3 886 984		3 903 984	0	3 886 983,6
Intangible Assets						
Investments						
Deferred Tax						
Amounts Owing by Affiliated Companies						
Current Assets	591 891	521 933	13	1 078 973	-45	591 890,55
Inventories						
Trade and Other Receivables	224 566	90 244	149	224 191	0	224 565,50
Other Debtors	600	600		600		600,00
Taxation						
Bank Balances	366 725	431 089	-15	854 182	-57	366 725,05
Total Assets	4 478 874	4 408 917	2	4 982 956	-10	4 478 874,1
EQUITY AND LIABILITIES						
Capital & Reserves	114 529	203 692	-44	-633 357	-118	114 529,17

## Account Schedule

Navertica SA

Period 01.01.01..31.08.12

Fiscal Start Date 01.07.11

Account Schedule BS

Column Layout BSHT

Balance Sheet\*

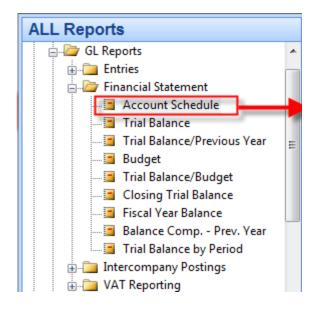


All amounts are in ZAR.

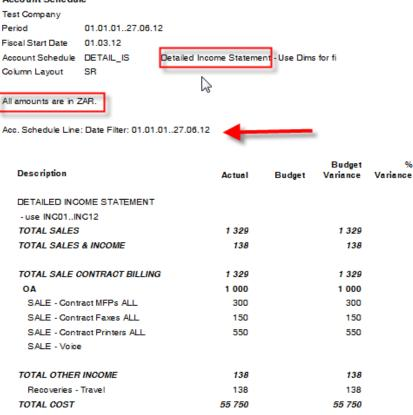
Acc. Schedule Line: Date Filter: 01.01.01..31.08.12

Description	Actual	Prior Month Actual	% Change	Year End Actual	% Change	
Share Capital	-100	-100		-100		-100,00
Share Premium						
Distributable Reserves	114 629	203 792	-44	-633 257	-118	114 629,17
Current Liabilities	-4 593 403	-4 612 609	0	-4 349 599	6	-4 593 403,
Loans Payable						
Amounts Owing by Affiliated Companies						
Shareholder's	-3 886 549	-3 886 549		-3 886 549		-3 886 549,
Taxation						
Accounts Payable	-435 295	-453 163	-4	-5 218	8 242	-435 295,28
Other Creditors	-271 559	-272 897	0	-457 832	-41	-271 558,79
Total Equity and Liabilities	-4 478 874	-4 408 916	2	-4 982 956	-10	-4 478 873,
	0	0		0		0,26

%



#### Account Schedule



TOTAL COST	55 750	55 750
TOTAL COST & DIRECT EXPENSES	55 750	55 750
TOTAL COS - SERVICE & MAINT	24 150	24 150
OA	24 150	24 150
COS - Drums MFP Blk	6 000	6 000
COS - Drums MFP Colr	12 000	12 000
COS - Dev. MFP Blk	5 000	5 000



#### **Detailed Income Statement**

#### Account Schedule

Test Company

Period 01.01.01..27.06.12

Fiscal Start Date 01.03.12

Account Schedule DETAIL\_IS

Column Layout SR

TAIL\_IS Detailed Income Statement - Use Dims for fi

All amounts are in ZAR.

5

Acc. Schedule Line: Date Filter: 01.01.01..27.06.12

Description	Actual	Budget	Budget Variance	% Variance
COS - Dev. MFP Colr	3 000		3 000	
COS - No Chrg Cons Print Colr	-750		-750	
COS - No Chrg Drum MFP Blk	-600		-600	
COS - No Chrg Dev. MFP Blk	-500		-500	
TOTAL COS - CONSUMABLES	31 600		31 600	
OA	31 600		31 600	
COS - Cons MFP Colr	10 000		10 000	
COS - Cons Printer Colr	12 000		12 000	
COS - Cons NON ITEC	9 600		9 600	
GROSS INCOME	1 467		1 467	
TESTFORMULA	329		329	
GROSS PROFIT	57 079		57 079	
TESTFORMULA	-329		-329	

 Test Company

 Period
 01.01.01..27.06.12

 Fiscal Start Date
 01.03.12

 Account Schedule
 DETAIL\_IS

 Detailed Income Statement - Use Dims for fi

 Column Layout
 SR

 All amounts are in ZAR.

 Acco. Schedule Line: Date Filter: 01.01.01..27.06.1√

 Description
 Actual

 BEFORE INTEREST AND TAXES
 56 888

 56 888
 56 888

BEFORE INTEREST AND TAXES	56 888	56 888
NET INCOME BEFORE TAXES	57 217	57 217
TESTFORMULA	329	329
NET INCOME AFTER TAXES	57 217	57 217
TESTFORMULA	329	329
RETAINED INCOME CY	57 217	57 217
TESTFORMULA	329	329

PAGE 3

Account Schedule

# PAGE 2



# Thank you for your time

Miki Skorkovský