Introduction to MS Dynamics NAV

(Accounting Schedule)

Ing.J.Skorkovský,CSc.

MASARYK UNIVERSITY BRNO, Czech Republic
Faculty of economics and business administration
Department of corporate economy

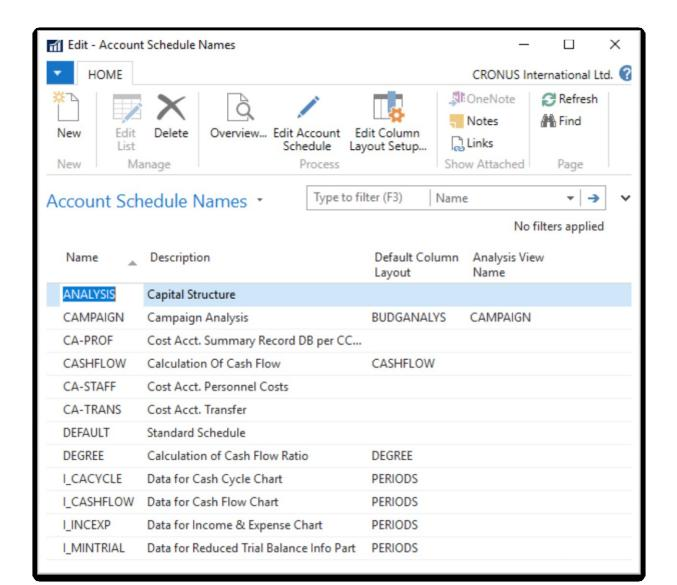
Accounting Schedules

Benefits

- User defined templates used to get reports
- Programming services necessary to create required specific reports are not used – lower costs and faster access to important data
- You can use Account schedules to analyse figures in G/L accounts or to compare G/L entries with G/L budget entries
- By employing user-defined rows and columns, you can decide exactly which figures you wish to compare and how !!
- This means that you can create as many customized financial statements as you want without using the Report Designer.

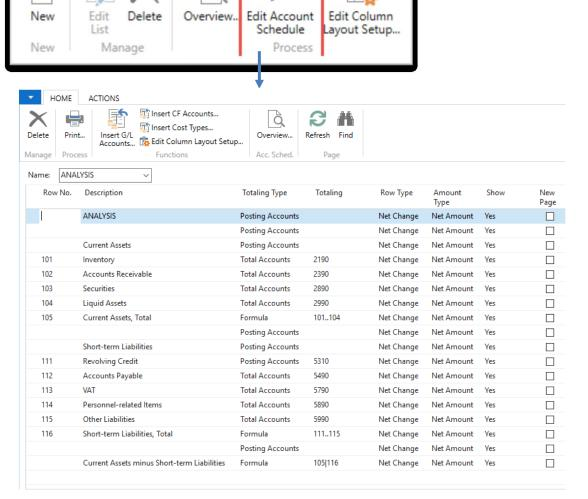
Accounting Schedules-already created - access

from searching window

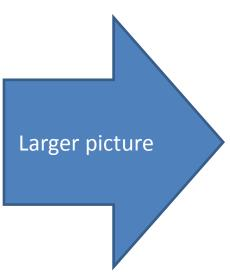


Accounting Schedules (AS)-already created -

access from searching window



To see layout of the AS

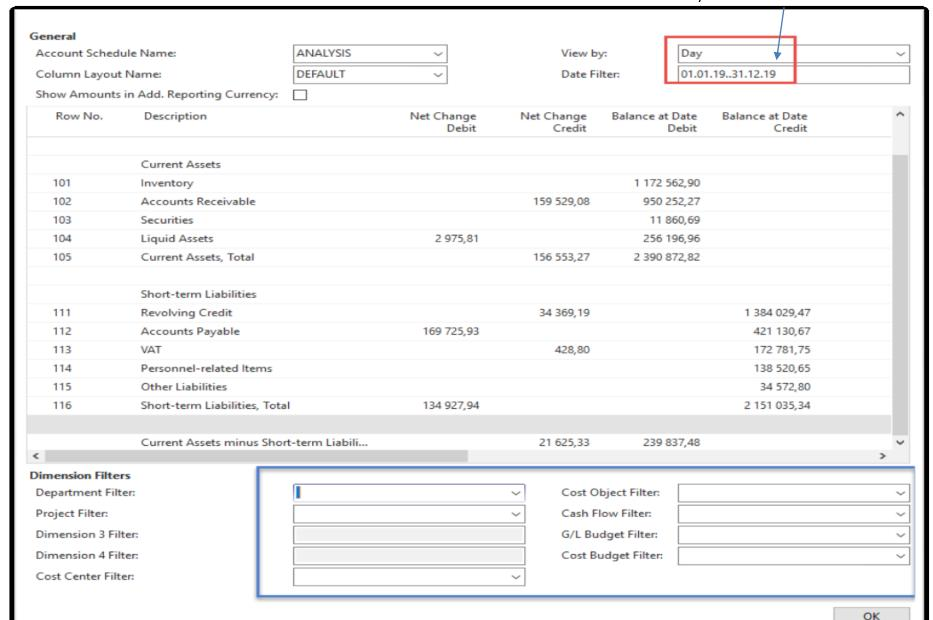


Accounting Schedules (AS) -already created - access from searching window

elete Prin	Accounts Edit Column Layout Setu	Overview Acc. Sched.	Refresh Find				
ame: ANA	LYSIS						
Row No.	Description	Totaling Type	Totaling	Row Type	Amount Type	Show	Ne Pa
I	ANALYSIS	Posting Accounts		Net Change	Net Amount	Yes	[
		Posting Accounts		Net Change	Net Amount	Yes	[
	Current Assets	Posting Accounts		Net Change	Net Amount	Yes	[
101	Inventory	Total Accounts	2190	Net Change	Net Amount	Yes	[
102	Accounts Receivable	Total Accounts	2390	Net Change	Net Amount	Yes	
103	Securities	Total Accounts	2890	Net Change	Net Amount	Yes	[
104	Liquid Assets	Total Accounts	2990	Net Change	Net Amount	Yes	
105	Current Assets, Total	Formula	101104	Net Change	Net Amount	Yes	[
		Posting Accounts		Net Change	Net Amount	Yes	[
	Short-term Liabilities	Posting Accounts		Net Change	Net Amount	Yes	
111	Revolving Credit	Posting Accounts	5310	Net Change	Net Amount	Yes	
112	Accounts Payable	Total Accounts	5490	Net Change	Net Amount	Yes	[
113	VAT	Total Accounts	5790	Net Change	Net Amount	Yes	[
114	Personnel-related Items	Total Accounts	5890	Net Change	Net Amount	Yes	[
115	Other Liabilities	Total Accounts	5990	Net Change	Net Amount	Yes	[
116	Short-term Liabilities, Total	Formula	111115	Net Change	Net Amount	Yes	[
		Posting Accounts		Net Change	Net Amount	Yes	[
	Current Assets minus Short-term Liabilities	Formula	105 116	Net Change	Net Amount	Yes	[

AS - overview

Modify Date filter From - To



AS-different way of data display

Use button Account Schedule Name = Revenue

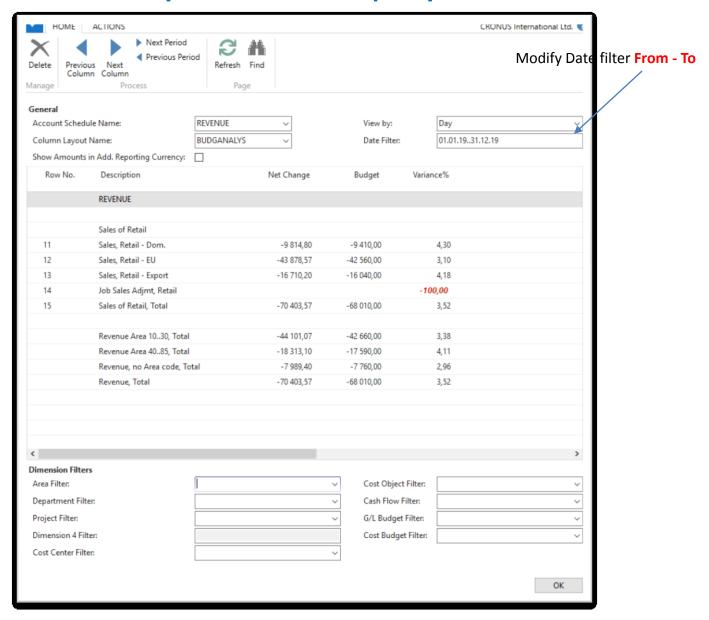
REVENUE Revenues BUDGANALYS REVENUE

Use Column Layout Name = BudgAnalys

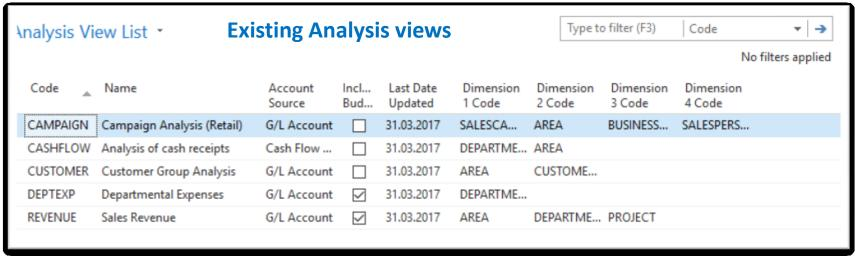
Row No.	Description	Totaling Type	Totaling	Row Type	Amount Type	Show	New Page
	REVENUE	Posting Accounts		Net Change	Net Amount	Yes	
		Posting Accounts		Net Change	Net Amount	Yes	
	Sales of Retail	Posting Accounts		Net Change	Net Amount	Yes	
11	Sales, Retail - Dom.	Posting Accounts	6110	Net Change	Net Amount	Yes	
12	Sales, Retail - EU	Posting Accounts	6120	Net Change	Net Amount	Yes	
13	Sales, Retail - Export	Posting Accounts	6130	Net Change	Net Amount	Yes	
14	Job Sales Adjmt, Retail	Posting Accounts	6190	Net Change	Net Amount	Yes	
15	Sales of Retail, Total	Total Accounts	6195	Net Change	Net Amount	Yes	
		Posting Accounts		Net Change	Net Amount	Yes	
	Revenue Area 1030, Total	Posting Accounts	61106195	Net Change	Net Amount	Yes	
	Revenue Area 4085, Total	Posting Accounts	61106195	Net Change	Net Amount	Yes	
	Revenue, no Area code, Total	Posting Accounts	61106195	Net Change	Net Amount	Yes	
	Revenue, Total	Posting Accounts	61106195	Net Change	Net Amount	Yes	

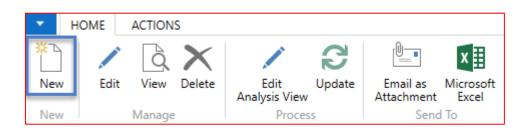



AS-different way of data display - overview icon

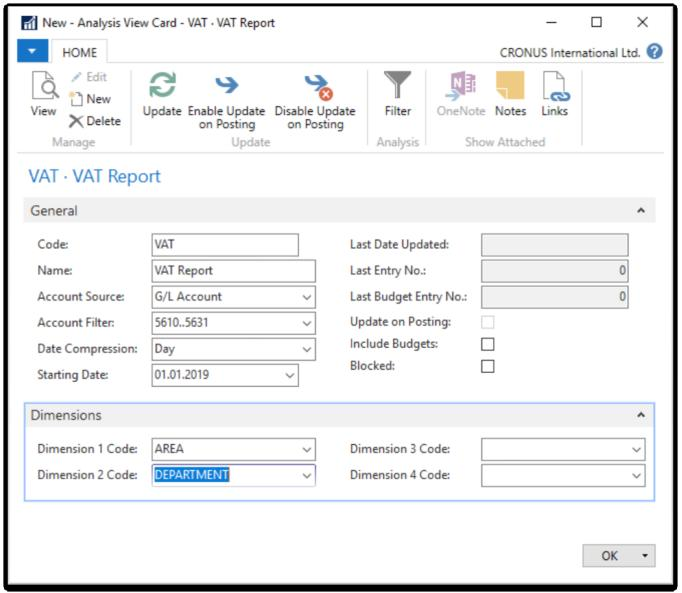


Create a simple report - access from searching window

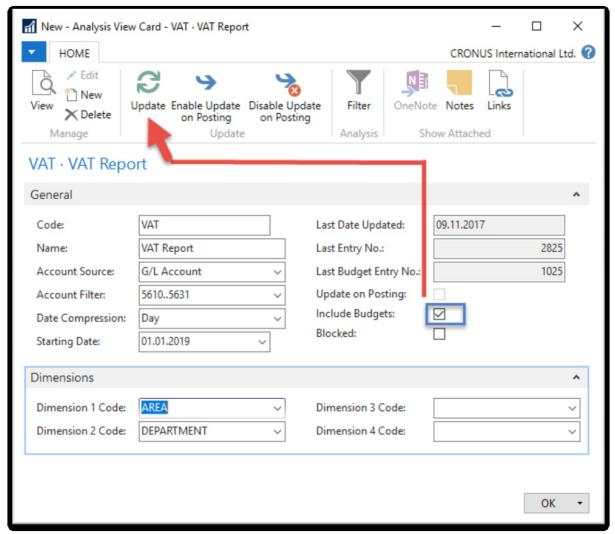




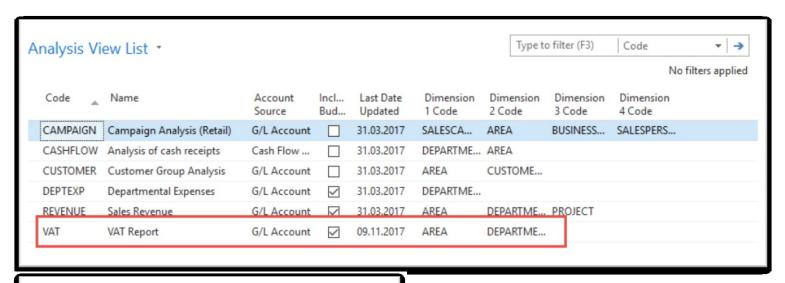


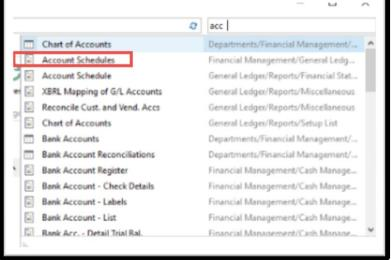


Check Include Budgets and then use icon Update

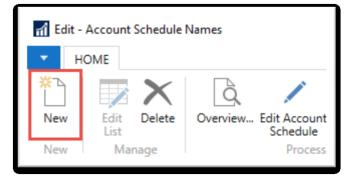




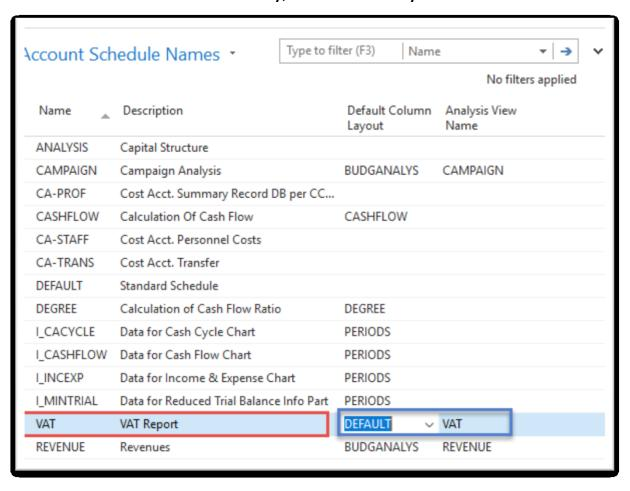




Next slide

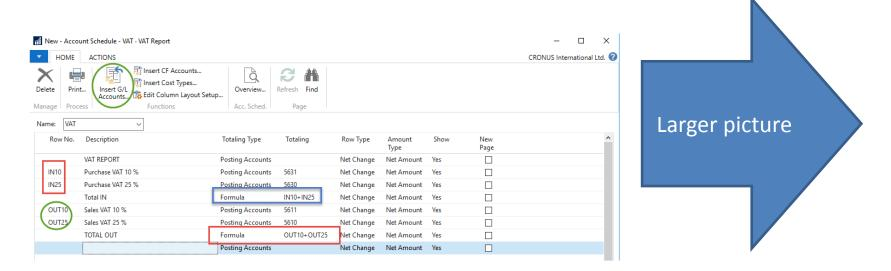


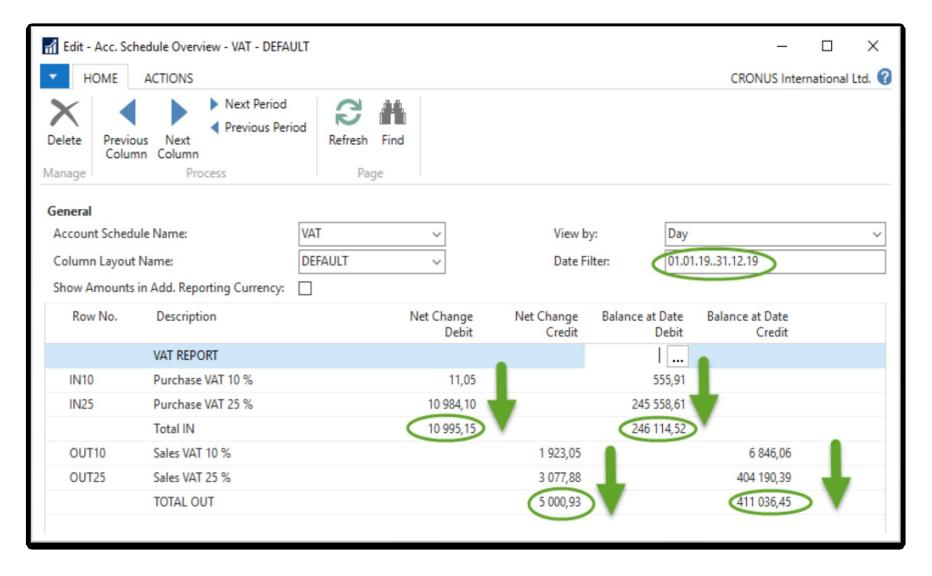
Red marked enter manually, blue ones by use of F4 or mouse



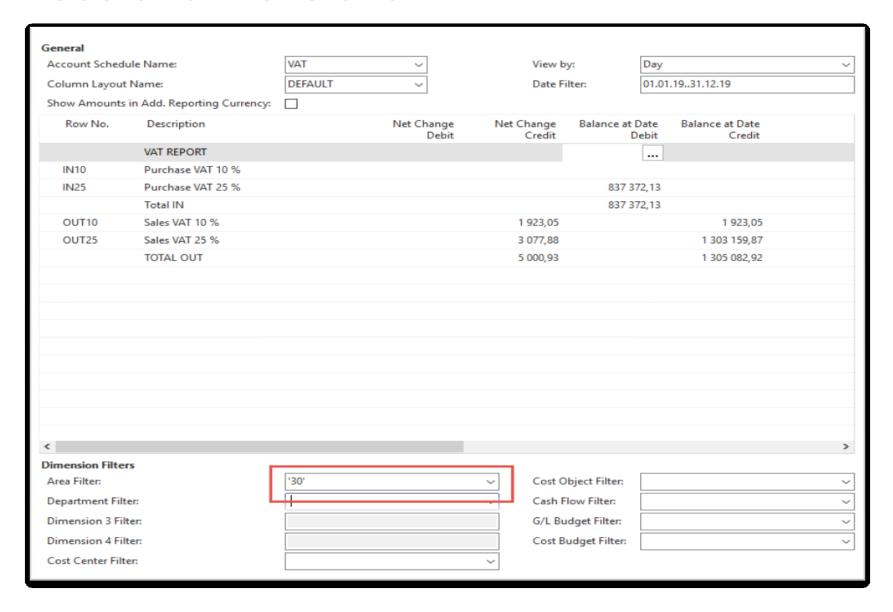


Enter Accounts by use of Function from **Chart of accounts** and rewrite account . In the row columns enter your own variables (e.g. IN10 and IN25 for VAT10% and VAT 25% and so on). Add line formula to calculate total for purchase and sales VAT accounts.



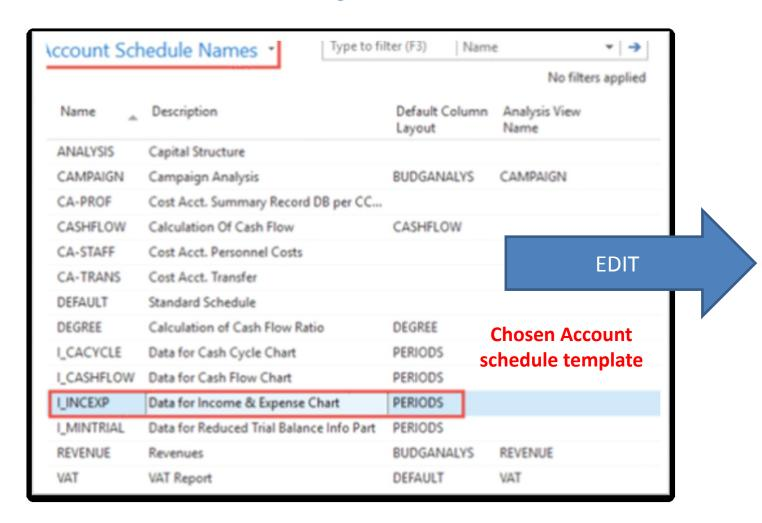


Use of dimensions



Another Account schedule

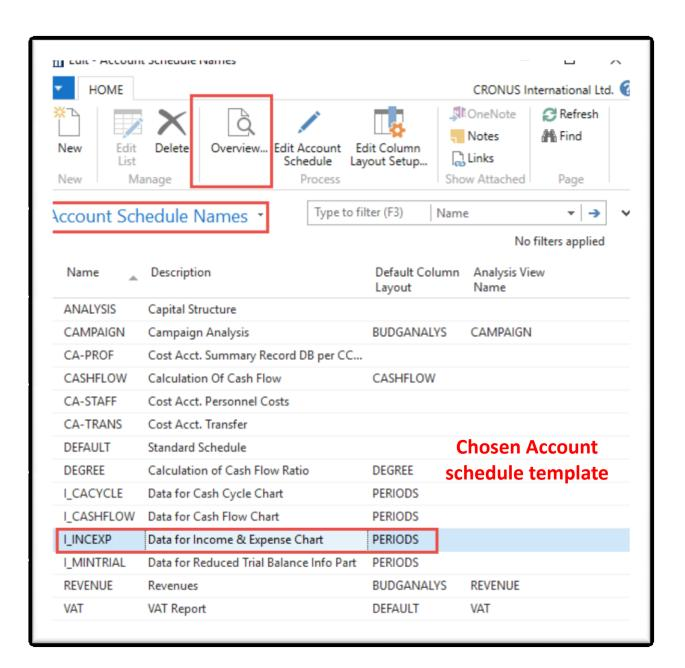
Access from searching window ...

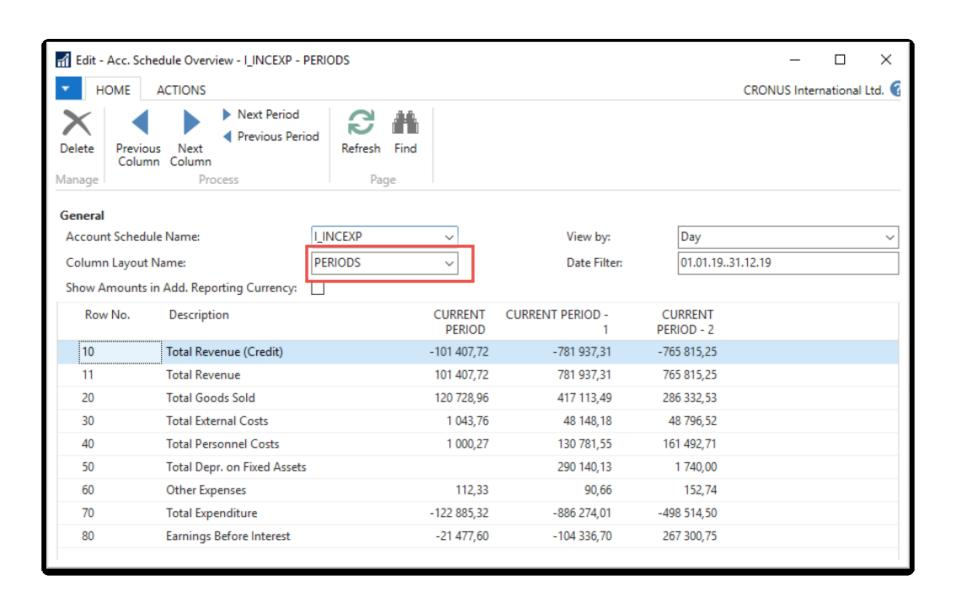


Another Account schedule

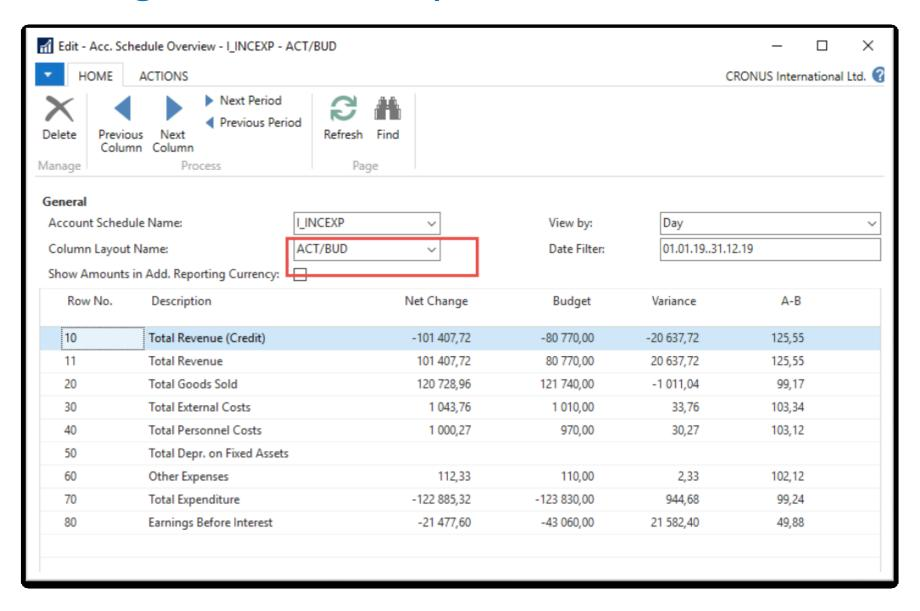
HO	HOME ACTIONS									
Delete	Print	Insert G/L Accounts Insert G/L Accounts Edit Column Layout Setup	Overview	Refresh Find						
Manage	Process	Functions	Acc. Sched.	Page						
Name:	Name: I_INCEXP ~									
Row	No. D	Description	Totaling Type	Totaling	Row Type	Amount Type	Show	New Page		
10	To	otal Revenue (Credit)	Total Accounts	6995	Net Change	Net Amount	Yes			
11	To	otal Revenue	Formula	-10	Net Change	Net Amount	Yes			
20	To	otal Goods Sold	Total Accounts	7995	Net Change	Net Amount	Yes			
30	To	otal External Costs	Total Accounts	8695	Net Change	Net Amount	Yes			
40	To	otal Personnel Costs	Total Accounts	8790	Net Change	Net Amount	Yes			
50	To	otal Depr. on Fixed Assets	Total Accounts	8890	Net Change	Net Amount	Yes			
60	0	ther Expenses	Posting Accounts	8910	Net Change	Net Amount	Yes			
70	To	otal Expenditure	Formula	-2060	Net Change	Net Amount	Yes			
80	Ea	arnings Before Interest	Formula	11+70	Net Change	Net Amount	Yes			







Change of column layout name



End of the section

(Accounting schedules)

