MUNI MED



INTRODUCTION TO THE STUDY OF PHARMACOLOGY

1 Department of Pharmacology

MUNI MED

Copyright notice

The presentation is copyrighted work created by employees of Masaryk

university.

Students are allowed to make copies for learning purposes only.

Any unauthorised reproduction or distribution of the presentation or individual slidesis against the law.

2 Department of Pharmacology

Pharmacology, definition, aims

"pharmacon" + "logos" / "logia"

Scientific discipline dealing with **INTERACTIONS BETWEEN SUBSTANCES..**

introduced into the organism from the environment

.. AND THE LIVING ORGANISM

on all levels of complexity:

molecular

cellular

organ

organism as a whole

DRUG



"substance or mixture of substances, suppopsed to be administered to the humans or animals for prevention, treatment or diagnosis of diseases or its symptomes or for physiological function adjustment"

Drugs are administered for

- Prevention,

- Diagnosis,
- Treatment of disseases

Pharmacon/um – drug

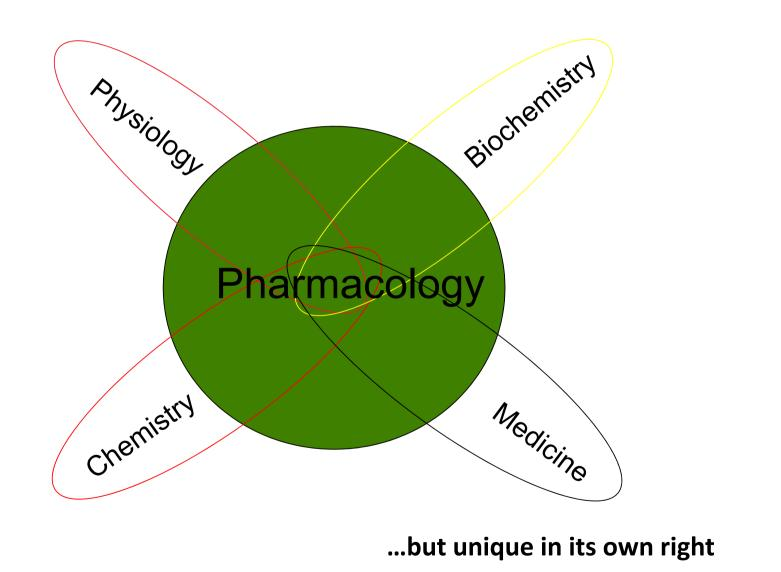
classical WHO definition:

"Any substance (other than normal body components or substances necessary for normal body functions (food, water, oxygen), that, after administration into the organism evokes a change of a body function"

More precise definition according to Ph.Eur.: Substances or their mixtures designed to the administration in humans or animals with a purpose of treatment, mitigation, prevention or diagnose of a disease or its symptoms and also to modulation of physiological substances. European Pharmacopoea (Ph. Eur. 6th Ed.) Pharmacopoea Bohemica 2009 (Ph. B. 2009)

> MUNI Med

A synthesis of several biomedical sciences....

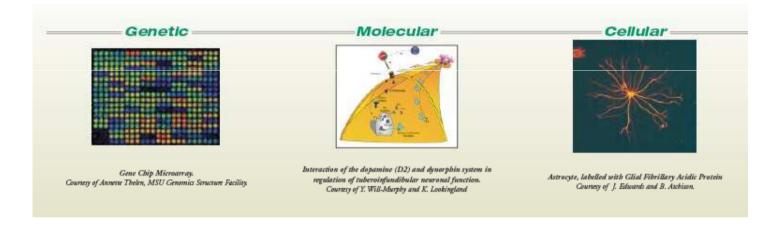


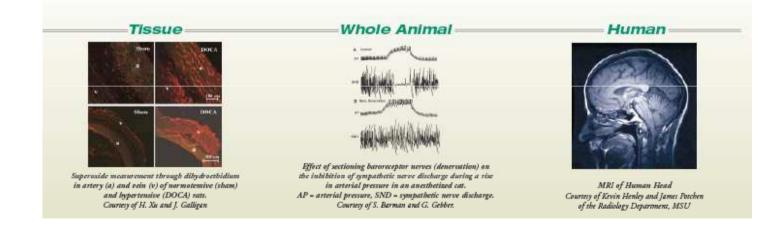
MUNI

MED

Pharmacologists study science at every level







What Pharmacology is NOT...



* Pharmacy

This is a separate profession responsible for the preparation and dispensation of medication.

***** Pharmaceutical Science

Basic Pharmacology

General principles

Systems Pharmacology

MUNI Med General principles



Principles which predestinate the interactions of the drug and body

Two important and interrelated areas:

- General Pharmacokinetics
- General Pharmacodynamics



Pharmacokinetics (PK)

Deals with the fate of the drug in the body

- processes of

-

Absorption, Distribution Metabolism Excretion

"What the body makes with the drug"

..."ADME"

, Pharmacodynamics (PD)

deals with the mechanism of action (e.g. receptor sites, molecular level of action..)

"How does it work"

Systems Pharmacology

Is focused on individual organ systems and its pharmacotherapy

e.g. Autonomic drugs Psychoactive drugs Drugs used in cardiovascular diseases....

Systems Pharmacology

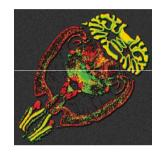
Neuropharmacology: study of the effect of drugs on components of the nervous system (brain, spinal cord, nerves)

Example: treatment of Alzheimer's disease

Cardiovascular Pharmacology: study of the effects of drugs on heart, vasculature, kidney, nervous and endocrine systems that participate in cardiovascular function.

Example: treatment of high blood pressure (hypertension)







Branches of Pharmacology

Clinical pharmacology

- deals with different drugs and their varied clinical usage
- interdisciplinary branch, which integrates basic and experimental Pharmacology with the clinical and complementary branches

AIM: to study and evaluate the effect of the drug using objective methods (EBM)

Sub-branches of clinical pharmacology: Clinical Pharmacokinetics, clin. Pharmacodynamics, Rational prescribing, Clinical toxicology

MEN

Toxicology



the study of the toxic effects of chemicals on living organisms

study of symptoms, mechanisms, treatments and detection of poisoning

experimental (in vitro, in vivo)

clinical - poisoning prophylaxis, diagnosis, treatment

forensic toxicology...

Pharmacogenetics

deals with the influence of genetic variation on Pharmacokinetics and Pharmacodynamics

study of the drug response in patients by correlating gene expression or singlenucleotide polymorphisms with a drug's efficacy or toxicity

consequences can be either quantitative or qualitative

Pharmacogenetics



- 1959 Friedrich Vogel used first time term "pharmacogenetics"
- 1997 First time used term "Pharmacogenomics"

Pharmacogenetics considers one or at most a few genes of interest, while pharmacogenomics considers the entire genome.

Biochemical and molecular pharmacology

detail study of the mechanism of action at molecular level

Chronopharmacology

Study of the action of the drugs with respect to the biorhythm

(antiasthmatics, glukocorticoids, statins, etc.)

Pharmacoepidemiology



- study of the effect of drugs on populations; questions dealing with the influence of genetics are particularly important

risks and benefits of the therapy using epidemiological methods

Approach of the health specialists (GP, pharmacist)

patient (compliance)

society (drug abuse, marketing, financial resources...)

MED

Pharmacoeconomy

- rationalize the use of sources in health care

- Compares the costs of therapeutic approaches by the pharmacoeconomical analyses

The goal is not "to decrease total money spent in health care", but to use the sources effectively

Pharmacovigilance



Pharmacological science relating to the detection, assessment, understanding and prevention of adverse effects

collecting, monitoring, researching and evaluating information from healthcare providers and patients on the adverse effects of medication

Drug safety monitoring

AIM: to minimize the risk of adverse effects

MUNI Med

Experimental pharmacology

Biological experiment

in vitro – isolated structures or organs,

cell cultures, microorganisms

- regulatory factors we have to satisfy:

ethical (replacement, refinement, reduction)

☺ small amounts of drugs

☺ use of human cells

⊖ elimination of systhemic reaction of the whole body

MUNI MED

<u>1 N</u>

Biological experiment



MUNI

MED

<u>in silico</u> – use of IT, especially computer modelling (f-kinetics), databases

🗞 uml-delme.xmi [modified] - Umbrello UML Modeller 📃 🗖			
Eile Edit Diagram Code Settings Help			
🗋 🖆 🖨 🗢 🗇 💰 🗅 🛍 🔍 🕵 📄 🚾 🖷 XYZ 🗔 🚟 🍸 🕞 🤺 🛨 🛨			
K X	ዲ 🔁 class diagram 🔀 entity relationship diagram	íí x	
☆ Views Ø Use Control Contr	project id		
Alternew_class Alternew_attrib Anew_attrib Anew_attrib Now_attrib	id name start_date completion_date +id employee_id employee_id +project_id project_id +id company_id +company_id	_	
⊕ 🥟 Datatypes - 🧊 Use Case View - 🧭 Component View			
Deployment View Entity Relationsh	+ ld company id		
ABC employee ABC employee_pr ABC project	name	1.	
-Documentation			
Ready.			

Biological experiment

<u>in vivo –</u> whole animal



- systhemic effects
- we record toxicity, possible adverse and alergic effects
- impact on memory and other cognitive faculties, learning abilities, depression





Experimental animal (is born, breed and maintained for experimental purposes)

Defined genetic features:

- randombred natural breeding heterozygots
- inbred breeding of brosthers and sisters, approx. 20 generations

homozygots

diabetic mice, hypercholesterolemic mice, hypertonic mice...



Defined microbial settlement:

- SPF have 4-5 saprofyte patogens
- Gnotobiotic animals are born by hysterectomy, pathogens free
- Conventional breeding not defined settlement





Mammals

RODENTS: mouse, hamster, rat, guinea-pig

NON-RODENTS (e.g. Lagomorpha): rabbit

Mammals

carnivores: dog, cat, ferret

Mammals

monkeys: macaque (Macacus sp.), green monkey (*Erythrocebus* sp.)

Birds

```
common quail, hen, duck
```

Amphibians

Xenopus sp.

Fish

guppy (Poecilia reticulata), carp, trout Crustaceans

Cladocera, Cyclops strenuus

Laws



EU

1986 Council of Europe – rules of protection for

vertebrates used for experimental purposes in Europe

Principle 3R: replacement

reduction

refinement

Laws

Czech Republic

Law no. 149/2004 *"na ochranu zvířat proti týrání" –* about animal **protection against cruelty** Notice no. 207/2004 *"o ochraně, chovu a využití pokusných zvířat"* - about

protection, breeding and use of laboratory animals

Authorities encharged of animal protection:

Ministry of agriculture, Comission for animal protection, veterinary

authorities, ethical comitties



Drug names



Chemical name

according to the IUPAC nomenclature rules e.g.: N-acetyl-para aminophenol

Generic name (non-proprietary) INN (International Non-proprietary Name)

not registered, supposed to be used internationally has to be printed on the packing of the drug (under the registered trade name) for the universal terminological identification of the medicines formed from the chemical name (shortness) accordingly with the rules (WHO) each drug has its own CAS No (Chemical Abstracts Sevice Number)

e.g. paracetamol

Drug names



Trade name (proprietary)

registered, patent-protected [®] has to be acompanied with the INN e.g. Panadol, Coldrex, Paralen

Officinal name latin name in Pharmacopoeia (e.g. Paracetamolum) usually very similar to INN has to be prescribed on Rx formulary in case of individually prescribed medicines established name for a drug substance is usually found in the originating country's Pharmacopeia Paracetamolum

. . .

Some drug-family names

-olol	betareceptor antagonists
-caine	local anaestethics
-tidine	histamine receptor antagonists
-dipine	calcium channel blockers of dihydropyridine type
-statin	inhibitors of HMG CoA transferase

MUNI Med

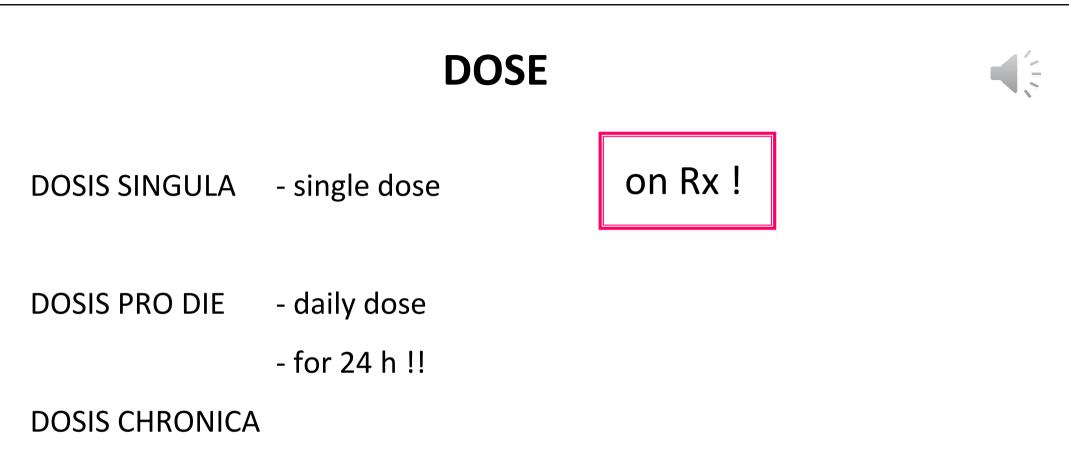
DOSE



MED

A specified quantity of a therapeutic agent, prescribed to be taken at one time or at stated intervals.

If administered in the body, desintegrates, solutes, and distribute across the barriers in the body compartments. Than it is measured like "concentration"



- (adjusted) dose in the chronic treatment (long-term)

DOSE



DOSIS CURATIVA

- total dose of the drug needed for whole period of treatment



DOSE (from effect point of view)

Sub-threshold - cause no observed biological effect

Threshold - minimally effective dose; dose, after which can be observed any effect

Therapeutic dose - produces mostly beneficial effects;

► MAXIMAL

- does not produce harmfull effects

DOSIS MAXIMA SINGULA
 DOSIS MAXIMA PRO DIE

TOXIC – mostly harmfull effects (RISK>BENEFIT)

LETHAL – cause death

ORIGIN OF DRUGS

- Modification of the chemical structure of the already known drug
- Searching for natural substances
- Investigation (screening) of already known chemical compounds
- Targeted synthesis of substances with a structure designed by computer modeling

Origin of drugs – synthesis/isolation

Medicinal Plants (cardiac glycosides) Animal tissues (heparin) Microorganisms (penicillin) Human cells (autologue vaccines) Biotechnology (insulin, MAb)



Thalidomide crisis



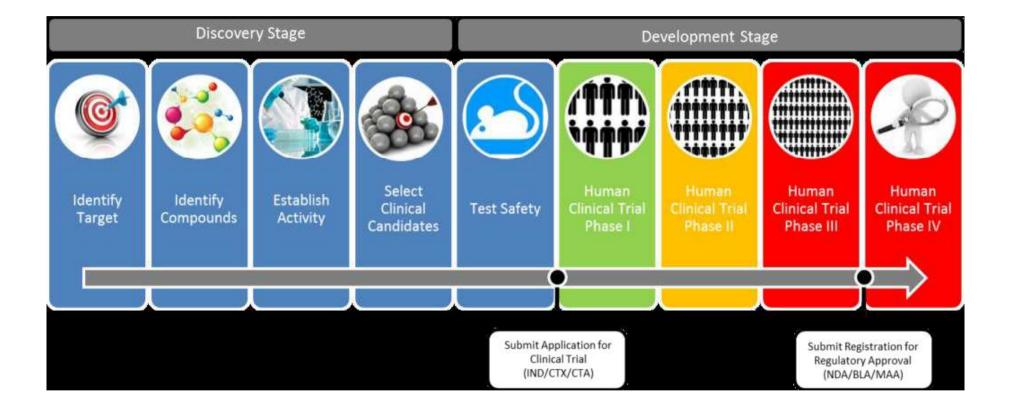
Thalidomide - Contergan © 1950 - 1960 hypnosedative used by pregnant women It gave birth to 12,000 children with disabilities







[]



PRECLINICAL TRIALS :

- Evaluation of effect in vitro
- Evaluation of effect + toxicity in animal models (2 animal species at least)

In situ

• Influencing organ systems that can not be studied in isolation (KVS, DS, GIT)

Living animals

- overall effects (convulsions , sedation , anesthesia, temperature)
- affecting cognitive function (learning, attention, memory)
- influence on the specialized function (immune system)



Preclinical Trials:

- Evaluation of acute and short term toxicity in animals. It Involves :

-Lethal dose determination -Effect of dose at normal level for short/Long term

Assess how the drug is absorbed/distributed/metabolized and excreted in animals.

Phase 1 CLINICAL TRIALS :

All CTs has to be approved by SUKL

(State institute for drug control)/EMA

- Drug given to 10-100 healthy volunteers
 - Duration could vary from 1 month to 1 year.
- Following is studied here :
 - Drug absorption/Metabolism in human.
 - Effect on organs and tissues
 - Side affect of different dosages.

Proceed to next Stage



13

MFD

Phase 2 CLINICAL TRIALS :

- 1 st administration to the patient
- randomized clinical trial tested the drug x = standard therapy x
 placebo
 - Often called "Blinding" blinding also in multicentric manner
- It monitors the effect of the disease, dose , pharmacokinetics in patients
- Informed consent, with no financial reward

Phase 2 CLINICAL TRIALS :

- Drug given to 100 300 patients volunteers
- Duration could vary from 1 year to 2 years
 - Cost could vary from \$10 \$100 million.
 - Following is studied :
 - Drug effectiveness in treating the disease.
 - acute side effects in patients
 - Less than 1/3rd of New Chemical Entities (NCE) enter phase 2

MED

Phase 3 CLINICAL TRIALS :

- Phase 3 Extended trial
- Patients 100-1000
- Comparison of the therapeutic efficacy and safety to standard therapy
- In the Czech Republic a year to 300 proposals involving 30,000 patients
- Coordinates the SUKL/EMA/FDA
- Approval for new substances to launch the market issued by the State Institute for Drug Control (SUKL)/EMA (European Medicines Agency)

Phase 3 CLINICAL TRIALS :

FDA consulted before beginning phase 3

- Drug given to 1000-3000 patient volunteers
- Duration could vary from 3 years to 4 years.
- Cost could vary from \$10 \$500 million
- Following is studied here :
 - Safety of Drug [Benefits v/s risk analysis] –
 - Long term side effects in patients

Proceed to next Stage - registration

MED

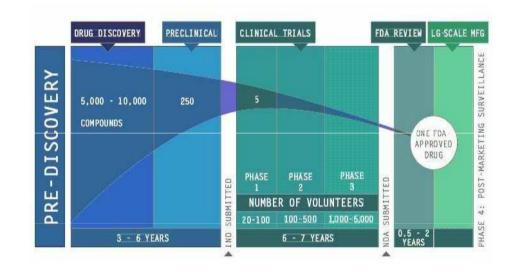
Market Launch/Phase 4 :

- 4th phase post-registration
- post-marketing evaluation
- verification of effects in broad clinical practice
- An average of 5 years
- Data on the incidence of adverse effects, interactions, differences in the age groups etc.
- Comparison with standard therapy
- The possibility of drug withrawal

Market Launch/Phase 4 :

- Additional post marketing testing of patients to

- Support the use of the approved indication
- Finding new therapeutic opportunities
- Extending use of the drug to different classes of patients like children





Examples of drug withdrawals

rofecoxib (HVLP Vioxx)

CVS AE, - AMI

clobutinol (HVLP *Silomat*) Heart dysrhytmias

rosiglitazon

CVS risk

Reasons for drug withdrawal

