Powder mixing

High-energy ball-milling for several hours

Ball-to-powder ratio (20:1)

Vial (250 ml) and balls (d = 10-20 mm)

WC, stainless steel, zirconia

250 rotations per minute

Controlled atmosphere

Particles repeatedly subjected to deformation, cold welding, and fracture, homogenization on an atomic scale

On impact, high energy concentrated in a small spot, stress 200 MPa, duration of microseconds

Fragmentation, atomically clean surface exposed

Balance between fragmentation and coalescence

Grain size ~10 nm

Amorphization, product nucleation and crystallization

→ Phase Transitions (to denser structures)

Oxide	Before	V, A^3	After	V, A^3
GeO ₂	quartz	40.3	rutile	27.6
TiO ₂	anatase	34.1	rutile	31.2
ZrO ₂	baddaleyite	35.2	fluorite	32.8

V = volume per formula unit

→ Mechanical Alloying

$$Ni + Nb$$
 \longrightarrow $Nb_{40}Ni_{60}$ amorphous

→ Preparation of mixed oxides

Al₂O₃(corundum) + SiO₂ (xerogel) → mullite

$$Al_2O_3 + La_2O_3 \longrightarrow LaAlO_3$$
 120 min

$$Al_2O_3 + Mn_2O_3$$
 — LaMnO₃ room temp., 180 min

SnO + B_2O_3 + P_2O_5 + Li_2O \longrightarrow ($Li_2O)_2(Sn_2BPO_6)_4$ in dry N_2 anodic material for lithium batteries

→ Preparation of chalcogenides

Fe (powder 4 μ m) + S (50 μ m) \longrightarrow FeS in Argon

ZnCl₂ + Na₂S
$$\longrightarrow$$
 ZnS + 2 NaCl

$$CdCl_2 + Na_2S \longrightarrow CdS + 2 NaCl$$

→ Preparation of carbides, borides, nitrides, silicides

Nb + C (graphite)
$$\longrightarrow$$
 NbC (Fe impurities from abrasion)

Nb + C + Cu + Fe \longrightarrow NbC/Cu/Fe cermet

Ti + N₂ \longrightarrow TiN 60 h

Ti + C \longrightarrow TiC 35 h

Ti + 2 B \longrightarrow TiB₂ 15 h

TiO₂ + 2 Mg + C \longrightarrow TiC + 2 MgO (MgO removed by HCl)

WO₃ + 3 Mg + C \longrightarrow α -W + 3 MgO + C explosive

 α -W + 3 MgO + C \longrightarrow WC 50 h

(4-20 nm, MgO removed by HCl)

→ Reactive milling

$$Na_2CO_3 + SeO_2 \longrightarrow Na_2SeO_3 + CO_2$$

$$2\text{In} + 3 \text{ urea.H}_2\text{O}_2 + \text{SnO}_2 \longrightarrow \text{In}_2\text{O}_3 + \text{SnO}_2 + 3 \text{ H}_2\text{O} + 3 \text{ urea}$$

heating to 473 K for 4h to remove organics and calcination at 573-673 K in oxygen gives ITO

$$FeCl_2 + 2 CpNa \rightarrow 2 NaCl + Cp_2Fe$$

Polymer Pyrolysis

Preparation of: fibers, films, monoliths, impregnation

Example: SiC fibers

© polymer synthesis

$$Me_2SiCl_2 + MePhSiCl_2 \xrightarrow{Na} [-SiMe_2-SiMePh-]_n$$

- **©** melt spinning or drawing from solution gives continuous polymer fiber
- © curing in O₂, heat to 400 500 °C, thermoset, crosslinking to prevent melting
- © pyrolysis at 1000 1500 °C to polyxtalline β-SiC fiber

Polymer Pyrolysis

BN

$$B_{10}H_{14} + en \longrightarrow polymer \xrightarrow{1300 \text{ K, NH}_3} BN powder$$

AIN

Al
$$\xrightarrow{\text{anodic dissolution}}$$
 Al(NHR)₃ \longrightarrow Al₂(NR)₃ polymeric gel

Thermolysis of Organometallic Coordination Polymers

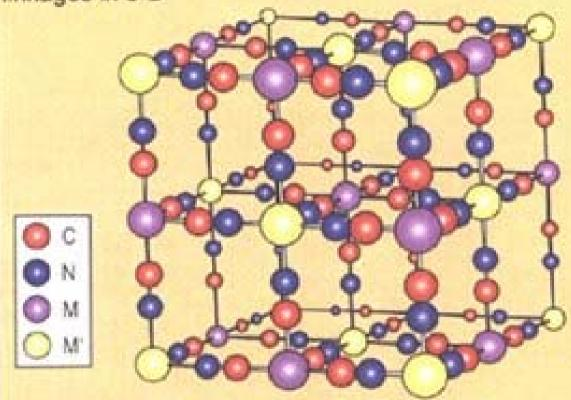
$$(Me_3Sn)_nM(CN)_6$$
 n = 3,4; M = Fe, Co, Ru

thermolysis in Ar or H_2 gives intermetallics $FeSn_2$, $CoSn_2$, Ru_3Sn_7 thermolysis in air gives oxides Fe_2O_3/SnO_2 , Co_2SnO_4 , RuO_2

Prussian Blue structure

11

An idealised structure of Prussian Blue with M←C=N→M' linkages in 3-D



When M = Cr, M' = Ni material is a ferromagnet, $T_c = 90K$ When M = V, M' = Mn material is a ferrimagnet, $T_c = 125K$ When M = Cr, M' = V material is a ferrimagnet, $T_c = 315K$

Microwave radiation = electromagnetic radiation Microwaves: $\lambda = 1$ mm to 1m, $\nu = 0.3$ to 300 GHz Microwave ovens 2.45 GHz, $\lambda = 12.24$ cm power up to 1 kW, pulses, magnetron, microwaveguide, microwave cavity

All kitchen microwave ovens and all microwave reactors for chemical synthesis operate at a frequency of 2.45 GHz to avoid interference with telecommunication and cellular phone frequencies.

The energy of the microwave photon in this frequency region

too low to break chemical bonds (0.0016 eV) lower than the energy of Brownian motion

Microwaves cannot induce chemical reactions

Microwave-enhanced chemistry is based on the heating of materials by "microwave dielectric heating" effects = the ability of a material (solvent or reagent) to absorb microwave energy and convert it into heat

Interaction of materials with microwaves:

 \not reflectors: metals, alloys (δ skin depth, large E gradients, discharges)

★ transmitters: quartz, zircon, glasses, ceramics (no TM), Teflon

★ absorbers: amorphous carbon, graphite, powdered metals, metal oxides, sulfides, halides, water

Dielectric heating: electric dipole reorientation in the applied alternating field, the dipoles or ions aligning in the applied electric field, applied field oscillates, the dipole or ion field attempts to realign itself with the alternating electric field and, in the process, energy is lost in the form of heat through molecular friction and dielectric loss, if the dipole does not have enough time to realign, or reorients too quickly with the applied field, no heating occurs.

Resistive heating: polarization current, a reorientation phase lag Joule heating: ionic current, ionic conduction, ions drift in the applied field Electronic transport: metal powders, semimetallic and semiconducting materials

Rotational excitation: weak bonds (interlayer bonds in graphite and other layer materials

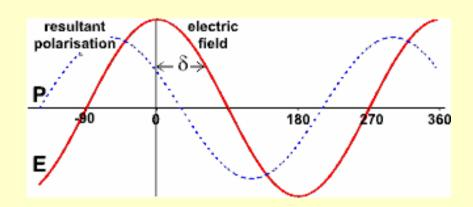
Eddy currents: metal powders, alternating magnetic fields Microwave absorption = f (frequency, temperature) Thermal runaway = increased dielectric loss at higher T

Dielectric heating

The applied field potential E of electromagnetic radiation

$$E = E_{max}.cos(\omega \tau)$$

 E_{max} = the amplitude of the potential (V) ω = the angular frequency (rad s⁻¹) τ = the time (s)



If the polarization lags behind the field by the phase (δ , radians) then the polarization (P, coulombs) varies as

$$P = P_{max}.cos(\omega \tau - \delta)$$

P_{max} is the maximum value of the polarization

Dielectric heating

The current (I, A) varies as

$$I = (dP/dt) = -\omega P_{max} \sin(\omega \tau - \delta)$$

The power (P, watts) given out as heat is the average value of (current x potential).

P is zero if there is no lag (*i.e.* if $\delta = 0$), otherwise

$$P = 0.5 P_{\text{max}} E_{\text{max}} \omega.\sin(\delta)$$

Dielectric Properties

The ability of a substance to convert electromagnetic energy into heat at a given frequency and temperature

```
Loss factor tan\delta

tan\delta = \epsilon''/\epsilon'
```

 ϵ " is the dielectric loss, indicative of the efficiency of radiation-to-heat conversion

e' is the dielectric constant, the ability of molecules to be polarized by the electric field

a high $tan\delta$ value required for efficient absorption and for rapid heating

solvents can be classified as microwave absorbing

high $(\tan \delta > 0.5)$

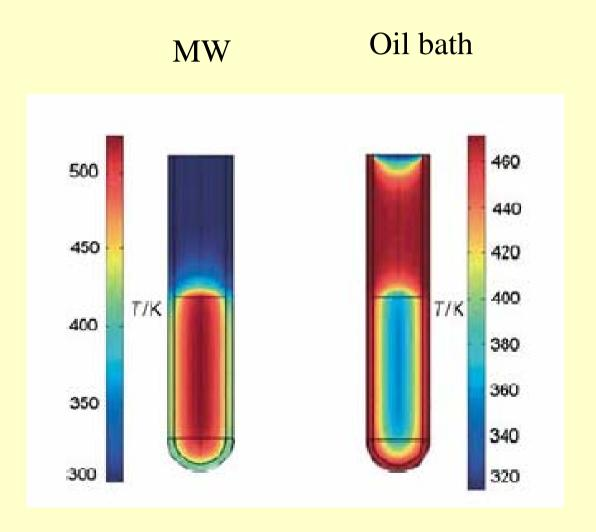
medium ($tan\delta = 0.1 - 0.5$)

low ($tan\delta < 0.1$)

Loss factors (tan δ) of different solvents (2.45 GHz, 20 °C)

Solvent	nt tanδ Solvent		tanδ
ethylene glycol	1.350	DMF	0.161
ethanol 0.941		1,2-dichloroethane	0.127
DMSO 0.825		water	0.123
2-propanol 0.799		chlorobenzene	0.101
formic acid	0.722	chloroform	0.091
methanol 0.659		acetonitrile	0.062
nitrobenzene 0.589		ethyl acetate	0.059
1-butanol 0.571		acetone	0.054
2-butanol	0.447	tetrahydrofuran	0.047
1,2-dichlorobenzer	ne 0.280	dichloromethane	0.042
NMP	0.275	toluene	0.040
acetic acid	0.174	hexane	0.020

Temperature Gradients



Examples of Microwave-assisted syntheses

Si + C \rightarrow β -SiC ΔG°_{298} = - 64 kJ/mol silica crucible, 1 kW, 4-10 min, 900 °C, inert ambient (I₂), conventional process requires 1400 °C

metal + chalcogenide → ME evacuated quartz ampoules, 5-10 min, 900 W, melting, light emission PbSe, PbTe, ZnS, ZnSe, ZnTe, Ag₂S

Mo + Si + graphite → MoSi₂ high mp, oxidation and carbidation resistance, metallic conductivity, heating elements and high-T engine parts

Mixed oxides $Y_2O_3 + BaO + CuO \longrightarrow YBa_2Cu_3O_{7-x}$ 200 W, 25 min

BaO + WO₃
$$\longrightarrow$$
 BaWO₃ 500 W, 30 min

Amorphous carbon is a secondary susceptor, does not react with reagents or products (carbothermal reduction)
C burns and initiates decomposition of carbonates or nitrates

$$BaCO_3 + TiO_2 + C \rightarrow BaTiO_3 + CO_2$$

$$PbNO_3 + TiO_2 + C \longrightarrow PbTiO_3 + CO_2$$

NaH₂PO₄.2H₂O good MW susceptor, rotational excitation of water, dehydrates to NaPO₃, melts, 700 °C in 5 min

Na₂HPO₄.2H₂O, KH₂PO₄ no MW heating

Microvawe-Active Elements, Natural Minerals, and Compounds (2.45 GHz, 1 kW)

element/ mineral/compound	time (min) of microvawe exposure	T, K	element/ mineral/compound	time (min) of microvawe exposure	T, K
Al	6	850	MnO_2	6	1560
C (amorphous, < 1 μm)	1	1556	NiO	6.25	1578
C (graphite, 200 mesh)	6	1053	V_2O_5	11	987
C (graphite, < 1 μm)	1.75	1346	WO_3	6	1543
Co	3	970	Ag_2S	5.5	925
Fe	7	1041	Cu ₂ S	7	1019
Mo	4	933	CuFeS ₂ (chalcopyrite)	1	1193
V	1	830	FeS ₂ (pyrite)	6.75	1292
W	6.25	963	MoS_2	7	1379
Zn	3	854	PbS	1.25	1297
TiB ₂	7	1116	CuBr	11	995
Co_2O_3	3	1563	CuCl	13	892
CuO	6.25	1285	ZnBr ₂	7	847
Fe ₃ O ₄ (magnetite)	2.75	1531	ZnCl ₂	7	882

