MUNI | SIMU MED

Chest Pain

Lukáš Dadák

Learning objectives:

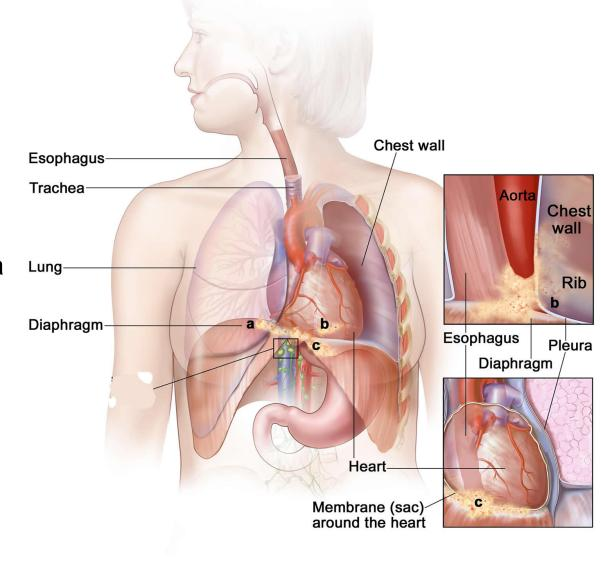
- Student will learn the most common causes of chest pain.
- Student will learn the differences between visceral and parietal pain.
- Student will learn the FA to a casualty with chest pain.



Anatomy of the Chest

- chest wall:
 - skin,
 - muscles,
 - bones, joints
 - parietal pleura

- organs:
 - heart, pericardium
 - (lung), visceral pleura
 - esophagus
 - aorta

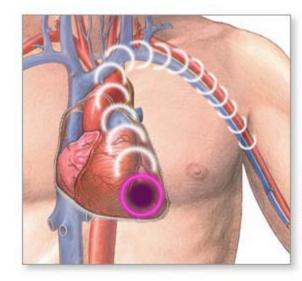


https://healthjade.com/what-is-pain-in-the-esophagus/



Pain

unpleasant sensation caused by illness or injury



Pain radiating down arm might signal heart attack



http://wakehealthse3.adam.com/content.aspx?productid=117&pid=1&gid=003079

- ischemic heart disease
 - the most common cause of chest pain
 - 30% EMS



Shortness of Breath

- subjective feeling
- unpleasant breathing associated with a feeling of lack of air

The patient becomes aware of increased breathing work.



Anatomy of the Chest

- chest wall:

- skin,
- muscles,
- bones, joints
- parietal pleura

– parietal pain

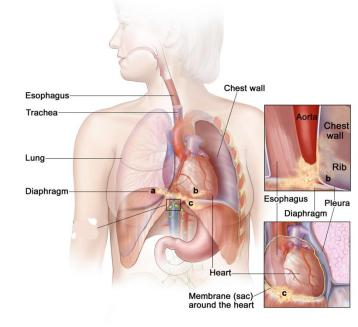
- precisely localizable
- sharp, cutting
- change in movement
- pointed by finger

organs:

- heart, pericardium
- (lung), visceral pleura
- esophagus
- aorta

visceral pain

- diffuse, dull, vaguely defined,
- located in the middle line
- burning
- pointed by fist / palm



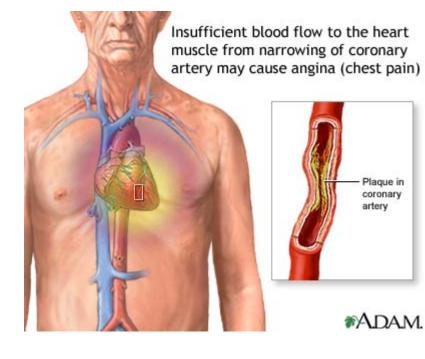


Ischemic Heart Disease

- coronary artery obstruction
- heart muscle insufficiently supplied with O₂ → dysfunction → death of cells

predisposition:

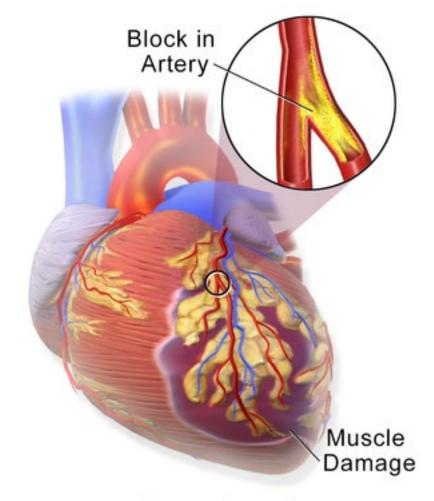
- obesity
- smoking
- stressful lifestyle
- M after 45, F after menopause



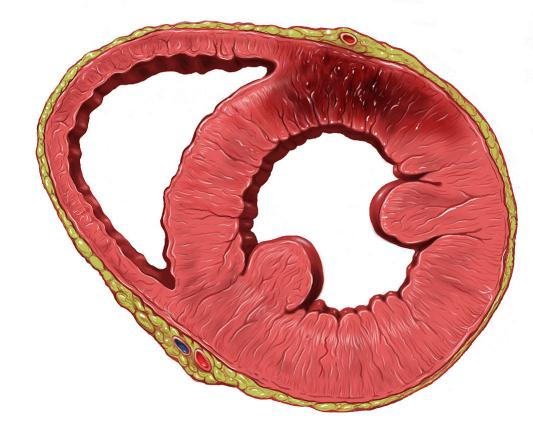
 $\underline{\text{https://loyolamedicine.adam.com/content.aspx?productid=} 117\&pid=1\&gid=000198$



Artery occlusion



Heart Attack



https://en.wikipedia.org/wiki/Myocardial_infarction#/media/File:Heart_ant_wall_infarction.jpg



Manifestations of Ischemia

- conduction disturbance = rhythm disturbances
 - cardiac arrest
- contractility disorder
 - lung edema (shortness of breath)
 - cardiogenic shock (cold, pale or bluish skin, sweating,...)

pain

- behind the sternum / in front of the backbone
- uncomfortable pressure / burning in the middle of the chest
- radiate up the neck and into the jaw and teeth
- radiate into the shoulder or down one or both arms



Manifestations of Ischemia

angina pectoris

- pain during exertion / at rest, forces to stop arterial spasm
- Medication: nitroglycerin tbl/ spray under the tongue dilation of blood vessels improvement of blood circulation - relief of problems within minutes

acute myocardial infarction

- visceral pain
- restlessness, anxiety and fear of death
- shortness of breath
- sweating, nausea, vomiting, shock
- slow / fast / irregular pulse
- sudden cardiac arrest ventricular fibrillation, death
- mute ischemia
 - dysfunction of heart, no pain (shortness of breath, cyanosis)



Occurrence of AMI

- household (70%)
- employment (10%)
- rest (45%)
- sleep (17%)
- normal activity (30%)
- hard work (8%)

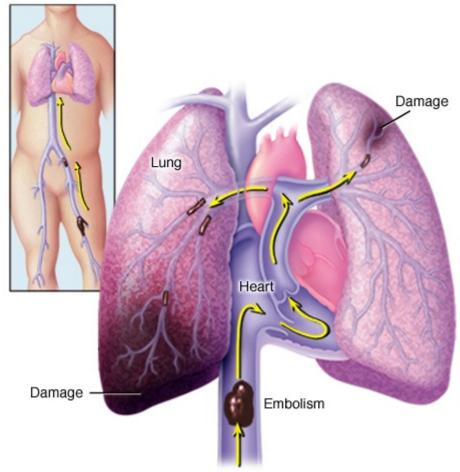


FA

- SSSABC
- make casualty comfortable (calm, no stress, no exercise)
- half sitting, loosen clothes to breathe better
- call EMS
- monitor vital signs (ABCD)
- do not eat / drink / smoke
- (Acylpyrin = Anopyrin = acetylsalicylic acid 100 mg p.os)
- Be ready to start BLS with AED immediately!



Pulmonary embolism



A MANO COUNTATION FOR MEDICAL COLICATION AND RESCAPOL ALL DIGUES SESSIONS

- embolus = a clot obstructing alung artery
- signs and symptoms:
 - shortness of breath
 - chest pain
 - cough
 - (rapid or irregular heartbeat)
 - (dizziness)
 - (sweating, fever)
 - (leg pain or swelling)
 - (cyanosis)



Pulmonary embolism

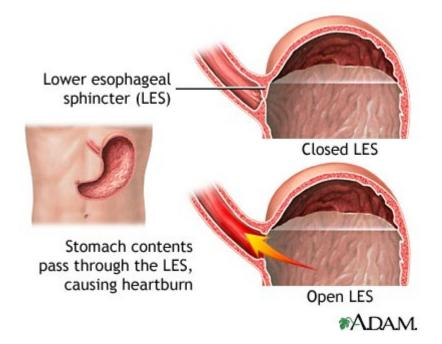
- shock

- _ FA:
 - SSSABC
 - sit and rest
 - EMS



Gastroesophageal Reflux

- the acidic content of the stomach irritates the esophageal wall
- pain
 - forward bend, lying down
 - with an increase in intra-abdominal pressure
 - there may be temporary relief after a meal



 $\frac{\text{https://loyolamedicine.adam.com/content.aspx?productid=}117\&pid=1\&gid=000265}{00265}$



Back pain

- degenerative diseases of the spine
- related to movement, position
- pain radiates along the intercostal nerves
- spasms of paravertebral muscles



https://coloradopaincare.com/condition/thoracic-back-pain/



Pneumonia, pleuritis

- pain
 - lateralized (lungs do not hurt, pleura hurts)
 - exacerbated by coughing, breathing
- high temperature (fast pulse)
- cough
- shortness of breath
- fatigue





Learning outcomes:

- Student is able to list the most frequent reasons of chest pain.
- Student masters the concepts of visceral and parietal pain.
- Student is able to provide first aid to a casualty with chest pain.



Literature:

- https://www.mayoclinic.org/diseases-conditions/heartattack/symptoms-causes/syc-20373106
- https://www.mayoclinic.org/diseases-conditions/pulmonaryembolism/symptoms-causes/syc-20354647
- https://www.mayoclinic.org/diseases-conditions/chest-pain/symptoms-causes/syc-20370838



MUNISIMU MED