12 SHORT-RUN ECONOMIC FLUCTUATIONS





8

Aggregate Demand and Aggregate Supply

Revision

- What characterized the economic activity in UK during the period before financial crisis?
 - Stable growth of 2-3% for more than 18 years (1991-2008)
- How it changes during the crisis?
 - The greatest GDP fall in UK for more than 60 years
- What were the causes of the crisis?
 - Bank deregulation in 1980s
 - Securitization after the fall of interest rates in 2000s
 - Sharp rise in inter-bank interest rates in 2006-2008

Short-Run Economic Fluctuations

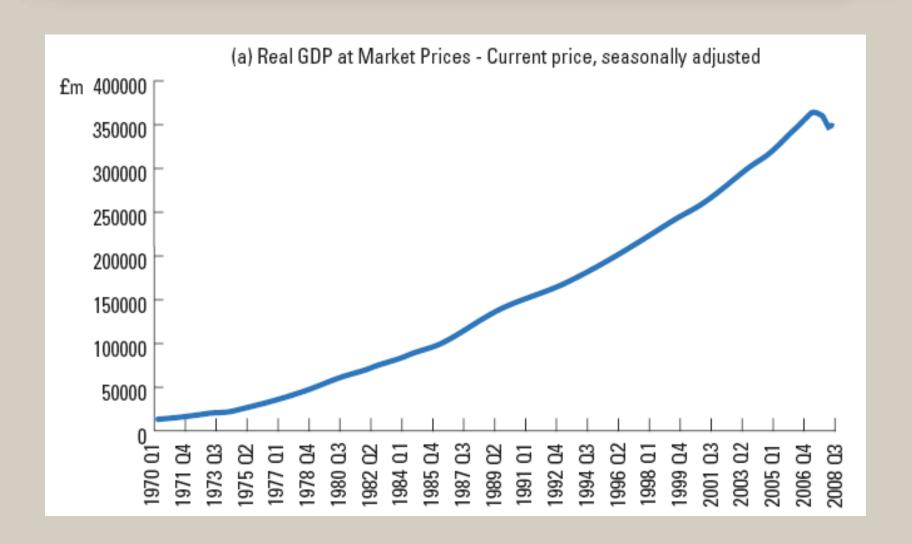
- Economic activity fluctuates from year to year.
 - In most years production of goods and services rises.
 - On average over the past 50 years, production in the UK economy has grown by about 2 per cent per year.
 - In some years normal growth does not occur, causing a recession.
- Key issues concerning short-run fluctuations:
 - What are the main facts that describe fluctuations?
 - How could the short-run fluctuations be explained?

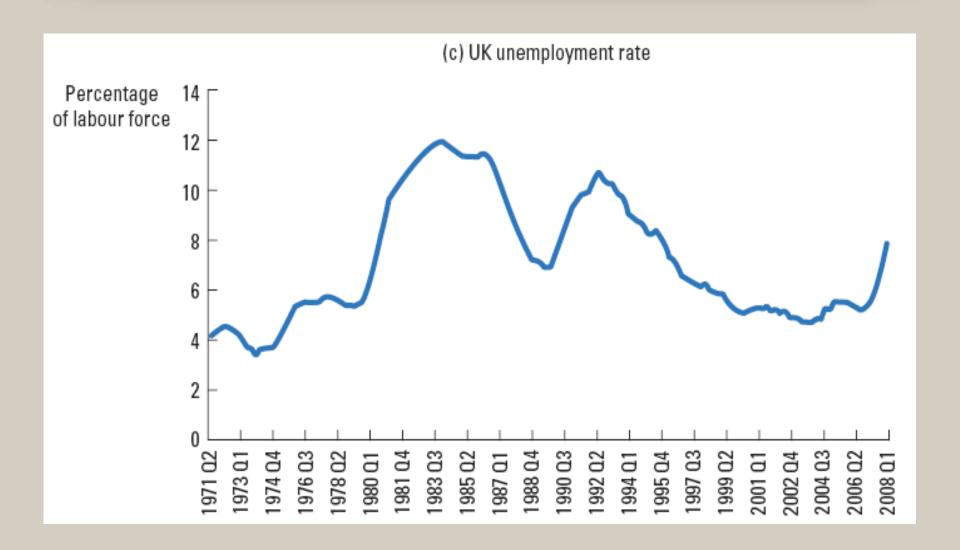
Short-Run Economic Fluctuations

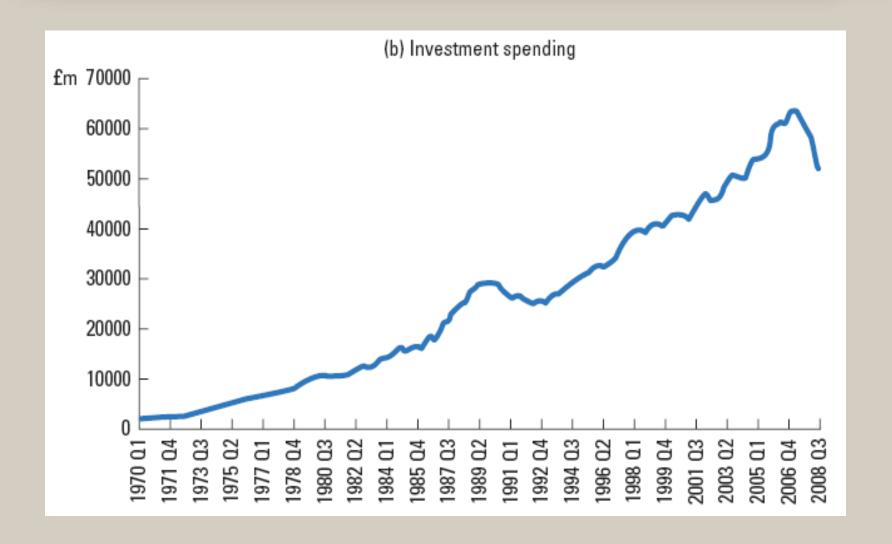
- Economic fluctuations are irregular and unpredictable.
 - Fluctuations in the economy are often called the business cycle.
- A *recession* is a period of declining real incomes and rising unemployment.
- A depression is a severe recession.

THREE KEY FACTS ABOUT ECONOMIC FLUCTUATIONS

- Most macroeconomic variables fluctuate together.
 - Most macroeconomic variables that measure some type of income or production fluctuate closely together.
 - As output falls, unemployment rises.
 - Although many macroeconomic variables fluctuate together, they fluctuate by different amounts.
 - During times of recession, unemployment rises substantially.







EXPLAINING SHORT-RUN ECONOMIC FLUCTUATIONS

- How the Short Run Differs from the Long Run?
 - Most economists believe that classical theory describes the world in the long run but not in the short run.
 - The assumption of monetary neutrality is not appropriate when studying year-to-year changes in the economy.

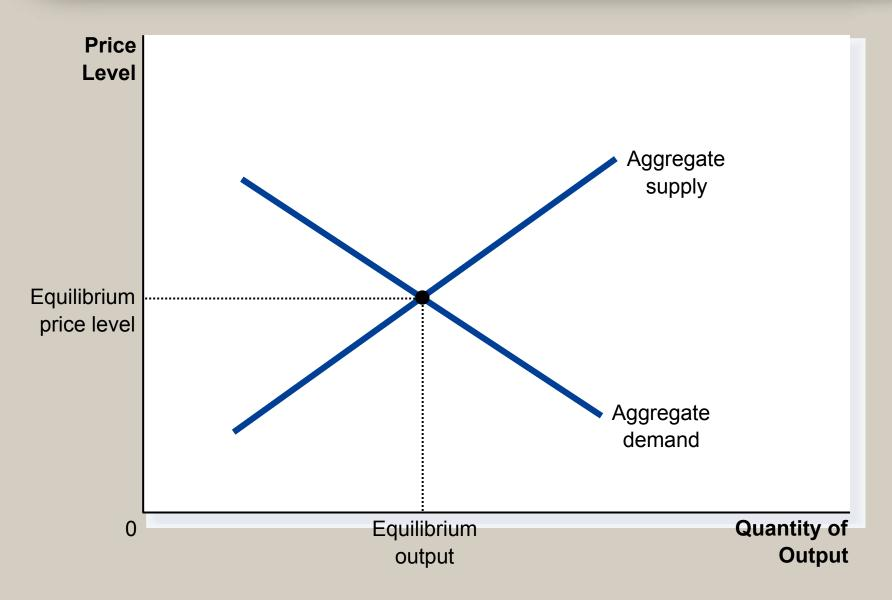
The Basic Model of Economic Fluctuations

- Two variables are used to develop a model to analyze the short-run fluctuations.
 - The economy's output of goods and services measured by real GDP.
 - The overall price level measured by the CPI or the GDP deflator.

The Basic Model of Economic Fluctuations

- The Basic Model of Aggregate Demand and Aggregate Supply
 - Economist use the *model of aggregate demand and aggregate supply* to explain short-run fluctuations in economic activity around its long-run trend.
 - The *aggregate-demand curve* shows the quantity of goods and services that households, firms, and the government want to buy at each price level.
 - The *aggregate-supply curve* shows the quantity of goods and services that firms choose to produce and sell at each price level.

Figure 2 Aggregate Demand and Aggregate Supply

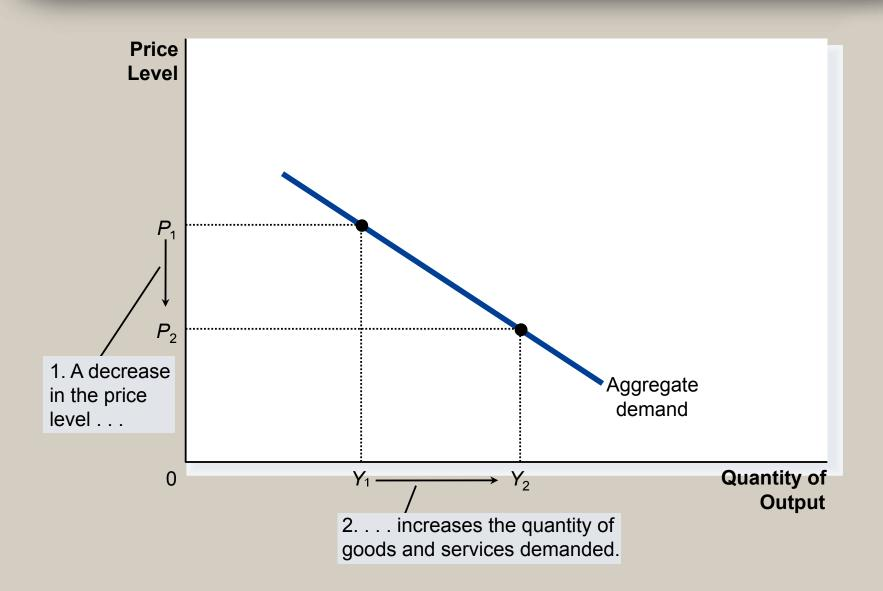


• The four components of GDP (*Y*) contribute to the aggregate demand for goods and services.

$$Y = C + I + G + NX$$

- The Price Level and Consumption: The Wealth Effect
- The Price Level and Investment: The Interest Rate Effect
- The Price Level and Net Exports: The Exchange Rate Effect

Figure 3 The Aggregate Demand Curve



- The Price Level and Consumption: The Wealth Effect
 - A decrease in the price level makes consumers feel more wealthy, which in turn encourages them to spend more.
 - This increase in consumer spending means larger quantities of goods and services demanded.

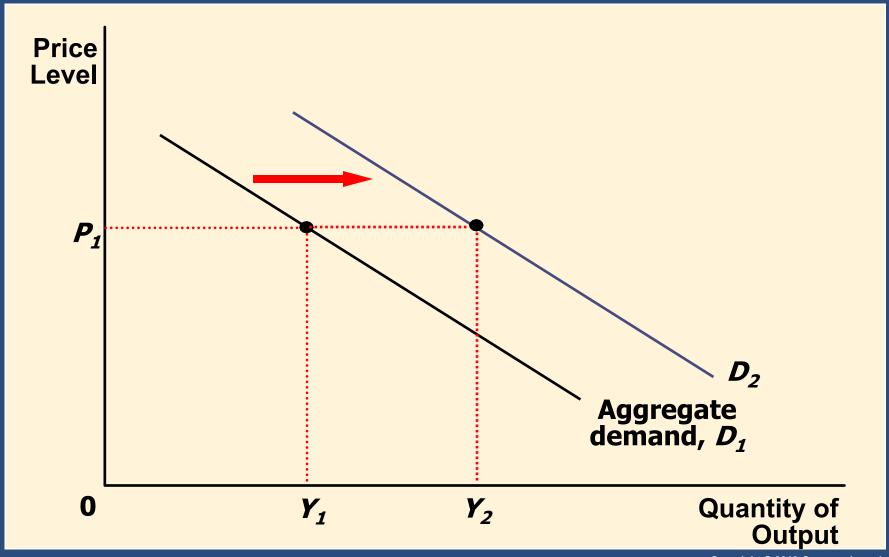
- The Price Level and Investment: The Interest Rate Effect
 - A lower price level reduces the interest rate, which encourages greater spending on investment goods.
 - This increase in investment spending means a larger quantity of goods and services demanded.

- The Price Level and Net Exports: The Exchange Rate Effect
 - When a fall in the Euroland price level causes Euroland interest rates to fall, the real exchange rate depreciates, which stimulates Euroland net exports.
 - The increase in net export spending means a larger quantity of goods and services demanded.

Why the Aggregate Demand Curve Might Shift?

- The downward slope of the aggregate demand curve shows that a fall in the price level raises the overall quantity of goods and services demanded.
- Many other factors, however, affect the quantity of goods and services demanded at any given price level.
- When one of these other factors changes, the aggregate demand curve shifts:
 - Consumption
 - Investment
 - Government Purchases
 - Net Exports

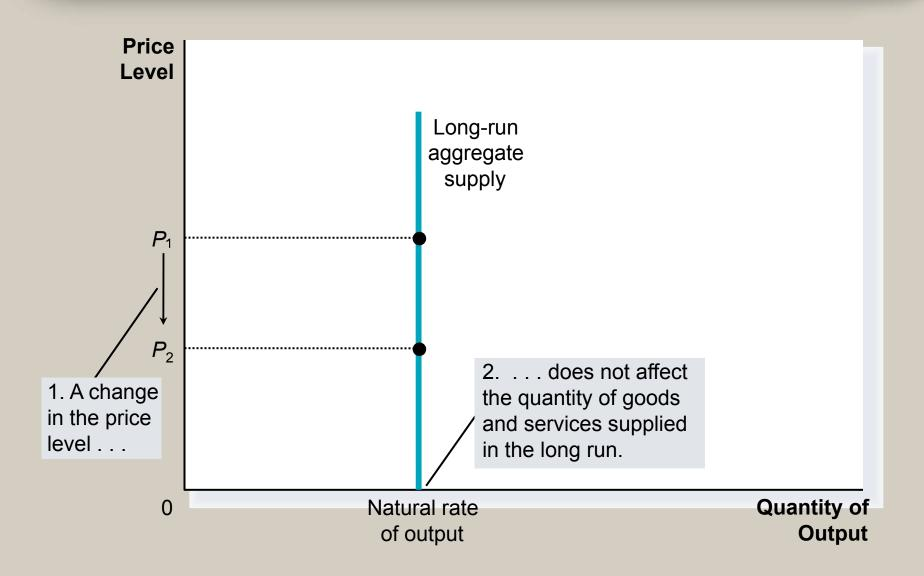
Shifts in the Aggregate Demand Curve



THE AGGREGATE SUPPLY CURVE

- In the long run, an economy's production of goods and services depends on its supplies of labor, capital, and natural resources and on the available technology used to turn these factors of production into goods and services.
- The price level does not affect these variables in the long run.
 - The long-run aggregate supply curve is vertical at the natural rate of output.
 - This level of production is also referred to as potential output or full-employment output.

Figure 4 The Long-Run Aggregate Supply Curve



Why the Long-Run Aggregate Supply Curve Might Shift

- Any change in the economy that alters the natural rate of output shifts the long-run aggregate supply curve.
- The shifts may be categorized according to the various factors in the classical model that affect output:
 - Labor
 - Capital
 - Natural Resources
 - Technological Knowledge


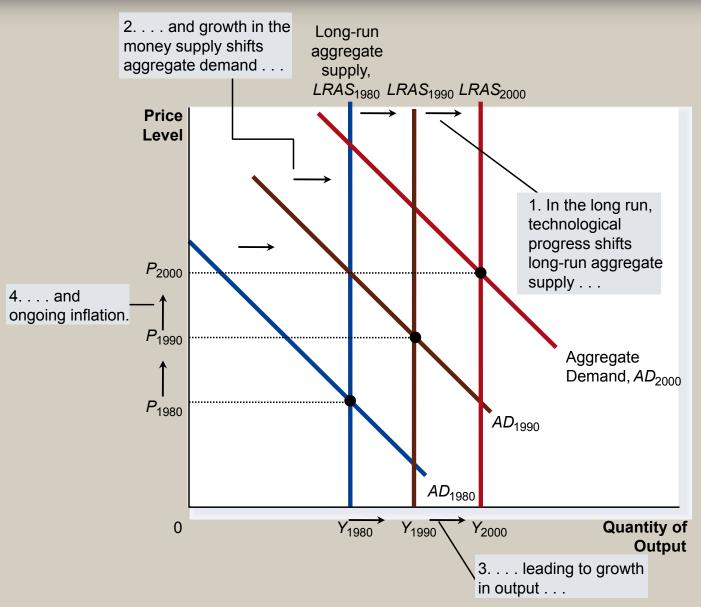


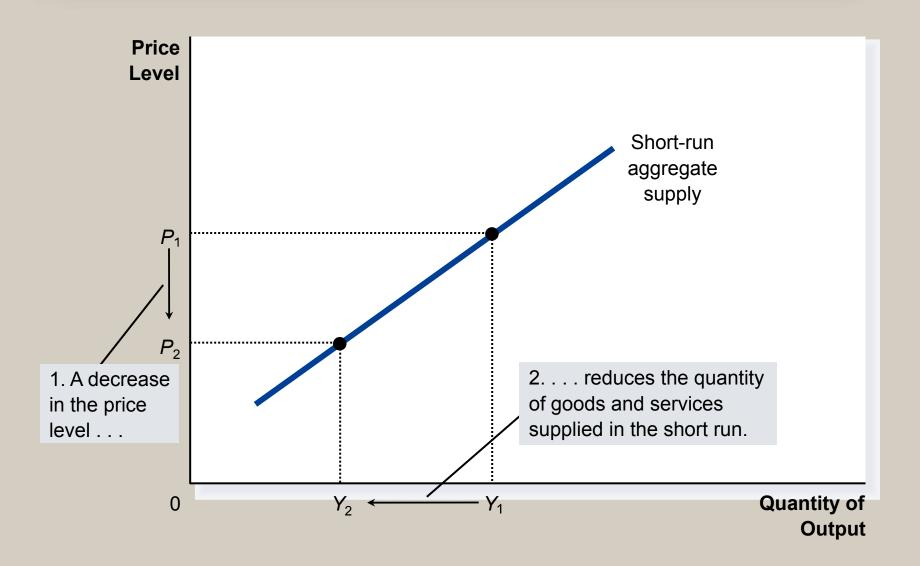
Figure 5 Long-Run Growth and Inflation



Why the Aggregate Supply Curve Slopes Upward in the Short Run

- In the short run, the aggregate supply curve is *upward sloping*.
- In the short run, an increase in the overall level of prices in the economy tends to raise the quantity of goods and services supplied.
- A decrease in the level of prices tends to reduce the quantity of goods and services supplied.
- Short-run fluctuations in output and price level should be viewed as deviations from the continuing long-run trends.

Figure 6 The Short-Run Aggregate Supply Curve



Why the Aggregate Supply Curve Slopes Upward in the Short Run?

- The Misperceptions Theory
 - Changes in the overall price level temporarily mislead suppliers about what is happening in the markets in which they sell their output.
 - A lower price level causes misperceptions about relative prices.
 - These misperceptions induce suppliers to decrease the quantity of goods and services supplied.

Why the Aggregate Supply Curve Slopes Upward in the Short Run?

- The Sticky Wage Theory
 - Nominal wages are slow to adjust, or are "sticky" in the short run:
 - Wages do not adjust immediately to a fall in the price level.
 - A lower price level makes employment and production less profitable.
 - This induces firms to reduce the quantity of goods and services supplied.

Why the Aggregate Supply Curve Slopes Upward in the Short Run?

- The Sticky Price Theory
 - Prices of some goods and services adjust sluggishly in response to changing economic conditions.
 - An unexpected fall in the price level leaves some firms with higher-than-desired prices.
 - This depresses sales, which induces firms to reduce the quantity of goods and services they produce.

Why the Short-Run Aggregate Supply Curve Might Shift?

- Shifts arising from production factors
 - Labor
 - Capital
 - Natural Resources.
 - Technology
 - Expected Price Level
- An increase in the **expected** price level reduces the quantity of goods and services supplied and shifts the short-run aggregate supply curve to the left.
- A decrease in the **expected** price level raises the quantity of goods and services supplied and shifts the short-run aggregate supply curve to the right.

Figure 7 The Long-Run Equilibrium

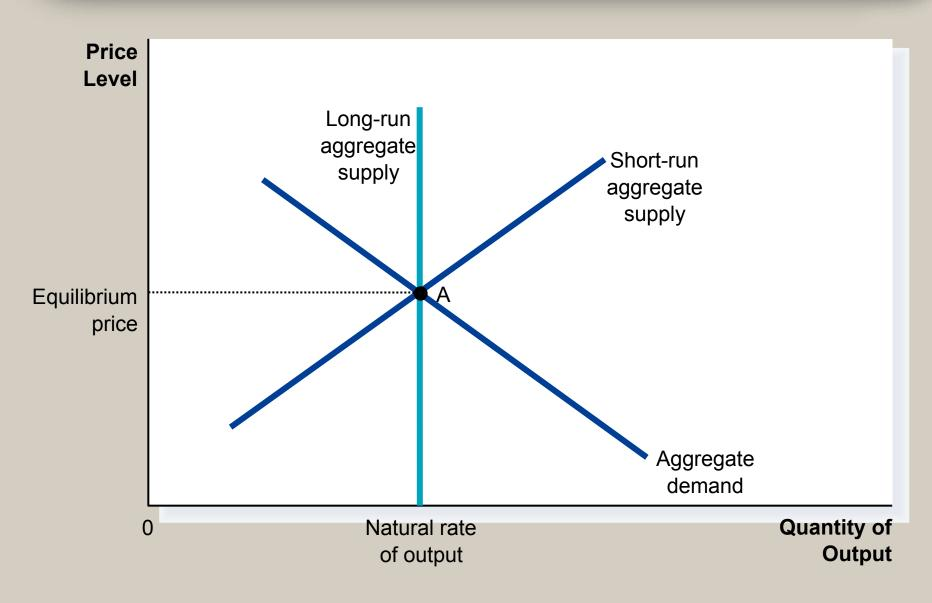
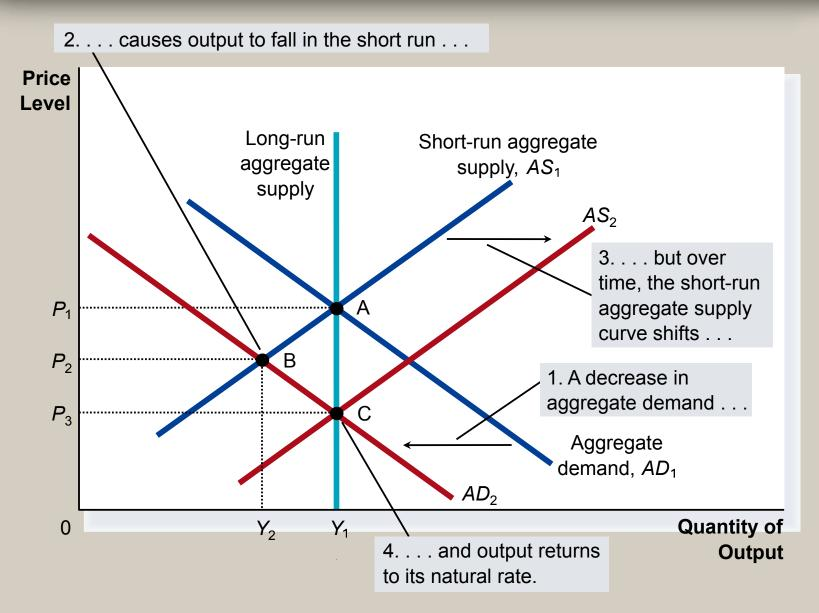


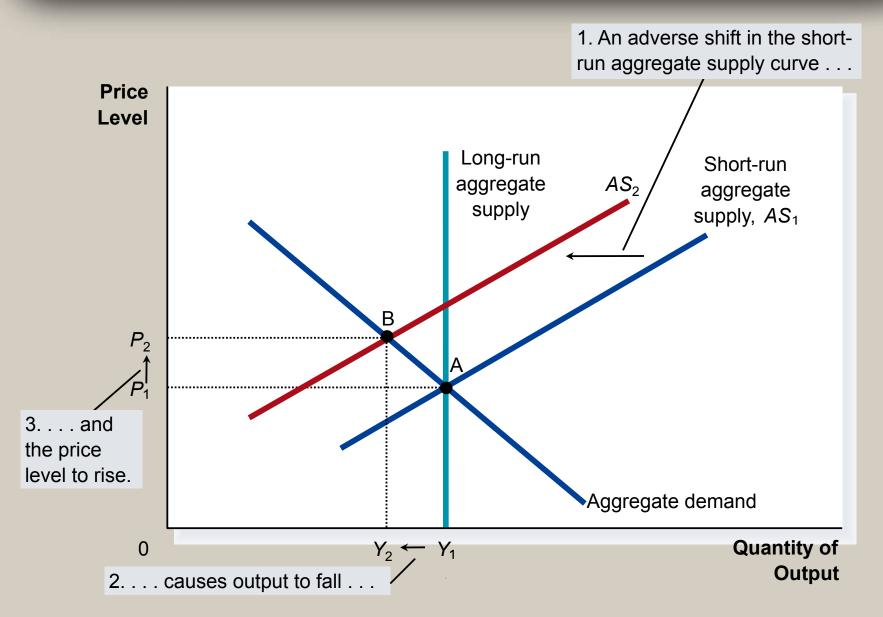
Figure 8 A Contraction in Aggregate Demand



TWO CAUSES OF ECONOMIC FLUCTUATIONS

- Shifts in Aggregate Demand
 - In the short run, shifts in aggregate demand cause fluctuations in the economy's output of goods and services.
 - In the long run, shifts in aggregate demand affect the overall price level but do not affect output.
- An Adverse Shift in Aggregate Supply
 - Aggregate supply shifts the curve to the left when:
 - Output falls below the natural rate of employment.
 - Unemployment rises.
 - The price level rises.

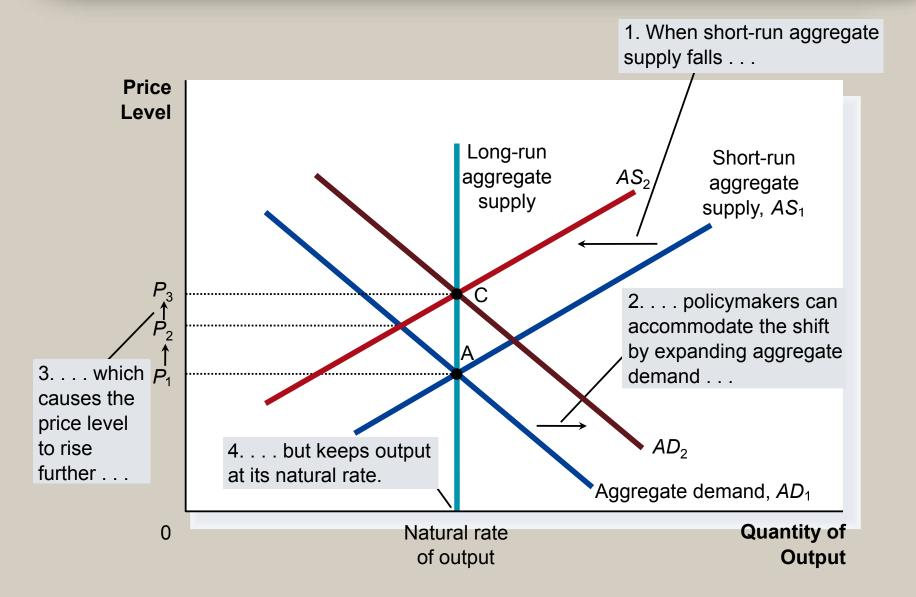
Figure 10 An Adverse Shift in Aggregate Supply



The Effects of a Shift in Aggregate Supply

- Adverse shifts in aggregate supply cause stagflation—a period of recession and inflation.
 - Output falls and prices rise.
 - Policymakers who can influence aggregate demand cannot offset both of these adverse effects simultaneously.
 - Policymakers may respond to a recession in one of the following ways:
 - Do nothing and wait for prices and wages to adjust.
 - Take action to increase aggregate demand by using monetary and fiscal policy.

Figure 11 Accommodating an Adverse Shift in Aggregate Supply



Summary

- All societies experience short-run economic fluctuations around long-run trends.
- These fluctuations are irregular and largely unpredictable.
- When recessions occur, real GDP and other measures of income, spending, and production fall, and unemployment rises.
- Economists analyze short-run economic fluctuations using the aggregate demand and aggregate supply model.
- According to the model of aggregate demand and aggregate supply, the output of goods and services and the overall level of prices adjust to balance aggregate demand and aggregate supply.

Summary

- The aggregate demand curve slopes downward for three reasons: a wealth effect, an interest rate effect, and an exchange rate effect.
- Any event or policy that changes consumption, investment, government purchases, or net exports at a given price level will shift the aggregate demand curve.
- In the long run, the aggregate supply curve is vertical.
- In the short-run, the aggregate supply curve is upward sloping.

Summary

- There are three theories explaining the upward slope of short-run aggregate supply: the misperceptions theory, the sticky wage theory, and the sticky price theory.
- Events that alter the economy's ability to produce output will shift the short-run aggregate supply curve.
- Also, the position of the short-run aggregate supply curve depends on the expected price level.
- One possible cause of economic fluctuations is a shift in aggregate demand.
- A second possible cause of economic fluctuations is a shift in aggregate supply.
- Stagflation is a period of falling output and rising prices.