

CHAPTER 16

Consumption

MACROECONOMICS SIXTH EDITION N. GREGORY MANKIW PowerPoint[®] Slides by Ron Cronovich

© 2008 Worth Publishers, all rights reserved

In this chapter, you will learn...

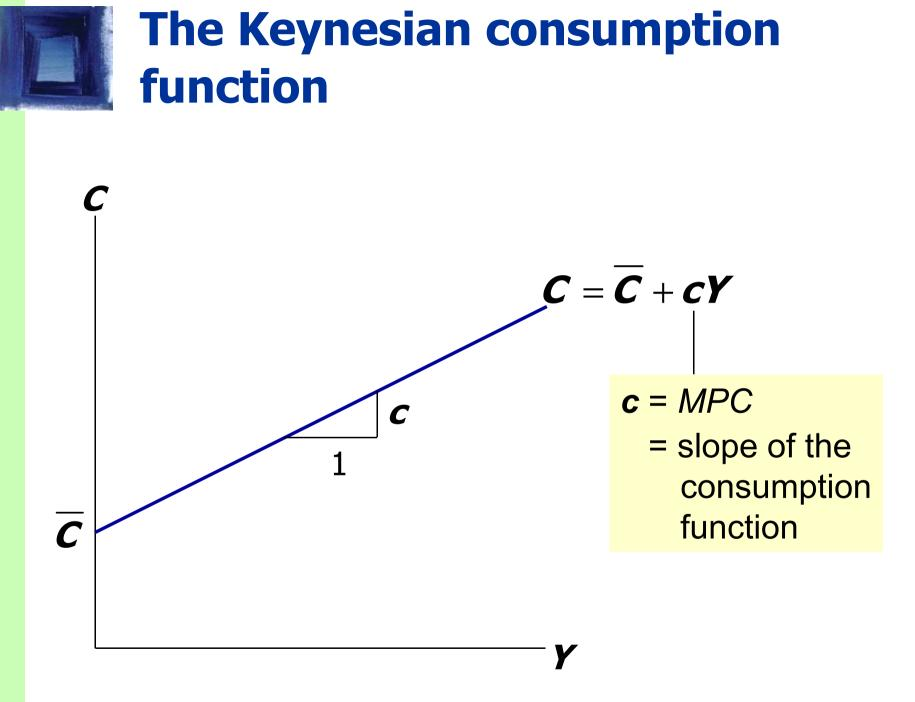
an introduction to the most prominent work on consumption, including:


- John Maynard Keynes: consumption and current income
- Irving Fisher: intertemporal choice
- Franco Modigliani: the life-cycle hypothesis
- Milton Friedman: the permanent income hypothesis
- Robert Hall: the random-walk hypothesis
- David Laibson: the pull of instant gratification



Keynes's conjectures

- **1.** 0 < *MPC* < 1
- 2. Average propensity to consume (APC) falls as income rises.
 (APC = C/Y)
- Income is the main determinant of consumption.

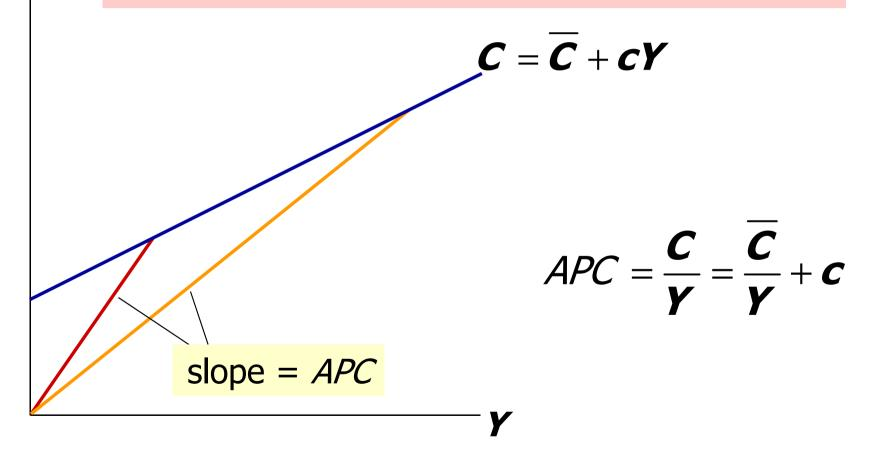




С

The Keynesian consumption function

As income rises, consumers save a bigger fraction of their income, so *APC* falls.



Early empirical successes: Results from early studies

- Households with higher incomes:
 - consume more, $\Rightarrow MPC > 0$
 - save more, $\Rightarrow MPC < 1$
 - save a larger fraction of their income, $\Rightarrow APC \downarrow$ as **Y** ↑
- Very strong correlation between income and consumption:

⇒ income seemed to be the main determinant of consumption



Problems for the Keynesian consumption function

- Based on the Keynesian consumption function, economists predicted that C would grow more slowly than Y over time.
- This prediction did not come true:
 - As incomes grew, APC did not fall, and C grew at the same rate as income.
 - Simon Kuznets showed that C/Y was very stable in long time series data.



С

The Consumption Puzzle

Consumption function from long time series data (constant *APC*)

Consumption function from cross-sectional household data (falling *APC*)



- The basis for much subsequent work on consumption.
- Assumes consumer is forward-looking and chooses consumption for the present and future to maximize lifetime satisfaction.
- Consumer's choices are subject to an intertemporal budget constraint, a measure of the total resources available for present and future consumption.

The basic two-period model

- Period 1: the present
- Period 2: the future
- Notation

$$\mathbf{Y}_1$$
, \mathbf{Y}_2 = income in period 1, 2

$$C_1$$
, C_2 = consumption in period 1, 2

$$\mathbf{S} = \mathbf{Y}_1 - \mathbf{C}_1$$
 = saving in period 1

(S < 0 if the consumer borrows in period 1)



Deriving the intertemporal budget constraint

Period 2 budget constraint:

$$C_{2} = Y_{2} + (1 + r)S$$
$$= Y_{2} + (1 + r)(Y_{1} - C_{1})$$

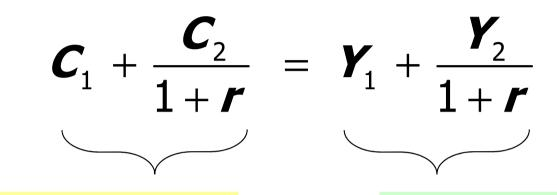
Rearrange terms:

$$(1+r)C_1 + C_2 = Y_2 + (1+r)Y_1$$

Divide through by (1+*r*) to get...




The intertemporal budget constraint

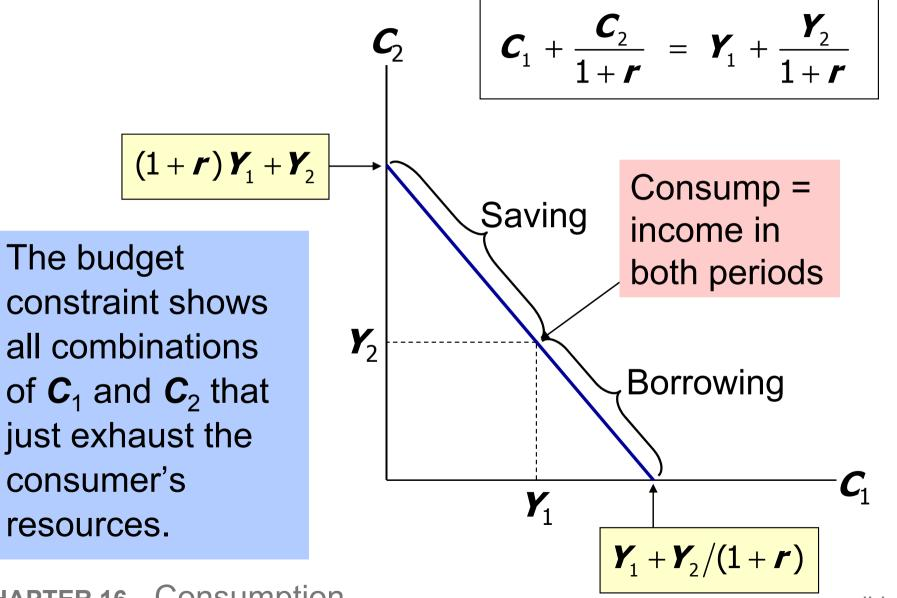


present value of lifetime consumption

present value of lifetime income



The intertemporal budget constraint



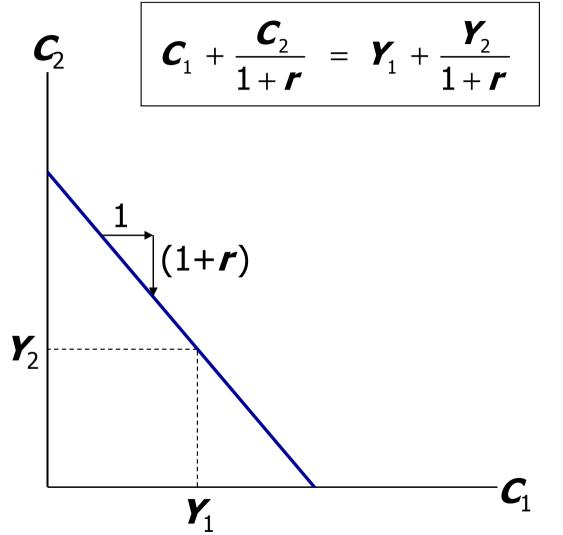
CHAPTER 16 Consumption

slide 12



The intertemporal budget constraint

The slope of the budget line equals -(1+*r*)





Consumer preferences

 C_{2}

An indifference curve shows all combinations of C_1 and C_2 that make the consumer equally happy.

Higher indifference curves represent higher levels of happiness. IC_1 C_1



Consumer preferences

 C_{2}

Marginal rate of substitution (MRS): the amount of C_2 the consumer would be willing to substitute for one unit of C_1 .

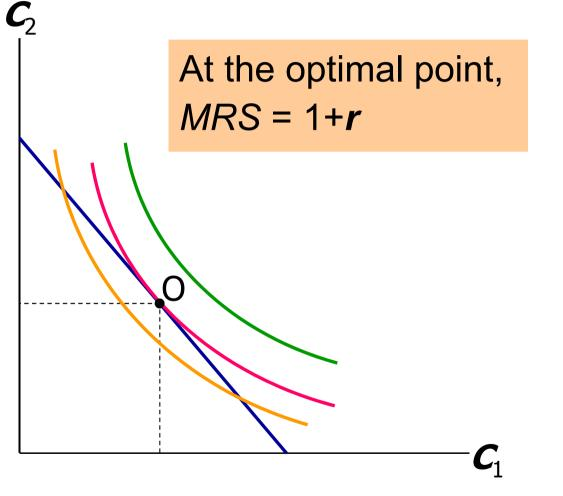
The slope of an indifference curve at any point equals the MRS at that point. MRS IC_1

 C_1



Optimization

The optimal (C_1, C_2) is where the budget line just touches the highest indifference curve.





How C responds to changes in Y

Results: Provided they are both normal goods, C_1 and C_2 both increase, ...regardless of whether the income increase occurs in period 1 or period 2.

An increase in **Y**₁ or **Y**₂ shifts the budget line outward.



Keynes vs. Fisher

Keynes:

Current consumption depends only on current income.

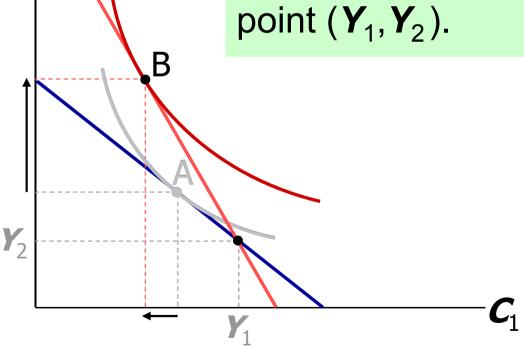
Fisher:

Current consumption depends only on the present value of lifetime income. The timing of income is irrelevant because the consumer can borrow or lend between periods.

How C responds to changes in r

 C_{2}

As depicted here, C_1 falls and C_2 rises. However, it could turn out differently... An increase in rpivots the budget line around the point (Y_1, Y_2).



How C responds to changes in r

- income effect: If consumer is a saver, the rise in *r* makes him better off, which tends to increase consumption in both periods.
- substitution effect: The rise in *r* increases the opportunity cost of current consumption, which tends to reduce *C*₁ and increase *C*₂.

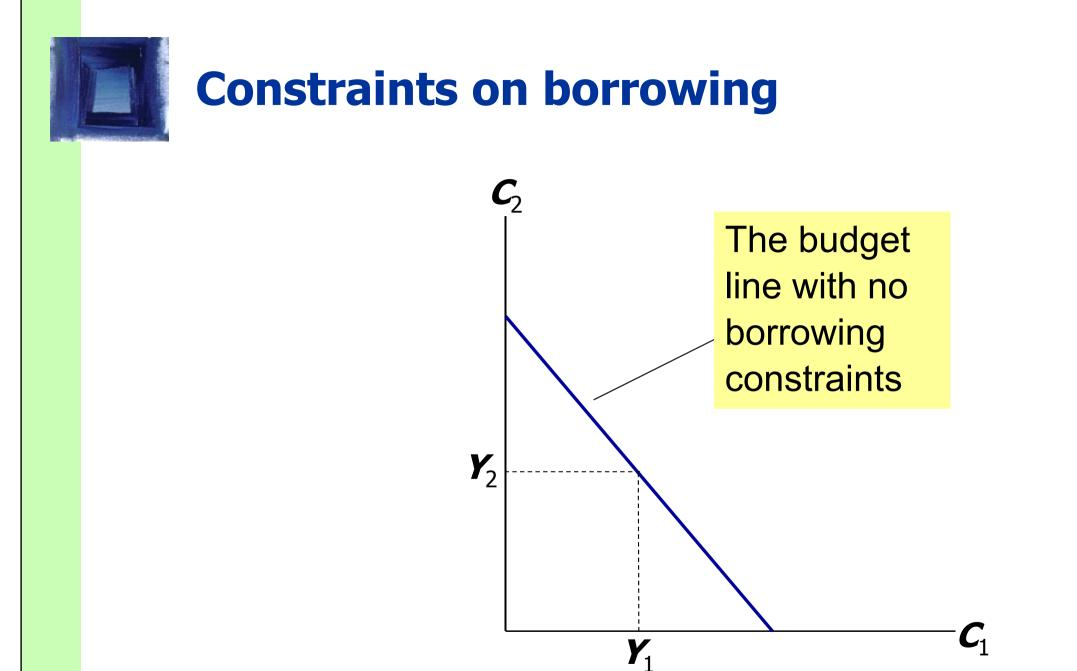
Both effects
$$\Rightarrow \uparrow \mathbf{C}_2$$
.

Whether C_1 rises or falls depends on the relative size of the income & substitution effects.

Constraints on borrowing

- In Fisher's theory, the timing of income is irrelevant: Consumer can borrow and lend across periods.
- Example: If consumer learns that her future income will increase, she can spread the extra consumption over both periods by borrowing in the current period.
- However, if consumer faces borrowing constraints (aka "liquidity constraints"), then she may not be able to increase current consumption

...and her consumption may behave as in the Keynesian theory even though she is rational & forward-looking.

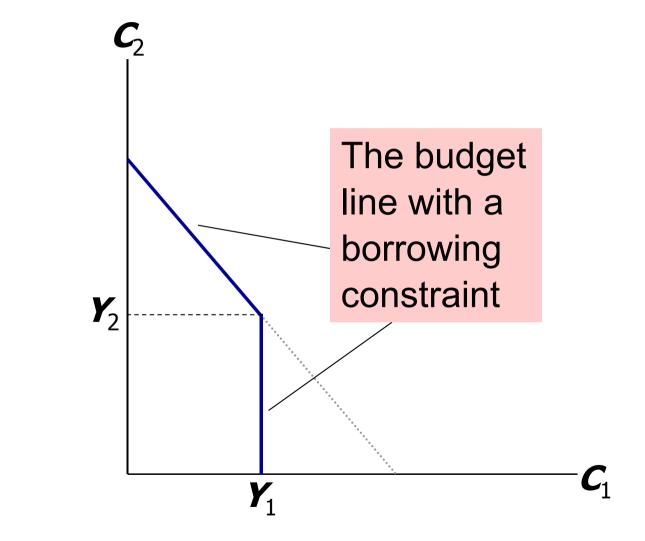




Constraints on borrowing

The borrowing constraint takes the form:

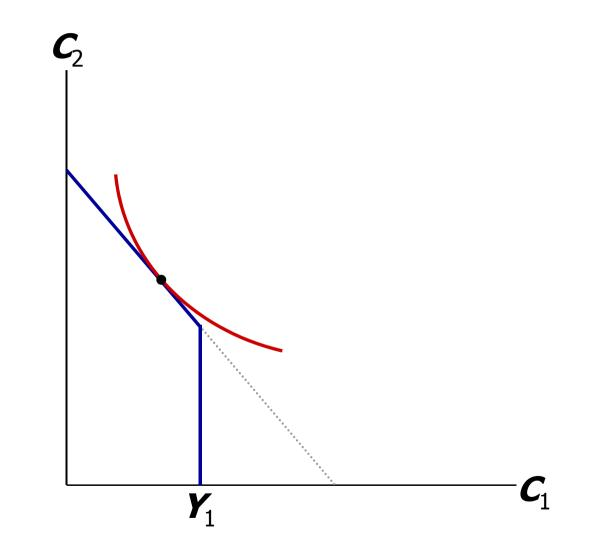
 $\mathbf{C}_1 \leq \mathbf{Y}_1$





Consumer optimization when the borrowing constraint is not binding

The borrowing constraint is not binding if the consumer's optimal C_1 is less than Y_1 .

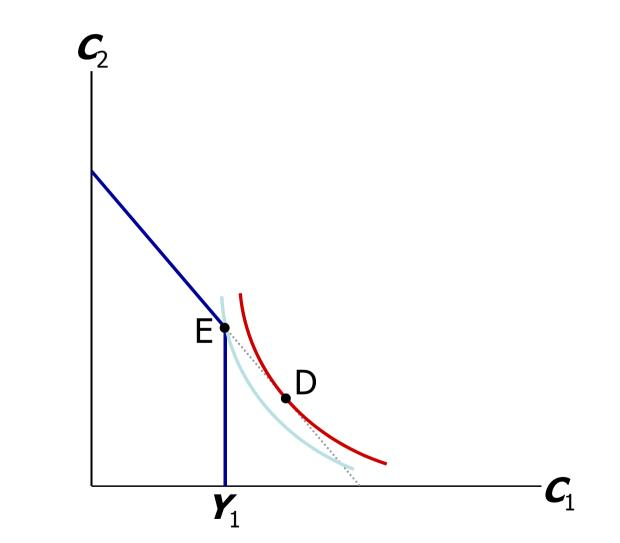




Consumer optimization when the borrowing constraint is binding

The optimal choice is at point **D**.

But since the consumer cannot borrow, the best he can do is point **E**.





The Life-Cycle Hypothesis

- due to Franco Modigliani (1950s)
- Fisher's model says that consumption depends on lifetime income, and people try to achieve smooth consumption.
- The LCH says that income varies systematically over the phases of the consumer's "life cycle," and saving allows the consumer to achieve smooth consumption.



The Life-Cycle Hypothesis

- The basic model:
 - W = initial wealth
 - Y = annual income until retirement
 (assumed constant)
 - **R** = number of years until retirement
 - **T** = lifetime in years
- Assumptions:
 - zero real interest rate (for simplicity)
 - consumption-smoothing is optimal



The Life-Cycle Hypothesis

- Lifetime resources = W + RY
- To achieve smooth consumption, consumer divides her resources equally over time:

C = (**W** + **RY**)/**T**, or

$$\mathbf{C} = \alpha \mathbf{W} + \beta \mathbf{Y}$$

where

- $\alpha = (1/T)$ is the marginal propensity to consume out of wealth
- $\beta = (R/T)$ is the marginal propensity to consume out of income

Implications of the Life-Cycle Hypothesis

The LCH can solve the consumption puzzle:

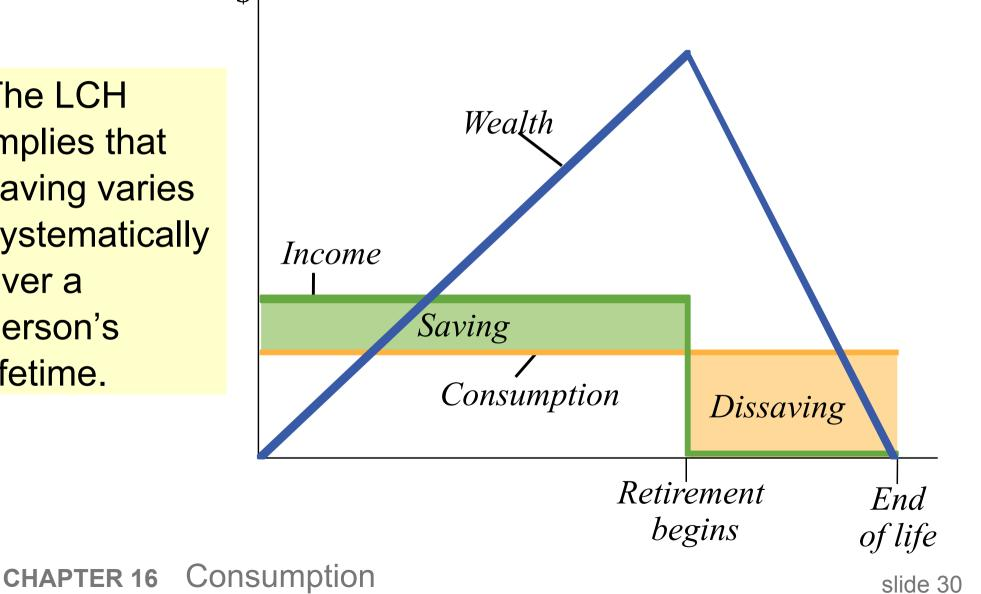
• The life-cycle consumption function implies $APC = C/Y = \alpha(W/Y) + \beta$

- Across households, income varies more than wealth, so high-income households should have a lower APC than low-income households.
- Over time, aggregate wealth and income grow together, causing APC to remain stable.



Implications of the Life-Cycle Hypothesis

The LCH implies that saving varies systematically over a person's lifetime.



The Permanent Income Hypothesis

due to Milton Friedman (1957)

$$\bullet Y = Y^P + Y^T$$

where

- **Y** = current income
- **Y^P = permanent income**

average income, which people expect to persist into the future

Y^T = transitory income temporary deviations from average income

The Permanent Income Hypothesis

- Consumers use saving & borrowing to smooth consumption in response to transitory changes in income.
- The PIH consumption function:

$$\mathbf{C} = \alpha \mathbf{Y}^{\mathbf{P}}$$

where α is the fraction of permanent income that people consume per year.

The Permanent Income Hypothesis

The PIH can solve the consumption puzzle:

- The PIH implies
 APC = C/Y = αYP/Y
- If high-income households have higher transitory income than low-income households, APC is lower in high-income households.
- Over the long run, income variation is due mainly (if not solely) to variation in permanent income, which implies a stable APC.



PIH vs. LCH

- Both: people try to smooth their consumption in the face of changing current income.
- LCH: current income changes systematically as people move through their life cycle.
- PIH: current income is subject to random, transitory fluctuations.
- Both can explain the consumption puzzle.


The Random-Walk Hypothesis

- due to Robert Hall (1978)
- based on Fisher's model & PIH, in which forward-looking consumers base consumption on expected future income
- Hall adds the assumption of rational expectations,

that people use all available information to forecast future variables like income.

The Random-Walk Hypothesis

- If PIH is correct and consumers have rational expectations, then consumption should follow a random walk: changes in consumption should be unpredictable.
 - A change in income or wealth that was anticipated has already been factored into expected permanent income, so it will not change consumption.
 - Only unanticipated changes in income or wealth that alter expected permanent income will change consumption.



Implication of the R-W Hypothesis

If consumers obey the PIH and have rational expectations, then policy changes will affect consumption *only if they are unanticipated.*



- Theories from Fisher to Hall assume that consumers are rational and act to maximize lifetime utility.
- Recent studies by David Laibson and others consider the psychology of consumers.



- Consumers consider themselves to be imperfect decision-makers.
 - In one survey, 76% said they were not saving enough for retirement.
- Laibson: The "pull of instant gratification" explains why people don't save as much as a perfectly rational lifetime utility maximizer would save.



Two questions and time inconsistency

- Would you prefer (A) a candy today, or (B) two candies tomorrow?
- 2. Would you prefer (A) a candy in 100 days, or(B) two candies in 101 days?
- In studies, most people answered (A) to 1 and (B) to 2.
- A person confronted with question 2 may choose (B).

But in 100 days, when confronted with question 1, the pull of instant gratification may induce her to change her answer to (A).



- Keynes: consumption depends primarily on current income.
- Recent work: consumption also depends on
 - expected future income
 - wealth
 - interest rates
- Economists disagree over the relative importance of these factors, borrowing constraints, and psychological factors.

- 1. Keynesian consumption theory
 - Keynes' conjectures
 - MPC is between 0 and 1
 - APC falls as income rises
 - current income is the main determinant of current consumption
 - Empirical studies
 - in household data & short time series: confirmation of Keynes' conjectures
 - in long-time series data:
 APC does not fall as income rises

- 2. Fisher's theory of intertemporal choice
 - Consumer chooses current & future consumption to maximize lifetime satisfaction of subject to an intertemporal budget constraint.
 - Current consumption depends on lifetime income, not current income, provided consumer can borrow & save.

- 3. Modigliani's life-cycle hypothesis
 - Income varies systematically over a lifetime.
 - Consumers use saving & borrowing to smooth consumption.
 - Consumption depends on income & wealth.

- 4. Friedman's permanent-income hypothesis
 - Consumption depends mainly on permanent income.
 - Consumers use saving & borrowing to smooth consumption in the face of transitory fluctuations in income.

- 5. Hall's random-walk hypothesis
 - Combines PIH with rational expectations.
 - Main result: changes in consumption are unpredictable, occur only in response to unanticipated changes in expected permanent income.

6. Laibson and the pull of instant gratification

- Uses psychology to understand consumer behavior.
- The desire for instant gratification causes people to save less than they rationally know they should.