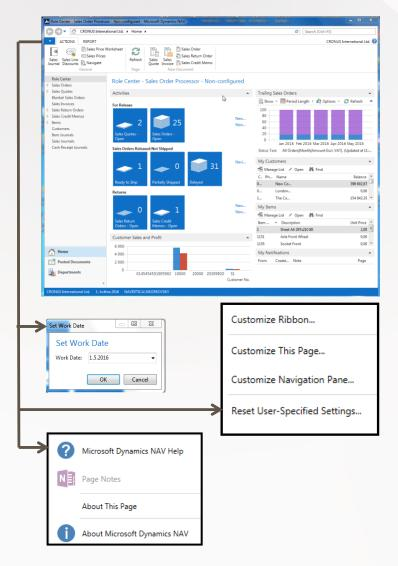
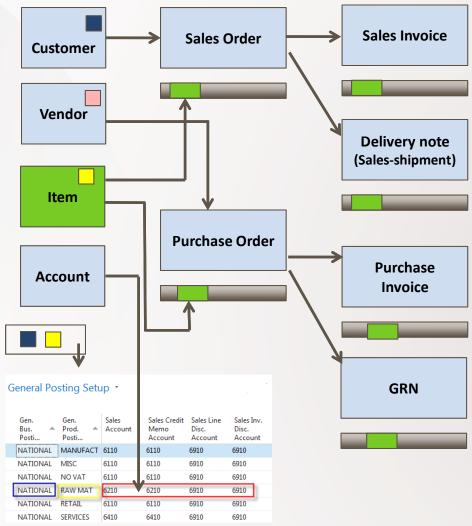
Chosen set of Add-Ons basics



J.Skorkovský 18.8.2014 Brno

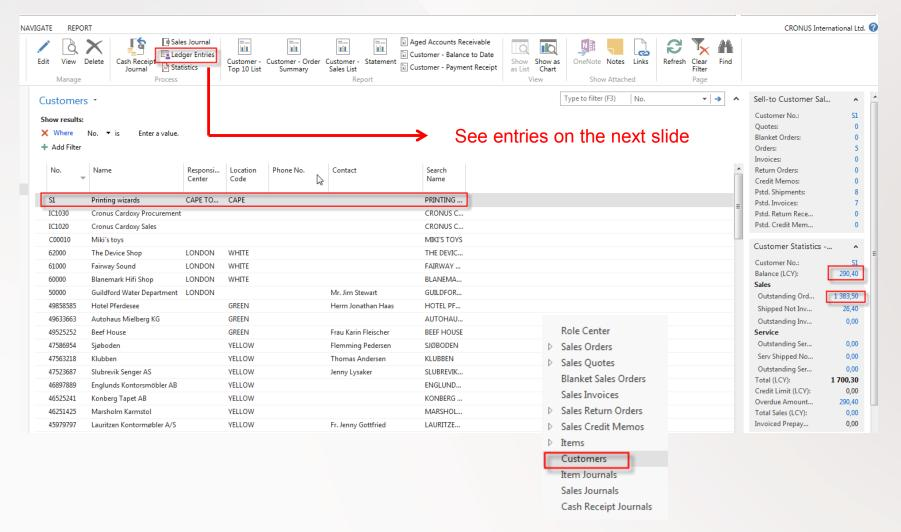






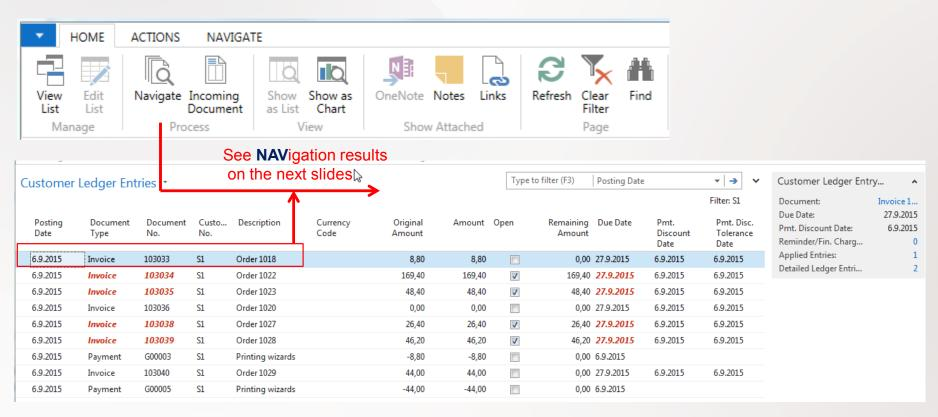


Entries – result of posting I.



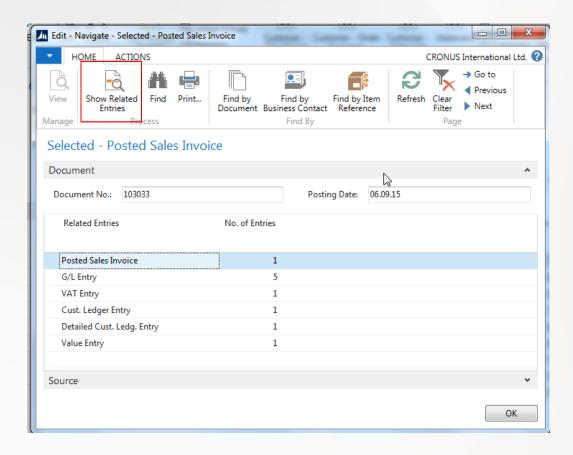


Entries – result of posting (Ctrl-F7) II.



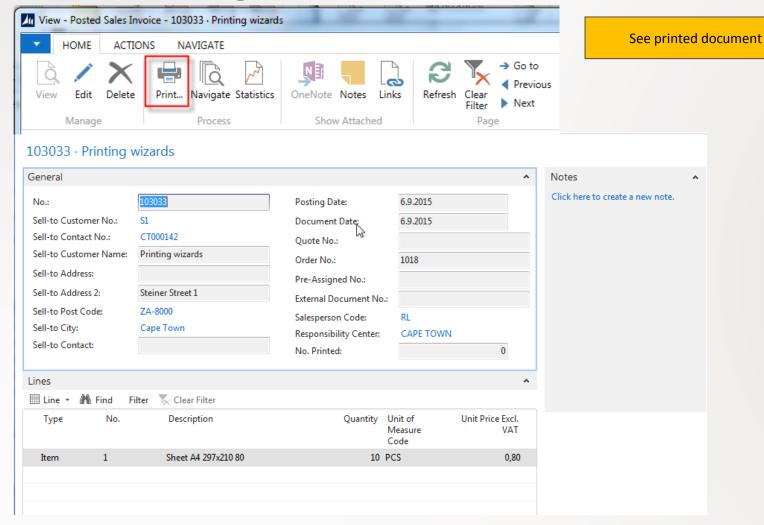


Result of Navigation I.

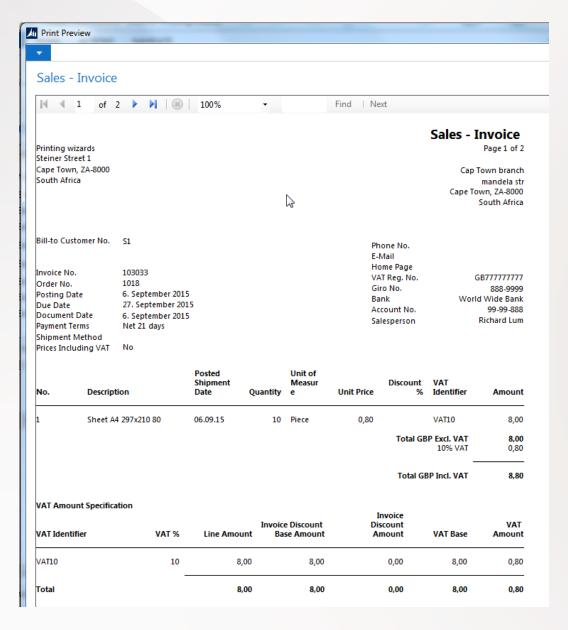




Result of Navigation – Sales invoice

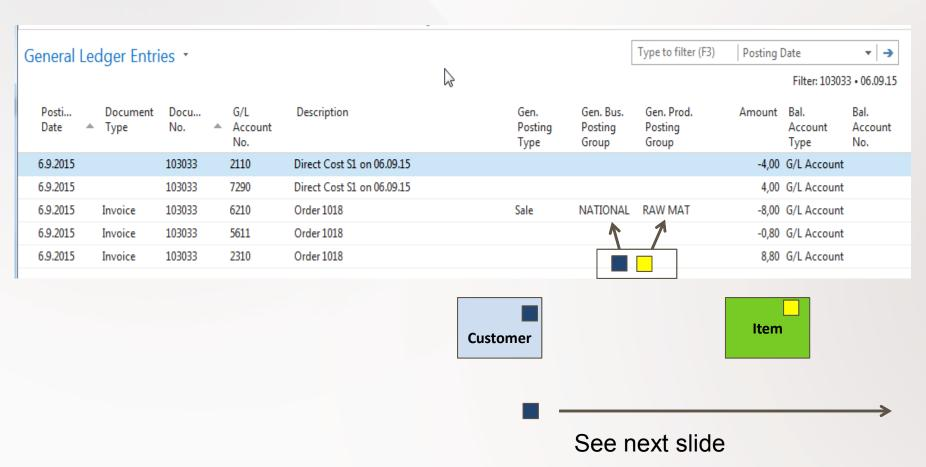






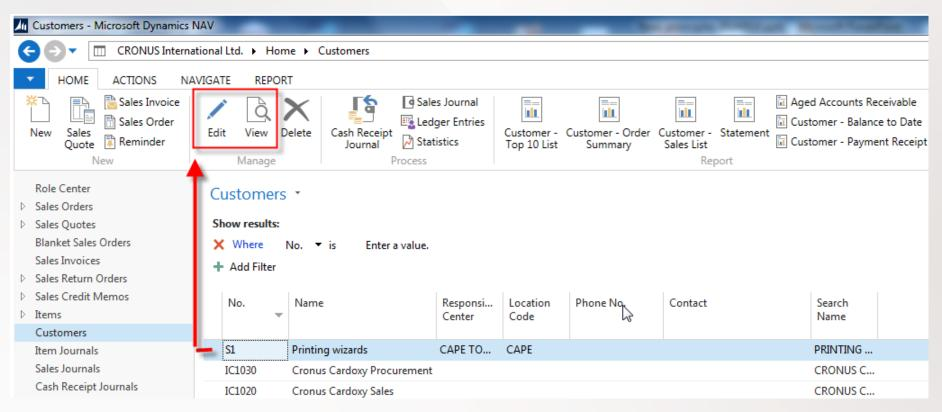


Result of Navigation – G/L





General Business Posting Group I. (will be explained more in detail during next sessions)

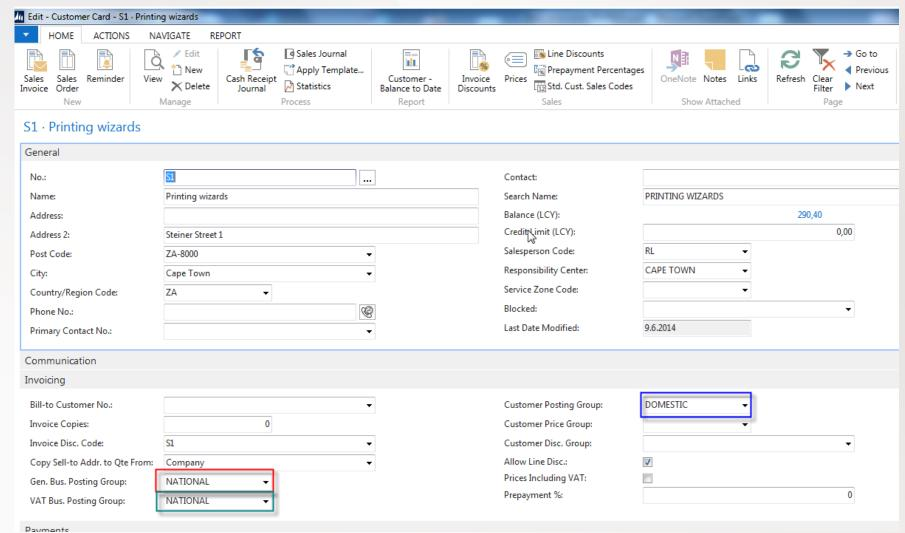


Specifies to which general business posting group this particular customer belongs. When you post transactions that involve this customer, this code is used in combination with a general product posting group code in the **General Posting Setup** window. The general posting setup specifies the accounts (for sales, discount amounts, and so on) that the customer's transactions are posted to.



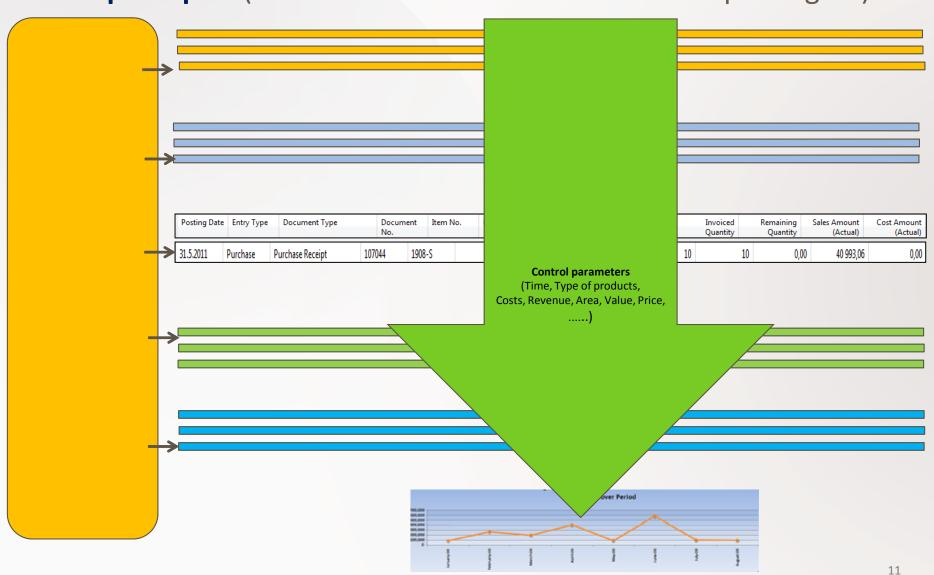
General Business Posting Group II. (will be explained more in detail during next

sessions)





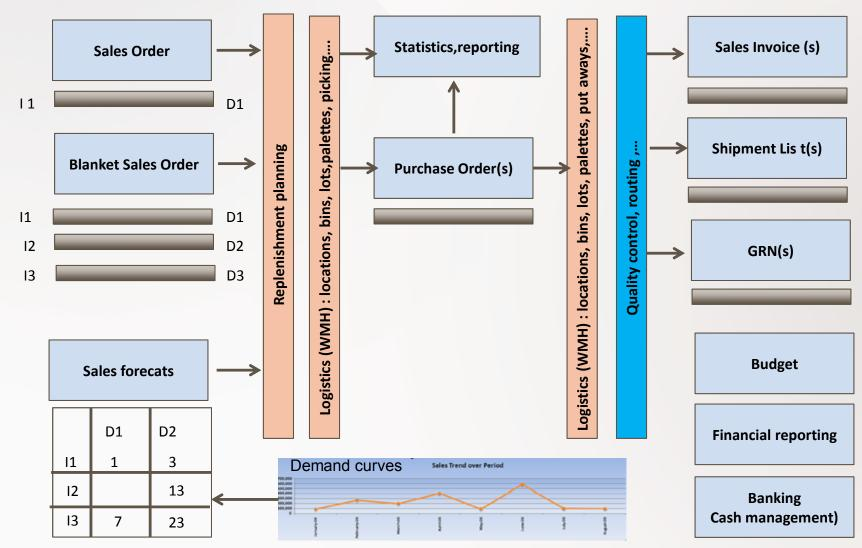
Main principles (source tables and their entries after posting-F7)





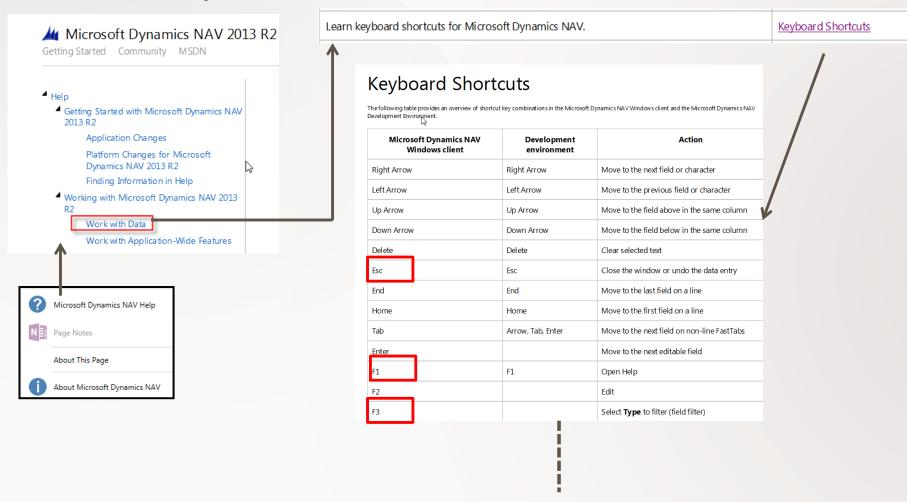
Financial management

I=item; D=date





Standard Keybord Shortcuts for 2016 –I.



See next slides to see the rest ...mind you, that you will use regularly only few of them !!! They are marked by red colour



Standard Keybord Shortcuts for 2013 R2 –II.

F4	F6	Drop-down or look up to select
F5		Refresh the active window
F6		Go to the next frame
F7		Display statistics
F8 &		Copy the field above
F9		Post
F10, Alt	F10, Alt	Select the menu bar and display access keys
F12		Select the navigation pane
Shift+F1		View error message
Shift+F3		Select Show Results (FlowFilter)
Shift+F4	F6	Open a lookup window (from an ellipsis button)
Shift+F6		Go to the previous frame
Shift+F7		Open the related card
Shift+F8	F6	Drop-down or look up to view
Shift+F9		Post and print
Shift+F10		Display a shortcut menu
Shift+F11		Apply entries, get source documents, or get warehouse documents
Shift+F12		Open the Role Center from the navigation pane
Shift+Tab	Arrow, Shift+Tab	Move to the previous field
Ctrl+F1		Collapse or expand the ribbon

Ctrl+F2		Create a new document
Ctrl+F3		Select Search pages
Ctrl+F4		Look up to the related list
Ctrl+F7		View entries
Ctrl+F9		Release document
Ctrl+F10		Select the ribbon and display key tips
Ctrl+F11		Reconcile or split lines
Ctrl+F12		Select the address bar
Ctrl+C	Ctrl+C	Сору
Ctrl+G		Go to
Ctrl+E		Export to Microsoft Office Excel
Ctrl+L		Show links
Ctrl+N		Create a new record
Ctrl+O	Ctrl+O or F12	Open the company
CtrI+P		Print
Ctrl+T		Select sorting
Ctrl+V	Ctrl+V	Paste
Ctrl+W		Export to Microsoft Office Word



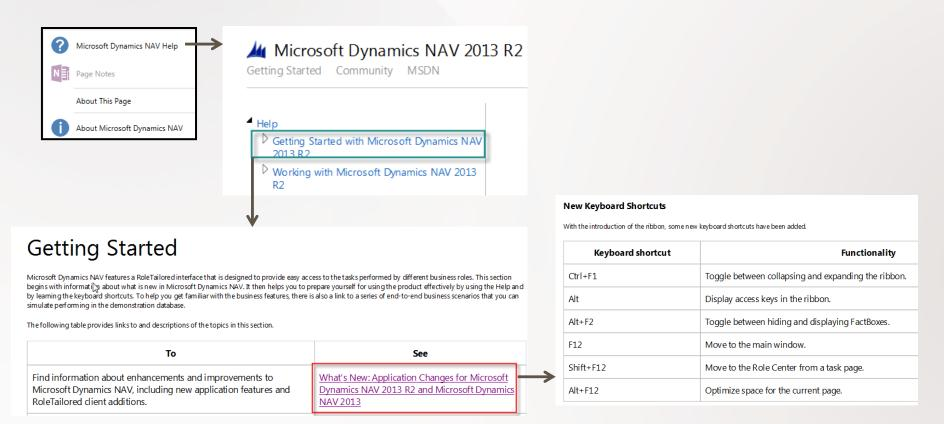
Standard Keybord Shortcuts for MS Dynamics NAV 2016 –III.

Ctrl+X	Ctrl+X	Cut
Ctrl+Z	Ctrl+Z	Undo
Ctrl+Page Down		Display next document or card in a list
Ctrl+Page Up		Display previous document or card in a list
Ctrl+Up Arrow □		Move up while the selected line stays selected
Ctrl+Down Arrow		Move down while the selected line stays selected
Ctrl+Left Arrow		Move to the first field on a line
Ctrl+Right Arrow		Move to the last field on a line
Ctrl+Alt+F1		Open the About this Page/Report window (Zoom)
Ctrl+Delete		Delete the selected line
Ctrl+Home	Ctrl+Home	Move to the first line in a list
Ctrl+End	Ctrl+End	Move to the last line in a list
Ctrl+Enter	Esc	Save and close window (equivalent to choosing the OK button)
Ctrl+Insert	F3	Insert new line
Ctrl+Shift+F3		Select Limit totals to (table filter)
Ctrl+Shift+A		Clear all filters
Ctrl+Shift+C		Copy Rows
Ctrl+Shift+D		Show dimensions
Ctrl+Shift+E		Edit list

Ctrl+Shift+R		Viewlist
Ctrl+Shift+Q		Collapse/expand a line in a hierarchy
Ctrl+Shift+V		Pasterows
Ctrl+Shift+W ▷		Open a list place in a separate window
Ctrl+Shift+Enter		Save and close the window and open a new window
Alt		Display access keys in the ribbon
Alt+F2		Toggle to display/hide FactBoxes
Alt+F3		Filter to the value in the field
Alt+F4	Alt+F4	Close window or close program
Alt+F6		Collapse or expand the active frame
Alt+F12		Optimize space for the current page
Alt+Left Arrow		Go to the previous window in the navigation history
Alt+Right Arrow		Go to the next window in the navigation history
Alt+Enter		Move to the field below without opening the drop- down menu
Alt+Tab		Toggle between open windows



Standard Keybord Shortcuts for MS Dynamics NAV 2016



You have to list down to get there



THANKS FOR YOUR ATTENTION AND TIME