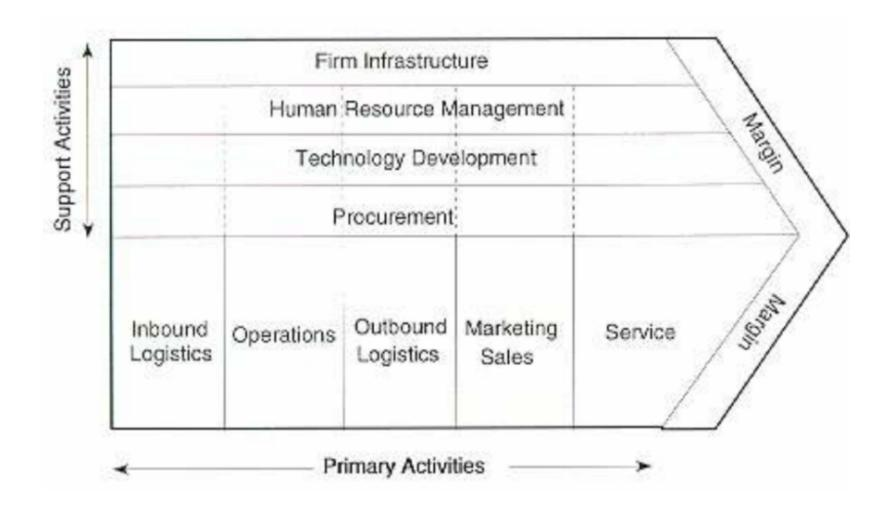
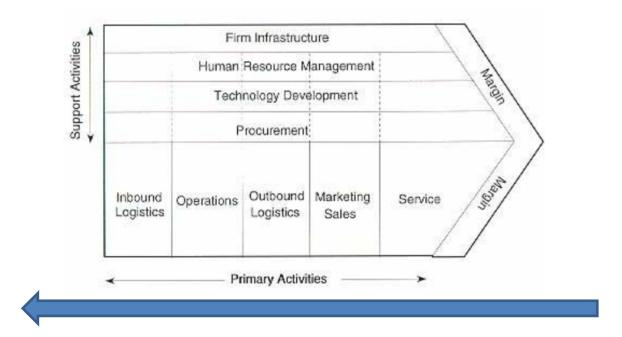
#### **Primary activities**



## Inbound logistics

- part of business operations for manufacturing firm involving the processes of recieving , storing and distributing raw materials for use in production.
- modern approach defines the inbound marketing
- cover anything that company orders from suppliers: tools, raw materials and office equipment
- Use the similar marketing methods: research of suppliers, choice of the convenient supplier, regime and terms of delivery and payment of supplies, and so on.

#### Material flow



Information flow

# Inbound marketing mix

- Informational and communication mix
- Mix of products and services
- Pricing and contractory mix
- Logistic mix

#### Informational and communication mix

- Gaining the information from the potential suppliers and communication with the participants on the market (in the area of purchased goods and services, suppliers, prices, terms of delivery and payment and so on.
- Gained information need to be actual and sufficiently detailed.
- Sources of these information are the firm documents such as: accounting, statistics, (operative evidence of individual purchase of the technical department and manufacturing department.)

The ground of communication mix is in perfect information about suppliers such as:

- Research of suppliers
- Choice of supplier
- Communication during the process of ordering and contractation
- Communication during the delivery of goods
- Communication after the delivery
- Evaluation of the supplier and decision concerning the following customer supply relationship.

#### Product mix and mix of services

- Product mix is based on the decision in these area:
- Qualitative parameters of each individual product and its substitutes.
- Wide and deep of purchased product line and assortment

The choice of material depends on the specifics and norms demanded by the end users and consumers. (national and international norms).

Purchase alternatives: own production, cooperation, leasing

#### Princing and contractory mix

- We find the optimal terms for our company , based on the real and actual information concerning the suppliers
- Suppliers compete each other in the area of products, quality, terms of delivery terms of payment.
- We assume also the discounts and rebate and eventually surcharge (for extra services)
- Contractory mix includes the decision concerning the way of ordering deliveries. It can be ordering by samples (e.g. fair trade , exhibition) or standard ordering ( e.g. repeated order, long-term cooperation within suppliers )
- The economic and administration burden is based on the form of purchase order.

#### Logistic a delivery mix

- Is conected with the decision about purchase realization and its final delivery to the company.
- Decision include these :
  - The distribution channel
  - Bulk of delivery , period of ordering, the solution for the unpredictable problems
  - Logistic transport in the company : transport , way of manipulation, size of the package, storing, handling and so on.
  - Technology and organization of logistic processes

#### Activities of procurement management

- The goal of PM :
  - Right quality
  - Right amount
  - Right time
  - Right vendors
  - Right cost
  - Right terms

# **Right quality**

- Value analysis process for assesing the performance of a product or service relative to its cost. Performance includes any quality characteristic that is important to the buyer.
- Helpful when comparing products

## Right quantity

- Need for sales forecasting or demand forecasting ( sugar, butter before Xmas)
- Rely on inventory data information on the number of such items the business already has in stock
- Purchase quantity may be influenced by vendors (wholesalers sell in very large batches)

# Timing purchases

- Using the sales and inventory data
- Periodic reordering items that are used or sold at a relatively constant rate
- Nonperiodic reordering for items used at irregular time intervals
- Lead time- period between starting an activity and realizing its result
- Depends also on seasonal factors, cash flow and tax consequences

# Choosing the right vendors

- Depends on numerous factors such as:
- Price
- Quality
- Lead time
- Location
- Delivery and shipping options
- Reliability
- Customer service
- You can choose to work with a large number of vendors or develop close working relationship with a small number of vendors.

# Getting the right price

- In the case of large or expensive purchase buyers ask several vendors to provide a price quotes showing what they would charge to fill the order.
- **quantity discount-** discount given to buyers for purchasing a large quantity of a product or service from a vendor. (The larger the order, the larger the quantity discount)
- Volume buying ( buying in bulk) means purchasing a large quantity from vendor, typically to take advantage of a quantity discount.
- A trade discount discount given to resellers who are in the same trade, industry or distribution chain as a vendor. Often vary with quantity purchased.

## Getting the right payment terms

- B2C demand the payment at the time of purchase.
- B2B- purchases are often handled differently extra time to pay for purchase (30-60days)
- Trade credit is the extended payment time given by one business to another business for purchased goods or services.
- Cash discount is a discount given to buyers who pay for purchases in cash, either at time of purchase or within a set time period after purchase.

## The process of purchasing

- Product specification detailed description of the characteristics ( size, shape, capability, etc.) of a product.
- Purchase order document issued by a buyer to a vendor that lists the items to be purchased, their quantities and prices, terms of payment and delivery.
- Invoice (bill of sale)- document issued by a vendor to a buyer on fulfilment of purchase order.
- Packing slip list of all items in shipment.

#### MANAGING INVENTORY

Inventory is the amount of merchandise a business has available for sale at given time.

Inventory level – quantity of merchandise

Inventory value – the monetary value of merchandise

Main task of managing inventory is :

- Not too little, not too much
- Knowing when to restock certain items, what amounts to purchase or produce, what price to pay – as well as when to sell and at what price – can easily become complex decisions (Investopedia.com)
- Small businesses will often keep track of stock manually and determine reorder points and quantities using Excel formulas. Larger businesses will use specialized enterprise resource planning (ERP) software. The largest corporations use highly customized software as a service (SaaS) applications (Investopedia.com)

Appropriate inventory management strategies vary depending on the industry

### Reasons for keeping an inventory

- There are five basic reasons for keeping an inventory
- **Time** The time lags present in the supply chain, from supplier to user at every stage, requires that you maintain certain amounts of inventory to use in this lead time. However, in practice, inventory is to be maintained for consumption during 'variations in lead time'. Lead time itself can be addressed by ordering that many days in advance.
- Seasonal Demand: demands varies periodically, but producers capacity is fixed. This can lead to stock accumulation, consider for example how goods consumed only in holidays can lead to accumulation of large stocks on the anticipation of future consumption.
- Uncertainty Inventories are maintained as buffers to meet uncertainties in demand, supply and movements of goods.
- **Economies of scale** Ideal condition of "one unit at a time at a place where a user needs it, when he needs it" principle tends to incur lots of costs in terms of logistics. So bulk buying, movement and storing brings in economies of scale, thus inventory.
- **Appreciation in Value** In some situations, some stock gains the required value when it is kept for some time to allow it reach the desired standard for consumption, or for production. For example; beer in the brewing industry

#### Inventory examples (wikipedia.org)

#### • Inventory examples

• While accountants often discuss inventory in terms of goods for sale, organizations - manufacturers, service-providers and not-for-profits - also have inventories (fixtures, furniture, supplies, etc.) that they do not intend to sell. Manufacturers', distributors', and wholesalers' inventory tends to cluster in warehouses. Retailers' inventory may exist in a warehouse or in a shop or store accessible to customers. Inventories not intended for sale to customers or to clients may be held in any premises an organization uses. Stock ties up cash and, if uncontrolled, it will be impossible to know the actual level of stocks and therefore impossible to control them.

While the reasons for holding stock were covered earlier, most manufacturing organizations usually divide their "goods for sale" inventory into:

- Raw materials materials and components scheduled for use in making a product.
- Work in process, WIP materials and components that have begun their transformation to finished goods.
- Finished goods goods ready for sale to customers.
- Goods for resale returned goods that are salable.
- Stocks in transit.
- Consignment stocks.
- Maintenance supply.

- Costs associated with inventory (wikipedia.org)
- There are several costs associated with inventory:
- Ordering cost
- Setup cost
- Holding Cost
- Shortage Cost

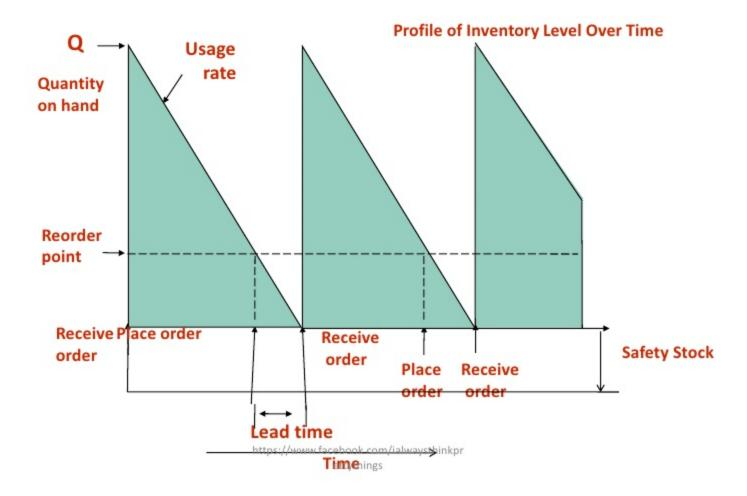
### Planning inventory investment – start up

- Calculating inventory level for business start –up- do not have previous sales data on which to base inventory-level decision.
- For start-up entrepreneurs conduct market research, analyse their competition and develop a marketing plan and pricing strategy before they go into business. Proper planning allows new business owners to make reasonable estimates about expected sales during the first weeks or months after start-up.
- They also know how much cash and storage space they can devote to inventory.
- From all this information, they can estimate how much inventory they should have for opening day.

### Planning inventory investmentongoing business

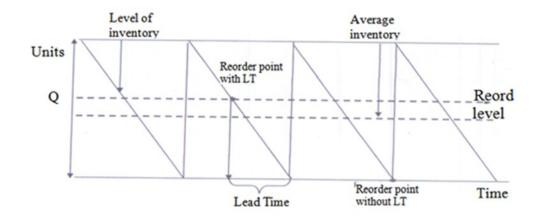
- Ongoing business keeps good records that rely on many data-sources for inventory-planning purposes. These include sales and cost data, vendor lead times, and loses of inventory due to damage or other reasons.
- Inventory managers can use this data to predict how inventory levels are going to decrease over time and decide when to reorder merchandise.

#### The Inventory Cycle



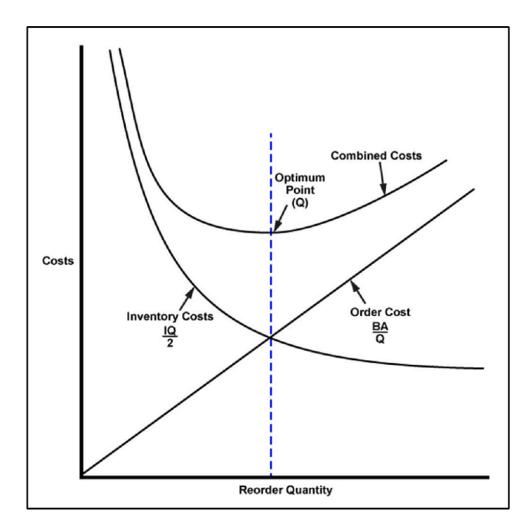
- Safety stock a level of extra stock that is maintained to mitigate risk of stockouts (shortfall in raw material or packaging) due to uncertainties in supply and demand. Adequate safety stock levels permit business operations to proceed according to their plans. Safety stock is held when there is uncertainty in demand, supply, or manufacturing yield; it serves as an insurance against stockouts.
- Safety stock is an additional quantity of an item held in the inventory in order to reduce the risk that the item will be out of stock, safety stock act as a buffer stock in case the sales are greater than planned and/or the supplier is unable to deliver the additional units at the expected time( wikipedia.org)

 The reorder point (ROP, reorder level) is the level of inventory which triggers an action to replenish that particular inventory stock. It is a minimum amount of an item which a firm holds in stock, such that, when stock falls to this amount, the item must be reordered. It is normally calculated as the forecast usage during the replenishment lead time plus safety stock



#### Principle of inventory proportonality

- Inventory proportionality is the goal of demand-driven inventory management. The primary optimal outcome is to have the same number of days' (or hours', etc.) worth of inventory on hand across all products so that the time of runout of all products would be simultaneous. In such a case, there is no "excess inventory," that is, inventory that would be left over of another product when the first product runs out. Excess inventory is sub-optimal because the money spent to obtain it could have been utilized better elsewhere, i.e. to the product that just ran out.
- The secondary goal of inventory proportionality is inventory minimization. By integrating accurate demand forecasting with inventory management, rather than only looking at past averages, a much more accurate and optimal outcome is expected.
- Integrating demand forecasting into inventory management in this way also allows for the prediction of the "can fit" point when inventory storage is limited on a per-product basis



# EOQ- Economic Order Quantity

- EOQ concerns the inventory costs of a single item
- EOQ does not provide varying lot sizes to match projected variations in demand
- EOQ is based on average demand
- Assumptions:
  - Demand is known and constant, without seasonality
  - Order processing costs are known and constant
  - Cost per unit are constant
  - The entire lot is delivered at one time
  - The holding cost rate is known and sonstant.
  - Total holding cost are a linear function and depend on holding cost rarate and quantity ordered.

#### **ABC** inventory classification

Accumulated Amount 100% C No=85% \$=10% 90% B No=10% 80% \$=15% 70% 60% Total Value (\$) 50% Þ No=5% 40% otal value Ŷ 30% 75% ABC class box 20% 10% Number of items 0% 1 163 325 487 649 811 973 1135 1297 1459 1621 1783 1945 2107 2269 2431 2593 2755 2917 3079 3241 3403 3565 3727 3889 4051 Num of Items High total value item Low total value item Classification % of Items % of Sales 5% 70% Α 10% 10% R 20% 65%

### ABC inventory classification

- A-items are goods which annual consumption value is the highest. The top 70-80% of the annual consumption value of the company typically accounts for only 10-20% of total inventory items.
- **C-items** are, on the contrary, items with the **lowest consumption value**. The lower 5% of the annual consumption value typically accounts for 50% of total inventory items.
- **B-items** are the interclass items, with a **medium consumption value**. Those 15-25% of annual consumption value typically accounts for 30% of total inventory items.
- (Collignon, Joannes Vermorel, February 2012)