## TOC – Critical chain I

J.Skorkovský ESF-MU, KPH

### TOC concisely I (see PWP presentation about TOC)

- origin: E.M.Goldratt, Jerusalem
- cost world<->throughput world
- analogy weight of the chain solidity of the chain
- how to find a bottleneck?
- tools of TOC tree structures
- CRT EC TT PT FRT meaning:
- Current Reality Tree Evaporating Cloud Tree Transition Tree -
  - Prerequisite Tree Future Reality Tree

### TOC concisely I (see PWP presentation about TOC)

- bottleneck in project management is critical path
- finding (assessment) of bottleneck is not easy and often it is not explicit (uncompromising)
- everybody knows something about TOC and nobody knows how to implement it to the real world- and this is again another bottleneck (tendon of Achilles from the heel to the scruff)

### TOC-five steps (revision)

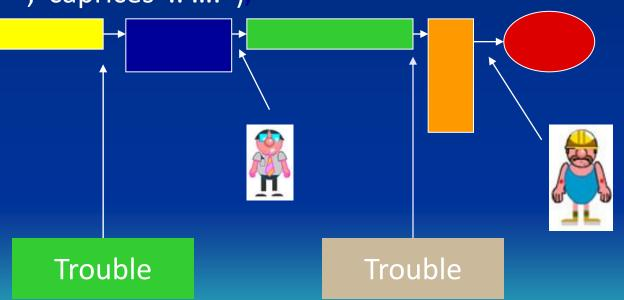
### Five steps process:

Step 0. Identify the Goal of the System/Organization Step 0.5 Establish a way to measure progress to Goal

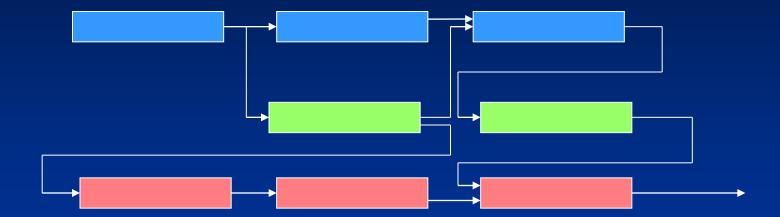
- Step 1. Identify the system's constraint.
- Step 2. Exploit the system's constraint.
- Step 3. Subordinate everything else to the above decision.
- Step 4. *Elevate* the system's constraint.
- Step 5. If a constraint is broken (that is, relieved or improved), go back to Step 1. But don't allow inertia to become a constraint.

# Linear image of the project

- activities abscissas Gantt graph
- constantly changing conditions (Parkinson low, Murphy low, Student syndrome, customer changes - "fancies ","caprices"......)



## Parallel image of the project



### Project and its budget

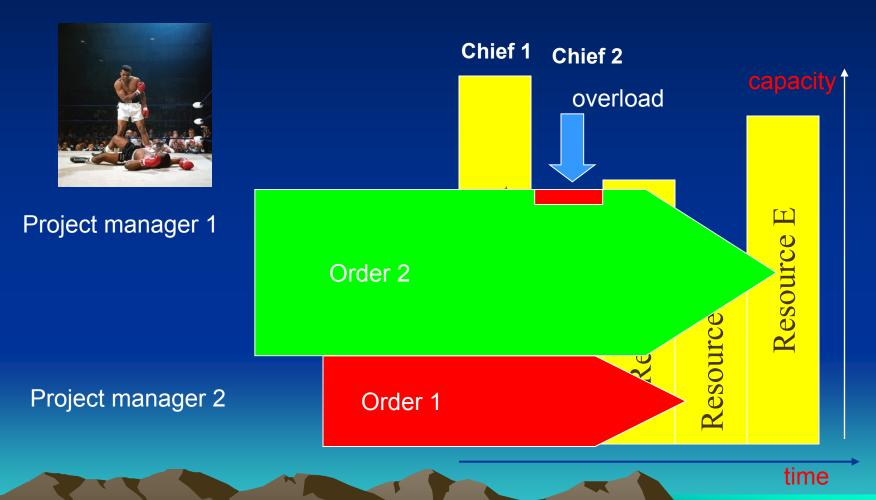
- price of the whole project
- project length (time)
- project stages and length of each activity
- assigned resources to every activity and their capacities (time per defined period)
- time reserves (buffers) and their estimation
- unfavourable influences (see Murphy s lows http://murphy.euweb.cz, etc.)

### Selected Murphy s laws

- If your attack is going well, you have walked into an ambush (trap)
- Planner is alerted about modification of the plan exactly in the moment,
   when the plan is finally adjusted
- To carry out n+1 trivialities you need two times more time than time necessary to carry out n trivialities (law 99 %)
- If anything can go wrong, it will
- Any given program, when running, is obsolete
- No matter how many resources you have, it is never enough
- Brains x Beauty x Availability = Constant.
   This constant is always zero.

#### Resources and orders

Matrix structure of multi-project environment – responsibility of project managers and responsibility of department managers are in conflict



### Partial time of any activity in the project

Variability of the real time assigned to activity

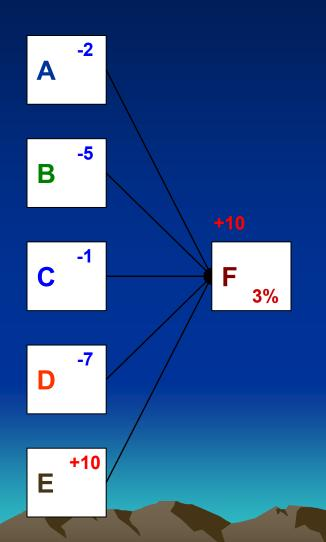
Probability— median an element of statistical file, which is after sorting in the middle .Median of the set (1,5,2,2,1) is 2

100 "5-miniutes meeting happened.
How many times it took 5 minutes only?

Colleague ask for a quick rendez-vous: "Do not worry, it will take maximum 5 minutes!".

How long it takes on average?

# Project environment is very complicated because of integration linkages and their dependencies



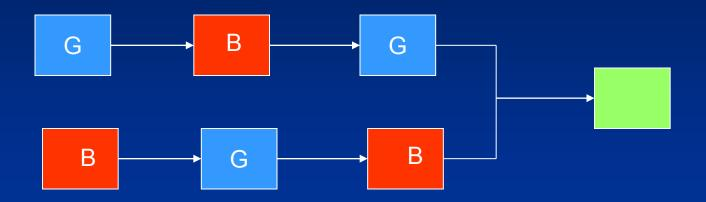
Probability of finishing tasks A to E in time is 50%. (50\*50\*....\*50=3,125 %)

What is a probability, that task F will start in time?

How the timely finishing of the tasks A,B,C and D will influence the integration point?

- a) saving are fully wasted
- transferred to the next project task (activity) see +10

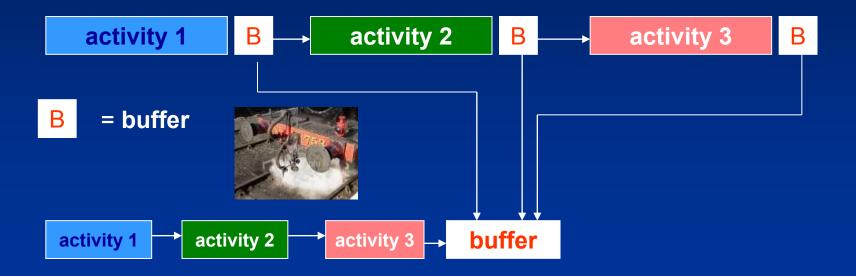
# Project environment is very complicated because of integration linkages and their dependencies



In order to start **B** in the upper branch, you have to finish **G** and also **B** in the lower branch. The probability, that **B** start in time is 50 % worse, than it was shown on the previous slide.

# The project must be protected against influences of breakdowns (troubles)

Standard estimation with protecting buffers for every activity



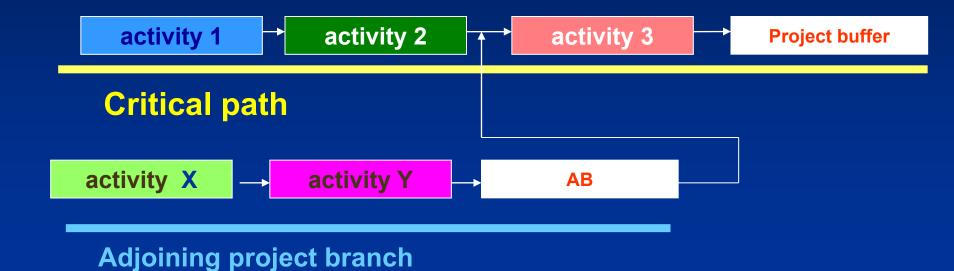
**1st step**: every activity is shorten to 50 % of its original time size.

**2nd step**: **critical path buffer** at the end of the project

will have size of 50 % of the total sum of saved time

created by shortening all partial activities

# Critical path, adjoining branches of the project and adjoining buffers (AB)

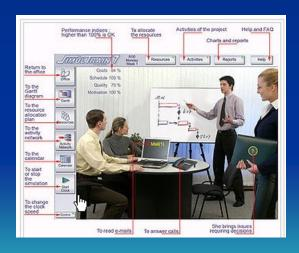


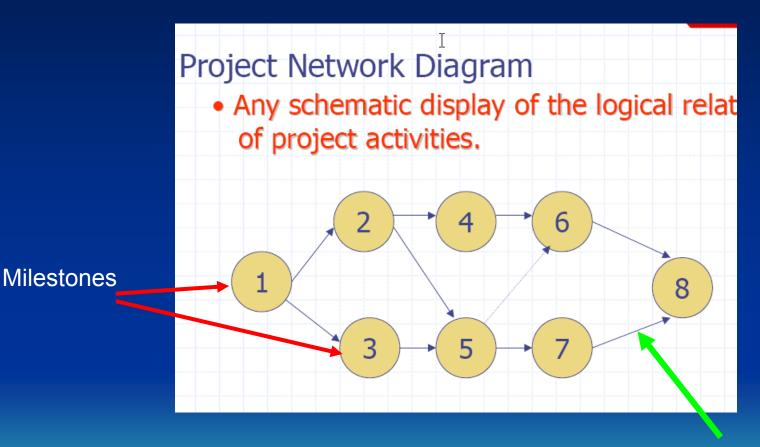
Buffer serves as a safety tool to accumulate reasons of expected and unexpected delays

• Critical path is defined as the longest way (meaning time) from the starting point of the project graph to the ending point.

- Every project has at least one critical path
   The rules of CP:
- Every delayed task on CP will essentially delay the whole project
- Truncation of duration of any task on CP will shorten whole project

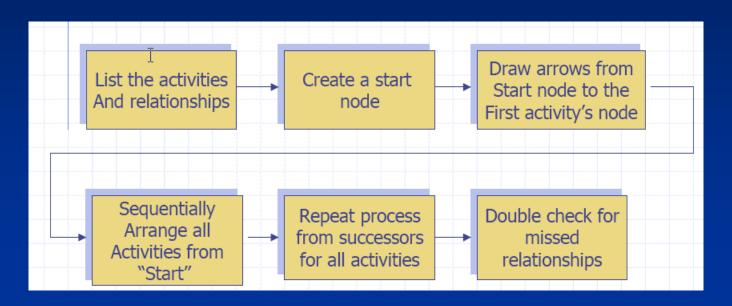
• Critical Path Method, abbreviated CPM, or Critical Path Analysis, is a mathematically based algorithm for scheduling a set of project activities. It is an important tool for effective project management.



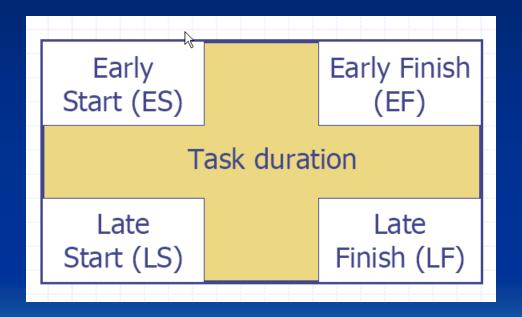


Activity

#### Building a diagram 1



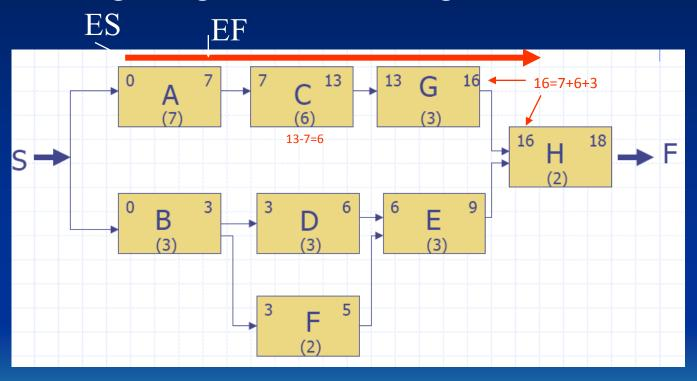
Building a diagram 2



#### Building a diagram 3

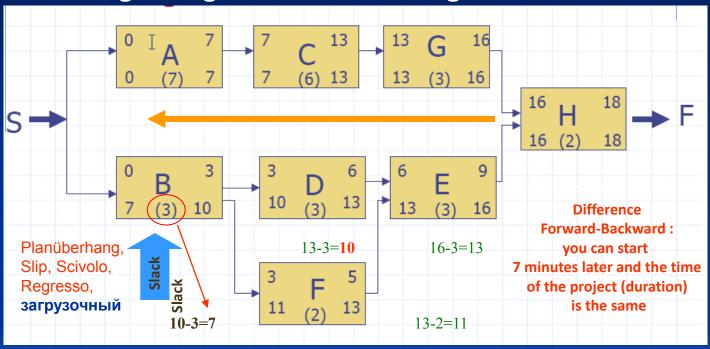
Task ID	Duration	Dependency				
Α	7					
В	3					
С	6	Α				
<b>D</b>	3	В				
<u> </u>	3	D,F				
F	2	В				
G	3	С				
H	2	E,G				

Building a diagram 4 – calculating the FORWARD PASS



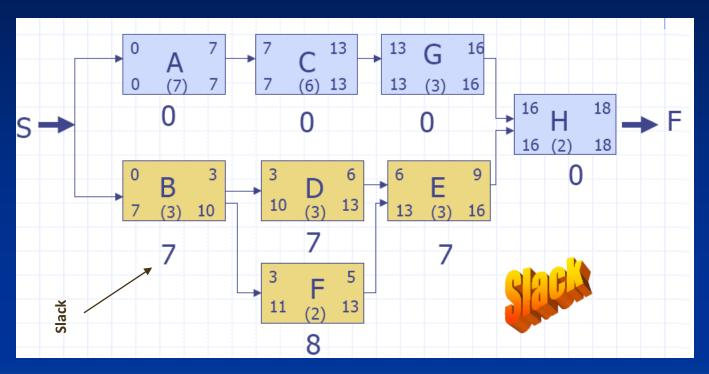
Early Starts and Early finishes dates are calculated by means of Forward Pass

Building a diagram 5 – calculating the **BACKWARD PASS** 



Late Starts and Late Finishes dates are calculated by means of Backward Pass

Building a diagram 6 – calculating the FLOAT(SLACK)/CP



Free Float: Amount of time a single task can be delayed without delaying the early start of any successor task =LS-ES or LF-EF

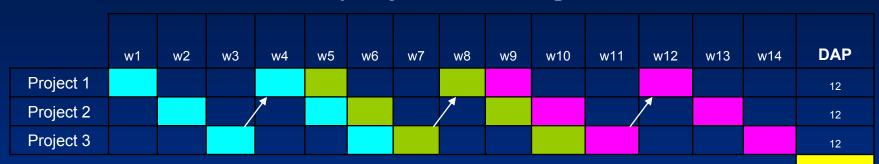
### CPM is helpful in:

- Project Planning and control.
- Time-cost trade-offs.
- Cost-benefit analysis.
- Reducing risk.


#### Limitation of CPM:

- Does not consider resource capacities.
- Less efficient use of buffer time.
- Less focus on non critical tasks that can cause risk.
- Based on only deterministic task duration.
- Critical Path can change during execution.

#### Multi-project Management



**Bad multitasking** causes, that one project will be significantly longer and no other project will be shorter



	w1	w2	w3	w4	w5	w6	w7	w8	w9	w10	w11	w12		DAP
Project 1														6
Project 2														6
Project 3														6

18

36

### Multitasking characterization

- people always overestimate the length of their tasks
- salesman offers impracticable terms (dates)
- The fight for reserves (capacities) causes, that all saved time is fully wasted (Student's syndrome)
- Reserves (if any) are used badly !!!!!!
- Bad use of reserves causes lack of transparent assignment
- Non transparent priorities are parents of bad multitasking
- Bad multitasking causes longer duration of all activities (tasks) and thus all the projects

### CP definition (more in detail)

Critical path is defined as the longest way (meaning time) from the starting point of the project graph to the ending point

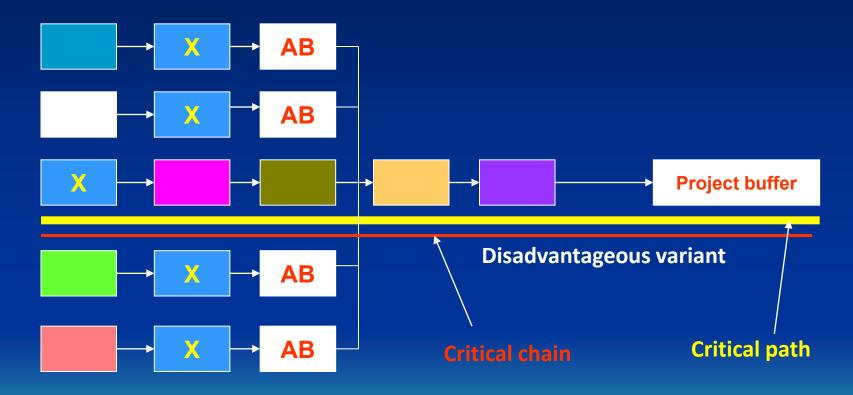
Critical path represents technological dependencies and given times of every task on Critical path inclusive of necessary condition for fulfilment of foregoing tasks (activities) framed by integration points.

### Critical chain definition

In TOC the Critical chain is defined as the longest way (meaning time) from the starting point of the project graph (Gantt) to the ending point which takes into account technological dependencies as well as time of the tasks and moreover, capacities of assigned resources.

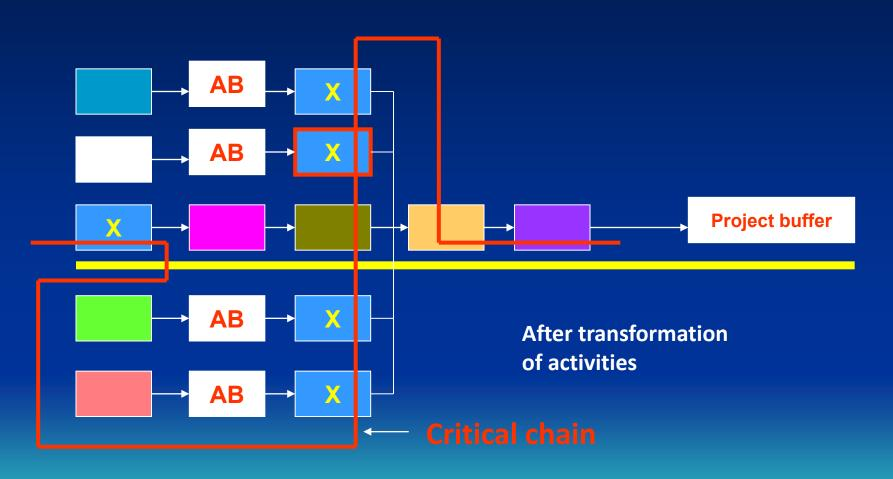
With infinite capacities of resources you can consider Critical path=Critical chain

# Multi-project management and critical resources (CCR) used in more that one project branch



**CCR** = **C**apacity **C**onstrained Resource = X

# Multi-project management and critical resources (CCR) used in more that one project branch



# Project management based on remaining time in buffers – Buffer Management

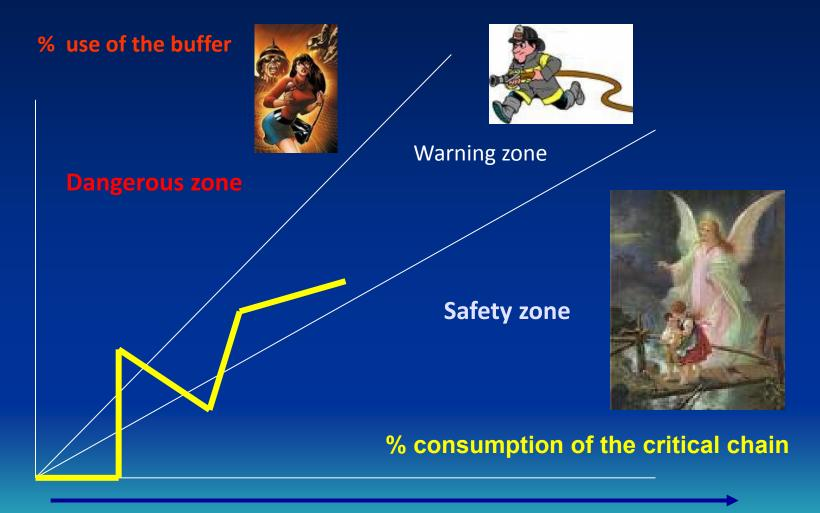
 Buffers are used for timely warning and that is to say predicting and avoiding future problems related to project deadlines (milestones)

It is also used as a guideline for corrective actions

### Basic metrics showing the project status

- The partial size of Critical chain (CC) fulfilled in days (in %)
- How much of buffer size was used to fulfil above mentioned partial size of CC?
- Trend of project (buffer consumption graph- see next slide)
- Consumption of the financial buffer
- Priorities bigger buffer penetration- bigger priority
- Adjoining branches have always lower priorities
- It is not allowed to create bad multitasking

### Trends of the project



#### Trend of the project advancement – (another angle of view)

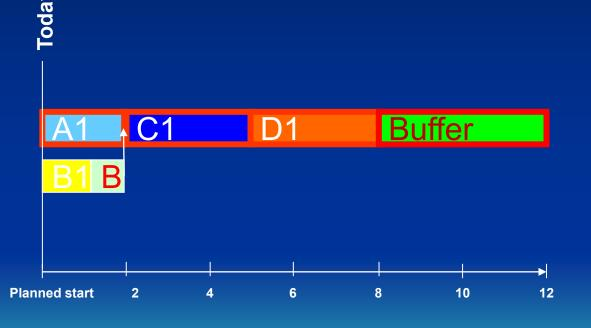


Resource: DP R.Jurka (2006); taken from LEACH, L., P. (2004), s. 12.

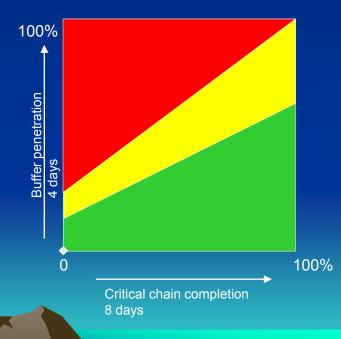
#### Planning - principles

We are working with plan, which takes into account different times of tasks:

- start of the tasks are changed based on termination of preceding tasks
- you have to react in project in such a way, that handover is done as a baton pass during races

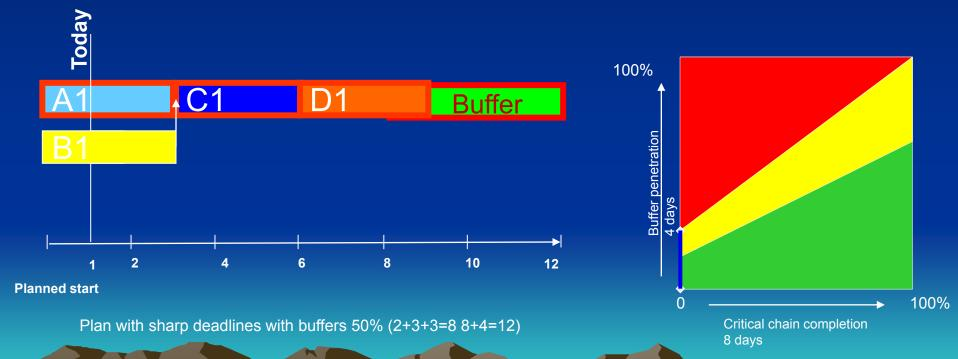


Plan with sharp deadlines with buffers 50% (2+3+3=8 8+4=12)



### Planning - principles

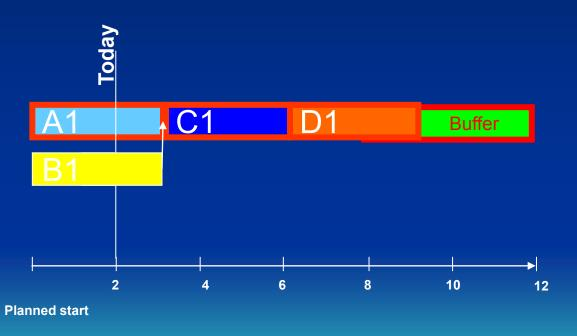
A1 did not started yet, because this A1 resource is still working on another order (task), which may be part of another project B1 already started an for completion will need another two days

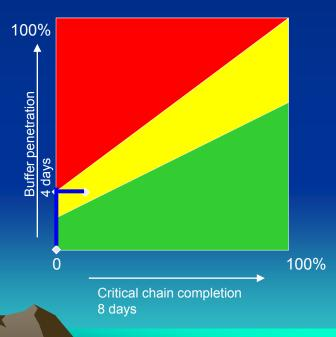


## Plan 2nd day after start

A1 started and will be finished (completed) tomorrow.

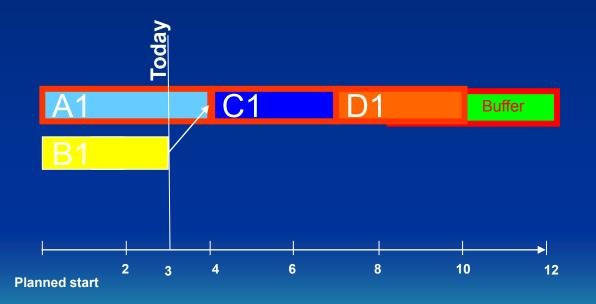
B1 will be finished (completed) tomorrow

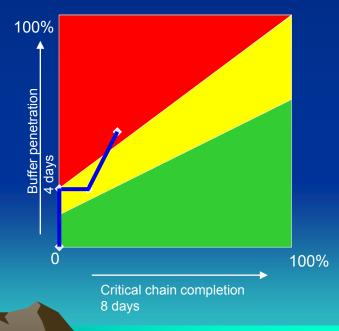




## Plan 3rd day after start

A1 despite all efforts resource A1 needs another day to complete. B1 has completed his work with 2 days delay





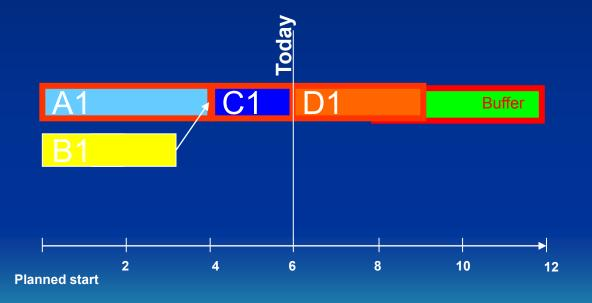
## Plan 6 day after start

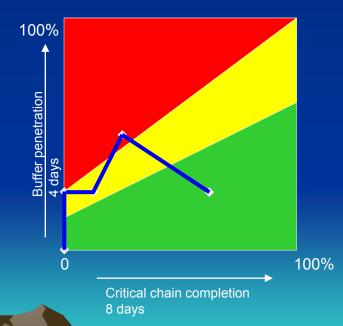
A1 completed his task with 2 days delay

B1 completed his task with 2 days delay

C1 completed his task 1 day earlier than expected (planned)

D1 will start to work tomorrow





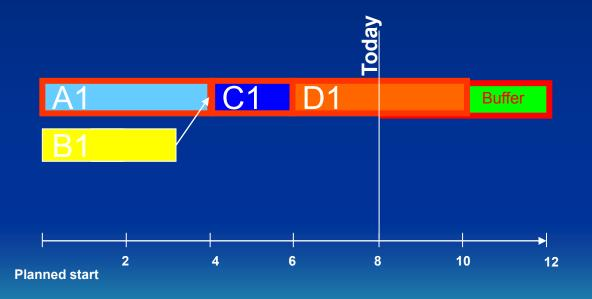
### Plan 8 day after start

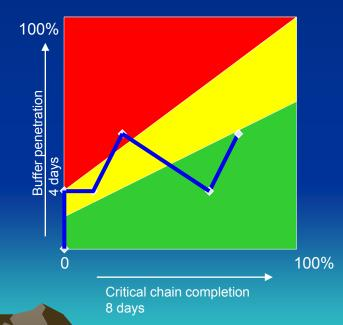
A1 completed his task with 2 days delay

B1 completed his task with 2 days delay

C1 completed his task 1 day earlier than expected (planned)

D1 needs one day more to complete





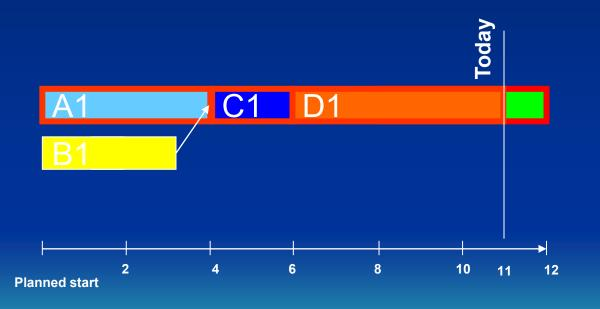
## Plan 11 day after start

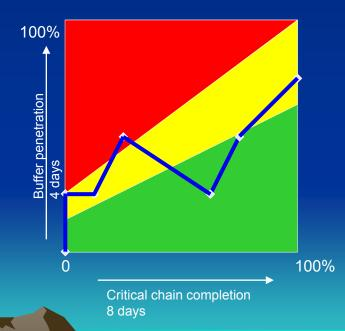
A1 completed his task with 2 days delay

B1 completed his task with 2 days delay

C1 completed his task 1 day earlier than expected (planned)

D1 completed his task with 2 days delay

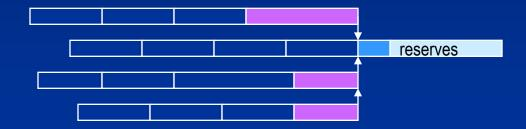




## Clear way to setup and control priorities.

Setup of priorities of partial tasks based on assigned reserves.

Do as good as you can, but only where it is needed



#### Project Quick, resources A-E and activities X,Z,X,W, and V

Resource and activity	Median of the required time
A-Y	10 days

Activity=Task

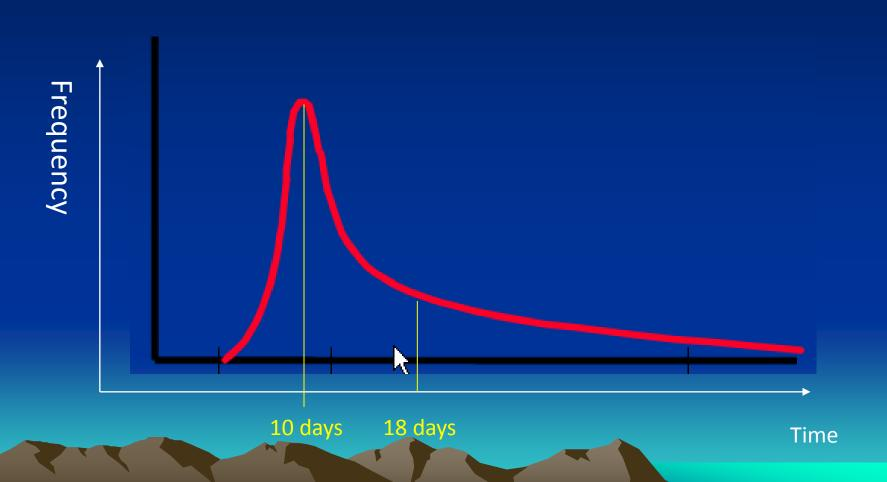
You can say, that 50 % of any activities finish earlier, and other **50** % will be delayed, meaning, that **10 days** represents **50** % of the estimated time for chosen activity

Project managers decided, that activity ends if **90** % of estimated time will be consumed. It means, that they add a time buffer of **8 days** (for the safety reasons). 10 d= 50%, 20d=100%, 2d=10%, 20d-2d=18d, 18d-10d=**8d** 

A-Y B-Z C-X D-W E-V

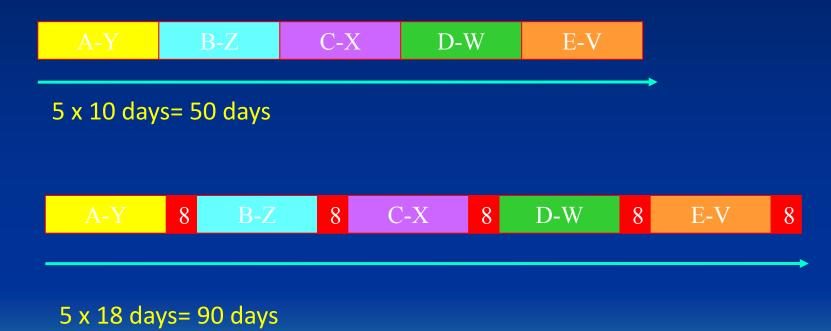
5 x 10 days=50 days

# Time distribution



# Five activities (tasks) and applied modifications

 If we consider for every activity time buffer 8 days we will get:



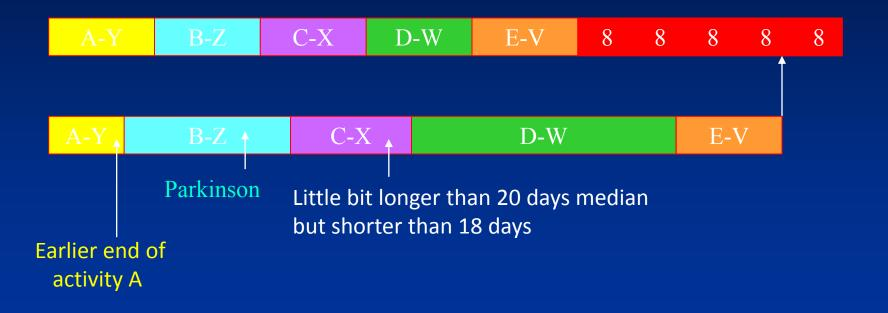
# Five activities and modifications (added buffers) and four types of troubles



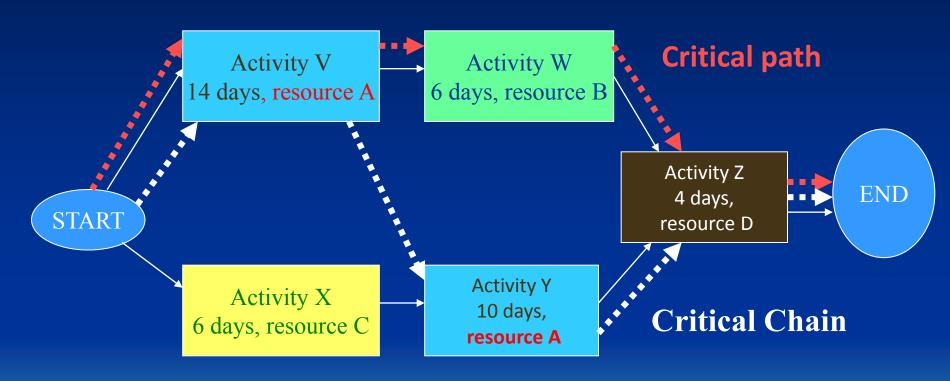
No one trouble causes project delay taking into consideration planned delivery date (agreed date of the project).

Dissipation of acquired time reserves was caused by company strategy saying strictly stick to the planned project schedule (example of rigid management)

# Five projects after modification (buffers united to one and placed to the end of the project)

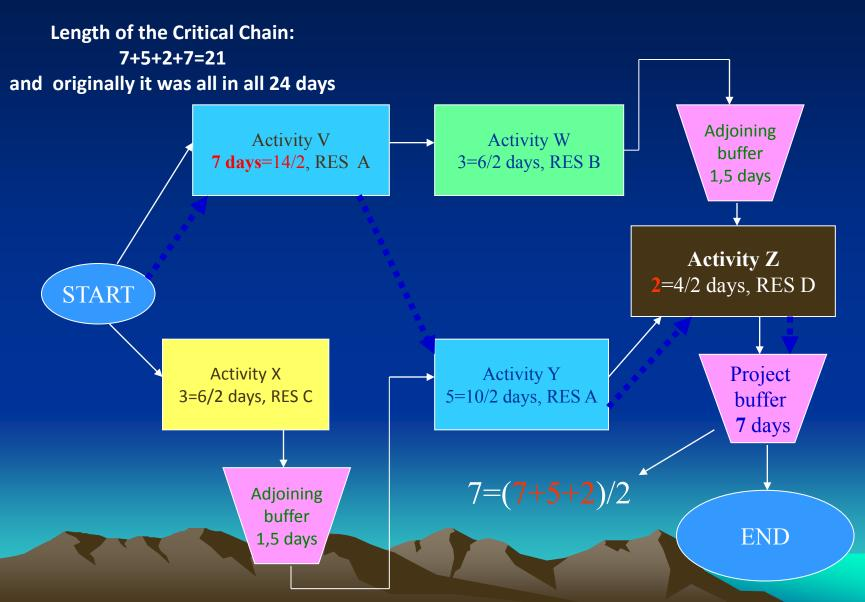


# **Critical path- Critical chain**

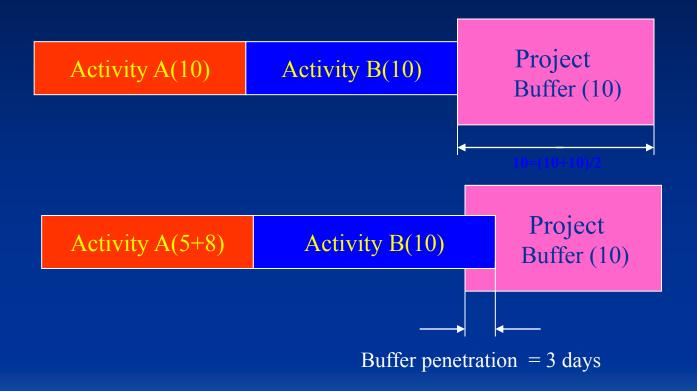


Project is considered as successful if is finished in expected time and financial budget is not exceeded

# Critical chain with buffers



#### **Buffer consumption**



Rate of penetration is used to assign priorities to the partial activities

# Priorities assigned to resources

• If one resource have to be assigned to two activities starting in the same moment so the first activity which will start is the one belonging to the project with bigger project buffer penetration

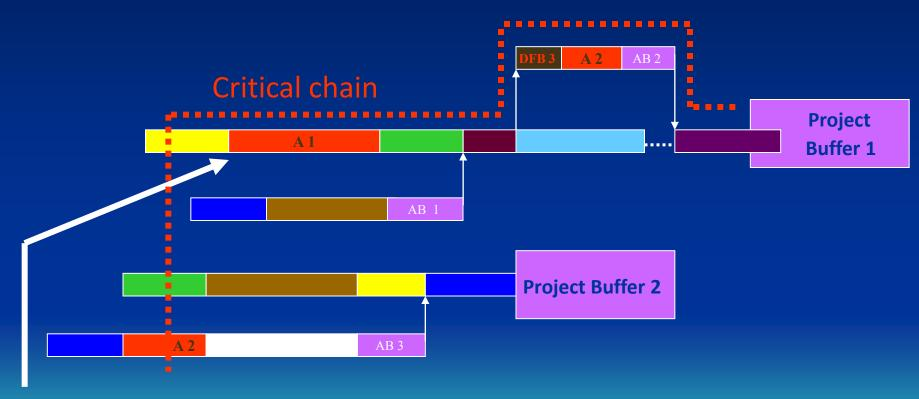
 If none of all project buffers were penetrated with previous activities, so the first starts this activity which belongs to the critical chain.



AB-Adjoining Buffer

A2 starts first because PB 2 is partially consumed (penetrated)

# Priorities assigned to resources



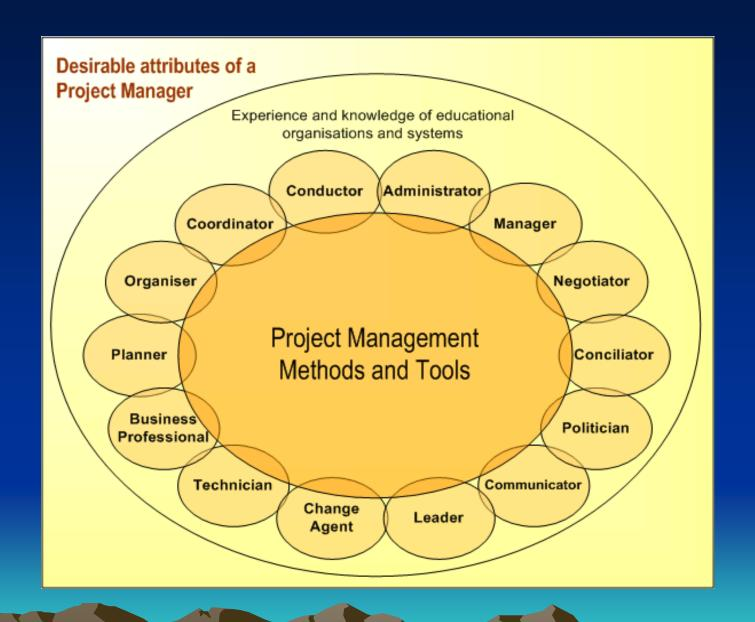
This activity starts first because it is a part of the Critical chain and Project Buffer 1 is penetrated

# Main benefits of the Critical Chain (CC) usage

- Every single project ends significantly earlier, than projects where other project management methods than CC were applied
- Total time needed to end more project than one is markedly shorter
- Promised delivery times are fulfilled with higher rate of credibility
- You will have more free capacity of all used resources

# Main benefits of the Critical Chain (CC) usage

- Better initial estimation about project timing and thus bore accurate planning
- During starting of the projects you did not meet any problem taking into consideration drum resource
- Decrease of unfavourable effects such as Student syndrome, Murphy attacks and impacts of Parkinson's laws by redeployment and integration of all buffers to one and only one project buffer at the end of the project
- Utilization of benefits caused by earlier ended activities
- Use of reporting system which provides you with valuable information of buffer penetration, the extent of time reserves and thus better helping system for assigning priorities



# **Thanks for Your Attention**

