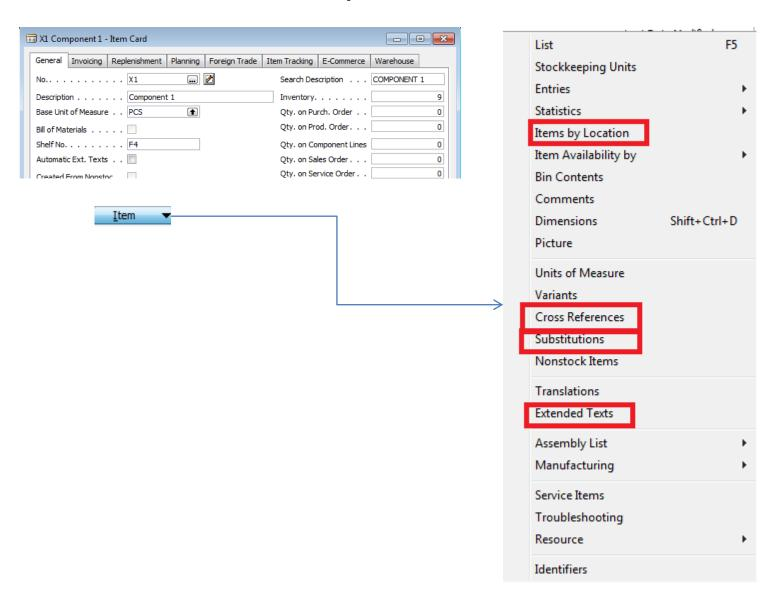
Introduction to MS Dynamics NAV V.

Ing.J.Skorkovský,CSc.

MASARYK UNIVERSITY BRNO, Czech Republic
Faculty of economics and business administration
Department of corporate economy

Cross References, Extended texts and Subtitutions



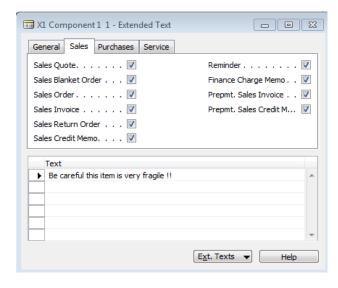
Cross refences setup



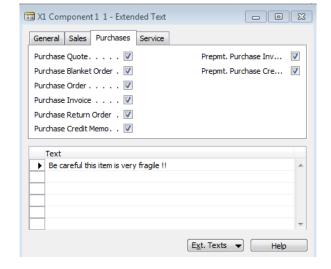
	Cross-Reference Type	Cross-Reference Type No.	Cross-Reference No.	Variant Code	Unit of Measure	Description	
Þ	Customer	20000	X1_CUST_10000		PCS		
	Vendor	10000	X1_VENDOR_10000		PCS		
	Vendor	20000	X1_VENDOR_007		PCS		
	4		!!				

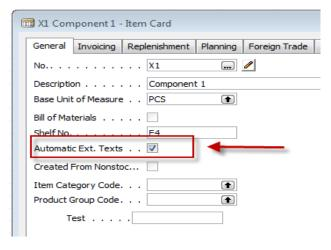
Extended texts setup

X1 Component 1 1 - Extended Text	
General Sales Purchases Service	
Language Code	
Text Be careful this item is very fragile!!	
	Ψ
E <u>x</u> t. 1	Texts ▼ Help



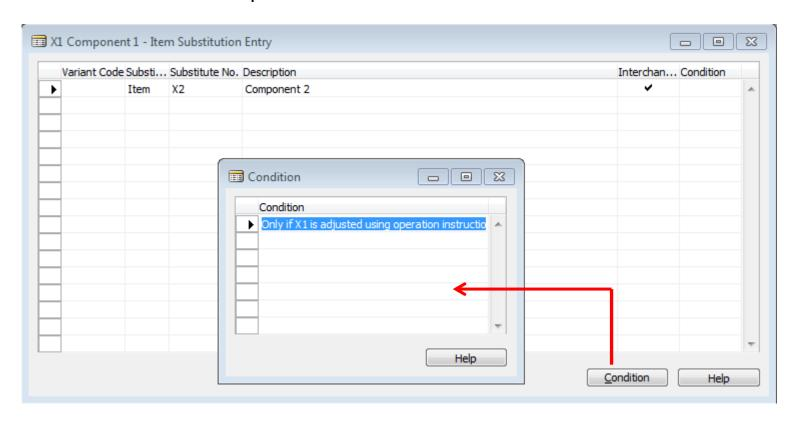




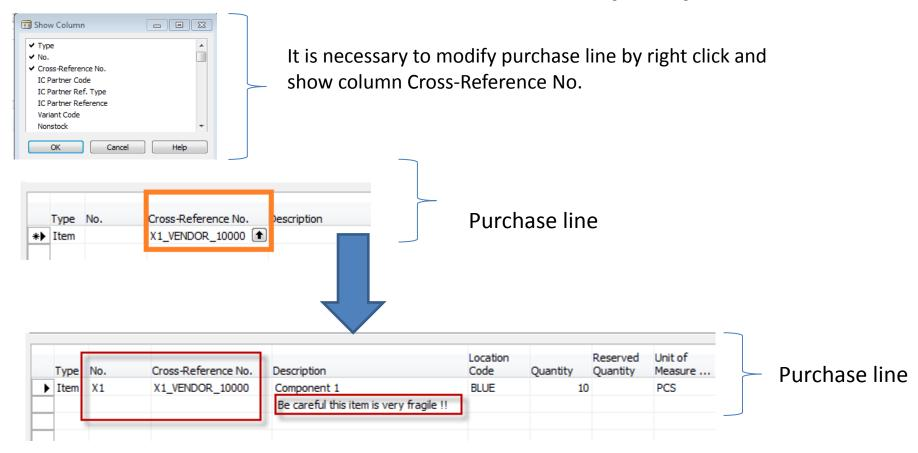


Substitution setup (firstly create new item X2)

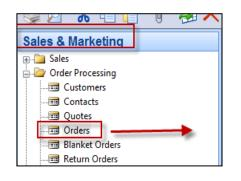
Use the same instruction set as it was shown in INTRO IV !!! Substitution setup from Item Card X1

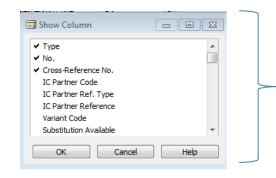


Purchase Order (X1)

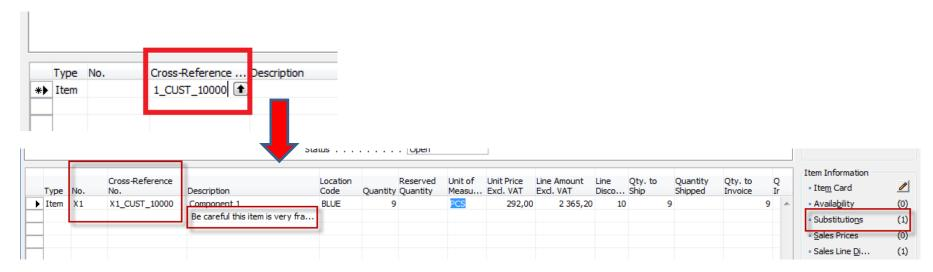


Sales Order

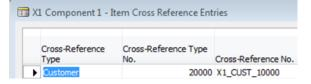




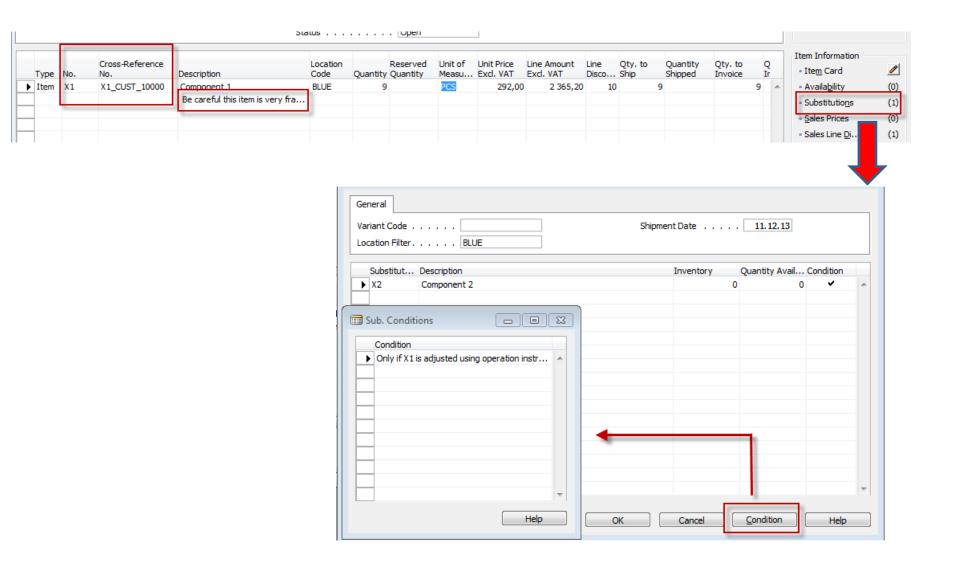
Sales line modification



Use customer whose card had been modified for cross-reference

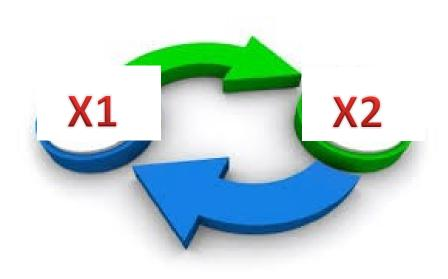


Sales Order line

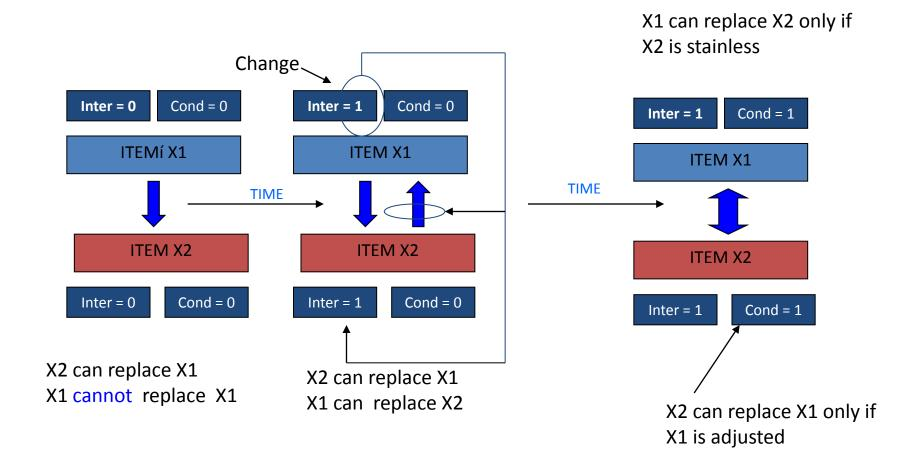


Sales order line another Item added

Type	No.	Cross-Reference No.	Description	Location Code		Reserved Quantity	Unit of Measu		Line Amount Excl. VAT	Line Disco	Qty. to Ship	Quantity Shipped	Qty. to Invoice	Q Ir	Item Information Item Card	
Item :	X1	X1_CUST_10000	0 Component 1	BLUE	9)	PCS	292,00	2 365,20	10)	9		9 🔺	 Availability 	
			Be careful this item is very fra												 Substitutions 	
Item X2	X2		Component 2				PCS	4,00		10					• <u>S</u> ales Prices	
											_				Sales Line <u>D</u> i	



Substitution rules



End of the section IV.

