Introduction to MS Dynamics NAV

(Basic of payments)

Ing.J.Skorkovský,CSc.

MASARYK UNIVERSITY BRNO, Czech Republic
Faculty of economics and business administration
Department of corporate economy

General Journals and its use in G/L

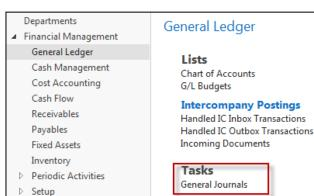
- It enables to post and apply payment to "open" invoices
- It enables to post an amount from one account to another
- Recurring operations (periodic posting of similar transactions) are much more easier

General Journals and its use in G/L

You use the General Journal window to post transactions to G/L, bank, customer, vendor and fixed assets accounts. In a General Journal (GJ), you enter the relevant information for the planned transaction, such as the posting date, amount and the accounts you want to post to. The information you enter in a Journal is temporary and can be changed as long as it is in the Journal.

• If you often use the General Journal to post the same or similar journal lines, for example, in connection with payroll expenses you can you periodic one call Recurring Journals.

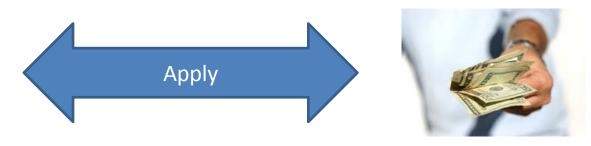
How to access GJ



<u>Invoice</u>

| Marie | Mari

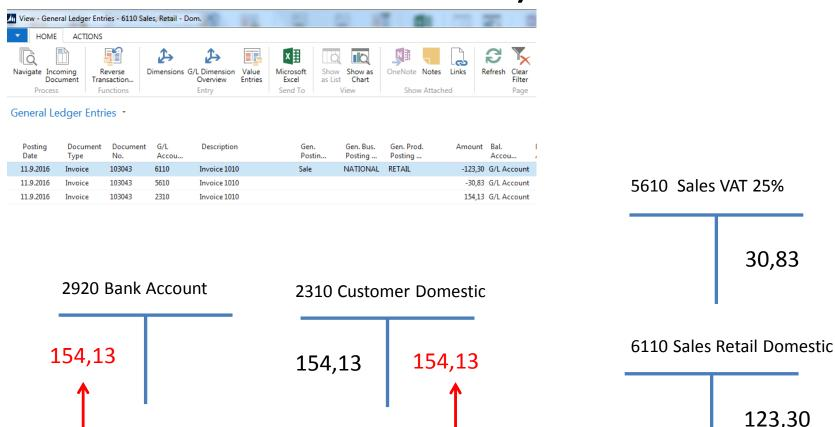
Applying principles



From customer 10000 by Ctrl-F7

ustomer Le	edger Entri	es 🕶								Type to fil
Posting Date	Document Type	Document No.	Cust No.	Description	Curre Code	Open	Original Amount	Amount	Remaining Amount	Due Date
31.12.2015	Invoice	00-1	10000	Opening Entries, Customers			25 389,25	25 389,25	0,00	1.1.2016
31.12.2015	Invoice	00-11	10000	Opening Entries, Customers		V	63 473,13	63 473,13	63 473,13	31.1.2016
31.12.2015	Invoice	00-16	10000	Opening Entries, Customers		V	33 852,35	33 852,35	7 905,62	31.1.2016
31.12.2015	Invoice	00-3	10000	Opening Entries, Customers			50 778,50	50 778,50	0,00	7.1.2016
31.12.2015	Invoice	00-6	10000	Opening Entries, Customers			67 704,67	67 704,67	0,00	11.1.2016
31.12.2015	Invoice	00-9	10000	Opening Entries, Customers		V	50 778,50	50 778,50	20 778,50	31.1.201
10.1.2016	Invoice	103015	10000	Order 101001			8 269,04	8 269,04	0,00	7.2.2016
17.1.2016	Credit Me	104001	10000	Credit Memo 104001		V	-292,84	-292,84	-292,84	17.1.201
17.1.2016	Payment	2596	10000	Payment 2016			-25 389,25	-25 389,25	0,00	17.1.2016
17.1.2016	Payment	2596	10000	Payment 2016			-50 778,50	-50 778,50	0,00	17.1.2016
17.1.2016	Payment	2596	10000	Payment 2016			-67 704,67	-67 704,67	0,00	17.1.2016
20.1.2016	Invoice	103028	10000	Order 6005			4 101,88	4 101,88	0,00	20.2.2016
25.1.2016	Invoice	103001	10000	Invoice 103001			8 182,35	8 182,35	0,00	25.2.2016
28.1.2016	Invoice	103032	10000	Invoice 1005			3 500,00	3 500,00	0,00	28.2.2016
28.1.2016	Invoice	103033	10000	Order 1001		V	343 750,00	343 750,00	343 750,00	28.2.201

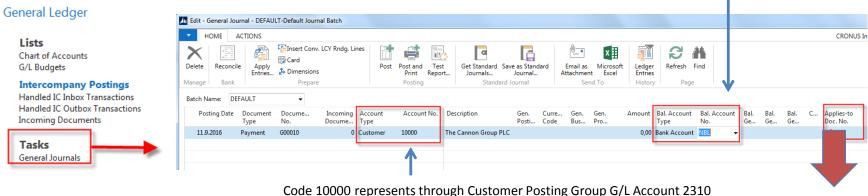
Impacts to G/L (General Ledger Entries)



Applied payment

General Journal Structure

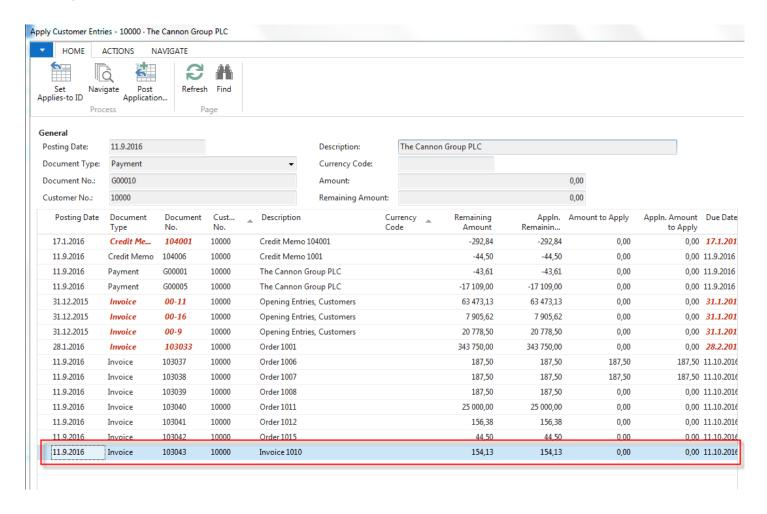




F4 to access list of open documents (Invoices and Credit Memos)

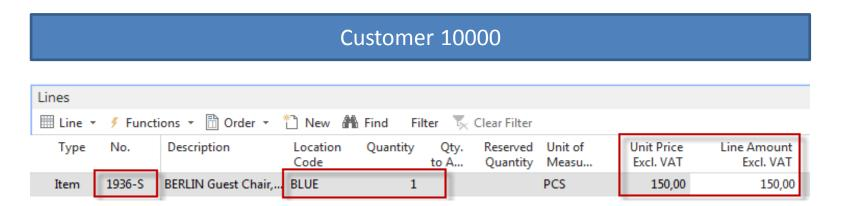
See list of open documents on the next slide

Posted Entries of different types (Customer Entries, Payment Entries, Credit Memo Entries,.....)



Select document and click on the OK button to see it (or use Navigate icon)

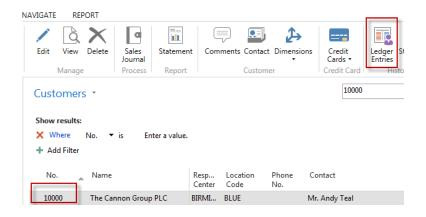
Create new Sale Order



Change manually Unit price to 150 in order to get more simple data later !!!



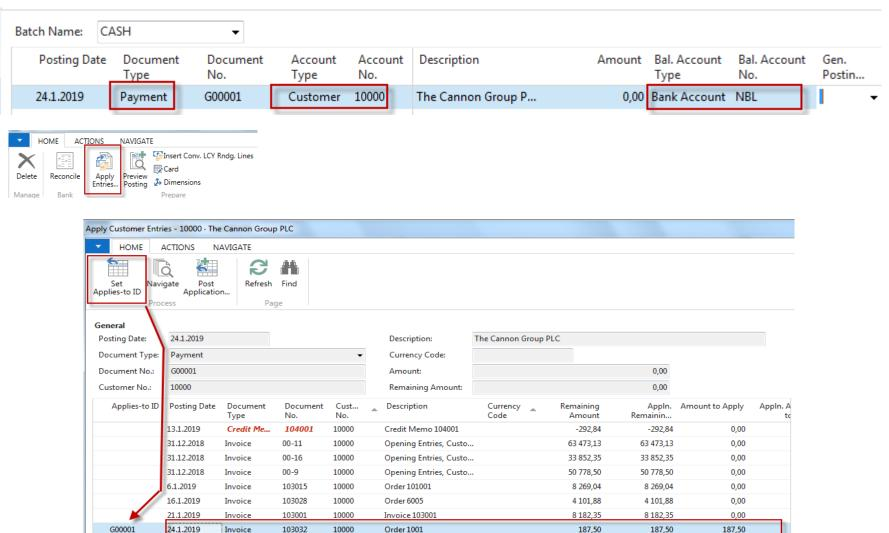
Customer Ledger Entries – see our PWP show about SO



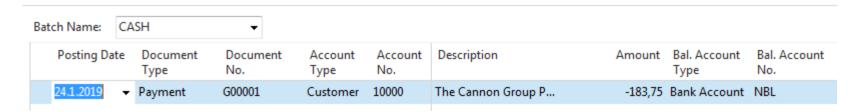
Author modified columns of CLE to se fields Open and Entry number as well !!!!



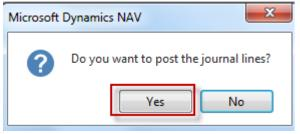
G/L Journal is prepared to be posted

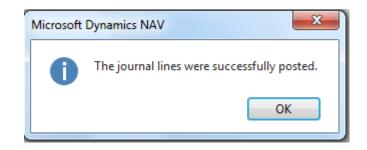


GJ after application entry for setup payment









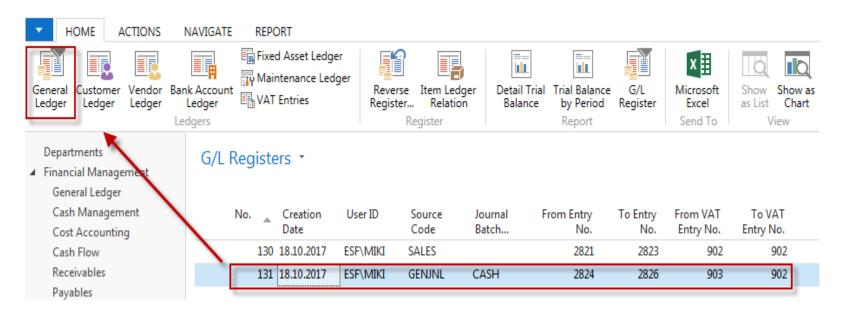
How to find out what we have done so far

Archive

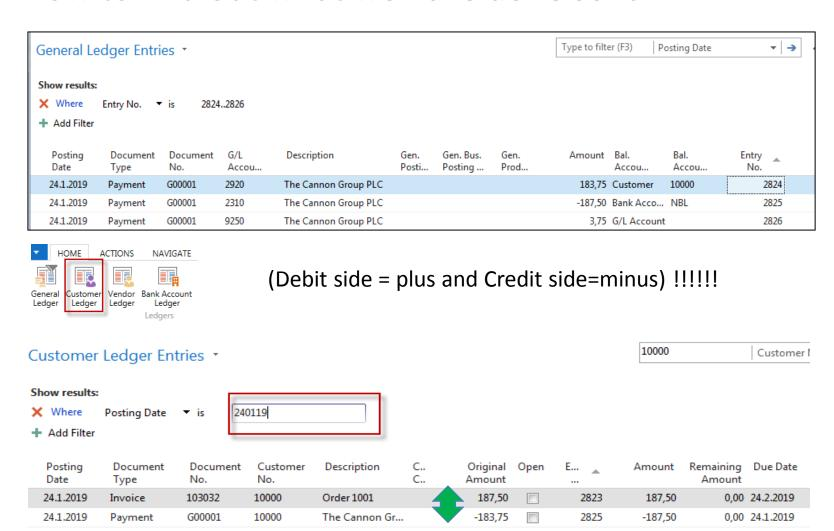
History

G/L Registers

General Ledger Entries G/L Budget Entries VAT Entries



How to find out what we have done so far



General Ledger Entries *

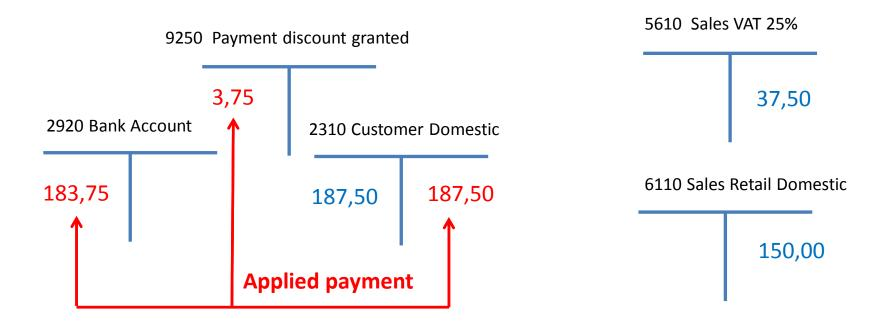
Type to filter (F3)

Po

Show results:



Posting Date	Document Type	Document No.	G/L Accou	Description	Gen. Posti	Gen. Bus. Posting	Gen. Prod	Amount	Bal. Accou
24.1.2019	Invoice	103032	6110	Order 1001	Sale	NATIONAL	RETAIL	-150,00	G/L Account
24.1.2019	Invoice	103032	5610	Order 1001				-37,50	G/L Account
24.1.2019	Invoice	103032	2310	Order 1001				187,50	G/L Account
24.1.2019	Payment	G00001	2920	The Cannon Group PLC				183,75	Customer
24.1.2019	Payment	G00001	2310	The Cannon Group PLC				-187,50	Bank Acco
24.1.2019	Payment	G00001	9250	The Cannon Group PLC				3,75	G/L Account



Additional tasks

- Prepare Purchase order and post it (F9)
- Enter data to General Journal (Vendor, bank account and so on)
- Post GJ
- See Vendor entries
- Use icon Applied entries to see applied pair !!
- Can we do Unapply entries for Customer (Vendor) entry window?

End of the section

(Basic of payments)

