

20

= 0

 Lilia Tugulea

UCO: 440131

#### TOC

### **Some facts:**

**50** 

200

**=** 0

= 3 = 3

S 0

**5** 0

**5 3** 

#### **Five Focusing Steps:**

- Identify
- Exploit
- Subordinate
- Elevate
- Repeat



Every system has a constraint!

#### **Key questions:**

- What to change?
- What to change to?
- How to cause the change?

# The Project

Goal: Qualitative written thesis within the deadline









WWW.PHDCOMICS.COM

# **Project Risks**

#### **Aware of:**

20

= 7

= 3

= 0

- Timeline following
- Relevant literature
- Supervisor challenge
- Multitasking
- Fear and panic
- Procrastination



# **Project Risks**

#### **Predictable:**

**=** 0


-

= 3

= 0

< 0</p>
< 0</p>
< 0</p>

- Find a job
- Computer errors
- Holliday and vacation



#### **Unpredictable risks:**

- Illness of any kind
- Family problems

#### **Time Buffers**

# What is?

Extra time added into a time estimate to keep a project on track

#### Types:

= 3

- Project Buffer whole project
- Feeding Buffers for each task that feeds into the critical chain
- Resource Buffers assigned to ensure that the necessary resources will be available

# **Thinking Process Tools: CRT**

# What is CRT?

20

**=** 0

- Used to fully describe an existing situation
- Purpose: understand how the problems are related to each other
- Cause and effect relationship
- \* "if..., then..." or "if...and if..., then..."

# **Thinking Process Tools: CRT**

#### **Undesirable effects**

211

= 0

20

20

**S** III

**50** 

**30** 

- lack of necessary literature
- \* reading too much, no writing
- difficulties starting the process
- supervisor issue
- ignore the Gantt chart (Parkinson syndrome)
- lack of time
- not focused
- student syndrome
- bad multitasking, confusing priorities
- fear and panic
- computer failure

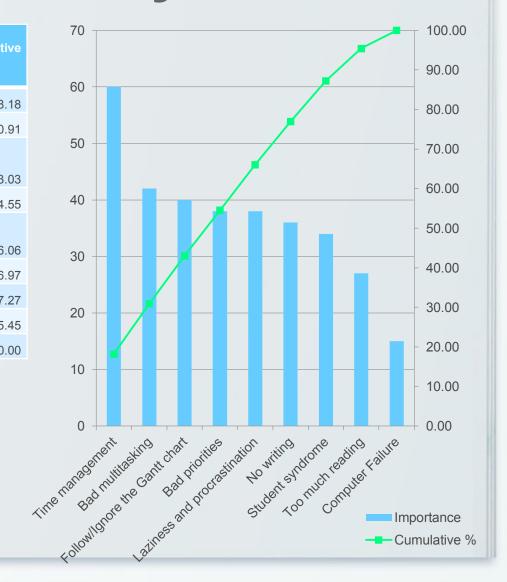
**Thinking Process Tools: CRT** 

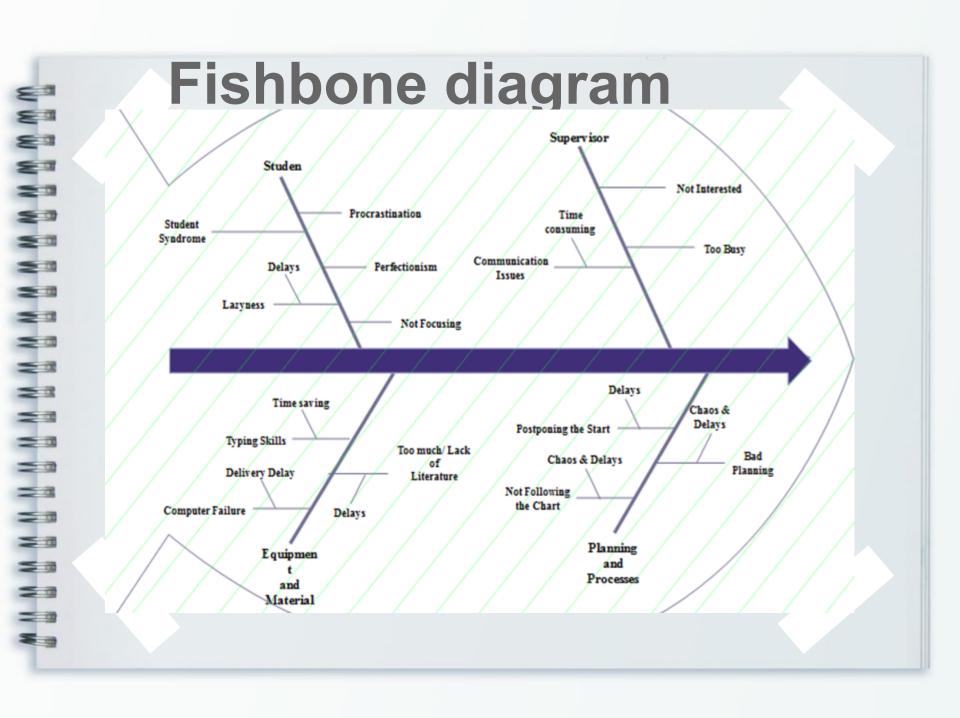


# **Pareto Analysis**


UDE	Importance	Cumulat ive Count	%	Cumulative %
Time management	60	60	18.18	18.18
Bad multitasking	42	102	12.73	30.91
Follow/Ignore the Gantt chart	40	142	12.12	43.03
Bad priorities	38	180	11.52	54.55
Laziness and procrastination	38	218	11.52	66.06
No writing	36	254	10.91	76.97
Student syndrome	34	288	10.30	87.27
Too much reading	27	315	8.18	95.45
Computer Failure	15	330	4.55	100.00

S 0





#### Conclusion



**S** 0

THE LIGHT AT THE END OF THE THESIS.

> CAN YOU SEE IT?


phd.stanford.edu/

### Suggestions

Time management

= 3

= 0



### Suggestions

Self improvement

20 20 20

= 0

= 0

**S** m

I want to do it all. I also want to do absolutely nothing.

NOTETOSELFBLOG.COM

# Suggestions

Reward system

20

= 0

**50** 

Level of satisfaction Rewards



#### Conclusion



#### **Benefits:**

20

0

**=** 0

- Delivery in time of a qualitative thesis
- Process: less stressful & smoother
- Workload equally distributed

