Operation Management (OM) Introduction

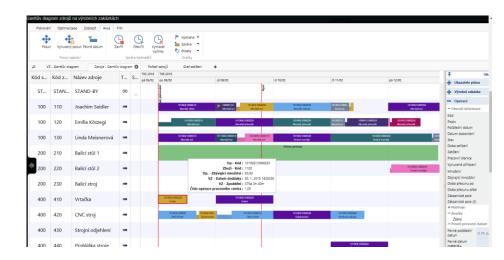
Ing.J.Skorkovský, CSc, Department of Corporate Economy FACULTY OF ECONOMICS AND ADMINISTRATION Masaryk University Brno Czech Republic

Coordinates (will be part of OM Intro as well)

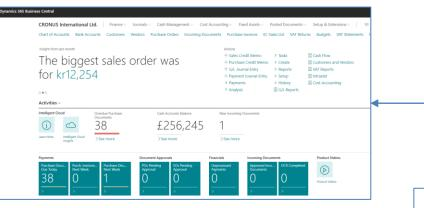
- Lecturer : Ing. Jaromír Skorkovský, CSc.
 - Department of Corporate Economy (5th floor)
 - <u>miki@econ.muni.cz</u>
 - +420 731113517
- Study material : will be updated regularly after every lesson (is.muni.cz and Interactive Syllabi)
- So far there is a lot of material there but mind you that nearly every part will be slightly or more heavily modified this year. So the correct material will have at the end of its name specification ...20YY mmdd e.g. 20YYMMDD if not specified otherwise in advance (e.g. 20210920)
- Attendance : seminar and lectures are obligatory see subject specification (is.muni.cz) first vital condition to be admitted to exam !!!!)
- Excuses : if serious reason emerges- only written form is accepted
- **Seminar work** : will be assigned after some theory will be presented. Accepted seminar work is the second condition to be admitted to an exam. Assign time: 10.11.2021
- **Tuition plan :** at the **end** of this slide show
- Name of the tuition plan file : Tuition plan for AOPR_20YYMMDD
- For the case of normal contact teaching : AOPR: P312 (308)- every monday on16:00 and VT206 and every Wednesday on 12:00
- In case of online teaching during a pandemic : MS TEAMS

Tutor experiences from latest projects

- ITEC Johannesburg
- Peter Paper Johannesburg (<u>https://www.peterspapers.co.za/</u>)
- Training of personel for Navertica South Africa
- SW localisations
 - Boltrics (Warehouse Management)
 - Planner One (Ortems)

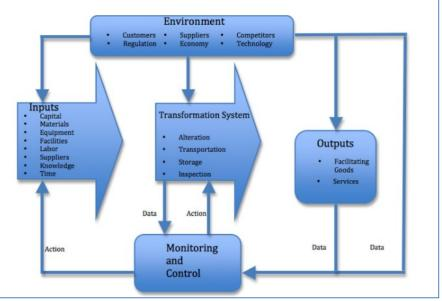


Principles

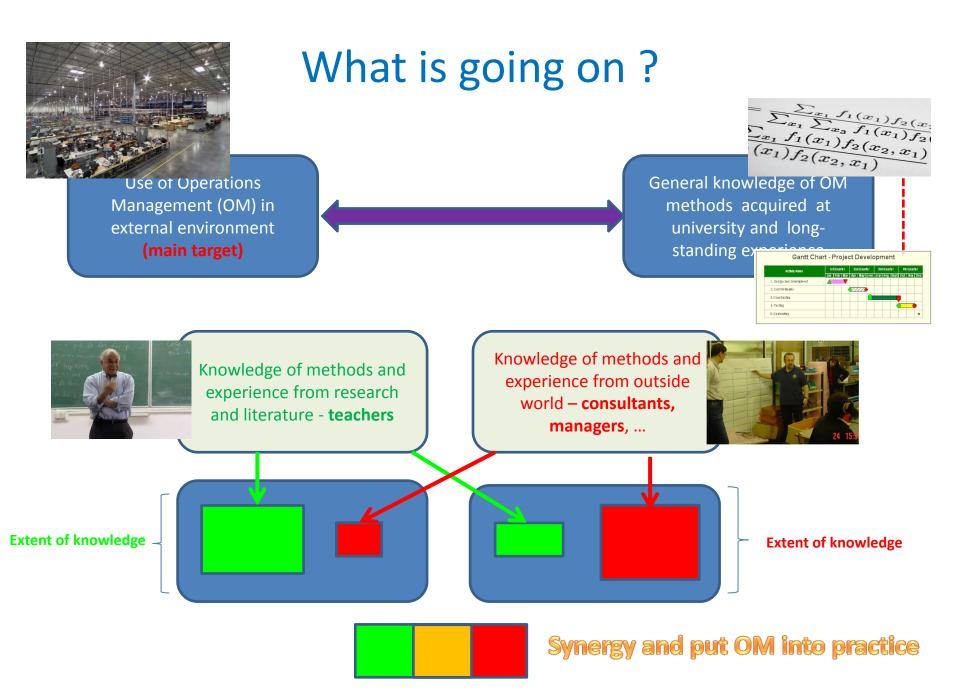


Information technology

Management philosophy



Feedback



OM all around us

OM is the management of all processes used to design, supply, produce, and deliver valuable goods and services to customers



Selected OM methods, which will be kicked around as time will move on

- Theory of Constraints (TOC) -(AOPR)
- Balanced Scorecard -(AOPR)
- Project Management methods (Critical Chain) (AOPR)
- Material Requirement Planning (MRP) and Just-in-Time principles -(more in detail live in ESP MS Dynamics NAV 2018w1 or MS Dynamics 365 Business Central)
- Advanced Planning and Scheduling (APS) (AOPR only basics)
- Six Sigma quality management (AOPR- reason -> JIT introduction)
- Boston matrix and PLC, SWOT and Magic Quadrant Matrices -(AOPR)
- Little's Law (relations between WIP, Throughput and Cycle time) -(AOPR)
- Linear programming optimization prinicples- (AOPR)
- Yield Management (AOPR)
- Kepner-Tregoe (support of decision making) (AOPR)
- Decision trees -(AOPR)
 WIP=Work in Progress, APS=Advanced Planning and Scheduling
 PLC=Product Life Cycle

Some tools which have to be used

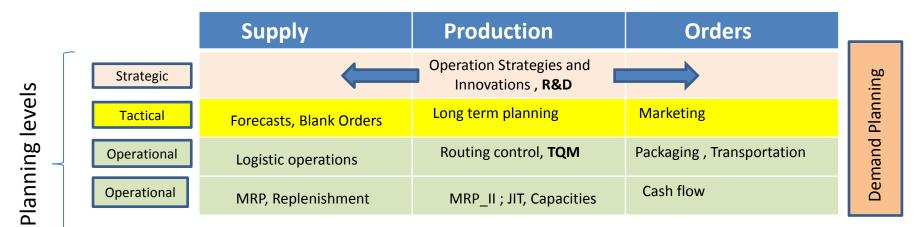
- **ERP**-Enterprise Resource Planning (MS Dynamics NAV 2018w1 or MS Dynamics 365 Business Central)
 - Necessary installation, handling, and system setup-prinicples
 - Inventory Items Transports Availability of components (items)
 - Purchase dealing with Suppliers (SCM)>Payables
 - Selling dealing with Customers-> Reveivables
 - Payment bank operations
 - Accounting basics
 - CRM- Customer Relationship Management
 - Manufacturing Planning and Shop Floor Control->WIP,COG
 - Budgets
 - Reporting

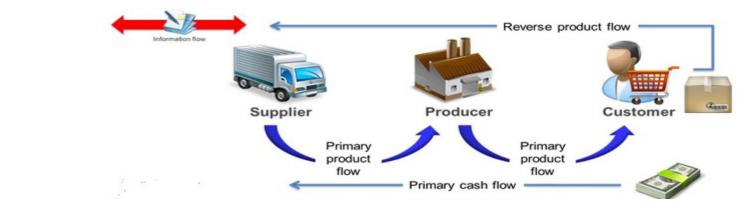
SCM=Supply Chain Management, COGS=Cost of Good Sold

ERP serves as the magnifying glass to processes...



Controlling processes in Supply Chain Management (SCM)

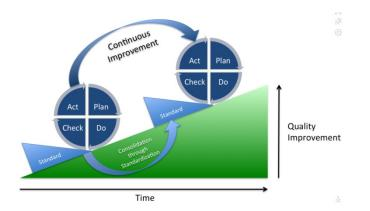




Used abbreviations : R&D – Research and Development; TQM-Total Quality Management; JIT- Just – In-Time; MRP_II-Manufacturing and Resource Planning

Used abbreviations (slide number 3): : ERP - Enterprise Resource Planning; APS – Advanced Planning and Scheduling, MRP-Material Requirement Planning

Deming cycle (based on periodicity)



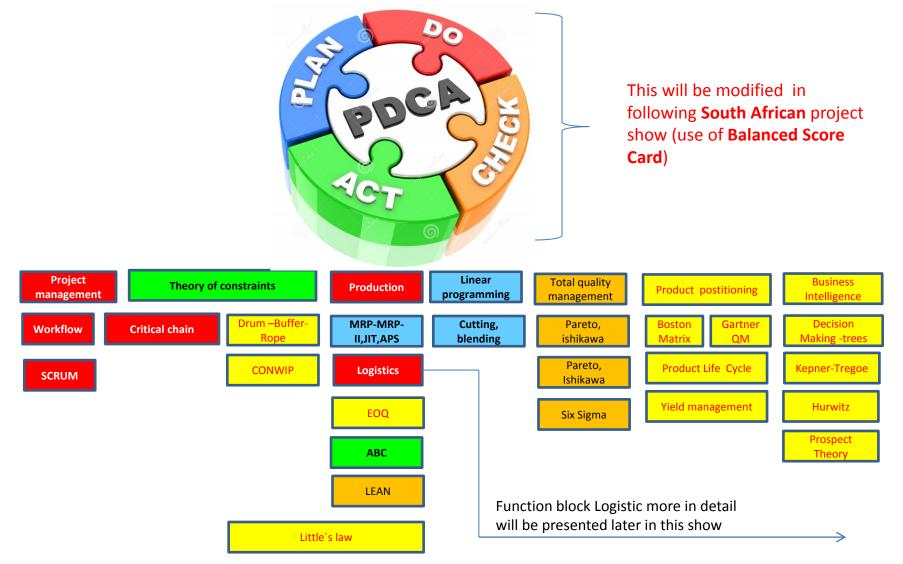
Plan: Define the problem to be addressed, collect relevant data, and ascertain the **problem's root cause** (e.g. by use of **TOC**=Theory of Constraint)

Do: Develop and implement a solution; decide upon a measurement to gauge (assess) its effectiveness.

Check: Confirm the results through **before-and-after** data comparison.

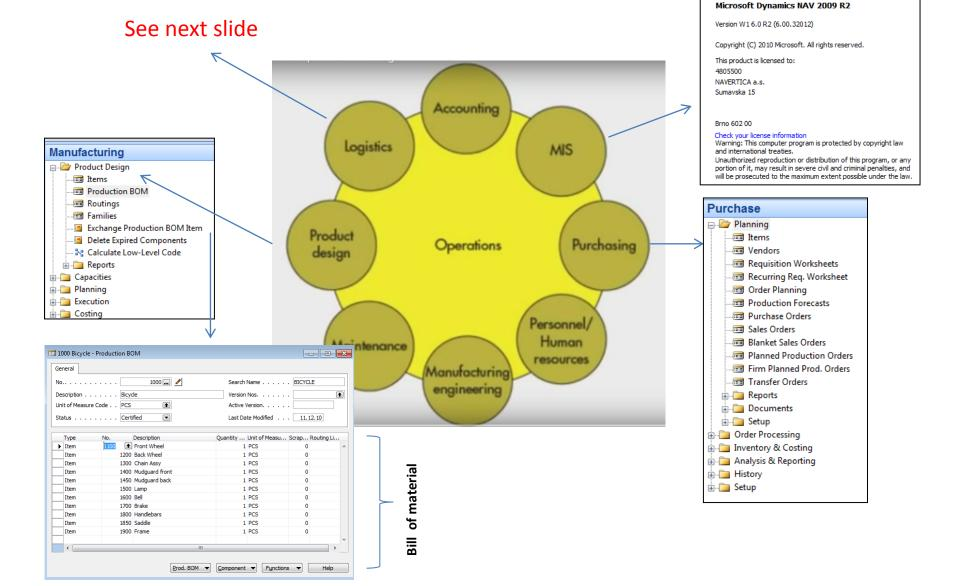
Act: Document the results, inform others about process changes, and make recommendations for the problem to be addressed in the next **PDCA** cycle.

Another PDCA angle of view

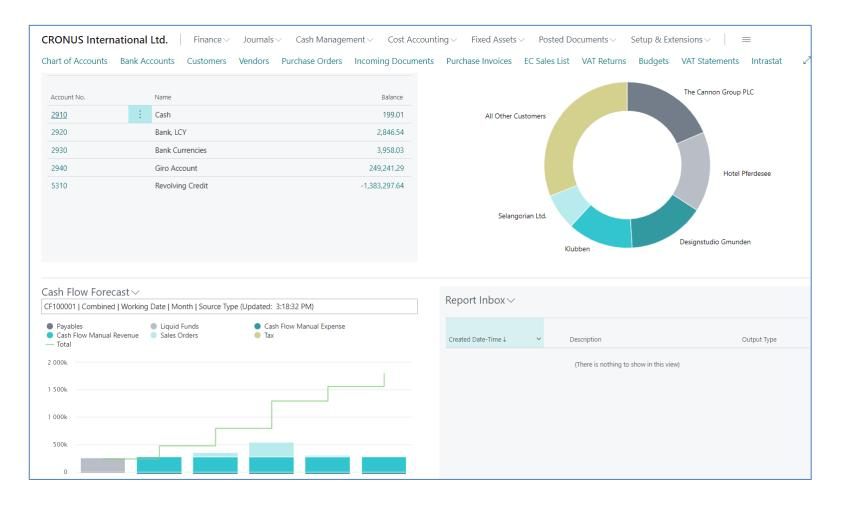


Used abbreviations : QM- Quadrant Matrix; CONWIP - Constant Work in Progress; EOQ - Economic Order Quantity ; MRP - Material Requirement Planning

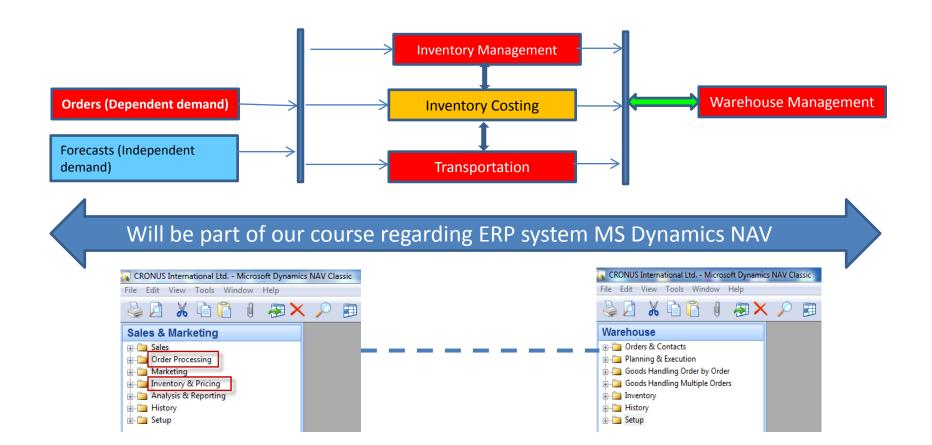
A subset of ERP-driven operations (NAV)



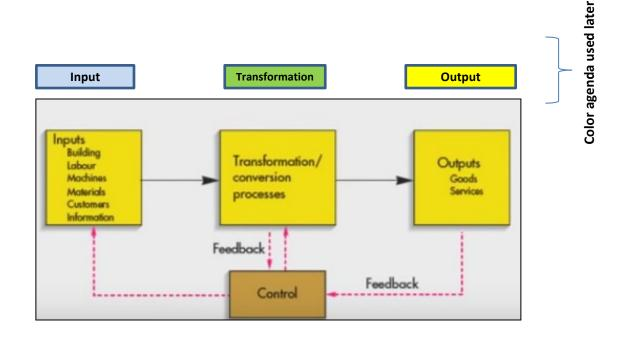
MS Dynamics 365 Business Central



Function block Logistic-simplified

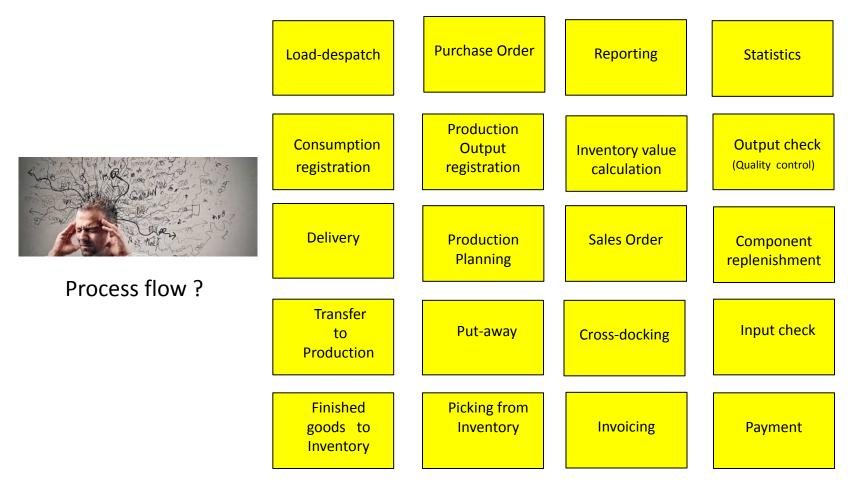


Procedures-simplified (feedback control)

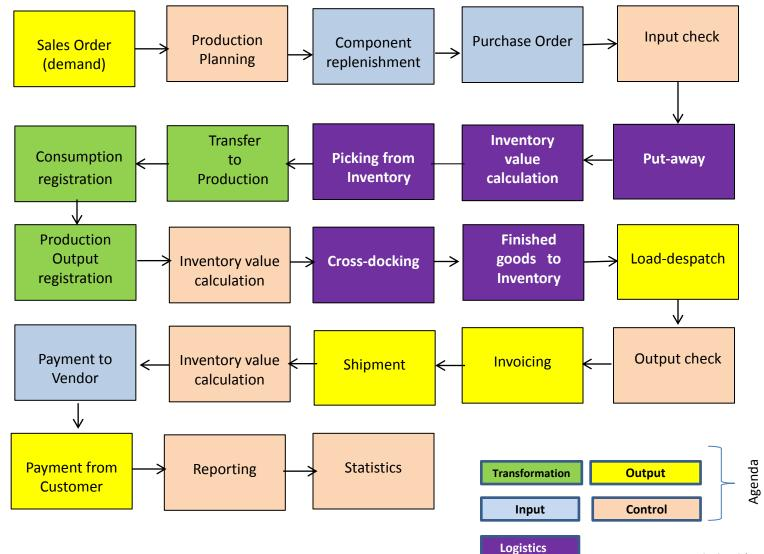


Processing (not organised set of processes, will be presented also as a introduction to project

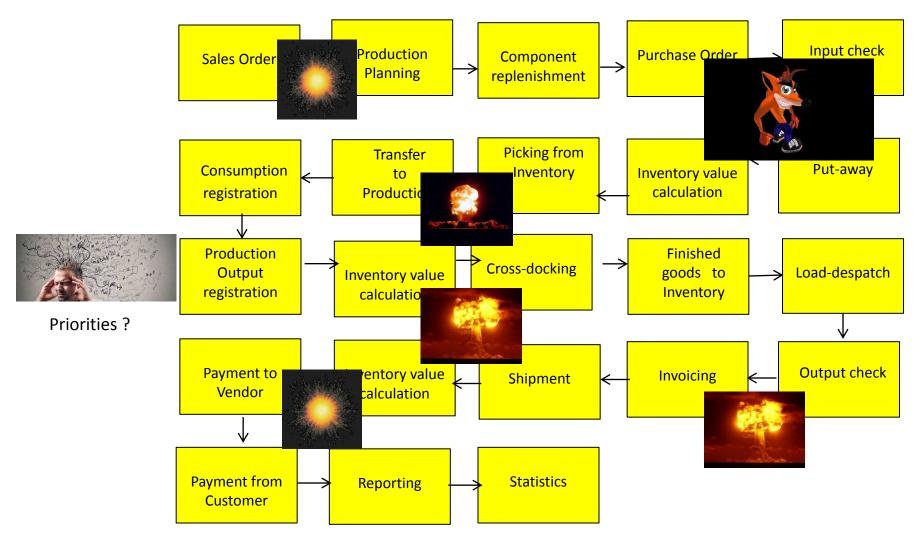
management PWP presentation later)



Your main task (to organize processes based on business logic)



Your main task (possible problems, bottlenecks, undesirable effects..)

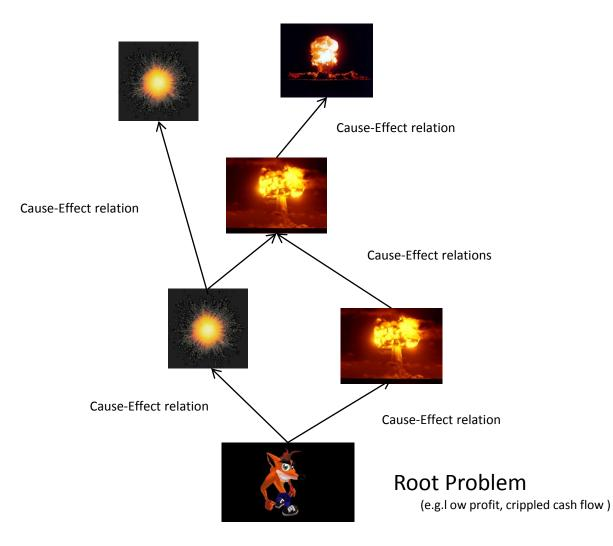


Application of TOC ->thinking tools->Current Reality Tree – first stage

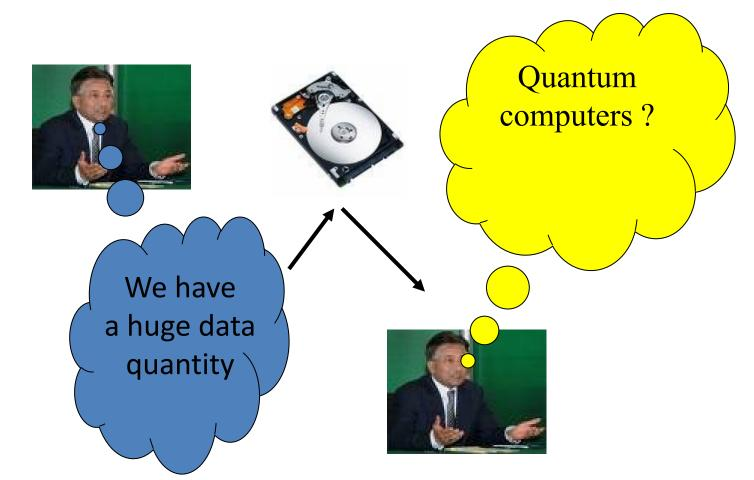
Resource : Skorkovský

Your main task

(Search - HOW ??? Measure impacts – HOW ??? and Destroy – HOW ???)



Basic problem I. (one of many)



Moore's law is the observation that the number of transistors in a dense integrated circuits doubles approximately every two years – so -> capacity of memory is going up –>applications (SW) temporarily solve such a constraint and it is still valid after more than 50 Years !!!

Big data and analysis problem

In test and measurement applications, engineers and scientists can collect vast amounts of data every second of every day.

- For every second that the Large Hadron Collider at CERN runs an experiment, the instrument can generate **40 terabytes** of data.
- For every **30** minutes that a Boeing jet engine runs, the system creates **10** terabytes of operations information.
- For a single journey across the Atlantic Ocean, a four-engine jumbo jet can create **640** terabytes of data.
- Multiply that by the more than 25,000 flights flown each day, and you get an understanding of the enormous amount of data that exists (Rogers, 2011). That's "Big Data."

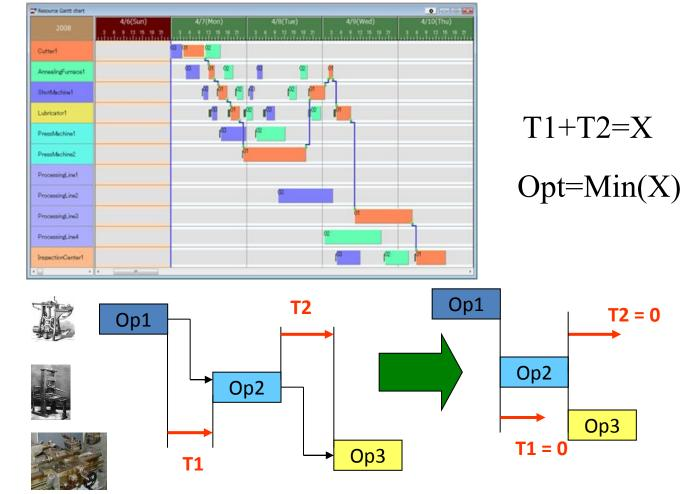


Hardon Collider-accelerator

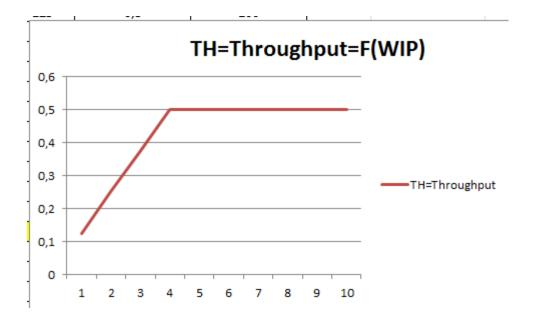
* Basic problem II. (we need reliable data)

To solve it we should use Finite capacity scheduling (APS)- will be presented later

Gantt




Basic problem III.



Will be explained in Little's law presentation (AOPR) : WIP= Work In Progress

Basic problem- colouring IV.





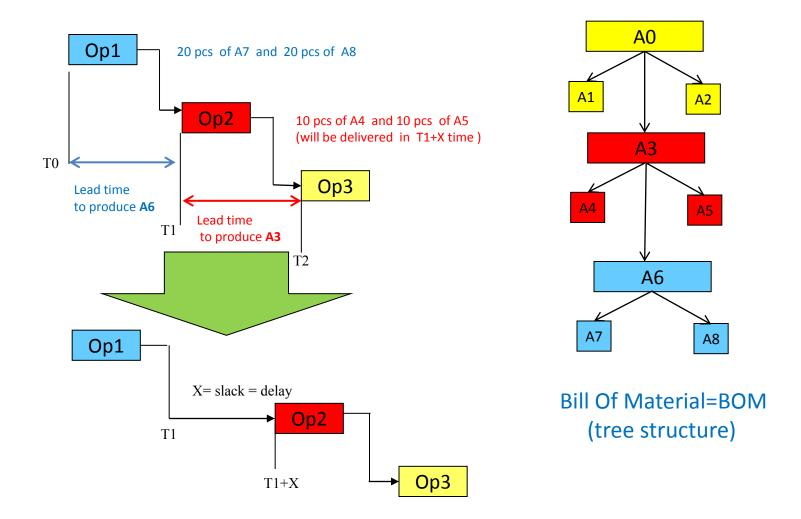
White

Black

(Black ->White, Setup time=60 minut) (White->Black, Setup time = 20 minut)

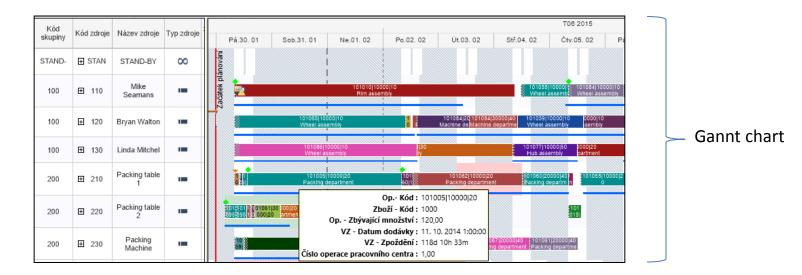
Main aim ->setup time minimization

Basic problem V-I. (availability of components)



For sake of simplicity we did not mentioned components A1 and A2 and possible delays having cause in delivery times of bad quality !!! Same with capacities of machines allocated to OP1-OP2-OP3 (due to unexpected sudden breakdowns)

Basic problem V-II. (availability of components and capacity)



Prod. Order Routing Type to filter (F3) Prod. Order No.								
							Filter: Firm Planned • 101005 • 10000 • 1	
Operati No.	Туре	No.	Description	Starting Date-Time	Ending Date-Time	Setup Time	Run Time Material Fixed Date	
10	Work Center	100	Wheel assembly	18. 8. 2014 14:41	22. 8. 2014 8:31	110	12 23. 8. 2014 0:00	
20	Work Center	200	Packing department	27. 8. 2014 8:31	1. 9. 2014 14:46	15	15 10. 9. 2014 0:00	
30	Work Center	300	Painting department	1. 9. 2014 14:46	4. 9. 2014 10:46	10	20	
40	Work Center	400	Machine department	4. 9. 2014 11:11	5. 9. 2014 12:21	10	8	

APS result ->18.8.->23.8. a 27.8.->10.9 APS = Advanced Planning and Scheduling result

Basic problem VI-I. (budget exceeded)

🖬 2012 - Budget	
General Filters Options	
Budget Name	
Show as Lines G/L Account	
Show as Columns Period	

Code	Name	Budgeted Amount	26.03.12	02.04.12	
8100	Building Maintenance Expenses				
8110	Cleaning	1 160,00	1 000,00		
8120	Electricity and Heating	1 120,00	1 000,00		
8130	Repairs and Maintenance	1 160,00	1 000,00		
8190	Total Bldg. Maint. Expenses	3 440,00	3 000,00		
8200	Administrative Expenses				
8210	Office Supplies	510,00	500,00		
8230	Phone and Fax	800,00	800,00		
8240	Postage	1 390,00	1 200,00		
8290	Total Administrative Expenses	2 700,00	2 500,00		
8300	Computer Expenses				
8310	Software	1 000,00	1 000,00		
			•	III	Þ
7 31 3	12 = ()	Balance	Functions	✓ Help	

* Basic problem VI-II. (budget exceeded)

🗊 1015 London Postmaster - Purchase Invoice	Creation of the actual costs figures
General Invoicing Shipping Foreign Trade E-Commerce	
No 1015	Posting Date
Buy-from Vendor No 10000 🖈	Document Date 26.03.12
Buy-from Contact No CT000066	Vendor Invoice No Miki-0983
Buy-from Vendor Name . London Postmaster	Order Address Code
Buy-from Address 10 North Lake Avenue	Purchaser Code RL 👔
Buy-from Address 2	Campaign No
Buy-from Post Code/City N12 5XY 🗈 London 主	Responsibility Center LONDON
Buy-from Contact Mrs. Carol Philips	Assigned User ID
	Status Open

	Туре	No.	Description	Location Code	Quantity	Unit of Measure	Direct Unit Cost Excl	Line Amount Exd. VAT	Line Disco	Qty. to Assign	
	G/L Ac	8110	Cleaning		10	HOUR	100,00	1 000,00			*
	G/L Ac	8120	Electricity and Heating		20	HOUR	200,00	4 000,00			
	G/L Ac	8130	Repairs and Maintenance		30	HOUR	300,00	9 000,00			
	G/L Ac	8210	Office Supplies		10	HOUR	100,00	1 000,00			
	G/L Ac	8230	Phone and Fax		20	HOUR	200,00	4 000,00			
▶	G/L Ac	8240	Postage		30	HOUR	300,00	9 000,00			
⊢											
	•									Þ	Ŧ

Ŧ

Invoice

Line 🔻

Functions -

Help

* Basic problem VI-III. (budget exceeded)

📰 G/	/L Bala	nce/Bi	udget								
Opt	tions										
Dat	te Filter	·	01.03.1231.03.12	Budget Filter 2012 👔							
Dep	partmer	nt Filter	••••	Closing Entries Include 💌							
Pro	ject Filt	ter									
								Balance/Budget		Budge	Budgeted
	No.	N	lame		I De	ebit Amount	Credit Amount	(%)	Debit Amount		
	8	8100	Building Maintenance Expenses		I						
►		8110	Cleaning		I	1 000,00	- 1	100,0	1 000,00		1 000,00
		8120	Electricity and Heating		I	4 000,00		400,0	1 000,00		1 000,00
		8130	Repairs and Maintenance		I	9 000,00		900,0	1 000,00		1 000,00
	1	8190	Total Bldg. Maint. Expenses		I	14 000,00		466,7	3 000,00		3 000,00
	8	8200	Administrative Expenses		I						
		8210	Office Supplies		I	1 000,00		200,0	500,00		500,00
		8230	Phone and Fax		I	4 000,00		500,0	800,00		800,00
		8240	Postage		I	9 000,00		750,0	1 200,00		1 200,00
	1	8290	Total Administrative Expenses		I	14 000,00	×	560,0	2 500,00		2 500,00
	1	8300	Computer Expenses		I			S			
		8310	Software		I				1 000,00		1 000,00
1	1 7 31 3 12 ± I···I····I Functions Help										