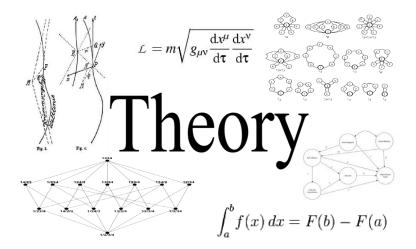
PA160: Net-Centric Computing II. Specification and Verification of Network Protocols

Vojtěch Řehák


Faculty of Informatics, Masaryk University


Spring 2013

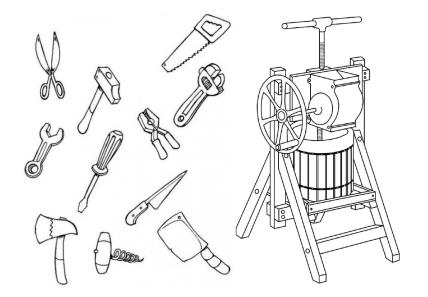
Theory











Theoretical Results as Tools for Users

Formal Models - what are they good for

The basic concept is a *model* of system (i.e. the object we work with).

thought handling

- individual approach (intra-brain) to grasp it
- documentation (inter-brain) to pass it on

automatic/computer processing (comparing model to specification)

- testing
- simulation
- symbolic execution
- static analysis
- model checking
- equivalence checking
- theorem proving

natural language vs. formal language

freedom in writing human resources restrictions in writing

automatic methods

Formal Models in Specification

natural language vs. formal language

freedom in writing ↓ human resources ↓

- restrictions in writing
- automatic methods

nothing \leq text \leq structured text \leq text with formal "pictures" \leq formal description with informal comments \leq complete formal description

Formal Models in Specification

natural language vs. formal language

freedom in writing human resources in writing in wr

nothing \leq text \leq structured text \leq text with formal "pictures" \leq formal description with informal comments \leq complete formal description

Goal: Find an appropriate level of abstraction and keep it.

Formal Models in Specification

natural language vs. formal language

freedom in writing
restrictions in writing
human resources
automatic methods

nothing \leq text \leq structured text \leq text with formal "pictures" \leq formal description with informal comments \leq complete formal description

Goal: Find an appropriate level of abstraction and keep it.

"What will be the model used for?"

Map - Abstraction Example



Find Pardubice or directions from Brno to Liberec.

source:www.mapy.cz

Vojtěch Řehák (FI MU)

Specification and Verification

Map - Abstraction Example



Find Pardubice or directions from Brno to Liberec.

source:www.mapy.cz

Map - Abstraction Example

"Model has to suit its purpose!"

Only relevant information are presented; no more, no less.

Outline

Models we will talk about:

- Message Sequence Charts (MSC)
- Specification and Description Language (SDL)
- Petri nets
- Queueing theory

What they can be used for?

- modelling
- specification
- analysis
- simulation
- testing
- partial implementation

"What is the problem of distributed systems?"

Distributed Systems – Key characteristics (Déjà vu)


Key Characteristics of Distributed Systems:

- Autonomicity there are several autonomous computational entities, each of which has its own local memory
- Heterogeneity the entities may differ in many ways
 - computer HW (different data types' representation), network interconnection, operating systems (different APIs), programming languages (different data structures), implementations by different developers, etc.
- **Concurrency** concurrent (distributed) program execution and resource access
- No global clock programs (distributed components) coordinate their actions by exchanging messages
 - message communication can be affected by delays, can suffer from variety of failures, and is vulnerable to security attacks
- Independent failures each component of the system can fail independently, leaving the others still running (and possibly not informed about the failure)
 - How to know/differ the states when a network has failed or became unusually slow?
 - How to know if a remote server crashed immediately?

Vojtěch Řehák (FI MU)


Specification and Verification

Distributed Systems



World is distributed

Distributed Systems



World is distributed



Human way of thinking is sequential

Distributed vs. Local

SDL Specification Description Language

ITU-T Z.100


MSC Message Sequence Chart

ITU-T Z.120


Distributed vs. Local

SDL Specification Description Language

MSC Message Sequence Chart



models of components



communication model

Message Sequence Chart (MSC)

international standard of ITU-T, Z.120

- 1993 first version of Z.120 recommendation
- . . .
- 2011 current version of Z.120 recommendation
- all documents of the current version:
 - Z.120 Message Sequence Chart (MSC)
 - Z.120 Annex B Formal semantics of message sequence charts
 - Z.121 Specification and Description Language (SDL) data binding to Message Sequence Charts (MSC)

international standard of ITU-T, Z.120

- 1993 first version of Z.120 recommendation
- . . .
- 2011 current version of Z.120 recommendation
- all documents of the current version:
 - Z.120 Message Sequence Chart (MSC)
 - Z.120 Annex B Formal semantics of message sequence charts
 - Z.121 Specification and Description Language (SDL) data binding to Message Sequence Charts (MSC)

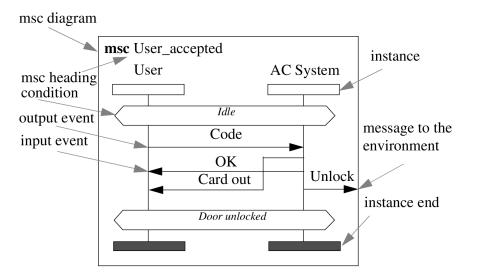
It formally defines both textual and graphical form.

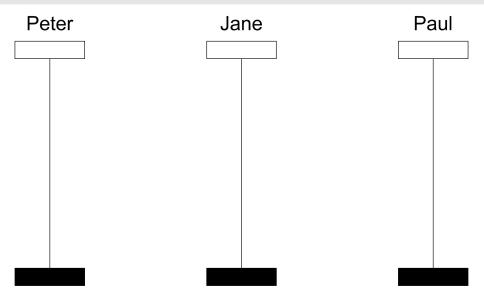
MSC is a similar concept to UML Sequence Charts.

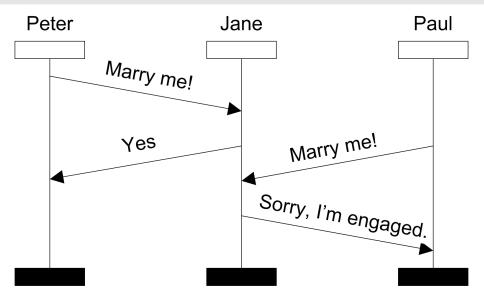
A trace language for the specification and description of the communication behaviour by means of message exchange.

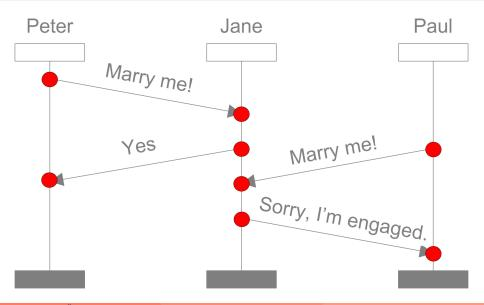
Describes

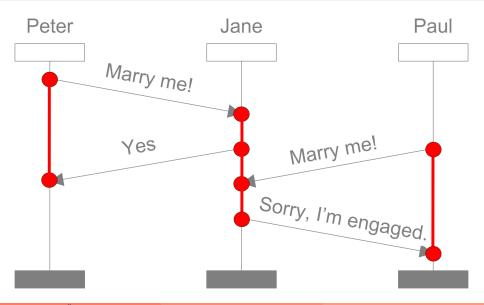
- communicating processes,
- communication traces,
- message order,
- time information (timeouts, constraints),
- high-level form for set of traces.







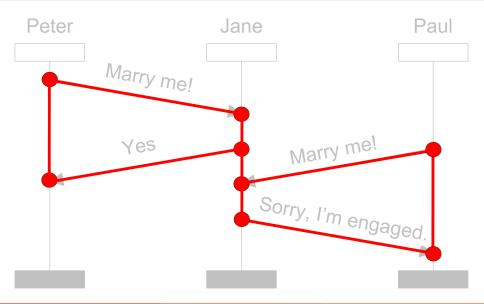




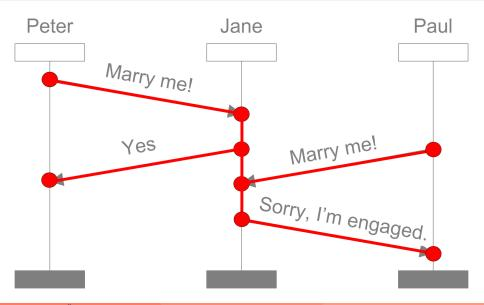
Vojtěch Řehák (FI MU)

Specification and Verification

MSC - Visual Order



MSC - Visual Order - Hasse Diagram





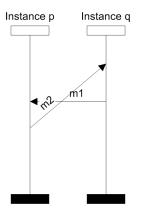
What is an unwanted behaviour/property?

What is an unwanted behaviour/property?

Fundamental problems in the specified model, e.g. an implementation of the model does not exist in the given environment.

Acyclic/Cyclic property

cyclic dependency among events

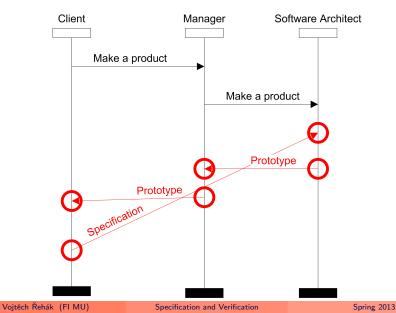


unrealizable in any environment

Vojtěch Řehák (FI MU)

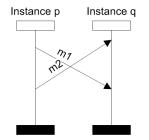
Specification and Verification

$\mathsf{Acyclic}/\mathsf{Cyclic} \text{ property}$

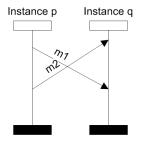


013 21 / 94

overleaping messages

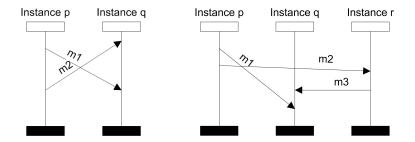


overleaping messages



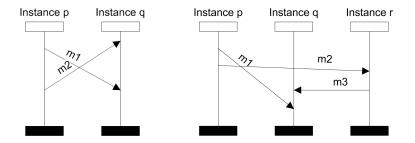
unrealizable in an environment preserving message order

overleaping messages



unrealizable in an environment preserving message order

overleaping messages



unrealizable in an environment preserving message order

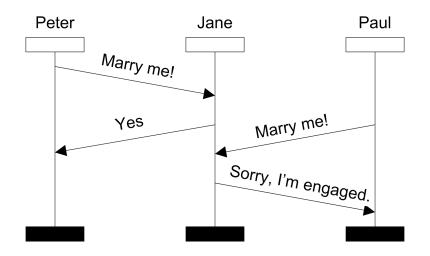
realizable in an environment with P2P channels but unrealizable in case of one global channel

Vojtěch Řehák (FI MU)

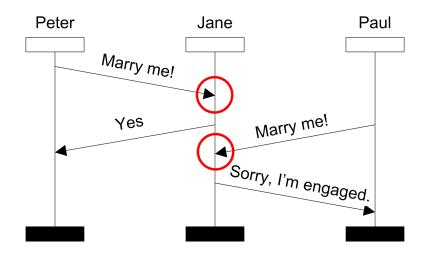
Specification and Verification

Spring 2013 22 / 94

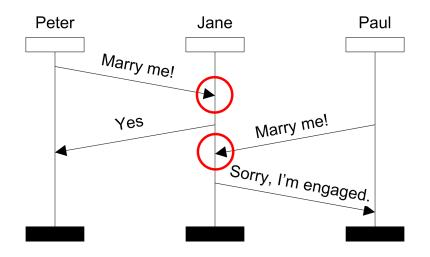
Race Condition



Race Condition



Race Condition



Informally, race is when some receive event can come earlier.

Vojtěch Řehák (FI MU)

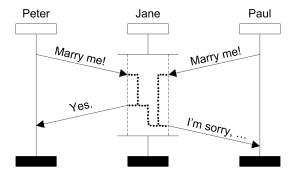
Specification and Verification

Solution #1 - Coregion Construction

Let us demonstrate that some events are not ordered.

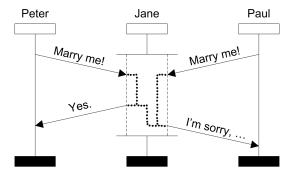
Solution #1 - Coregion Construction

Let us demonstrate that some events are not ordered.



Solution #1 - Coregion Construction

Let us demonstrate that some events are not ordered.

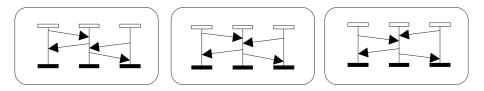


Events in a *coregion* are not order; except for the event related by *general ordering*.

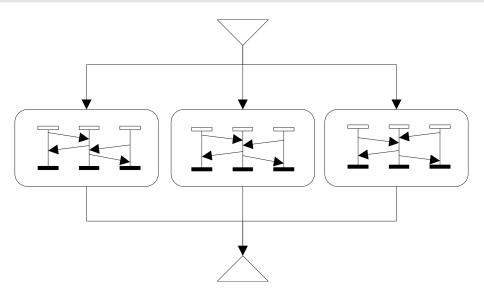
Vojtěch Řehák (FI MU)

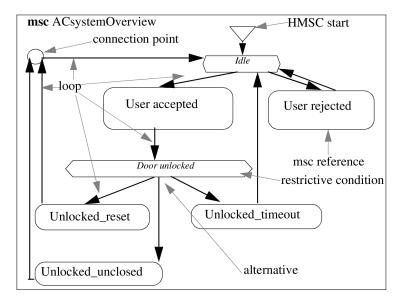
Specification and Verification

Solution #2 - List/set of all possibilities

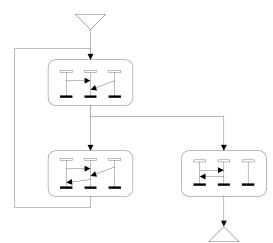


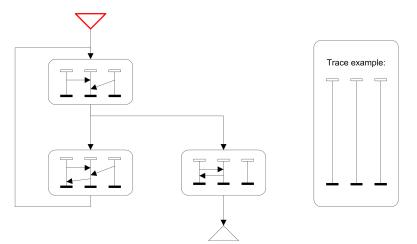
High-Level MSC (HMSC)

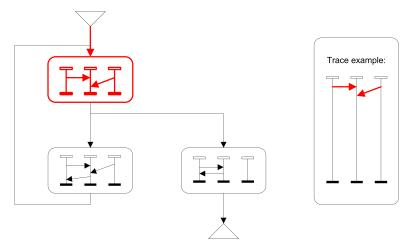


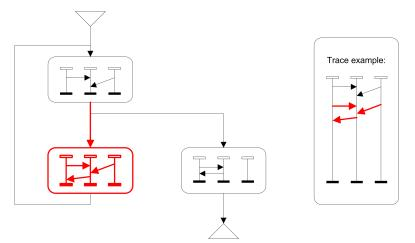


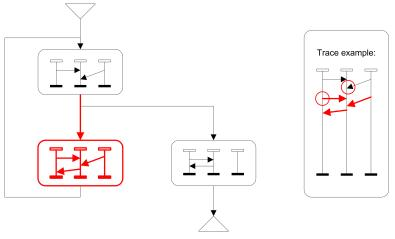
Vojtěch Řehák (FI MU)






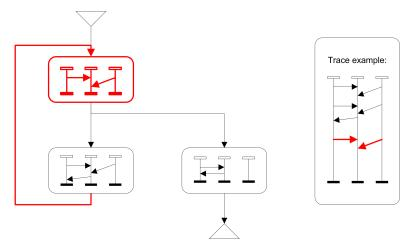


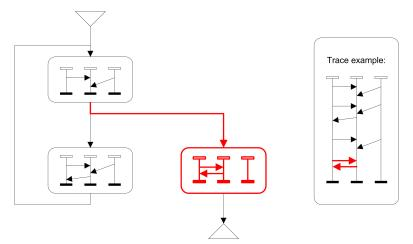


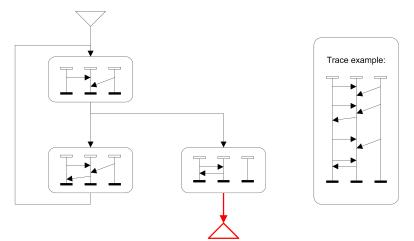


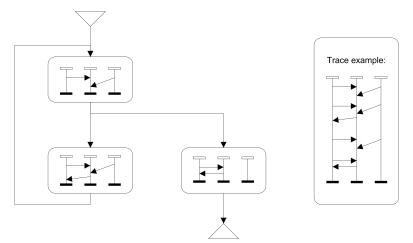
these events are not ordered!



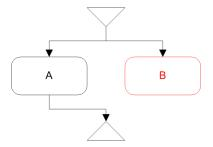




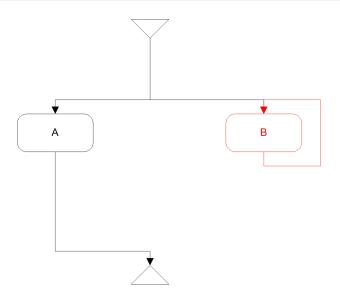




Deadlock Property



Livelock Property



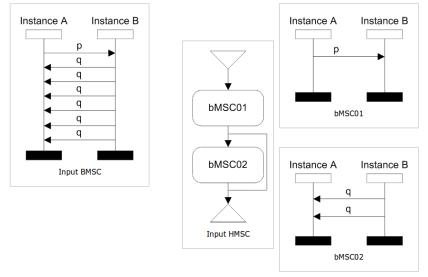
Vojtěch Řehák (FI MU)

Membership

Is a given MSC included in a given HMSC?

Membership

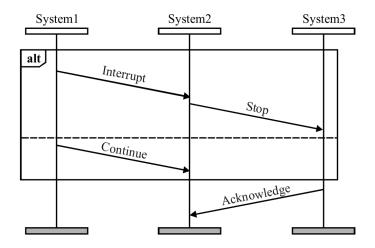
Is a given MSC included in a given HMSC?




Vojtěch Řehák (FI MU)

Specification and Verification

Inline Expressions

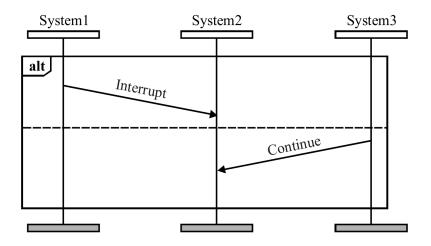


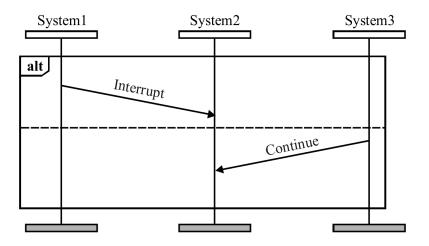
Inline Expressions



Other inline expression types: **opt**, **loop** $\langle m, n \rangle$, **exc**, **seq**, **par**.

Vojtěch Řehák (FI MU)

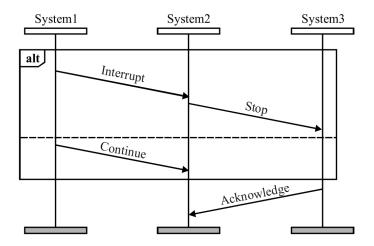


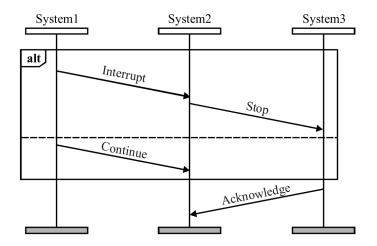


System3 does not know which alternative has been chosen.

Vojtěch Řehák (FI MU)

Specification and Verification





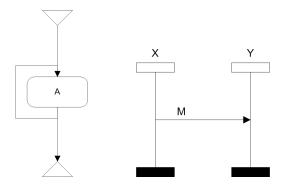
 $\operatorname{System3}$ does not know which alternative has been chosen.

Vojtěch Řehák (FI MU)

Specification and Verification

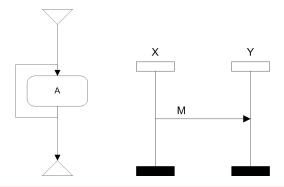
Universal Boundedness

What is the size of input buffer of Y that will never overflow?



Universal Boundedness

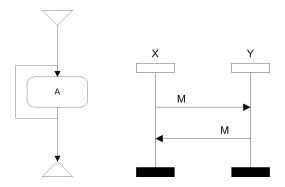
What is the size of input buffer of Y that will never overflow?



Every finite input buffer of Y can overflow.

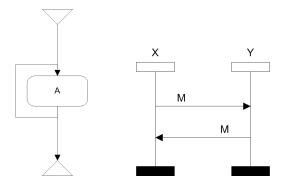
Universal Boundedness

What is the size of input buffer of Y that will never overflow?



Universal Boundedness

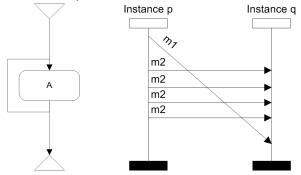
What is the size of input buffer of Y that will never overflow?



Buffers of size 1 will never overflow.

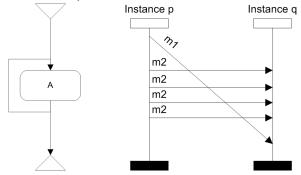
Existential Boundedness

The system deadlocks in case of FIFO channels (and FIFO buffers). What is the size of non-FIFO buffer needed to avoid deadlock (in case of FIFO channels)?



Existential Boundedness

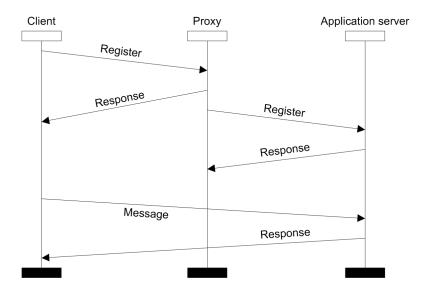
The system deadlocks in case of FIFO channels (and FIFO buffers). What is the size of non-FIFO buffer needed to avoid deadlock (in case of FIFO channels)?



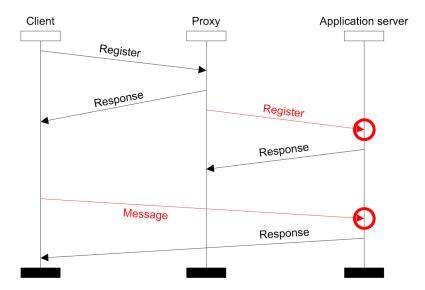
Buffer of size 2 suffices to avoid deadlock. Or one buffer for each message label (type).

Vojtěch Řehák (FI MU)

Race Condition - Solution #3 - Time Constraints



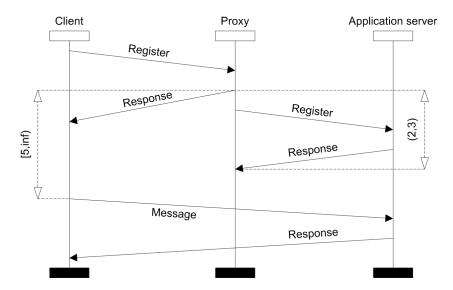
Race Condition - Solution #3 - Time Constraints



Vojtěch Řehák (FI MU)

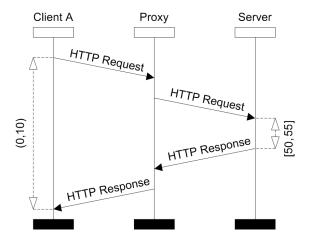
Specification and Verification

Race Condition - Solution #3 - Time Constraints



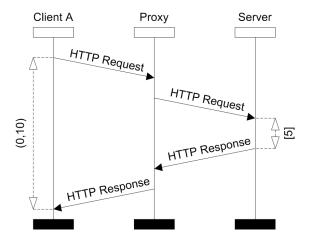
Time Consistency

Are the given time conditions consistent?



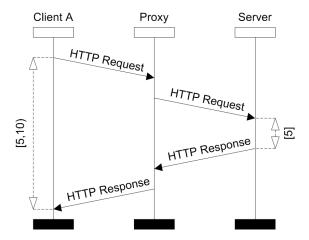
Time Tightening

Some time conditions can be tightened.

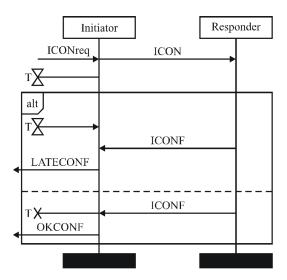


Time Tightening

Some time conditions can be tightened.



Timers



Vojtěch Řehák (FI MU)

MSC - Summary

Basic MSC

- instances
- messages
- send events
- receive events
- conditions
- coregions
- general ordering
- inline expressions
- time constraints
- timers

High-level MSC (HMSC)

- start node
- end node
- reference nodes
- connection points
- lines
- conditions
- time constraints

MSC - Properties

- Acyclic property
- FIFO property
- Race Condition
- Deadlock
- Livelock
- Membership
- Nonlocal Choice
- Universal Boundedness
- Existential Boundedness
- Time Race Condition
- Time Consistency
- Tighten Time

MSC - Goals

What MSC is good for?

Both human and computer readable formalizm for:

- basic behaviour demonstration (use cases),
- high level system behaviour description,
- test case specification, and
- (test) log visualization.

MSC - Goals

What MSC is good for?

Both human and computer readable formalizm for:

- basic behaviour demonstration (use cases),
- high level system behaviour description,
- test case specification, and
- (test) log visualization.

What MSC is NOT good for?

detailed specification (before implementation), hierarchical structure of communicating entities, implementation details (primitives for communication, detailed data manipulation), etc.

MSC - Tools

Mesa

- academic tool
- local choice and time checkers

MSCan

- academic tool
- only textual input
- some checkers

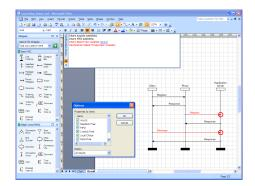
IBM Rational, SanDriLa SDL, Cinderella SDL

Sequence Chart Studio (SCStudio)

- MS Visio addon
- drawing, import, export
- checkers for all the mentioned properties

Sequence Chart Studio

MSC drawing and verification tool developed at FI MU.




http://scstudio.sourceforge.net


Distributed vs. Local

SDL Specification Description Language

MSC Message Sequence Chart



models of components



communication model

Specification Description Language (SDL)

Specification Description Language (SDL)

Specification Description Language (SDL)

international standard of ITU-T, Z.100

- 1972 Establishment of a working group for SDL
- 1976 first version of Z.100 recommendation
- . . .
- 12/2011 current version of Z.100 recommendation
- all documents of the current version:
 - Z.100 Specification and Description Language (SDL)
 - $\bullet~$ Z.100 Supplement 1 SDL+ methodology: Use of MSC and SDL
 - Z.Imp100 SDL implementer's guide
 - Z.101 SDL Basic SDL-2010
 - Z.102 SDL Comprehensive SDL-2010
 - Z.103 SDL Shorthand notation and annotation in SDL-2010
 - Z.104 SDL Data and action language in SDL-2010
 - Z.105 SDL SDL-2010 combined with ASN.1 modules
 - Z.106 SDL Common interchange format for SDL
 - Z.108 SDL Object-oriented data in SDL-2010
 - Z.109 SDL UML profile for SDL-2010

SDL - Specification Description Language

An object oriented languages for specification of applications that are

- heterogeneous,
- distributed (concurrent),
- interactive (event-driven, discrete signals), and
- real-time dependent (with delays, timeouts).

Describes

- structure (distributed components of the system),
- behaviour (instructions within the components), and
- data

of distributed systems in real-time environments.

Three representations:

SDL/GR graphical representation (human readable)

SDL/PR textual phrase representation (machine readable)

SDL/CIF common interchange format (SDL/PR with graphical information)

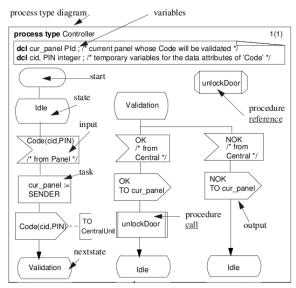
Three representations:

SDL/GR graphical representation (human readable)SDL/PR textual phrase representation (machine readable)SDL/CIF common interchange format (SDL/PR with graphical information)

In what follows, we focus on the graphical representation (SDL-GR). Basic SDL components

- system and blocks (structure)
- processes and procedures (behaviour)

$\mathsf{SDL}/\mathsf{GR} \text{ - } \mathsf{Process}$

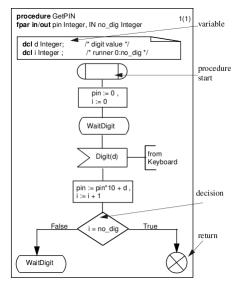


Vojtěch Řehák (FI MU)

Specification and Verification

source: TIMe Electronic Textbook v4.0 Spring 2013 50 / 94

SDL/GR - Procedure

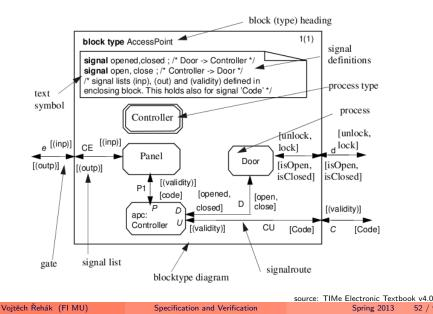


source: TIMe Electronic Textbook v4.0

Vojtěch Řehák (FI MU)

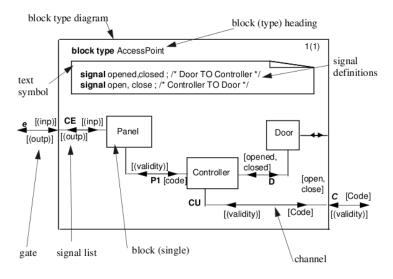
Spring 2013 51 / 94

SDL/GR - Block



52 / 94

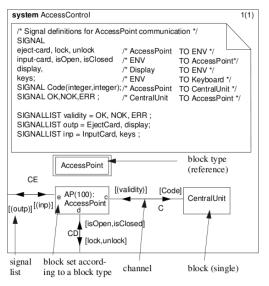
SDL/GR - Block with block structure



source: TIMe Electronic Textbook v4.0

Spring 2013 53 / 94

SDL/GR - System (the top most block)



source: TIMe Electronic Textbook v4.0

Vojtěch Řehák (FI MU)

Spring 2013 54 / 94

SDL/GR - Channels

Nondelaying channels for "immediate" message delivery (e.g., between processes within a computer).



Delaying channels for "time consuming" message delivery (e.g., between dislocated blocks).



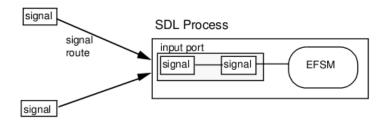
Channels can also be one-directional.

Summary of SDL Basics

- System is the top most block surrounded by environment.
 - Block consists of blocks or processes that are connected by channels.
 - expresses the hierarchical structure of the system.
 - its names are references to other objects.
- Process sends and receives messages.
 - stays in states.
 - can call procedures.
- Procedure is a subroutine that can finish.
 - does not return any value (only in variables or sent messages).

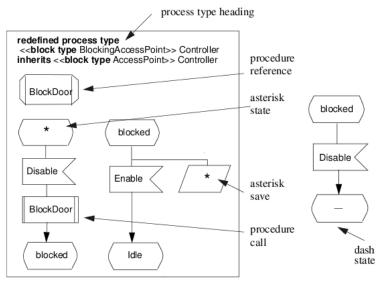
Message Exchange - Operational Semantics

- one input buffer for a process
- FIFO behaviour
- no priority queues
- signal which is unspecified in the current state is discarded



source: TIMe Electronic Textbook v4.0

Asterisk Save, Asterisk State, and Dash State



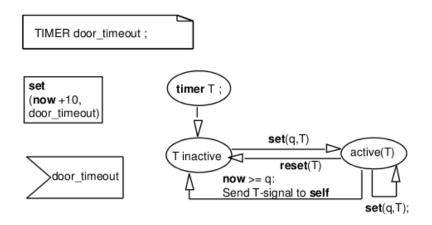
source: TIMe Electronic Textbook v4.0

Vojtěch Řehák (FI MU)

Specification and Verification

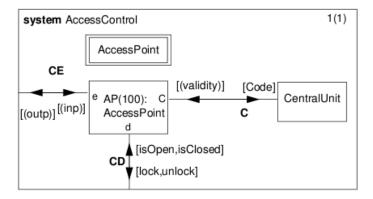
Spring 2013 58 / 94

Timer Construction



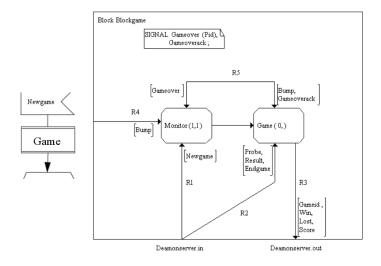
source: TIMe Electronic Textbook v4.0

Multiple Instances of a Block



source: TIMe Electronic Textbook v4.0

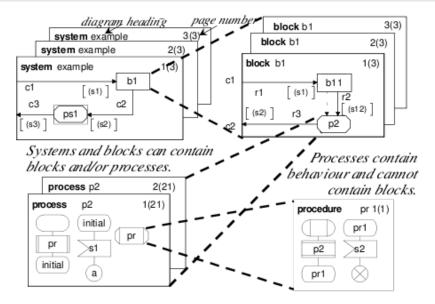
Multiple Instances of a Process



Additional SDL Constructs

- Asterisk save, asterisk state, and dash state
- Timer construction
- Multiple block instances (no dynamic creation)
- Multiple process instances (with dynamic creation and limit)
- Packages collections of related types and definitions (library)
- Subtypes
- Virtual processes
- Process type redefinition and finalization
- Inherited blocks

SDL - Overview



SDL - Goals

What SDL is good for?

SDL is designed for unambiguous **specification** of requirements and **description** of implementation of the normative requirements of **telecommunication protocol** standards.

For computer based tools to improve the process of

- specification (create, maintain, and analyze), and
- implementation (automatic code generation).

SDL - Goals

What SDL is good for?

SDL is designed for unambiguous **specification** of requirements and **description** of implementation of the normative requirements of **telecommunication protocol** standards.

For computer based tools to improve the process of

- specification (create, maintain, and analyze), and
- implementation (automatic code generation).

What SDL is NOT good for?

high level system description (what the system serves for), demonstration of good or wrong behaviour, test trace specification, implementation details (primitives for communication, detailed data manipulation), etc.

MSC and SDL in Workflow

- typical/optimal communication sequences (MSC)
- error sequences (MSC)
- optionally full specification in (HMSC)
- distributed specification (SDL)

MSC and SDL in Workflow

- typical/optimal communication sequences (MSC)
- error sequences (MSC)
- optionally full specification in (HMSC)
- distributed specification (SDL)

Formal model benefits

- (H)MSC to SDL transformation (realization)
- SDL to source code transformation (implementation)
- MSC to test case transformation
- simulation to MSC transformation (membership checking)

• . . .

SDL - Tools

IBM Rational

- from tools of Telelogic (SDT, Geode, Tau)
- drawing, import, export
- \bullet automatic implementation in C++
- simulation support

SanDriLa SDL

- MS Visio stencil
- drawing, import, export
- analyses of states in process diagrams
- open for addons

Cinderella SDL

- modelling, import, export
- analyses and simulation

Petri Nets

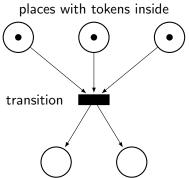
Petri Nets

Petri Nets

C. A. Petri: Kommunikation mit automaten, 1962 Basic components:

- places
- transitions
- tokens
- arcs

Marking = configuration = distribution of tokens = vector of #s of tokens in places



A transition can be fired if there is a token in each of its input places.

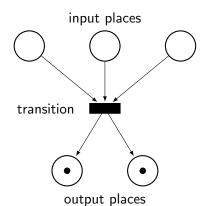
Petri Nets

C. A. Petri: Kommunikation mit automaten, 1962

Basic components:

- places
- transitions
- tokens
- arcs

Marking = configuration = distribution of tokens = vector of #s of tokens in places

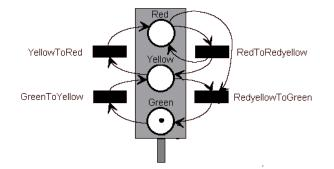


Tokens from input places are removed and new tokens are added into the output places of the fired transition.

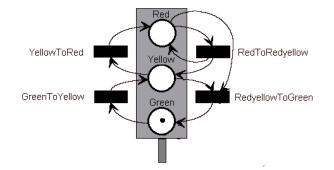
Vojtěch Řehák (FI MU)

Specification and Verification

Demonstration Example #1



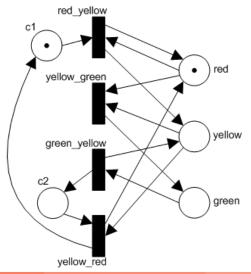
Demonstration Example #1

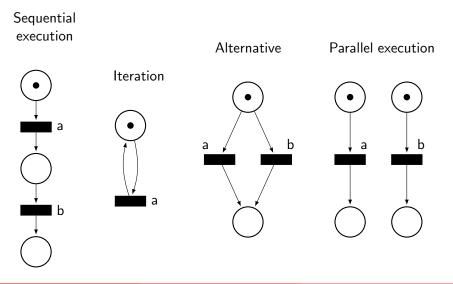


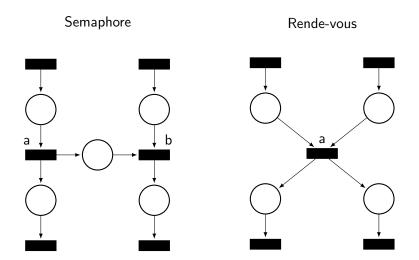
What is wrong in this example?

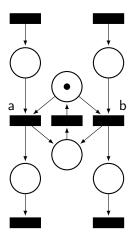
Demonstration Example #2

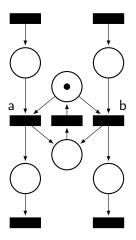
Better and a bit more complicated example.



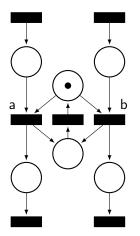


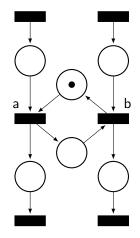




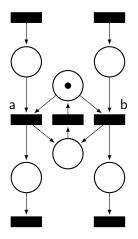


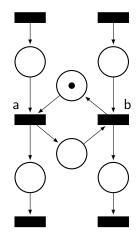
Critical section





Critical section

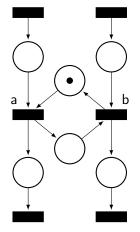


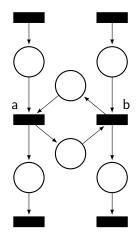


Critical section

Alternation

а b





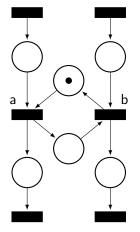
Critical section

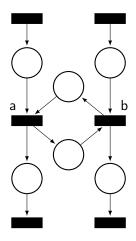
Alternation

Vojtěch Řehák (FI MU)

Specification and Verification

а b





Critical section

Alternation

Deadlock

Vojtěch Řehák (FI MU)

Specification and Verification

Different Modifications/Extensions of Petri Nets

- Condition-Event Petri nets (C-E PN)
- Place-Transition Petri nets (P-T PN)
- Coloured Petri nets
- Hierarchical Petri nets
- Timed Petri nets
- Time Petri nets
- Stochastic Petri nets

Condition-Event Petri Nets

In this case:

- places = conditions
- transitions = event

An event/transition is enabled if and only if

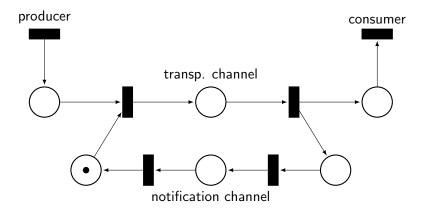
- all its pre-conditions are true and
- all its post-conditions are false.

I.e., an event occurrence negates its pre- and post-conditions.

Therefore, there is one or none token in each place.

Transition-Place Petri Nets

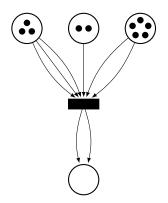
An arbitrary number of tokens in each place.

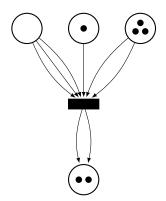


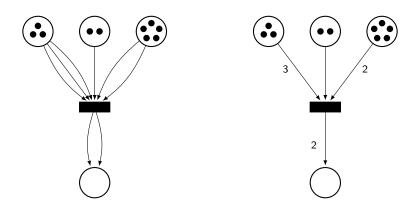
Producer-consumer model for bounded transport channel.

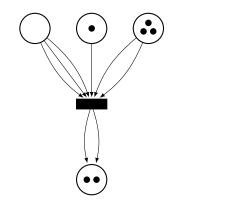
Vojtěch Řehák (FI MU)

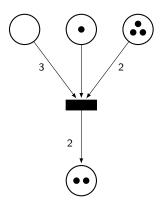
Specification and Verification











Additional Constructs - Inhibitor and Reset Arcs



An **inhibitor arc** imposes the precondition that the transition may only fire when the place is empty.

Additional Constructs - Inhibitor and Reset Arcs





An **inhibitor arc** imposes the precondition that the transition may only fire when the place is empty.

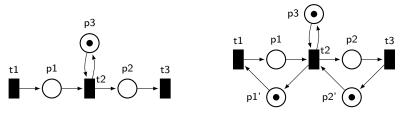
A **reset arc** does not impose a precondition on firing, and empties the place when the transition fires.

Properties of Petri nets

- reachability reachability tree or coverability tree
- bounded (safe) places
 - a place with a **bound** on the number of its tokens in all reachable markings
 - $\bullet\,$ a place is ${\bf safe}$ if the number of its tokens ≤ 1 in all reachable markings

liveness

- a transition is **live** if, from every marking, one can reach a marking where the transition is enabled
- a net is live if all its transitions are live



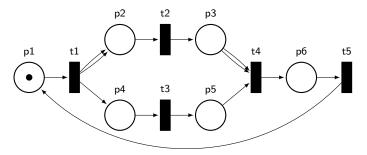
Properties of Petri nets

• p-invariant

 an invariant vector on places, i.e. a multiset of places representing weighting such that any such weighted marking remains invariant by any firing, e.g. 3 * p₁ + p₂ + p₃ + p₄ + p₅ + 3 * p₆.

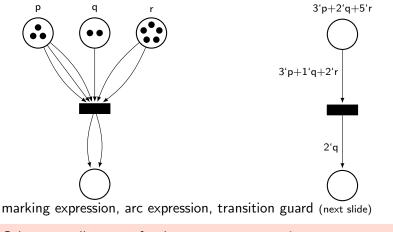
• t-invariant

• an invariant vector on transitions, i.e. a multiset of transitions whose firing leave invariant any marking, e.g. $t_1 + 2 * t_2 + t_3 + t_4 + t_5$.



Coloured Petri Nets

Different colours (classes) of tokens.

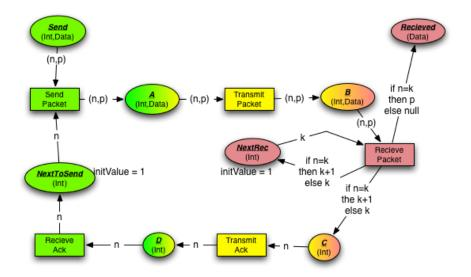


Colours usually serves for data type representation.

Vojtěch Řehák (FI MU)

Specification and Verification

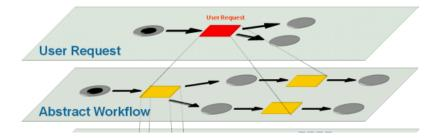
Coloured Petri Net Example



source: http://scienceblogs.com/goodmath/2007/10/colored_petri_nets.php

Specification and Verification

Hierarchical Petri Nets



source: http://www.gridworkflow.org/kwfgrid/gwes-web/

Vojtěch Řehák (FI MU)

Specification and Verification

Spring 2013 83 / 94

Time PN, Timed PN, Stochastic PN, ...

priority nets

• priorities of concurrent transitions

time (or timed-arc) nets

 tokens has its lifetime, arcs to transitions are labeled by time intervals of required ages of tokens

timed nets

• firing starts when a transition is enabled but it takes some specified time to produce output

stochastic nets

• probability distribution on time to fire (exponential, deterministic, or general distributions)

PN Tools

CPN Tools

- Coloured Petri Nets (with prioritized transitions and real time support)
- editor, simulation, analyses

Tapall

- Timed-Arc Petri Nets (with real time support)
- editor, simulation, compositional models, TCTL logic checker

TimeNET

- Coloured and Stochastic PN with non-exponential distributions
- editor, simulation, analyses (p-invariant, performance analyses)

SNOOPY, TINA - TIme petri Net Analyzer, Roméo, ...

And many more tools and use cases, see, e.g.

http://www.informatik.uni-hamburg.de/TGI/PetriNets/tools/quick.html http://cs.au.dk/cpnets/industrial-use/

Queueing theory

Queueing theory

In 1909 A.K. Erlang, a danish telephone engineer, was asked:

"What the queue capacity should be of the central telephone switch in Copenhagen?" In 1909 A.K. Erlang, a danish telephone engineer, was asked:

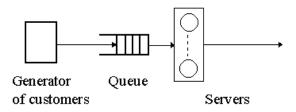
"What the queue capacity should be of the central telephone switch in Copenhagen?"

Our motivation example:

30 customers will visit the Machine in an hour. Each will use it for a minute and a half.

How busy is the Cash Machine? For how long time does a customer wait?

Questioning about Queues



- mean number of queueing (and being served) requests
- mean service and queueing time
- mean system delay (empty queue)
- how many servers do I need to ...

Queue parameters - Kendall Notation

A/S/n/B/K/SD

A - interarrival-time distribution

G - general, M - Poisson, D - deterministic...

 ${\sf S}\,$ - service time distribution

G - general, M - exponential, D - deterministic...

n - number of servers

1, 2, \ldots , ∞

B - buffer size (the max. number of waiting and served requests)

1, 2, \ldots , ∞

 ${\sf K}$ - population size

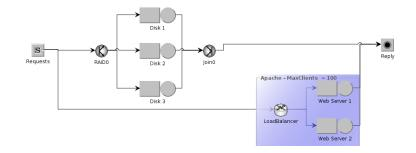
1, 2, \dots , ∞

SD - service discipline

FIFO, LIFO, Random, RR - Round Robin

E.g., $M/G/1/\infty$

Queueing Networks



- open and closed networks
- system dependences
- traffic intensity
- occupancy (on different servers), bottleneck detection, ...
- very similar to Stochastic Petri Nets

Solutions / Question answering

General solution:

simulation

For specific types of queues:

• analytical results

Solutions / Question answering

General solution:

simulation

For specific types of queues:

• analytical results

Our motivation example:

30 customers will visit the Machine in an hour. Each will use it for a minute and a half.

How busy is the Cash Machine? How long do customers wait?

Solutions / Question answering

General solution:

simulation

For specific types of queues:

• analytical results

Our motivation example:

30 customers will visit the Machine in an hour. Each will use it for a minute and a half.

How busy is the Cash Machine? How long do customers wait?

Solution if the queue is $M/M/1/\infty$:

The utilization of the Cash Machine is 45 minutes in an hour, i.e. 75%. Average number of customers at the Cash Machine is 75/(100 - 75) = 3. I.e., the average waiting of a customer is 4.5 minutes.

Tools for Queueing Systems

G/M/c-like queue

- \bullet online steady-state solution of a G/M/c-like queue
- http://queueing-systems.ens-lyon.fr/formGMC.php

Queueing Simulation

- online queueing network analyzer
- http://www.stat.auckland.ac.nz/~stats255/qsim/qsim.html

JMT - Java Modelling Tools

- framework for model simulation and workload analysis
- http://jmt.sourceforge.net/

SimEvents

- simulation engine and component library for Simulink (MATLAB)
- http://www.mathworks.com/products/simevents/

Up-to-date List of relevant Queueing theory based tools:

http://web2.uwindsor.ca/math/hlynka/qsoft.html

IV113 Úvod do validace a verifikace (Barnat)
IV109 Modelování a simulace (Pelánek)
IA159 Formal verification methods (Strejček)
PV177 Laboratoř pokročilých síťových technologií (Řehák)
IA158 Real Time Systems (Brázdil)

References

- ITU-T recommendation Z.120: Message Sequence Charts (MSC). 2011.
- ITU-T recommendation Z.100: Specification Description Language (SDL). 2011.
- S. Mullender. Distributed Systems. ACM, 1993.
- D. Peled. Software Reliability Methods. Springer, 2001.
- R. Bræk at al. TIMe: The Integrated Method. SINTEF, 1999.
- L. Doldi. Validation of Communications Systems with SDL. Wiley, 2003.
- M. Broy and K. Stølen. Specification and Development of Interactive Systems: Focus on Streams, Interfaces, and Refinement. Springer, 2001.
- W. Jia and W. Zhou. *Distributed Network Systems: From Concepts to Implementation.* Springer, 2005.
- M. Češka. Petriho sítě. Akademické nakladatelství CERM Brno, 1994.
- J. Markl. Petriho sítě. VŠB Technická univerzita Ostrava, 1996.
- G. Giambene. *Queuing Theory and Communications Networks and Applications*. Springer, 2005.
- D. Gross at al. Fundamentals of Queuing Theory. Wiley, 2008.