### Process modeling

PV207 – Business Process Management

Spring 2014

Jiří Kolář

#### Last lecture recap.

- Motivation for SOA
- Role BPM in IT management
- Core BPM architecture
- BPM SOA relationship
- SOA concept
- SOA architecture
- SOA Governance
- SOMA

- Web Services
  - What are WS?
  - Artifacts WS
    - WSDL
    - SOAP
  - WS standards
- WS in Java
  - Client side
  - Server side
- REST

#### Lecture overview

- Why modeling?
- Process development roles
- Modeling notations
- Workflow modeling
- BPMN 1.1
- BPEL
- BPMN 2.0

- BPMN 2.0
  - Object classes
    - Activities
    - Events
    - Gateways
    - Connecting objects
    - Artifacts
  - Process types
  - Examples

#### **BPMN 2.0 Information sources**

- BPMN method and style Bruce Silver,
  - ISBN 20099780982368107
  - 30\$, kindle 13,80\$
- BPMN 2.0 poster
  - http://www.bpmb.de/images/BPMN2\_0\_Poster\_EN. pdf
- Signavio modeler academic licence
  - http://academic.signavio.com/p/login
- BPMN official OMG website
  - http://www.bpmn.org/



#### Why process modeling?

- Elegant way to express process structure
- Visual models are easily understandable
  - Understandable by process participants
  - Bridge gap between process description and it's executable implementation
- Easy to express nested structure (subprocesses)
- Process models easily understandable by all roles in development cycle

#### Roles in development cycle

#### Business Analyst

- Sum business strategy
- Describe goals & objectives, KPIs
- Describe processes
- Design BPMN diagrams (Level 1)

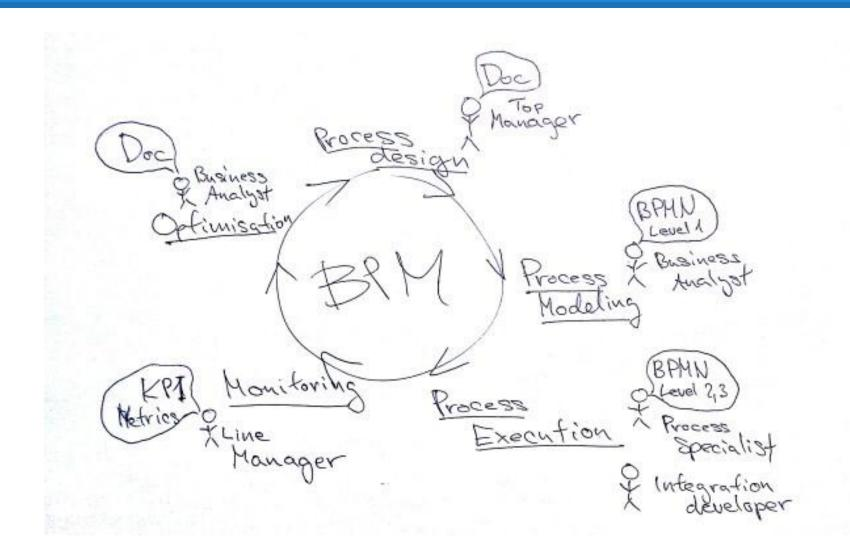
#### Process specialist

- Design BPMN diagrams (Level 1,2,3)
- Design monitoring models

#### Process developer

- Detail BPMN Level 3
- Implement services and deploy processes

#### Roles in development cycle



#### **Modeling notations**

- BPMN 1.0 1.1
  - Analytical modeling, not tight with semantics, not executable
  - XPDL semantics
- BPEL
  - Technical modeling, very detailed
  - service orchestration, executable
- BPMN 2.0
  - Analytical modeling (Level 1,2)
  - Defined semantic executable (Level 3)

#### **BPMN 2.0 Three levels**

- Level 1 (Structure)
  - Capture basic structure of the process
  - Good for both business and technical people
- Level 2 (Analytical)
  - Add more details to Level 1 diagrams
  - Good for process analysts
- Level 3 (Executable)
  - Specify all used services and activity tasks
  - Allow execution

## Process domains for teamwork

#### Artificial domains

- Hospital
- o Bank
- Insurance company
- Airlines
- Real estate agency
- Court
- Package delivery
- Software company
- IT support center
- Car manufacturer

#### Custom domain

- ++ exam advantage
- Your own work experience
- Proper opportunity required !!
- Backup plan needed

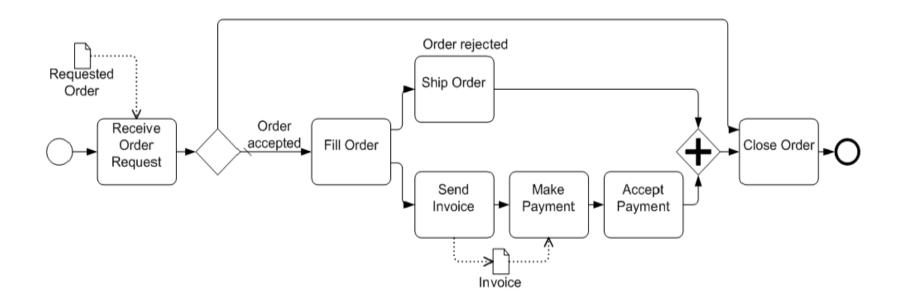
# Questions? Break 10mins Feedback

#### BPMN 2.0 (Level 1) Object classes

- Flow Objects
  - Event
  - Activity
  - Gateway
- Connecting Objects
  - Sequence Flow
  - Message Flow
  - Association

- Artifacts
  - Data Object
  - Group
  - Annotation
- Swimlanes
  - Pool
  - Lane

#### BPMN 2.0 – Process example



#### Flow object - Activity

- Represent certain step, an activity
- . Types of activity
  - Atomic activity = Task
  - Complex activity = Subprocess
- . Types of task
  - Service task
  - User task
  - Manual task
  - Script









#### Flow object - Event

- Represent event that occur in a process
- Have impact on process flow
- . Types
  - Start
  - Intermediate
  - End O
  - Extending elements







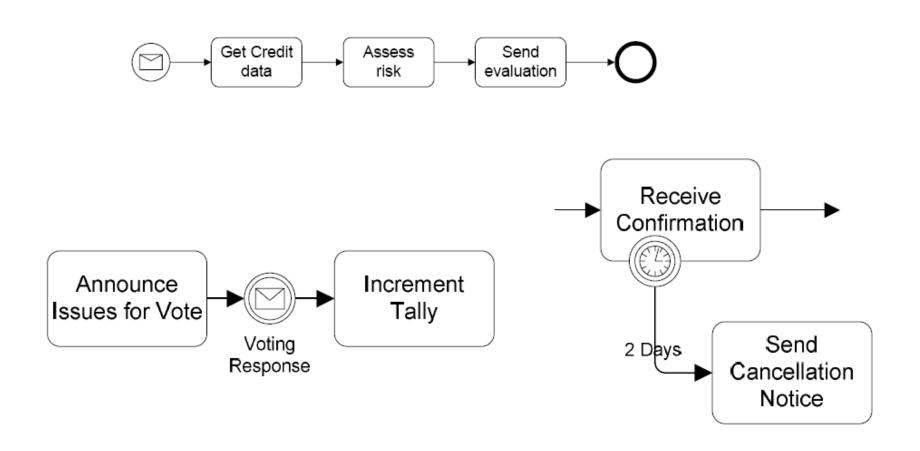








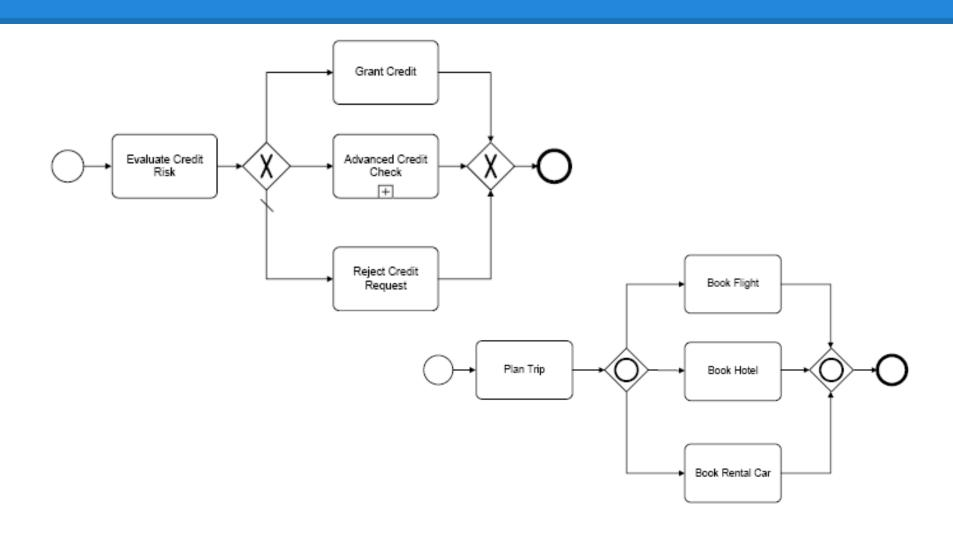
#### Flow objects - examples



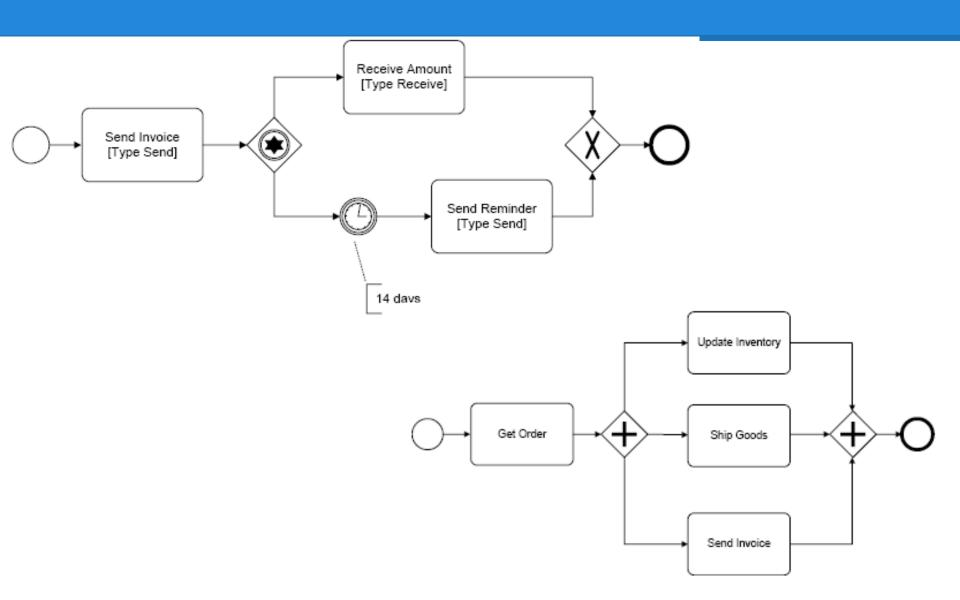
#### Flow object - Gateway

- Stands for flow branching or join of branches
- . Types
  - Exclusive data-based (XOR) x
  - Exclusive event-based
  - Inclusive **O**
  - Paralel +
  - Complex \*\*
- . Default branch

#### Gateway examples



#### Gateway examples II



#### **Connecting Objects**

- Sequence flow
  - Define order of activities
- Message flow
  - Message flow between two objects
- Association
  - Connect objects with artifacts (labels,data objects..)

#### **Artifacts**

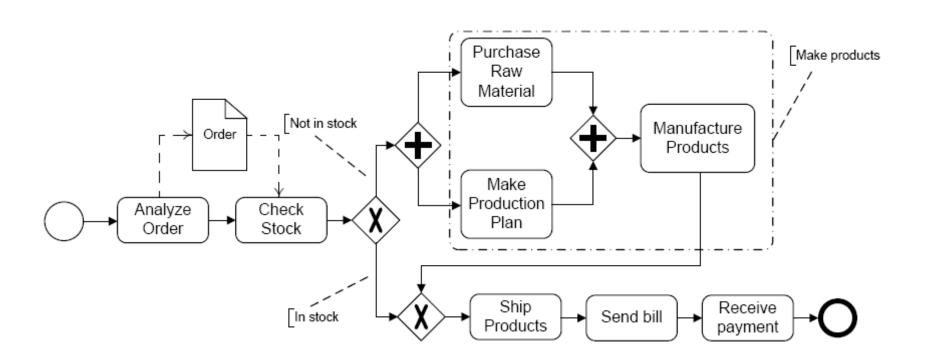
- Additional information
- Do not affect flow
- Data Objects
  - Data used in activities
  - Inputs and outputs of activities
- Annotation
  - Label, additional informatic
- Groups
  - Grouping of objects (analytical/documentation reasons)



Name [State]

Text Annotation Allows a Modeler to provide additional Information

#### **Artifacts - examples**



#### **Swimlanes – Pools/Lanes**

#### Pool

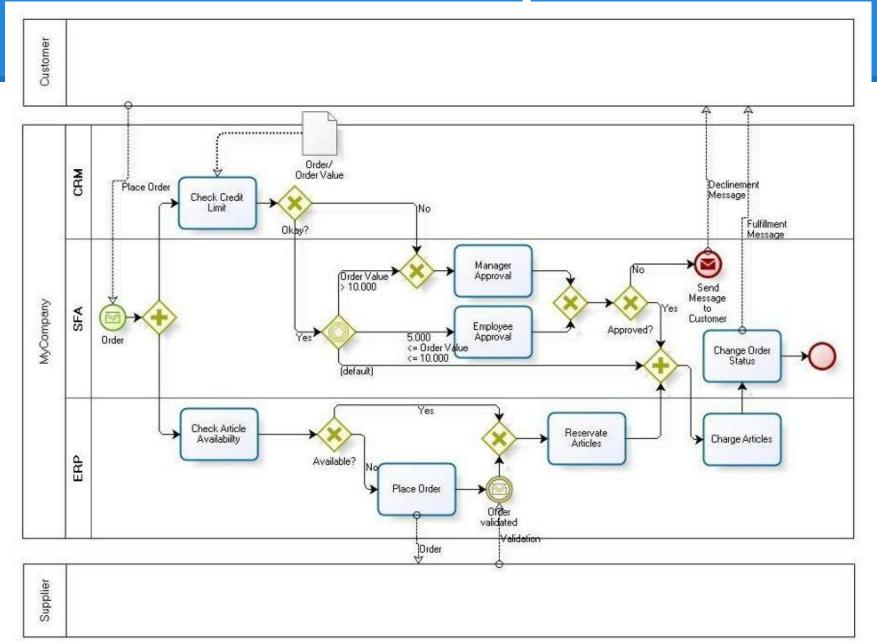
- Represent a participant in a process
- Show message flows between participants

#### Lane

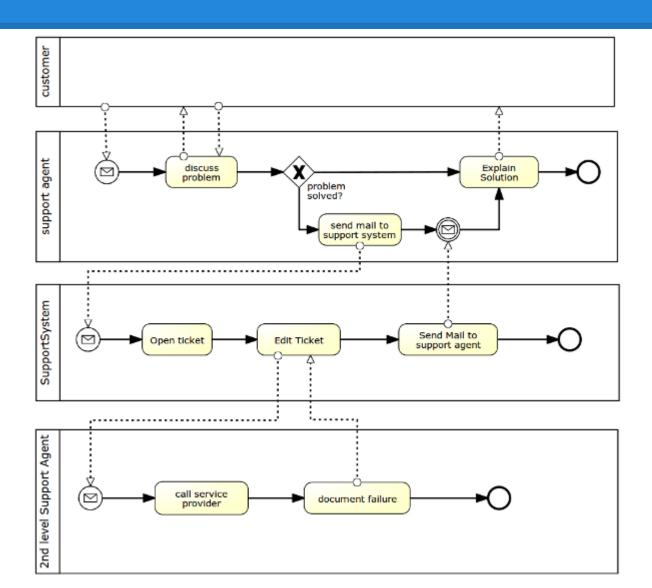
- Subdivision of pool
- Express roles, departments or actors in a process

Pool	Lane	
	Lane	

#### Pool/examples

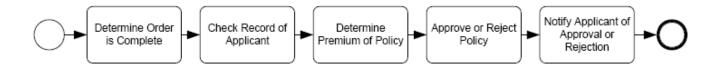


#### Pool/examples



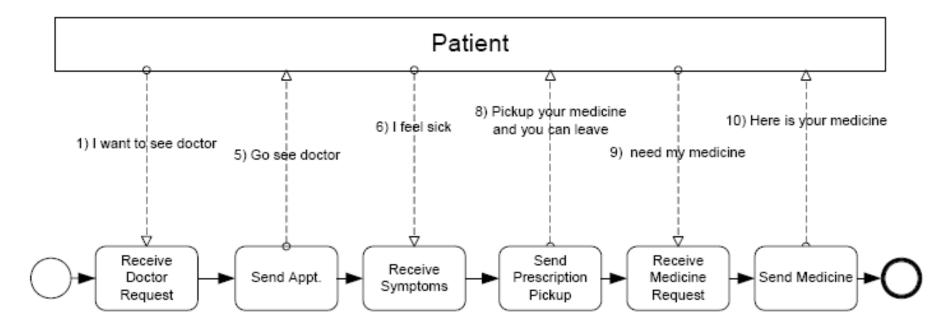
#### Private (Internal) Process

- From point of view of one organisation
- Activities are not visible to outside world
- One pool (if used)



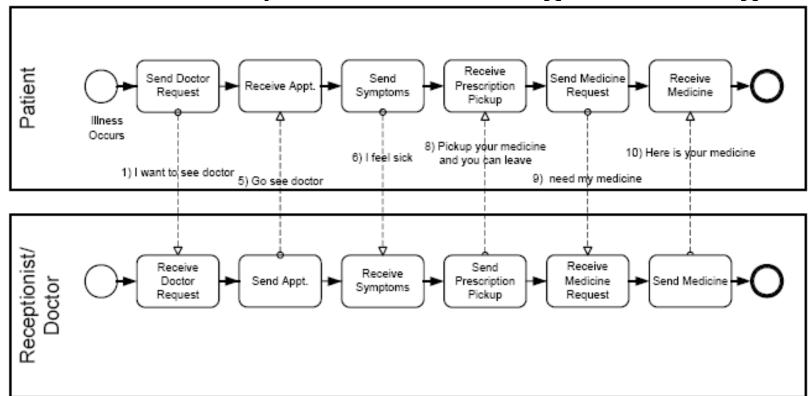
#### **Abstract (Public) Process**

- Only activities that send/receive messages
- Communication visible to outside world



## Collaboration (Global) Process

- Collaboration between more business entities
- Activities represent message exchange



#### **Assignment (Homework)**

- Create one BPMN process model (Level 2) from your team's domain
  - 8+ activities
  - 4+ gateways, 2 different types
  - 3+ events, 2 different types (beside start a end)
  - 1+ data object
  - 2+ text annotations
  - 2+ pools, 1 as "blackbox", 2+ roles (swimlanes)
  - 1+ exception and handling
- Submit printed version to the box called "PV207" next to entrance to room D1, before 31.3. 20h
- Submit electronic version
  - Export to PNG in Signavio, submit to IS MUNI to folder "homeworks" **before** 31.3. 20h as <surename>\_bpmn.png

#### Hands-on: Teamwork process

- PV207 process
  - First BPMN session
    - Students form teams
    - Team choose process field for their team
    - Students each of students create one process model
  - Second BPMN session
    - Lecturer check process from last session
      - IF the process is ok
      - IF not, they rework it until next week

## FIN Questions?

PV207 – Business Process Management

Spring 2012

Jiří Kolář