Course Goal Basic network architectures and functions General requirements on the security and reliability Redundancy principle Wireless ad-hoc/sensor networks

PA197 Secure Network Design 1. Introduction

Eva Hladká, Luděk Matyska

Faculty of Informatics

23.2.2016

Content

- Course Goal
- 2 Basic network architectures and functions
 - data transmission
 - end to end argument
 - routing
 - switching
- General requirements on the security and reliability
 - implication towards the architecture design
 - ISO/OSI vs. TCP/IP Model
- Redundancy principle
- 5 Wireless ad-hoc/sensor networks

Course Goal

- To present basic network architectures and functions
 - data transmission
 - end to end argument
 - routing
 - switching
 - . . .
- General requirements on the security and reliability
 - implication towards the architecture design
- Network architectures from the security point of view
 - reliable design also in
 - ad-hoc/sensor networks

Basic network architecture and functions

- Data transmission
- End to end argument
- Routing
- Switching

Data Transmissions—Introduction

- The main goal: to ensure a transmission of bits (= the content of passed frames) between sender and receiver
- Several standards (RS-232-C, CCITT V.24, CCITT X.21, *IEEE 802.x*) defining electrical, mechanical, functional, and procedural characteristics of interfaces used for connecting various transmission media and devices, e.g.:
 - parameters of the transmitted signals, their meaning and timing
 - mutual relationships of control and state signals
 - connectors' wiring
 - and many many others

Services - Data Transmissions

- Bit-to-Signal Transformation
 - representing the bits by a signal electromagnetic energy that can propagate through medium
- Bit-Rate Control
 - the number of bits sent per second
- Bit Synchronization
 - the timing of the bit transfer (synchronization of the bits by providing clocking mechanisms that control both sender and receiver)
- Multiplexing
 - the process of dividing a link (physical medium) into logical channels for better efficiency
- Circuit Switching
 - circuit switching is usually a function of the physical layer
 - (packet switching is an issue of the data link layer)

Signals


- Data are transferred (via transmission media) in the form of (electromagnetic) signals
 - the data have to be converted into the signals
- Signal = a function of time representing changes of physical (electromagnetic) characteristics of the transmission media
- Data that have to be transferred (0s and 1s) digital (binary)
- Signals spread through the transmission media analog or digital
 - some media suitable for both analog and digital transmission wired media (coaxial cable, twisted pair), optical fibre
 - some media suitable just for analog transmission ether (air)

Transmission Media

- Provides an environment for the functionality of physical layer
- Basic distinction:
 - guided (wired) media
 - provide a conduit from one device to another
 - twisted pair (LANs, up to 10 Gbps), coaxial cable, optical fibre (backbones, hundreds of Gbps), etc.
 - unguided (wire-less) media
 - transfer an electromagnetic wave without the use of physical conductor
 - the signals are broadcasted (spread) via ether (air, vacuum, water, etc.)
 - radio signals, microwave signals, infrared signals, etc.

Multiplexing

- Multiplexing a technique of sharing an available bandwidth by concurrent communication channels
 - the goal is to maximize the utilization of the media
 - applied especially for optical fibres and non-wired media



- For analog signals:
 - Frequency-Division Multiplexing (FDM)
 - Wave-Division Multiplexing (WDM)
- For digital signals:
 - Time-Division Multiplexing (TDM)

End to End (E2E) argument

How to provide demanded functionality in computer networks?

- End-to-End (E2E) argument
 - application demanded functionality is possible to provide with knowledge and by application
 - ⇒ if it is possible, communication protocol operations have to be defined by realization only in communication system end nodes or in the closest distance
 - in lower system levels protocol function should be implemented only if performance increases.
 - suitable for applications demanding higher degree fidelity transported data and some latency is tolerated.

Hop-by-Hop (HbH)

- repeating specific functionality on the each two-point connection is possible to obtain increasing performance
- it requires storing state informations on inside network nodes ⇒ limited scalability
- useful for applications, where minimize latency is more important then transported data fidelity, (e.g. real-time applications)

Routing

- The main goal of routing is:
 - to find optimal paths
 - the optimality criterion is a metric a cost assigned for passing through a network
 - to deliver a data packet to its receiver
- The routing usually does not deal with the whole packet path
 - the router deals with just a single step to whom should the particular packet be forwarded
 - somebody "closer" to the recipient
 - so-called hop-by-hop principle
 - the next router then decides, what to further do with the received packet

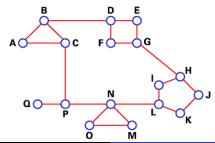
Routing – basic approaches

The basic approaches distinguished by the routing table creation/maintenance:

- static (non-adaptive)
 - manually (by hand) edited records
 - suitable for a static topology and smaller networks
- dynamic (adaptive) these respond to network changes
 - complex (usually distributed) algorithms
 - e.g.:
 - centralized a centre controls the whole routing
 - isolated every node on its own
 - distributed nodes' cooperation

Routing – mathematical view

- The routing can be seen as a problem of graph theory
- A network can be represented by a graph, where:
 - nodes represent routers (identified by their IP addresses)
 - edges represent routers' interconnection (a data link)
 - edges' value = the communication cost
 - the goal: to find paths having minimal costs between any two nodes in the network



Routing – routing algorithms' required features

Required features of any routing algorithm:

- accuracy
- simplicity
- effectiveness and scalability
 - \bullet to minimize an amount of control information ($\approx 5\%$ of the whole traffic!)
 - to minimize routing tables' sizes
- robustness and stability
 - a distributed algorithm is necessary—network composition and topology changes in time!
- fairness
- optimality
 - "What should be treated as the best path?"

Routing – basic approaches to distributed routing

Basic approaches to distributed routing:

- Distance Vector (DV) Bellman-Ford algorithm
 - info about the whole network to my neighbors only
- Link State (LS)
 - info about my neighbors to the whole network

Routing – Distance Vector

- Bellman-Ford algorithm
 - the neighboring routers periodically (or when the topology changes) exchange complete copies of their routing tables
 - based on the content of received updates, a router updates its information and increments its *distance vector number*
 - a metric indicating the number of hops in the network
 - i.e., "all pieces of information about the network just to my neighbors"

Routing – Link State

- The routers periodically exchange information about states of the links, to which they are directly connected
- They maintain complete information about the network topology – every router is aware of all the other routers in the network
- Once acquired, the Dijkstra algorithm is used for shortest paths computation
- I.e., "information about just my neighbors to everyone"

Packet Switching

- Packet switching refers to protocols in which messages are divided into packets before sending and each packet is transmitted individually. Once all packets forming a message arrive at the destination, they are recombined into the original message.
- Packet switching operation
 - data are transmitted in short packets, typically an upper bound on packet size is 1000 bytes.
 - each packet contains part of the user's data and some control information.
 - the control information should at least contain
 - destination address
 - source address
 - store and forward packets are received, stored briefly and sent to the next node.

Packet Switching – Advantages

- Line efficiency single node to node link can be shared by many packets over time and packets queued and transmitted as fast as possible
- Data rate conversion each station connects to the local node at its own speed
- Packets are accepted even when network is busy
- Priorities can be used

Switching Technique

Virtual Circuits

- pre-planned route is established before any packets sent
- call setup before the exchange (handshake)
- all packets follow the same route and arrive in sequence
- each packet contains a virtual circuit identifier instead of destination address
- no routing decision required for each packet
- clear request to drop circuit

Datagrams

- each packet is treated independently with no reference to packets that have gone before.
- · packets may arrive out of order
- packets may go missing
- up to receiver to re-order and recover from missing packets
- more processing time per packet node
- robust in the face of link or node failures

Circuit vs. Packet Switching

- Performance
 - propagation delay
 - transmission time
 - node delay
- Packet switching evolution
 - X.25 packet-switched network
 - router-based networking
 - switching vs. routing
 - frame relay network
 - ATM network

Switching vs Routing

Switching

- path set up at connection time
- simple table look up
- table maintenance via signaling
- no out of sequence delivery
- lost path may lost connection
- much faster than pure routing
- link decision made ahead of time, resources allocated then

Routing

- can work as connectionless
- complex routing algorithm
- table maintenance via protocol
- out of sequence delivery likely
- robust: no connections lost
- significant processing delay
- output link decision based on packet header (at every node)

General requirements on the security and reliability

- Dual network basis
- Communication protocols
- ISO/OSI and TCP/IP models

Dual network basis

- Physical and software base
- Physical base: links and physical equipment
 - not a primary subject of this lecture
- Software base: protocols and applications
 - subject of this lecture

Network (Communication) Protocols I.

- Motivated by the need to communicate among several entities (at least two)
 - entity = anything capable of sending or receiving information
- The form/method of the communication must be known to all the participating entities
 - they have to agree on a protocol

Network (Communication) Protocols II.

- The protocol defines "What" the subject of communication is, "How" the communication has to behave and "When" does it behave
- They define:
 - syntax = structure/format of data (the order in which they are presented)
 - semantics = refers to the meaning of each section of bits (how should a particular pattern to be interpreted)
 - timing = when data should be sent and how fast they can be sent
- Examples of network protocols:
 - UDP, TCP, IP, IPv6, SSL, TLS, SNMP, HTTP, FTP, SSH, Aloha, CSMA/CD, . . .

Network Protocol

- Network Protocol is a set of rules that define
 - the format of the messages exchanged among two or more communication entities
 - the order of such messages
 - the actions performed during sending/receiving that messages

Standardization

- Definition of norms/standards describing various actions, activities, forms/methods of communication, etc. (not only in IT)
- Main goals:
 - quality
 - security
 - compatibility
 - interoperability
 - portability
- Standards fall into two categories:
 - de facto standards that have not been approved by an organized body but have been adopted as standards through widespread use (they are often established originally by manufacturers)
 - de iure standards legislated by an officially recognized body

Standardization organizations in IT

• ISO, ITU-T, ANSI, IEEE, IETF (RFCs), IEC, etc.

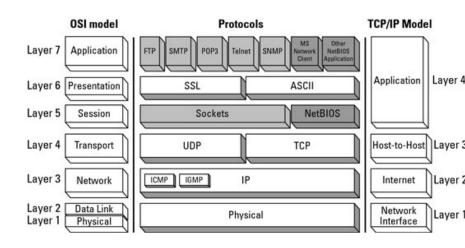
ISO/OSI Model I

- 7-layer model proposed by OSI to ensure compatibility and interoperability of communication systems developed by various vendors
- The purpose of layered architecture:
 - each layer is responsible for particular functionality
 - it adds some control information to the data in order to do its job
 - each layer communicates just with its neighbours
 - each layer uses the services provided by the lower layer and provides its services to the higher layer
 - the functionality is isolated in the particular layer (once a layer changes, just the neighbouring layers have to adapt to such a change)

ISO/OSI Model II

- "Logical" communication
 - between the peer layers on the communicating entities
- Physical communication
 - the data must pass through all the lower layers
- The layers are just an abstraction the real implementations are more or less different
- 7 layers not really accepted/implemented ⇒ TCP/IP model

ISO/OSI Model vs. TCP/IP Model



- Provides the functionality for an interaction with transmission media
- Provides services for the Data Link Layer
 - the Data Link Layer passes/obtains data to/from the Physical Layer in the form of 0s and 1s organized into frames
 - the Physical Layer transforms the streams of bits (from frames) into signals spread through the transmission media
- Controls the transmission media; for example, decides about:
 - sending/receiving the data (signals)
 - data transformation (coding) into signals
 - the number of logical channels simultaneously transferring data from various sources

- Bit-to-Signal Transformation
 - representing the bits by a signal electromagnetic energy that can propagate through medium
- Bit-Rate Control
 - the number of bits sent per second
- Bit Synchronization
 - the timing of the bit transfer (synchronization of the bits by providing clocking mechanisms that control both sender and receiver)
- Multiplexing
 - the process of dividing a link (physical medium) into logical channels for better efficiency
- Circuit Switching
 - circuit switching is usually a function of the physical layer
 - (packet switching is an issue of the data link layer)

- Data is transferred (via transmission media) in the form of (electromagnetic) signals
 - the data have to be converted into the signals
- Signal = a function of time representing changes of physical (electromagnetic) characteristics of the transmission media
- Data that have to be transferred (0s and 1s) digital (binary)
- Signals spread through the transmission media analog or digital
 - some media suitable for both analog and digital transmission wired media (coaxial cable, twisted pair), optical fibre
 - some media suitable just for analog transmission ether (air)

- Multiplexing a technique of sharing an available bandwidth by concurrent communication channels
 - the goal is to maximize the utilization of the media
 - applied especially for optical fibres and non-wired media

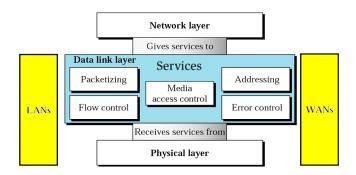


- For analog signals:
 - Frequency-Division Multiplexing (FDM)
 - Wave-Division Multiplexing (WDM)
- For digital signals:
 - Time-Division Multiplexing (TDM)

 Eva Hladká, Luděk Matyska

 PA197 Sec

- Receives packets (being passed from the Network Layer) and transforms them into frames
- In cooperation with the Physical layer ensures the transmission of frames between communicating devices interconnected with a (shared) transmission media
 - i.e., just the local (inside a segment) delivery (LAN)
- Ensures the transmission reliability between these devices
- Ensures the flow control in order to avoid receiver congestion
- Controls the access of the devices to shared media (Medium Access Control)



properties

- Framing
 - the incoming packets (being passed from the Network Layer) are encapsulated into frames
- Addressing
 - provides the addresses of physical layer entities physical/MAC addresses
 - frames contain source and destination addresses of communicating entities

Error Control

- it's not possible to eliminate the errors occurring on the physical layer
- L2 layer ensures the required level of reliability of the data link (error detection and correction)

Flow Control

- prevents the receiver congestion
- stop-and-wait mechanism, sliding-window mechanism, ...

Medium Access Control – MAC

- necessary in environments, where the transmission media is shared by several entities
- eliminates or mitigates collisions caused by multiple (concurrent) transmissions

- A concept of redundancy is used
 - sender adds bits whose value is a function of transmitted data
 - receiver calculates the same function and if the values differ, it detects (tries to repair) an error
 - when using error detection only (or if the error is non-repairable), the receiver may request the sender to repeat the transmission
- Error Detection, Automatic Request for Retransmission (ARQ)
 - error detection and transmission repetition ensurance
 - suitable for little-lossy transmission media
 - even/odd parity, Cyclic Redundancy Check (CRC), etc.

Error Contro

- Forward Error Correction (FEC)
 - error detection and attempts to data correction (using redundant data)
 - suitable for lossy transmission media (especially with high transmission latency)
 - e.g., Hamming code
 - for details see PV169: Communication Systems Basics

L2 – Data Link Layer Medium Access Control (MAC)

- The functionality responsible for coordination of multiple devices' access to shared transmission media
- *The goal:* the elimination of collisions caused by concurrent transmissions (emissions)
 - i.e., concurrent transmissions to a shared transmission environment
- Medium access protocols:
 - random-access protocols Aloha, CSMA/CD, CSMA/CA
 - controlled-access protocols based on reservations, polling, tokens, etc.
 - channelization protocols (multiplex-oriented access) FDMA, TDMA, etc.

- Provides services for the *Transport Layer*:
 - receives segments from the Transport Layer and transforms them into packets
 - in cooperation with the Data Link Layer ensures the packets' transmission between communicating nodes (even between different LANs)
- Logically joins independent LAN networks
 - the upper layers are provided with an illusion of just a single wide-area network (WAN)
- Allows unique identification (addressing) of every host/device on the Internet
- Ensures routing of passing packets
- In cooperation with the Data Link Layer associates the L3-addresses with the L2/MAC-addresses (and vice versa)
- Further services: multicast
 Eva Hladká, Luděk Matyska

- Internetworking
 - logical gluing of heterogeneous physical networks together to look like a single network (from the upper layers' point of view)
 - by such an interconnection, an internetwork (shortly Internet) is created
 - an illusion of a uniform environment provided by a single wide-area network

- Packetizing
 - segments (payload) are transformed into packets
- Fragmentation
 - a technique to solve the problem of heterogeneous MTUs –
 when a packet is larger than the MTU of the network over
 which it must be sent, it is divided into smaller fragments
 which are each sent separately
- Addressing
 - the entity addresses used on the network layer so-called IP addresses, unique throughout the whole network
 - packets contain source and destination addresses of communicating entities

- Address Resolution
 - ARP, RARP protocols
- Routing
 - the process of selecting paths in a network along which to send network traffic from a source to a particular destination
- Control Messaging
 - providing basic information about unavailability to deliver a packet, about a network/host state, etc. – ICMP protocol

L4 – Transport Layer

- Provides its services to the Application Layer.
 - obtains data coming from sending application and transforms them into segments
 - delivers received segments to the destination application
- In cooperation with the network layer ensures data (segments) delivery between communicating applications/processes
 - · providing transmission reliability, if required
 - provides them with a logical communication channel
 - an illusion of direct physical interconnection
 - so-called process-to-process delivery
- The lowest layer providing so-called end-to-end services
 - the headers generated on the sender's side are interpreted "only" on the receiver's side
 - the transport layer data are seen by routers as a payload of transmitted packets

L4 – Transport Layer

- Packetizing
 - the data provided by an application are transformed into packets (having a transport header added)
- Connection Control
 - connection-oriented and connectionless services
- Addressing
 - the addresses of transport layer entities (= network applications/services) - so-called ports
 - the packets contain source and destination ports (an identification of source and destination application)
 - an application is uniquely identified in the network by the pair IP_address:port

L4 – Transport Layer

- Connection Reliability
 - Flow Control and Error Control
 - provided on the node-to-node principle by lower layers, L4 provides it on the end-to-end principle
 - ensures a reliability over best-effort service (IP)
- Congestion Control and Quality of Service (QoS) ensurance

L7 – Application Layer Introduction I

- Provides services to users:
 - application programs specific for a particular purpose
 - e.g., electronic mail, WWW, DNS, etc. etc.
 - applications = the main reason for computer networks existence

L7 – Application Layer

- Comprises of network applications/programs and application protocols
 - application protocols (HTTP, SMTP, etc.) are parts of network applications (web, email)
 - they are not applications on their own
 - the protocols define a form of communication between communicating applications
 - application protocols define:
 - types of messages, which the applications exchange (request/response)
 - messages' syntax
 - messages' semantics (a semantics of particular fields)
 - rules, when and how the messages are exchanged

Redundancy principle in network design

- Basic principle in Nature
 - duplication important viscus in animal's bodies e.g. kidneys
- Basic principle in networks
 - topology (see topology of CESNET2 network)
 - parts of protocols (CRC on several layers)

Wireless Ad-hoc Networks

Wireless Ad-hoc Network

- A collection of autonomous nodes that communicate with each other by forming a multihop radio network and maintaining connectivity in a decentralized manner
 - each node functions as both a *host* and a *router*
 - the control of the network is distributed among the nodes
 - the network topology is (in general) dynamic
 - the connectivity among the nodes may vary in time due to node departures, new node arrivals, and the nodes' mobility
 - ⇒ a need for efficient routing protocols that allow the nodes to communicate over multihop paths in an efficient way
- These networks pose many complex issues ⇒ there are many open problems for research
 - without a central infrastructure, things become much more difficult

Wireless Ad-hoc Networks Advantages

- Very fast construction
 - no need to establish wired connections
- Resilient
 - no single point of failure, such as a base station
- Spectrally more efficient than cellular networks
 - every node can communicate with any other node (sometimes even simultaneously), so nodes can make better use of the channel

Wireless Ad-hoc Networks Problems/Challenges

- Problems arise due to:
 - lack of a central entity for network organization
 - the participating nodes must organize themselves into a network
 - self-organization is a must
 - limited range of wireless communication
 - data have to be delivered over a path involving multiple nodes
 - ⇒ mechanisms for dynamic path identification and management are required
 - mobility of participants
 - the network nodes may be allowed to move in time and space
 - the network quality depends on the speed to adapt to new topologies
 - ⇒ Mobile Ad-hoc Networks (MANETs)

Wireless Ad-hoc Networks

- Among others, the following issues have to be addressed:
 - medium access control no base station can assign transmission resources (it must be decided in a distributed fashion)
 - routing finding a route from one participant to another

Wireless Sensor Networks Importance of an Energy-efficient Operation

- Often (but not always), the participants in an ad-hoc network (not only sensor network) draw energy from batteries
- It is desirable to sustain a long run time for:
 - individual nodes/devices
 - the network as a whole
 - usually, application demands do not bother with individual nodes, as long as the global application-dependent objective can still be fulfilled
- Employed networking protocols have to take the limited energy into account and behave in an energy-efficient way
 - e.g., use routes with low energy consumption (energy/bit)
 - e.g., take available battery capacity of devices into account
 - How to resolve conflicts between different optimizations?
- Some form of recharging or energy scavenging from the environment is often used to increase the available energy

Wireless Sensor Networks Required functionality and constraints

- Available energy
 - sensor nodes are operated by batteries that provide limited energy for the node
- Processing power
 - employed micro controllers usually provide very limited processing performance (due to size and energy restrictions)
- Memory and storage
 - the characteristics of the available memory usually correlate with the size of the micro controller
- Bandwidth and throughput
 - wireless radio transceivers are optimized for low-energy operation

 they provide a relatively small bandwidth to the application

Wireless Sensor Networks Required functionality and constraints II

Reliability

 depending on the application scenario, the demands for the reliability (both communication reliability and error-proneness of the hardware) can strongly differ

Addressing

 typically, off-the-shelf sensor nodes do not have a globally unique address pre-programmed

networking mechanisms must either dynamically allocate unique addresses or even abandon address-based techniques

Scalability

 a primary constraint – the scalability of employed methods and algorithms

Recapitulation

- Course organization
- Course overview
 - basic network functions
 - data transmission, E2E argument, routing and switching
 - general requirements on the security and reliability
 - implications towards the architecture design, ISO/OSI and TCP/IP models
 - reliable design of selected networks
 - sensor, mobile