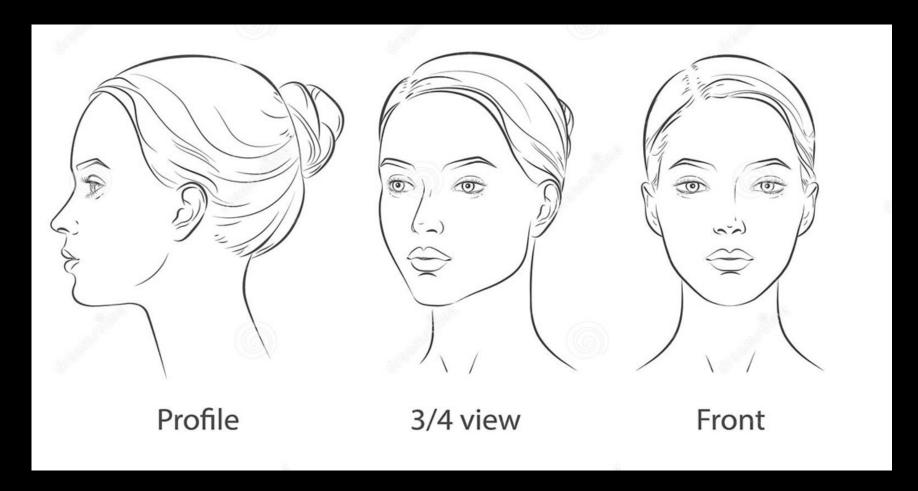
Evening Drawing

Week 4: Portraits and Proportions of the Face

Helena Lukášová, Hana Pokojná

Types of portraits



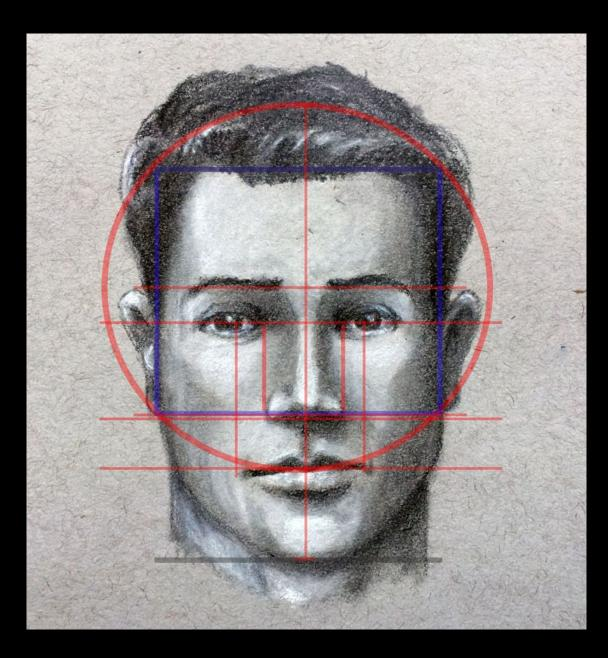
https://www.dreamstime.com/set-three-different-angles-close-up-vector-line-sketch-portrait-woman-different-view-front-profile-three-quarter-girl-image166571371

A face

From the front

Easier and straight forward

Vertical symmetry

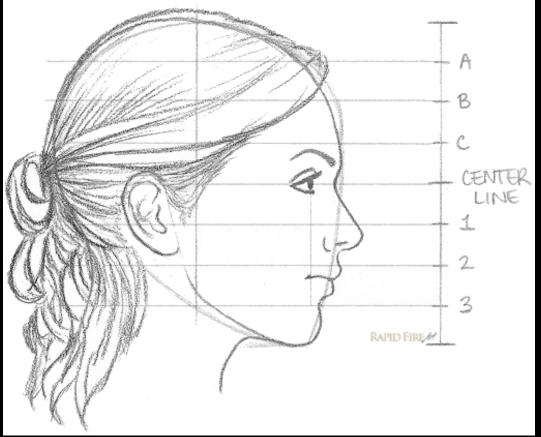


Profile

From the side

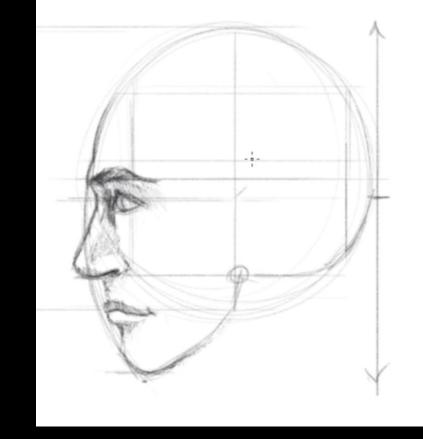
Easier and straight forward

Horizontal lines for guidance

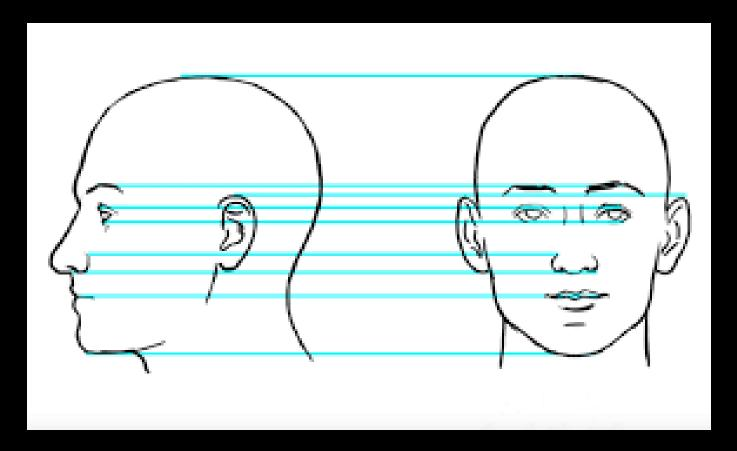


https://thevirtualinstructor.com/blog/wp-content/uploads/2019/06/how-to-draw-a-face-side-view-step-6-shade-features.jpg

Be careful about cerebellum, it's like a ball and protrudes from the neck



https://rapidfireart.com/wp-content/uploads/2017/03/How-to-Drawa-Female-Face-from-the-Side-View-Step-11.jpg Proportions don't change when you change the angle. A combination of the front view and a side profile is the 4/3 view.

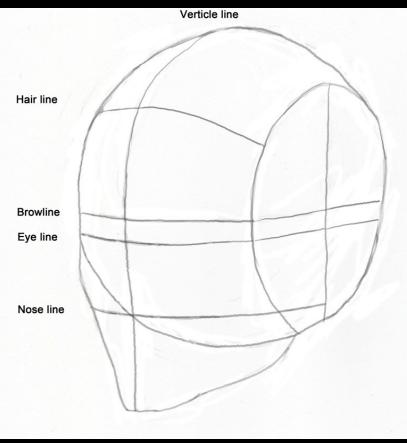


https://encrypted-tbn0.gstatic.com/images?q=tbn:ANd9GcTzVthUgmYMgaKZ5T6_i4jTAmLWJ2uFvdl6aQ&usqp=CAU

³⁄₄ view

More difficult because some parts are not visible/ only partly visible

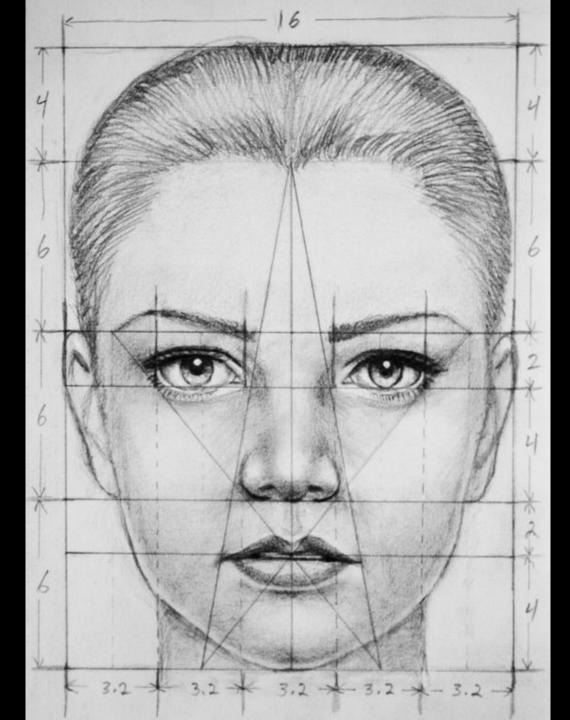
Think in planes to keep angle correct





Proportions

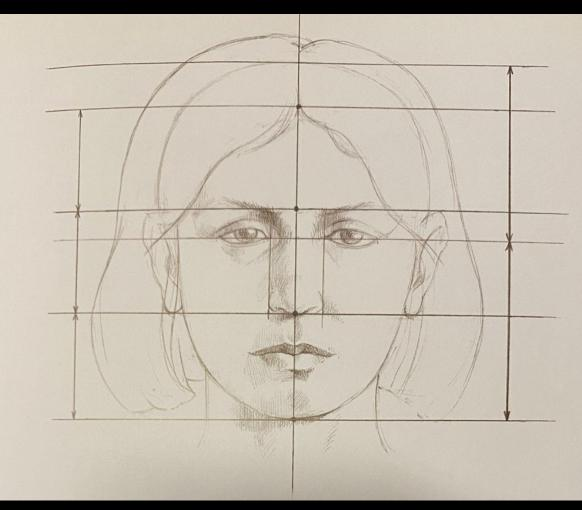
Face



https://cz.pinterest.com/pin/136515 432435680155/?amp_client_id=CLI ENT_ID(_)&mweb_unauth_id={{def ault.session}}&simplified=true


Measurements: Portrait

- Divide the face in half vertically: symmetry
- Horizontal line in the middle: goes through the middle of the eyes
- Horizontally, can be divided into 3 equal parts:
 1) chin to tip of the nose
 2) tip of the nose to between eyebrows
 3) middle of eyebrows to start of hairline



Eyes

 Eyes are one width of the eye apart



The distance between the two eyes is the width of one eye.

Anatomy Drawing School: Human by Andras Szunyoghy and Gyorgy Feher

Eyes: side view



https://www.joshuanava.biz/facial-expressions/looking-sideways-side-view.html

https://lilliangray.co.za/wp-content/uploads/2020/04/Eye-Side-Structure-02-1400x788.jpg


Ears

 Ears are located between the eyebrow line downwards to the tip of the nose

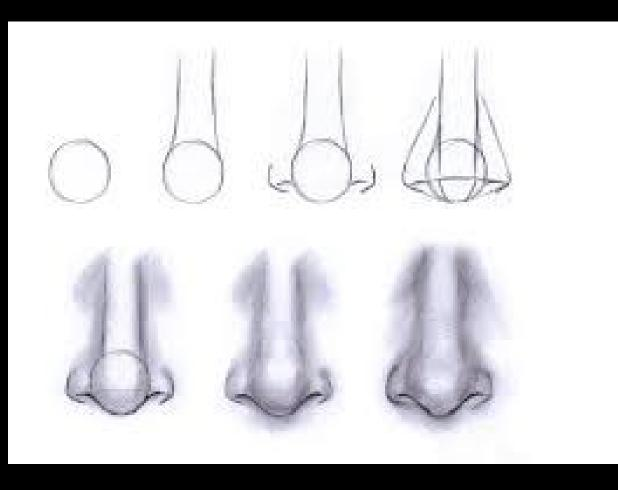


Nose

 Corners of the eyes (inside)let down vertical mark to mark the outer part of the nostrils/ nose width



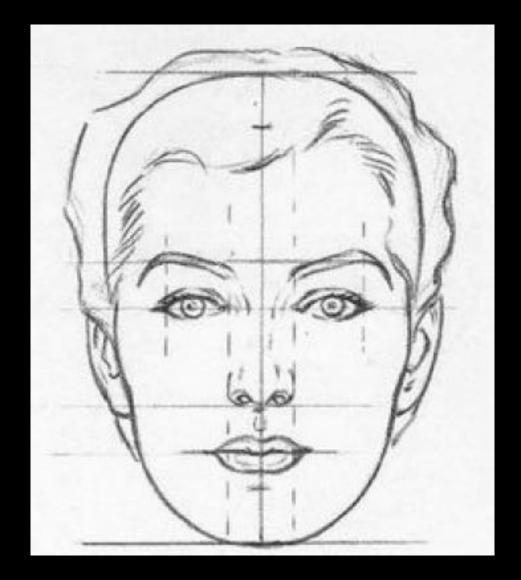
Nose: simple shapes



https://encrypted-tbn0.gstatic.com/images?q=tbn:ANd9GcS-nK_LBqZJjf5O6csktaZi399GCE6BTi5ZTQ&usqp=CAU

Mouth

- The opening of the mouth is on the line of the 1st third from the top. Meaning that one third above forms the upper lip and space between the tip of the nose. The second third goes to the crevice on the chin. And the last third goes from the crevice on the chin to the tip of the chin.
- The width of the mouth corners, where the two lips meet, are the horizontal lines from the middle of the iris of the eys



https://www.thedrawingsource.com/ proportions-of-the-face.html