Syntactic Formalisms for Parsing Natural Languages

Aleš Horák, Miloš Jakubíček, Vojtěch Kovář (based on slides by Juyeon Kang) ia161@nlp.fi.muni.cz

Autumn 2013

Parsing with HPSG

Overview on syntactic formalisms

Unification based grammars

■ : HPSG, LFG, TAG, UCG...

Dependency based grammars

IA161

: Tesnière model; Meaning-Text of Mel'čuk...

Heritage of HPSG

GPSG – Generalized Phrase-Structure Grammar (Gerald Gazdar)

linear order/hierarchy order feature structure for representation of information

LFG

- Lexicon contains
- Lexical rules

CG

Subcategorization

Key points of HPSG

Monostratal theory without derivation

- Sharing a given information without movement and transformation
- One representation for different levels of analysis : phonology, syntax, semantic
- Constraint-based analysis

Unification of given information

Computational formalism

IA161

Syntactic representation in HPSG

Typed feature structure

IA161

- consists of a couple "attribute/value"
- the types are organized into a hierarchy
 - ex: sign>phrase, case>nominative
- feature structure is a directed acyclic graph (DAG), with arcs representing features going between values

Features

- Basic element of structure in HPSG
- Should be appropriate to a type
- Most frequently used features
 - PHON
 - SYNSEM
 - LOC/NON-LOC
 - CAT
 - CONTEXT
 - CONTENT
 - HEAD
 - SUJ
 - COMPS
 - S-ARG

Types

Types are attributed to features -> typed features

- sign
- synsem
- head
- phrase
- content
- Index
- ····

Each of these feature values is itself a complex object:

- The type sign has the features PHON and SYNSEM appropriate for it
- The feature SYNSEM has a value of type synsem
- This type itself has relevant features (LOCAL and NONLOCAL)

Types

- sign is the basic type in HPSG used to describe lexical items (of type word) and phrases (of type phrase).
- All signs carry the following two features:
 - PHON encodes the phonological representation of the sign
 - SYNSEM syntax and semantics

Types

In attribute-value matrix (AVM) form, here is the skeleton of an object:

sign		
PHON	<i>list</i> (PHON)	
	synsem]
SYNSEM	LOCAL	local
	NON-LOCAL	non-local
DTRS	 list(SIGN)	

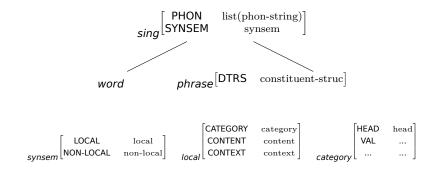
Structure of signs in HPSG

IA161

- synsem introduces the features LOCAL and NONLOCAL
- local introduces CATEGORY (CAT), CONTENT (CONT) and CONTEXT(CONX)
- non-local will be discussed in connection with unbounded dependencies
- category includes the syntactic category and the grammatical argument of the word/phrase

Description of an object in HPSG:

lexical sign and phrasal sign



CATEGORY

CATEGORY encode the sign's syntactic category

- Given via the feature [HEAD head], where head is the supertype for noun, verb, adjective, preposition, determiner, marker; each of these types selects a particular set of head features
- Given via the feature [VALENCE ...], possible to combine the signs with the other signs to a larger phrases

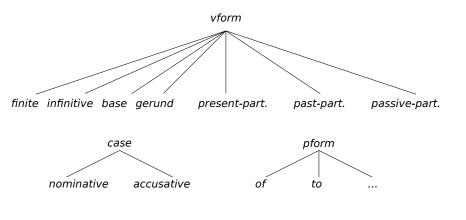
SYNSEM|LOC|CAT|VALENCE

valence

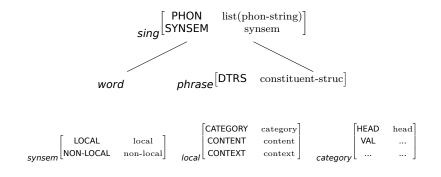
SUBJECT li SPECIFIER li COMPLEMENTS li

list(synsem) list(synsem) list(synsem)

Sub-categorization of head type



Description of an object in HPSG

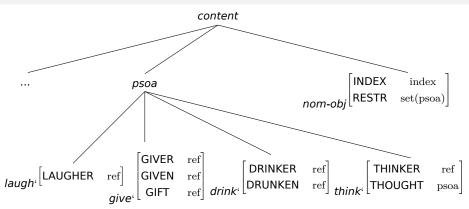


Semantic representation: CONTENT (& CONTEXT) feature

- Semantic interpretation of the sign is given as the value to CONTENT
 - nominal-object: an individual/entity (or a set of them), associated with a referring index, bearing agreement features → INDEX, RESTR
 - **Parameterized-state-of-affairs** (psoa): a partial situate; an event relation along with role names for identifying the participants of the event→ BACKGR
 - **quantifier**: some, all, every, a, the, . . .
- Note: many of these have been reformulated by "Minimal Recursion Semantics (MRS)" which allows underspecification of quantifier scopes.

Lecture 7

Sub-categorization of content type

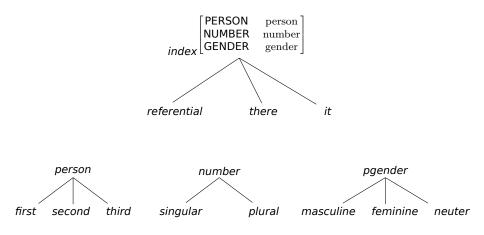


Note:

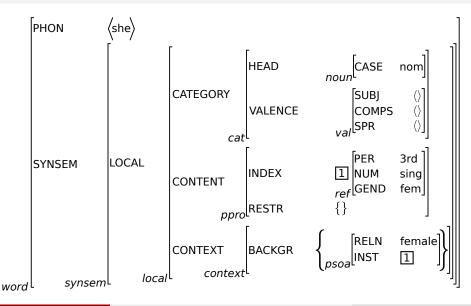
Semantic restriction on the index are represented as a value of RESTR. RESTR is an attribute of a nominal object. The value of RESTR is a set of psoa. In turn, RESTR has the attribute of REL whose value can either be referential indices or psoas.

IA161 Syntactic Formalisms for Parsing Natural Languages 17 / 64

Sub-categorization of index type



Lexical input of She

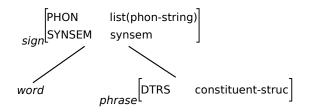


IA161

Syntactic Formalisms for Parsing Natural Languages

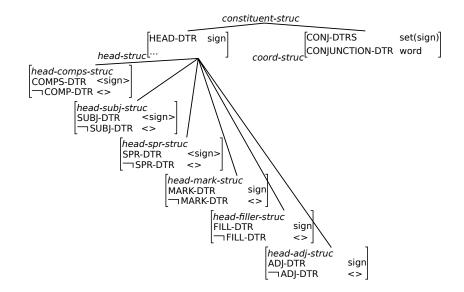
19 / 64

Lexical input of She



- Each phrase has a DTRS attribute which has a <u>constituent-structure</u> value
- This DTRS value corresponds to what we view in a tree as daughters (with additional grammatical role information, e.g. adjunct, complement, etc.)
- By distinguishing different kinds of <u>constituent-structures</u>, we can define different kinds of constructions in a language

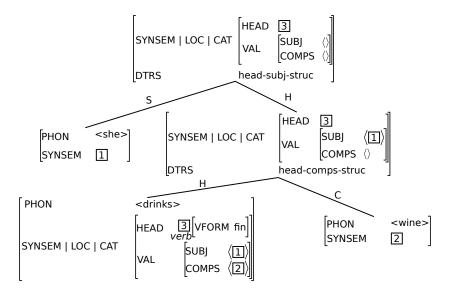
Structure of phrase



Syntactic Formalisms for Parsing Natural Languages

21 / 64

head-subject/complement structure



22 / 64

Questions! (1)

How exactly did the last example work?

- drink has head information specifying that it is a finite verb and subcategories for a subject and an object
 - The head information gets percolated up (the HEAD feature principle)
 - The valence information gets "checked off" as one moves up in the tree (the VALENCE principle)

Such principles are treated as linguistic universals in HPSG

HEAD-feature principle

The value of the HEAD feature of any headed phrase is token-identical with the HEAD value of the head daughter

```
IA161
```

VALENCE principle

 In a headed phrase, for each valence feature F, the F value of the head daughter is the concatenation of the phrase's F value with the list of F-DTR's SYNSEM (Pollard and Sag, 1994:348)



Note: Valence Principle constrains the way in which information is shared between phrases and their head daughters.

- F can be any one of SUBJ, COMPS, SPR
- When the F-DTR is empty, the F valence feature of the head daughter will be copied to the mother phrase

Questions! (2)

- Note that agreement is handled neatly, simply by the fact that the SYNSEM values of a word's daughters are token-identical to the items on the VALENCE lists
- How exactly do we decide on a syntactic structure?
- Why the subject is checked off at a higher point in the tree?

Immediate Dominance (ID) Principle

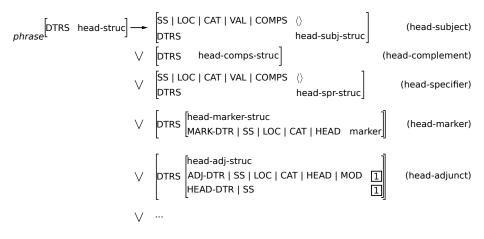
IA161

Every headed phrase must satisfy exactly one of the ID schemata

- The exact inventory of valid ID schemata is language specific
- We will introduce a set of ID schemata for English

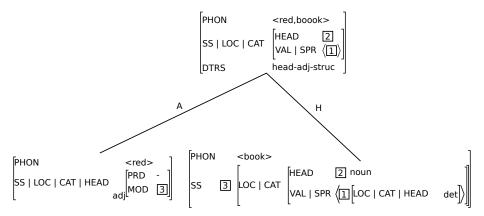
Immediate Dominance (ID) Schemata

IA161



head-adjunct structure

IA161



Semantic principle

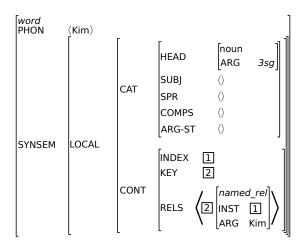
The CONTENT value of a headed phrase is token identical to the CONTENT value of the semantic head daughter

The semantic head daughter is identified as

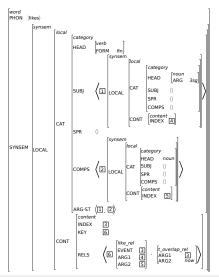
The ADJ-DTR in a head-adjunct phraseThe HEAD-DTR in other headed phrases



Kim likes bagels



Kim likes(1) bagels

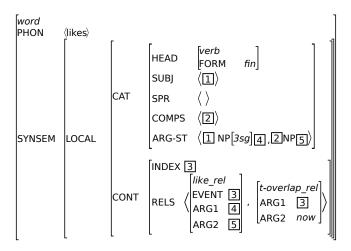


IA161

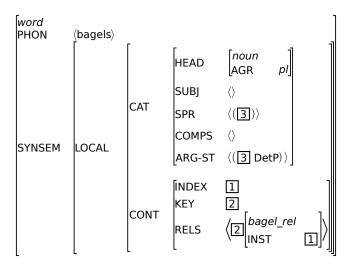
Syntactic Formalisms for Parsing Natural Languages

32 / 64

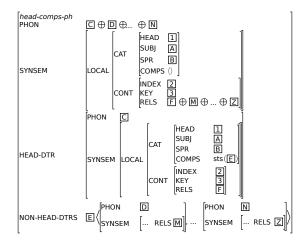
Kim likes(2) bagels



Kim likes **bagels**



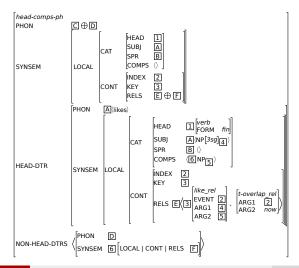
head-complement schema



Syntactic Formalisms for Parsing Natural Languages

35 / 64

head-complement schema headed by likes

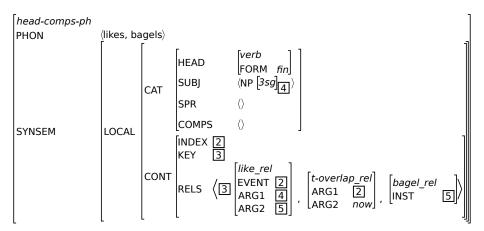


IA161

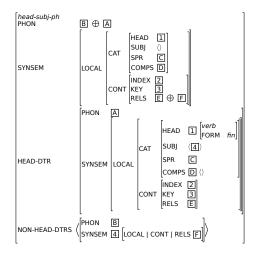
Syntactic Formalisms for Parsing Natural Languages

IA161

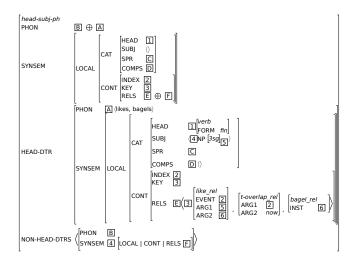
Kim likes bagels



head-subject schema



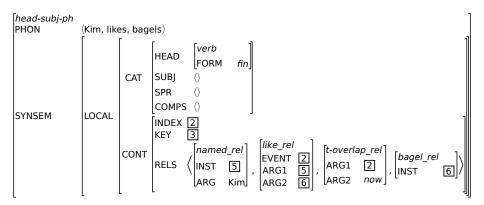
head-subject schema headed by likes bagels



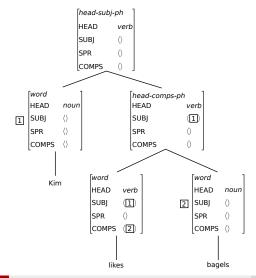
IA161

Syntactic Formalisms for Parsing Natural Languages

Kim likes bagels



Tree of *Kim likes bagels*



IA161

Syntactic Formalisms for Parsing Natural Languages

Compare HPSG to CFG

IA161

- Each sign or HPSG rule consists of SYNSEM, DTRS, and PHON parts.
- The SYNSEM part specifies how the syntax and semantics of the phrase (or word) are constrained. It corresponds roughly to the <u>left-hand side of CFG rules</u> but contains much more information.
- The DTRS part specifies the constituents that make up the phrase (if it is a phrase). (Each of these constituents is a complete sign.) This corresponds to part of the information on the <u>right-hand side of CFG rules</u>, but not to ordering information.
- The PHON part specifies the ordering of the constituents in DTRS (where this is constrained) and the pronunciation of these (if this is specifiable). This corresponds to the the ordering information on the right-hand side of CFG rules.

Simulation of Bottom-up parsing algorithm in HPSG

- Unify input lexical-signs with lexical-signs in the lexicon.
- Until no more such unifications are possible
 - Unify instantiated signs with the daughters of instantiated phrasal signs or with phrasal signs in the grammar.

if

all instantiated signs but one saturated one (S) are associated with daughters of other instantiated signs and the PHON value of all instantiated signs is completely specified

return the complete S structure

<u>else</u> fail.

Example 2: processing of unification

Kim walks

The words in the sentence specify only their pronunciations and their positions.

- 1 [PHON ((01 kim))]
- 2 [PHON ((12 walks))]

STEP 1: Unifying 1 with the lexical entry for Kim gives

3 [PHON ((0 1 kim)) SYNSEM [CAT [HEAD noun SUBCAT ()] CONTENT [INDEX 1 [PER 3rd NUM sing]] CONTEXT [BACKGR {[RELN naming BEARER 1 NAME Kim]}]]]

We now know something about the meaning of Kim (it refers to somebody named Kim) and something about its syntactic properties (it is third person singular).

Example 2: processing of unification

- 1 [PHON ((01 kim))]
- 2 [PHON ((12 walks))]

STEP 2: Unifying 2 with the lexical entry for walks gives

4 [PHON ((1 2 walks)) SYNSEM [CAT [HEAD [VFORM fin] SUBCAT ([CAT [HEAD noun SUBCAT ()] CONTENT [INDEX 1 [PER 3rd NUM sing]]])] CONTENT [RELN walk WALKER 1]]]

We know that walks refers to walking and that it requires a subject noun phrase which refers to the walker but doesn't require any object.

Lecture 7

Example 2: processing of unification

HEAD-DTR rule

```
[SYNSEM [CAT [HEAD 1 SUBCAT (2)]
CONTENT 4]
DTRS [HEAD-DTR [SYNSEM [CAT [HEAD 1 SUBCAT (2)]
CONTENT 4]
PHON 3]
SUBJ-DTRS ()]
PHON 3]
```

STEP 3: Unifying 4 with the HEAD-DTR of this rule gives

```
5 [SYNSEM [CAT [HEAD [VFORM fin]

SUBCAT 2([CAT [HEAD noun SUBCAT ()]

CONTENT [INDEX 1 [PER 3rd NUM sing]])]

CONTENT 4[RELN walk WALKER 1]]

DTRS [HEAD-DTR [SYNSEM [CAT [HEAD [VFORM fin] SUBCAT (2)]]

CONTENT [4]

PHON 3((1 2 walks))]

SUBJ-DTRS ()]

PHON 3((1 2 walks))]
```

Now we have a VP with the transitive verb walks as its head (and only constituent).

IA161 Syntactic Formalisms for Parsing Natural Languages

Lecture 7

Example 2: processing of unification

HEAD-DTR rule

```
6 [SYNSEM [CAT [HEAD 1 SUBCAT ()]

CONTENT 4]

DTRS [HEAD-DTR [SYNSEM [CAT [HEAD 1 SUBCAT (2)]

CONTENT 4]

PHON 3]

SUBJ-DTRS ([PHON 5

SYNSEM 2])]

PHON (5 < 3)]
```

STEP 4: Unifying 5 with the HEAD-DTR of this rule gives

```
7 [SYNSEM [CAT [HEAD 1[VFORM fin SUBCAT ()]]

CONTENT 4[RELN walk WALKER ]]

DTRS [HEAD-DTR [SYNSEM [CAT [HEAD 1[VFORM fin]

SUBCAT 2([CAT [HEAD noun SUBCAT ()]

CONTENT [INDEX

[PER 3rd NUM sing]]])]

CONTENT [RELN walk WALKER 4]]

PHON 3((1 2 walks))]

SUBJ-DTRS ([PHON 5

SYNSEM 2[CAT [HEAD noun SUBCAT ()]

CONTENT [INDEX ]]])]

PHON (5 < 3((1 2 walks)))]
```

IA161

Syntactic Formalisms for Parsing Natural Languages

Example 2: processing of unification

STEP 5: Unifying 3 with the SUBJ-DTR of 7 gives

8 [SYNSEM [CAT [HEAD [VFORM fin SUBCAT ()]] CONTENT [RELN walk WALKER [PER 3rd NUM sing]]] DTRS [HEAD-DTR [SYNSEM [CAT [HEAD [VFORM fin] SUBCAT ([CAT [HEAD noun SUBCAT ()] CONTENT [INDEX [PER 3rd NUM sing]]]) CONTENT [RELN walk WALKER [PER 3rd NUM sing]]] PHON ((1 2 walks))] SUBJ-DTRS ([PHON ((0 1 kim)) SYNSEM [CAT [HEAD noun SUBCAT ()] CONTENT [INDEX [PER 3rd NUM sing]]])] PHON ((0 1 kim) (1 2 walks))]

Now the subject of the sentence is pronounceable, and we're done.

Phenomena covered by HPSG parsers

- Case assignment
- Word order : scrambling
- Long distance dependency
- Coordination
- Scope of adverbs and negation
- Topic drop
- Agreement
- Relative clause

Example 3: unbounded dependency construction

An unbounded dependency construction

- involves constituents with different functions
- involves constituents of different categories
- is in principle unbounded

Two kind of unbounded dependency constructions (UDCs)

- Strong UDCs
- Weak UDCs

Strong UDCs

An overt constituent occurs in a non-argument position:

- Topicalization:
 - *Kim_i, Sandy loves_i*.
- Wh-questions:

I wonder [who; Sandy loves_ i].

Wh-relative clauses:

This is the politician [who; Sandy loves_ i].

It -clefts:

It is Kim i [who_i Sandy loves_ i].

Pseudoclefts:

[What_i Sandy loves_ i] is Kim_i.

Weak UDCs

No overt constituent in a non-argument position:

Purpose infinitive (for -to clauses):

I bought it_i for Sandy to eat_i.

Tough movement:

Sandy_i is hard to love_i.

Relative clause without overt relative pronoun:

This is [the politician]_i [Sandy loves_i].

It-clefts without overt relative pronoun:

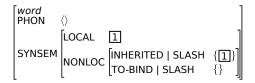
It is Kim_i [Sandy loves_ i].

Using the feature SLASH

IA161

- To account for UDCs, we will use the feature SLASH (so-named because it comes from notation like S/NP to mean an S missing an NP)
- This is a non-local feature which originates with a trace, gets passed up the tree, and is finally bound by a filler

The bottom of a UDC: Traces



phonologically null, but structure-shares local and slash values

Traces

- Because the *local* value of a trace is structure-shared with the *slash* value, constraints on the trace will be constraints on the filler.
 - For example, hates specifies that its object be accusative, and this case information is local
 - So, the trace has [synsem|local|cat|head|case acc] as part of its entry, and thus the filler will also have to be accusative *He_i/Him_i, John likes_ i

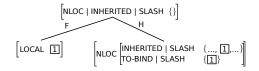
The middle of a UDC: The Nonlocal Feature Principle (NFP)

- For each NON-LOCAL feature, the *inherited* value on the mother is the union of the *inherited* values on the daughter minus the *to-bind* value on the head daughter.
- In other words, the slash information (which is part of inherited) percolates "up" the tree
- This allows the all the local information of a trace to "move up" to the filler

The middle of a UDC: The Nonlocal Feature Principle (NFP)

The top of a UDC: filler-head structures

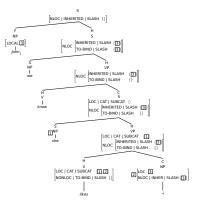
Example for a structure licensed by the filler-head schema



The middle of a UDC: The Nonlocal Feature Principle (NFP)

The analysis of the UDC example

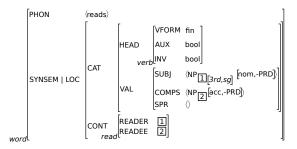
John_i we know She likes_i



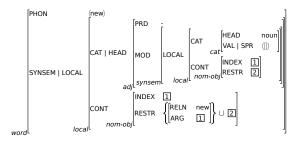
IA161

Syntactic Formalisms for Parsing Natural Languages

John **reads** a new book

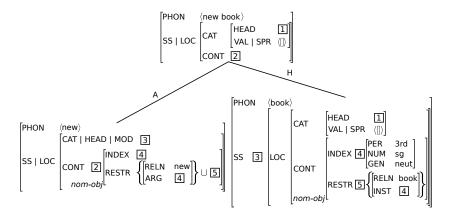


John reads a **NeW** book



John reads a **new book**

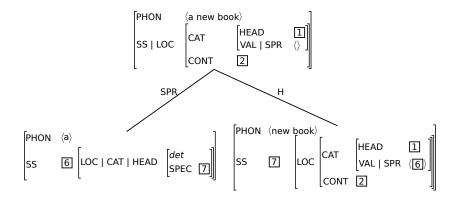
Note: apply head-adjunct schema



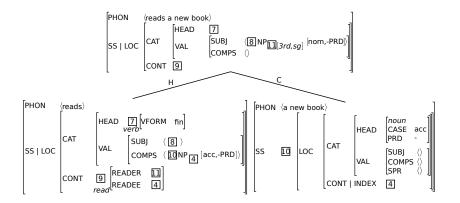
Syntactic Formalisms for Parsing Natural Languages

IA161

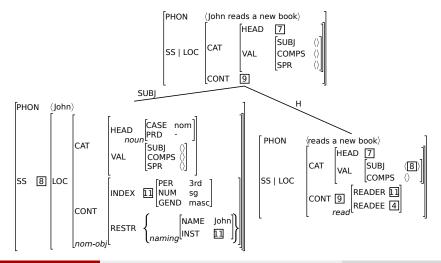
John reads a new book



John reads a new book



John reads a new book - completed analysis



IA161

Syntactic Formalisms for Parsing Natural Languages