

Chapter 11: Indexing and Hashing

Database System Concepts, 6th Ed.

©Silberschatz, Korth and Sudarshan See <u>www.db-book.com</u> for conditions on re-use



Chapter 11: Indexing and Hashing

- Basic Concepts
- Ordered Indices
- B⁺-Tree Index Files
- B-Tree Index Files
- Static Hashing
- Dynamic Hashing
- Comparison of Ordered Indexing and Hashing
- Index Definition in SQL
- Multiple-Key Access



Basic Concepts

- Indexing mechanisms used to speed up access to desired data.
 - E.g., author catalog in library
- Search Key attribute to set of attributes used to look up records in a file.
- An index file consists of records (called index entries) of the form

search-key	pointer
------------	---------

- Index files are typically much smaller than the original file
- Two basic kinds of indices:
 - Ordered indices: search keys are stored in sorted order
 - **Hash indices:** search keys are distributed uniformly across "buckets" using a "hash function".

Query Types & Index Evaluation Metrics

- Query types:
 - *Exact-match query*: records with a specified value in the attribute
 - Range (interval) query: records with an attribute value falling in a specified range of values
- Index evaluation metrics:
 - Access types supported efficiently (types of queries)
 - Access time
 - Insertion time
 - Deletion time
 - Space overhead



Ordered Indices

- In an ordered index, index entries are stored sorted on the search key value. E.g., author catalog in library.
- Primary index: in a sequential file, the index whose search key specifies the sequential order of the file.
 - Also called **clustering index**
 - The search key of a primary index is usually but not necessarily the primary key.
- Secondary index: an index whose search key specifies an order different from the sequential order of the file.
 - Also called **non-clustering index**
- Index-sequential file: sequential file with a primary index.



Dense Index Files

- Dense index Index record appears for every search-key value in the file.
- E.g. index on *ID* attribute of *instructor* relation

10101		├ →	10101	Srinivasan	Comp. Sci.	65000	
12121	_	├ →	12121	Wu	Finance	90000	
15151	_		15151	Mozart	Music	40000	
22222	_		22222	Einstein	Physics	95000	
32343	_	├ →	32343	El Said	History	60000	
33456	_		33456	Gold	Physics	87000	
45565	-		45565	Katz	Comp. Sci.	75000	
58583	_	├ →	58583	Califieri	History	62000	
76543	_	├ →	76543	Singh	Finance	80000	
76766	_		76766	Crick	Biology	72000	
83821	_		83821	Brandt	Comp. Sci.	92000	
98345	_	├ ──→	98345	Kim	Elec. Eng.	80000	



Dense Index Files (Cont.)

Dense index on *dept_name*, with *instructor* file sorted on *dept_name*

Biology –		76766	Crick	Biology	72000	
Comp. Sci. –		10101	Srinivasan	Comp. Sci.	65000	
Elec. Eng.		45565	Katz	Comp. Sci.	75000	
Finance	\sim	83821	Brandt	Comp. Sci.	92000	
History		98345	Kim	Elec. Eng.	80000	
Music	\backslash	12121	Wu	Finance	90000	
Physics		76543	Singh	Finance	80000	
		32343	El Said	History	60000	
	$\setminus \setminus$	58583	Califieri	History	62000	
		15151	Mozart	Music	40000	
		22222	Einstein	Physics	95000	
		33465	Gold	Physics	87000	



Sparse Index Files

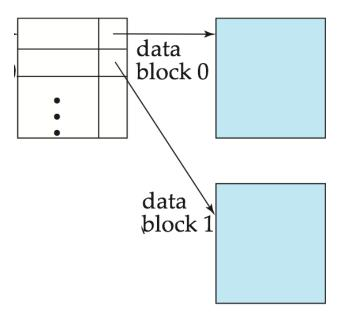
- Sparse Index: contains index records for only some search-key values.
 - Applicable when records are sequentially ordered on search-key
- To locate a record with search-key value *K* we:
 - Find index record with largest search-key value < K
 - Search file sequentially starting at the record to which the index record points

10101	10101	Srinivasan	Comp. Sci.	65000	
32343					
	12121	Wu	Finance	90000	
76766	15151	Mozart	Music	40000	
	22222	Einstein	Physics	95000	
	32343	El Said	History	60000	
	33456	Gold	Physics	87000	
\backslash	45565	Katz	Comp. Sci.	75000	
	58583	Califieri	History	62000	
$\langle \rangle$	76543	Singh	Finance	80000	
×	76766	Crick	Biology	72000	
	83821	Brandt	Comp. Sci.	92000	
	98345	Kim	Elec. Eng.	80000	
·					



Sparse Index Files (Cont.)

- Compared to dense indices:
 - Less space and less maintenance overhead for insertions and deletions.
 - Generally slower than dense index for locating records.
- Good tradeoff: sparse index with an index entry for every block in file, corresponding to least search-key value in the block.



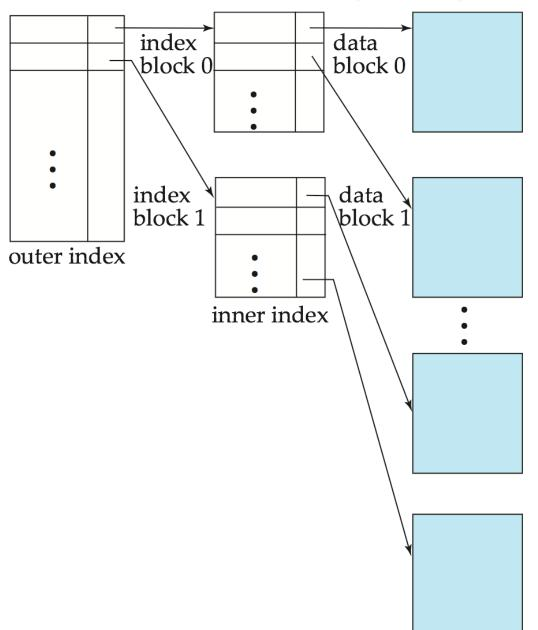


Multilevel Index

- If primary index does not fit in memory, access becomes expensive.
- Solution: treat primary index kept on disk as a sequential file and construct a sparse index on it.
 - outer index a sparse index of primary index
 - inner index the primary index file
- If even outer index is too large to fit in main memory, yet another level of index can be created, and so on.
- Indices at all levels must be updated on insertion or deletion from the file.



Multilevel Index (Cont.)





Index Update: Deletion

10101	10101	Srinivasan	Comp. Sci.	65000	
32343	12121	Wu	Finance	90000	
76766	15151	Mozart	Music	40000	
	22222	Einstein	Physics	95000	
If deleted record was the	32343	El Said	History	60000	
	33456	Gold	Physics	87000	
only record in the file with its	45565	Katz	Comp. Sci.	75000	
particular search-key value,	58583	Califieri	History	62000	
the search-key is deleted	76543	Singh	Finance	80000	\leftarrow
	76766	Crick	Biology	72000	
from the index also.	83821	Brandt	Comp. Sci.	92000	
	98345	Kim	Elec. Eng.	80000	

Single-level index entry deletion:^L

Dense indices – deletion of search-key is similar to file record deletion.

Sparse indices –

- if an entry for the search key exists in the index, it is deleted by replacing the entry in the index with the next search-key value in the file (in search-key order).
- If the next search-key value already has an index entry, the entry is deleted instead of being replaced.

Database System Concepts - 6th Edition



Index Update: Insertion

Single-level index insertion:

- Perform a lookup using the search-key value appearing in the record to be inserted.
- Dense indices if the search-key value does not appear in the index, insert it.
- **Sparse indices** if index stores an entry for each block of the file, no change needs to be made to the index unless a new block is created.
 - If a new block is created, the first search-key value appearing in the new block is inserted into the index.
- Multilevel index insertion and deletion:
 - algorithms are simple extensions of the single-level algorithms

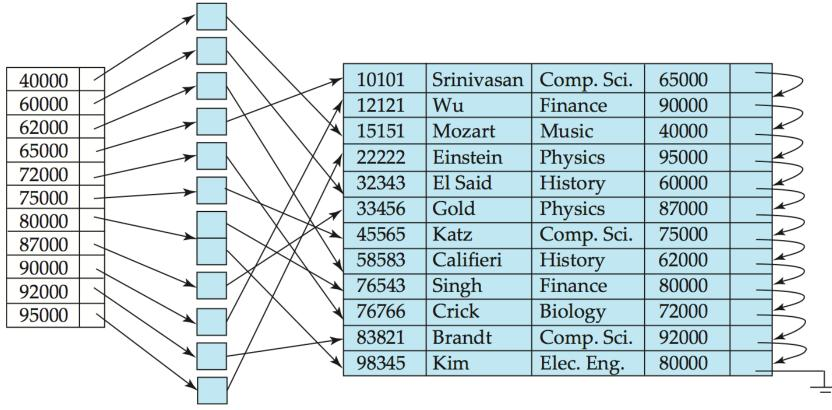


Secondary Indices

- Frequently, one wants to find all the records whose values in a certain field (which is not the search-key of the primary index) satisfy some condition.
 - Example 1: In the *instructor* relation stored sequentially by ID, we may want to find all instructors in a particular department
 - Example 2: as above, but where we want to find all instructors with a specified salary or with salary in a specified range of values
- We can have a secondary index with an index record for each search-key value



Secondary Indices Example



Secondary index on salary field of instructor

- Index record points to a bucket that contains pointers to all the actual records with that particular search-key value.
- Secondary indices have to be dense



Primary and Secondary Indices

- Indices offer substantial benefits when searching for records.
- BUT: Updating indices imposes overhead on database modification -- when a file is modified, every index on the file must be updated,
- Sequential scan using primary index is efficient, but a sequential scan using a secondary index is expensive
 - Each record access may fetch a new block from disk
 - Block fetch requires about 5 to 10 milliseconds, versus about 100 nanoseconds for memory access



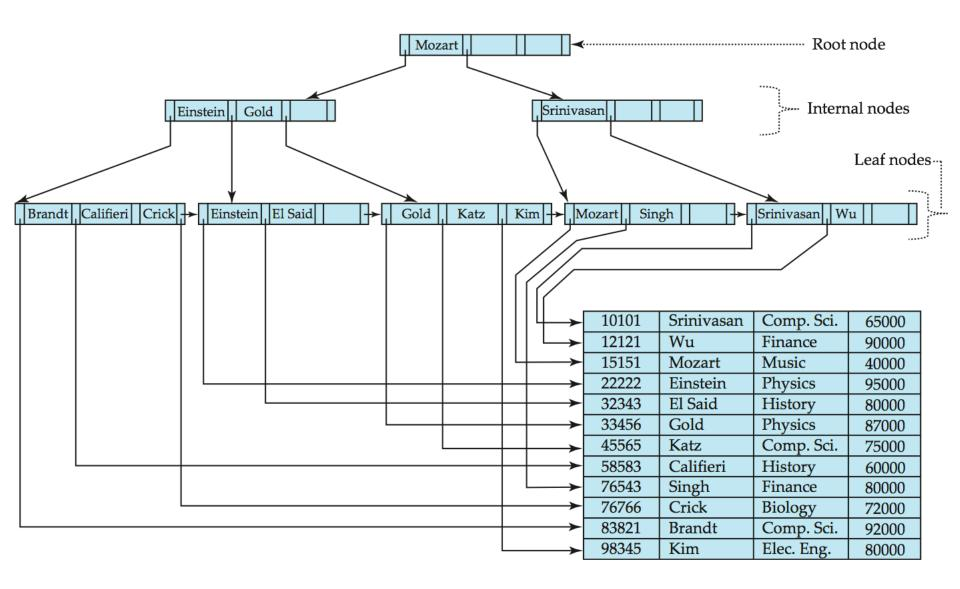
B+-Tree Index Files

B⁺-tree indices are an alternative to indexed-sequential files.

- Disadvantage of indexed-sequential files
 - performance degrades as file grows, since many overflow blocks get created.
 - Periodic reorganization of entire file is required.
- Advantage of B⁺-tree index files:
 - automatically reorganizes itself with small, local, changes, in the face of insertions and deletions.
 - Reorganization of entire file is not required to maintain performance.
- (Minor) disadvantage of B⁺-trees:
 - extra insertion and deletion overhead, space overhead.
- Advantages of B⁺-trees outweigh disadvantages
 - B⁺-trees are used extensively



Example of B+-Tree



Database System Concepts - 6th Edition



B+-Tree Index Files (Cont.)

A B⁺-tree is a rooted tree satisfying the following properties:

- All paths from root to leaf are of the same length
- Each node that is not a root or a leaf has between $\lceil n/2 \rceil$ and *n* children.
- A leaf node has between $\lceil (n-1)/2 \rceil$ and n-1 values
- Special cases:
 - If the root is not a leaf, it has at least 2 children.
 - If the root is a leaf (that is, there are no other nodes in the tree), it can have between 0 and (n-1) values.



B+-Tree Node Structure

Typical node

<i>P</i> ₁	<i>K</i> ₁	<i>P</i> ₂	•••	<i>P</i> _{<i>n</i>-1}	<i>K</i> _{<i>n</i>-1}	P _n
-----------------------	-----------------------	-----------------------	-----	--------------------------------	--------------------------------	----------------

- K_i are the search-key values
- P_i are pointers to children (for non-leaf nodes) or pointers to records or buckets of records (for leaf nodes).

The search-keys in a node are ordered

 $K_1 < K_2 < K_3 < \ldots < K_{n-1}$

(Initially assume no duplicate keys, address duplicates later)



Leaf Nodes in B⁺-Trees

Properties of a leaf node:

- For i = 1, 2, ..., n-1, pointer P_i points to a file record with search-key value K_i ,
- If L_i, L_j are leaf nodes and i < j, L_i's search-key values are less than or equal to L_j's search-key values
- P_n points to next leaf node in search-key order leaf node

Brandt Califieri Crick - Pointer to next leaf node								
	10101	Srinivasan	Comp. Sci.	65000				
	12121	Wu	Finance	90000				
	15151	Mozart	Music	40000				
	22222	Einstein	Physics	95000				
	32343	El Said	History	80000				
	33456	Gold	Physics	87000				
	45565	Katz	Comp. Sci.	75000				
► ►	58583	Califieri	History	60000				
	76543	Singh	Finance	80000				
	76766	Crick	Biology	72000				
└ ≻	83821	Brandt	Comp. Sci.	92000				
	98345	Kim	Elec. Eng.	80000				

Database System Concepts - 6th Edition

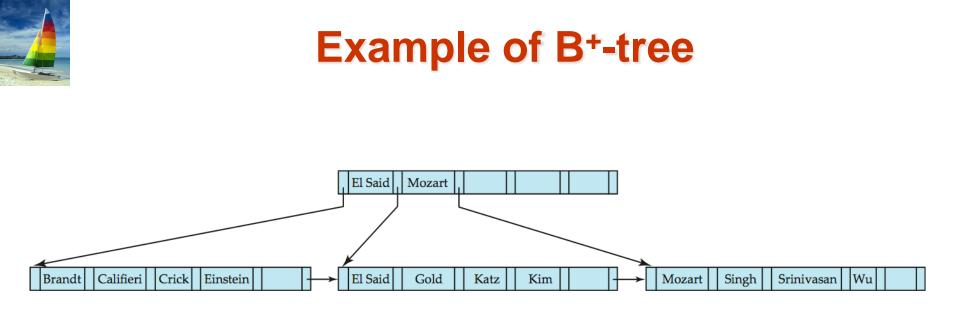
©Silberschatz, Korth and Sudarshan



Non-Leaf Nodes in B⁺-Trees

- Non leaf nodes form a multi-level sparse index on the leaf nodes. For a non-leaf node with *m* pointers:
 - All the search-keys in the subtree to which P_1 points are less than K_1
 - For $2 \le i \le n 1$, all the search-keys in the subtree to which P_i points have values greater than or equal to K_{i-1} and less than K_i
 - All the search-keys in the subtree to which P_n points have values greater than or equal to K_{n-1}

$$P_1$$
 K_1 P_2 \dots P_{n-1} K_{n-1} P_n



B+-tree for *instructor* file (n = 6)

Leaf nodes must have between 3 and 5 values

- Non-leaf nodes other than root must have between 3 and 6 children
 - $(\lceil n/2 \rceil \text{ and } n)$.
- Root must have at least 2 children.



Observations about B+-trees

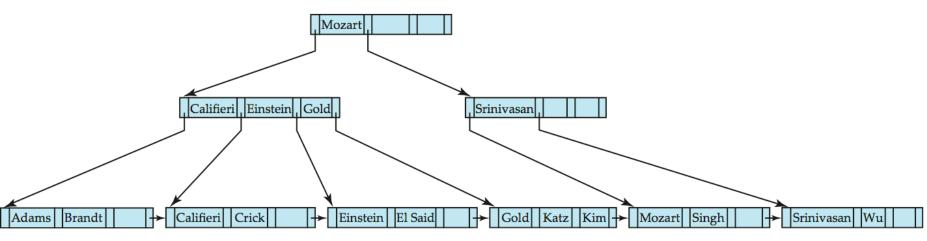
- Since the inter-node connections are done by pointers, "logically" close blocks need not be "physically" close.
- The non-leaf levels of the B+-tree form a hierarchy of sparse indices.
- The B⁺-tree contains a relatively small number of levels
 - ▶ Level below root has at least 2* [n/2] values
 - Next level has at least 2* [n/2] * [n/2] values
 - .. etc.
 - If there are K search-key values in the file, the tree height is no more than [log_[n/2](K)]
 - thus searches can be conducted efficiently.
- Insertions and deletions to the main file can be handled efficiently, as the index can be restructured in logarithmic time (as we shall see).



Queries on B+-Trees

Find record with search-key value V.

- 1. C=root
- 2. While C is not a leaf node {
 - 1. Let *i* be least value s.t. $V \leq K_{i}$.
 - 2. If no such exists, set C = last non-null pointer in C
 - 3. Else { if $(V = K_i)$ Set $C = P_{i+1}$ else set $C = P_i$ }
- 3. Let *i* be least value s.t. $K_i = V$
- 4. If there is such a value *i*, follow pointer P_i to the desired record.
- 5. Else no record with search-key value k exists.



Database System Concepts - 6th Edition

©Silberschatz, Korth and Sudarshan



Handling Duplicates

With duplicate search keys

- In both leaf and internal nodes,
 - we cannot guarantee that $K_1 < K_2 < K_3 < \ldots < K_{n-1}$
 - but can guarantee $K_1 \leq K_2 \leq K_3 \leq \ldots \leq K_{n-1}$
- Search-keys in the subtree to which P_i points
 - are $\leq K_{i}$, but not necessarily $< K_{i}$
 - To see why, suppose same search key value V is present in two leaf node L_i and L_{i+1}. Then in parent node K_i must be equal to V



Handling Duplicates

We modify find procedure as follows

- traverse P_i even if $V = K_i$
- As soon as we reach a leaf node C check if C has only search key values less than V
 - if so set C = right sibling of C before checking whether C contains V
- Procedure printAll
 - uses modified find procedure to find first occurrence of V
 - Traverse through consecutive leaves to find all occurrences of V

** Errata note: modified find procedure missing in first printing of 6th edition



Queries on B+-Trees (Cont.)

- If there are *K* search-key values in the file, the height of the tree is no more than $\lceil \log_{\lceil n/2 \rceil}(K) \rceil$.
- A node is generally the same size as a disk block, typically 4 kilobytes
 - and *n* is typically around 100 (40 bytes per index entry).
- With 1 million search key values and n = 100
 - at most $log_{50}(1,000,000) = 4$ nodes are accessed in a lookup.
- Contrast this with a balanced binary tree with 1 million search key values around 20 nodes are accessed in a lookup
 - above difference is significant since every node access may need a disk I/O, costing around 20 milliseconds



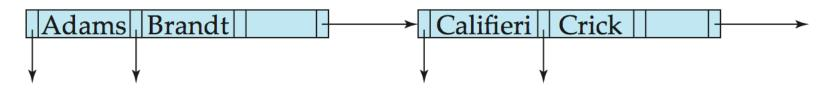
Updates on B+-Trees: Insertion

- 1. Find the leaf node in which the search-key value would appear
- 2. If the search-key value is already present in the leaf node
 - 1. Add record to the file
 - 2. If necessary add a pointer to the bucket.
- 3. If the search-key value is not present, then
 - 1. add the record to the main file (and create a bucket if necessary)
 - 2. If there is room in the leaf node, insert (key-value, pointer) pair in the leaf node
 - 3. Otherwise, split the node (along with the new (key-value, pointer) entry) as discussed in the next slide.



Updates on B+-Trees: Insertion (Cont.)

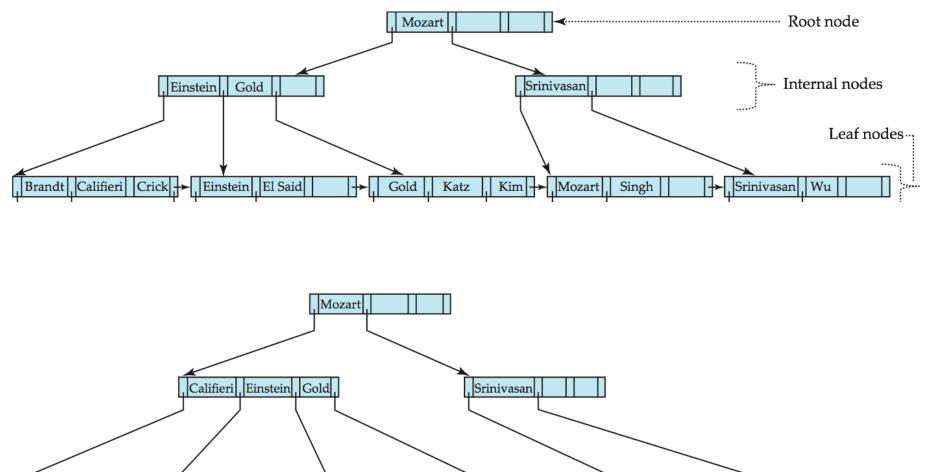
- Splitting a leaf node:
 - take the *n* (search-key value, pointer) pairs (including the one being inserted) in sorted order. Place the first [*n*/2] in the original node, and the rest in a new node.
 - let the new node be p, and let k be the least key value in p. Insert (k,p) in the parent of the node being split.
 - If the parent is full, split it and **propagate** the split further up.
- Splitting of nodes proceeds upwards till a node that is not full is found.
 - In the worst case the root node may be split increasing the height of the tree by 1.



Result of splitting node containing Brandt, Califieri and Crick on inserting Adams Next step: insert entry with (Califieri,pointer-to-new-node) into parent



B⁺-Tree Insertion



B⁺-Tree before and after insertion of "Adams"

El Said

Einstein

÷

Califieri

Crick

Brandt

Adams

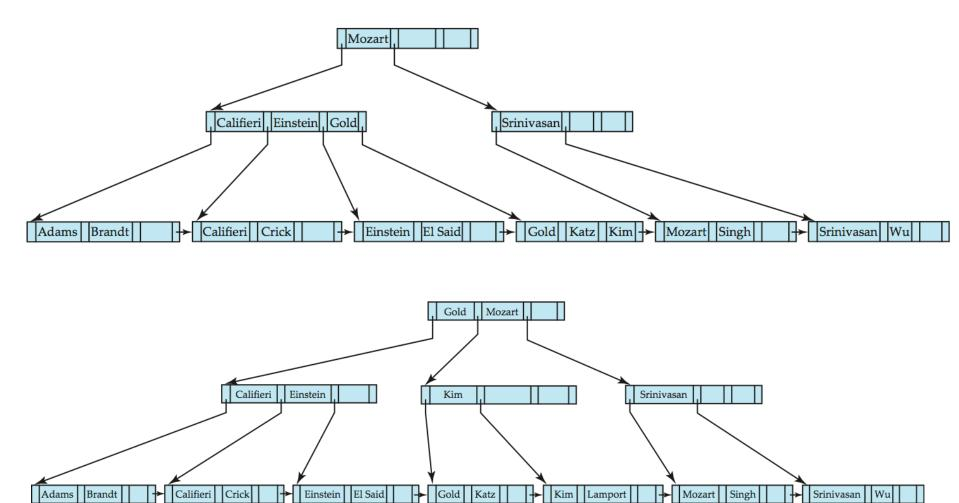
Gold Katz Kim +

Mozart Singh

Srinivasan Wu



B⁺-Tree Insertion



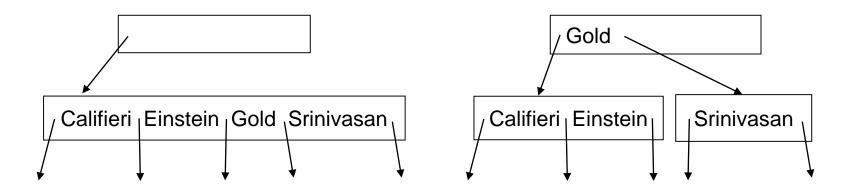
B+-Tree before and after insertion of "Lamport"



Insertion in B⁺-Trees (Cont.)

- Splitting a non-leaf node: when inserting (k,p) into an already full internal node N
 - Copy N to an in-memory area M with space for n+1 pointers and n keys
 - Insert (k,p) into M
 - Copy $P_1, K_1, ..., K_{\lceil n/2 \rceil 1}, P_{\lceil n/2 \rceil}$ from M back into node N
 - Copy $P_{\lceil n/2 \rceil+1}, K_{\lceil n/2 \rceil+1}, \dots, K_n, P_{n+1}$ from M into newly allocated node N'
 - Insert ($K_{\lceil n/2 \rceil}$, N') into parent N

Read pseudocode in book!





Updates on B+-Trees: Deletion

- Find the record to be deleted, and remove it from the main file and from the bucket (if present)
- Remove (search-key value, pointer) from the leaf node if there is no bucket or if the bucket has become empty
- If the node has too few entries due to the removal, and the entries in the node and a sibling fit into a single node, then *merge siblings:*
 - Insert all the search-key values in the two nodes into a single node (the one on the left), and delete the other node.
 - Delete the pair (K_{i-1} , P_i), where P_i is the pointer to the deleted node, from its parent, recursively using the above procedure.

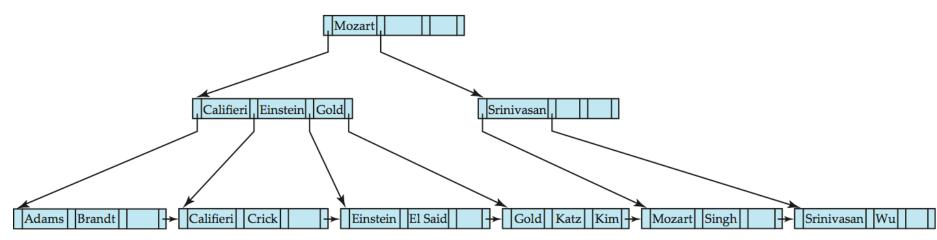


Updates on B+-Trees: Deletion

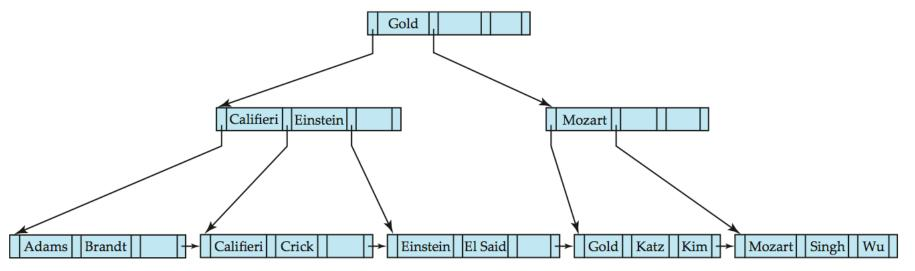
- Otherwise, if the node has too few entries due to the removal, but the entries in the node and a sibling do not fit into a single node, then redistribute pointers:
 - Redistribute the pointers between the node and a sibling such that both have more than the minimum number of entries.
 - Update the corresponding search-key value in the parent of the node.
- The node deletions may cascade upwards till a node which has $\lceil n/2 \rceil$ or more pointers is found.
- If the root node has only one pointer after deletion, it is deleted and the sole child becomes the root.



Examples of B⁺-Tree Deletion



Before and after deleting "Srinivasan"

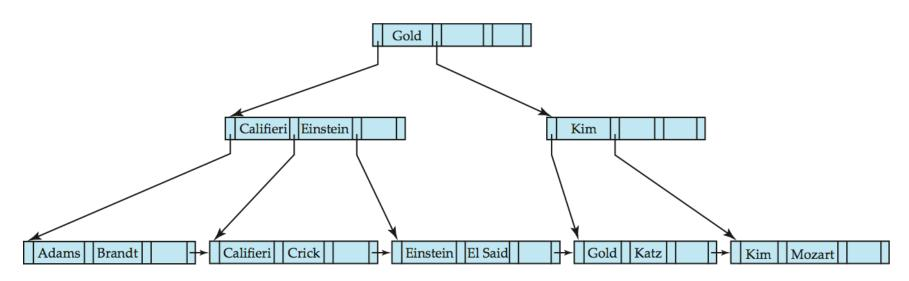


Deleting "Srinivasan" causes merging of under-full leaves

Database System Concepts - 6th Edition

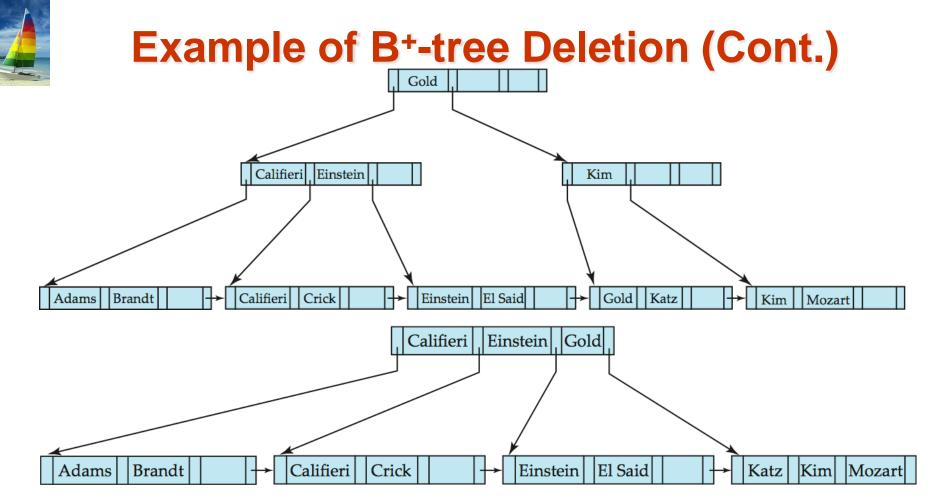
©Silberschatz, Korth and Sudarshan

Examples of B⁺-Tree Deletion (Cont.)



Deletion of "Singh" and "Wu" from result of previous example

- Leaf containing Singh and Wu became underfull, and borrowed a value Kim from its left sibling
- Search-key value in the parent changes as a result



Before and after deletion of "Gold" from earlier example

- Node with Gold and Katz became underfull, and was merged with its sibling
- Parent node becomes underfull, and is merged with its sibling
 - Value separating two nodes (at the parent) is pulled down when merging
 - Root node then has only one child, and is deleted

Database System Concepts - 6th Edition



Non-Unique Search Keys

- Alternatives to scheme described earlier
 - Buckets on separate block (bad idea)
 - List of tuple pointers with each key
 - Extra code to handle long lists
 - Deletion of a tuple can be expensive if there are many duplicates on search key (why?)
 - Low space overhead, no extra cost for queries
 - Make search key unique by adding a record-identifier
 - Extra storage overhead for keys
 - Simpler code for insertion/deletion
 - Widely used

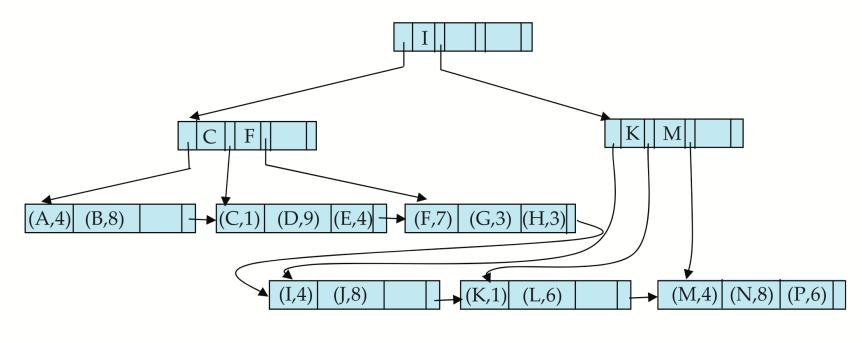


B+-Tree File Organization

- Index file degradation problem is solved by using B⁺-Tree indices.
- Data file degradation problem is solved by using B⁺-Tree File Organization.
- The leaf nodes in a B⁺-tree file organization store records, instead of pointers.
- Leaf nodes are still required to be half full
 - Since records are larger than pointers, the maximum number of records that can be stored in a leaf node is less than the number of pointers in a nonleaf node.
- Insertion and deletion are handled in the same way as insertion and deletion of entries in a B⁺-tree index.



B⁺-Tree File Organization (Cont.)



Example of B⁺-tree File Organization

- Good space utilization important since records use more space than pointers.
- To improve space utilization, involve more sibling nodes in redistribution during splits and merges
 - Involving 2 siblings in redistribution (to avoid split / merge where possible) results in each node having at least $\lfloor 2n/3 \rfloor$ entries



Other Issues in Indexing

Record relocation and secondary indices

- If a record moves, all secondary indices that store record pointers have to be updated
- Node splits in B⁺-tree file organizations become very expensive
- Solution: use primary-index search key instead of record pointer in secondary index
 - Extra traversal of primary index to locate record
 - Higher cost for queries, but node splits are cheap
 - Add record-id if primary-index search key is non-unique



Indexing Strings

Variable length strings as keys

- Variable fanout
- Use space utilization as criterion for splitting, not number of pointers
- Prefix compression
 - Key values at internal nodes can be prefixes of full key
 - Keep enough characters to distinguish entries in the subtrees separated by the key value
 - E.g. "Silas" and "Silberschatz" can be separated by "Silb"
 - Keys in leaf node can be compressed by sharing common prefixes



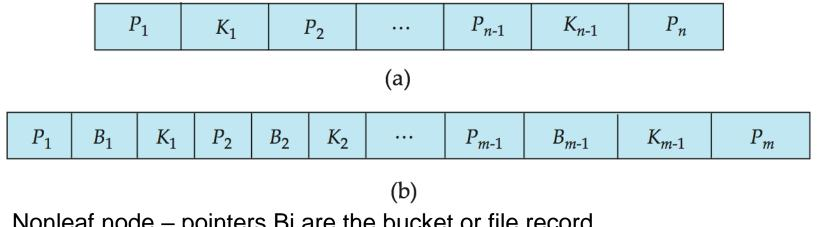
Bulk Loading and Bottom-Up Build

- Inserting entries one-at-a-time into a B⁺-tree requires \geq 1 IO per entry
 - assuming leaf level does not fit in memory
 - can be very inefficient for loading a large number of entries at a time (bulk loading)
- Efficient alternative 1:
 - sort entries first (using efficient external-memory sort algorithms discussed later in Section 12.4)
 - insert in sorted order
 - insertion will go to existing page (or cause a split)
 - much improved IO performance, but most leaf nodes half full
- Efficient alternative 2: Bottom-up B+-tree construction
 - As before sort entries
 - And then create tree layer-by-layer, starting with leaf level
 - details as an exercise
 - Implemented as part of bulk-load utility by most database systems



B-Tree Index Files

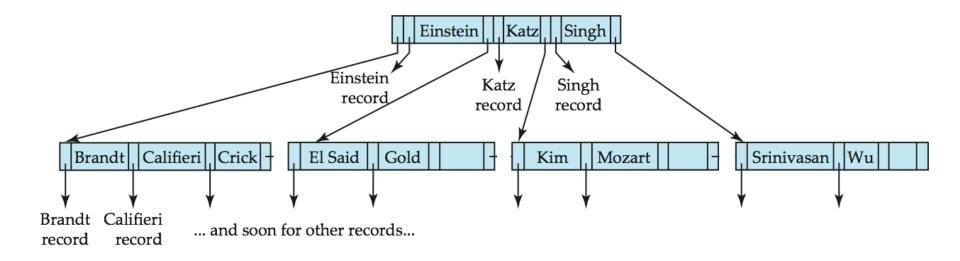
- Similar to B+-tree, but B-tree allows search-key values to appear only once; eliminates redundant storage of search keys.
- Search keys in nonleaf nodes appear nowhere else in the Btree; an additional pointer field for each search key in a nonleaf node must be included.
- Generalized B-tree leaf node



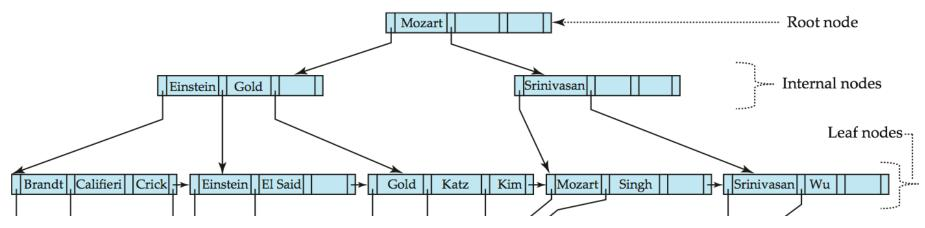
 Nonleaf node – pointers Bi are the bucket or file record pointers.



B-Tree Index File Example



B-tree (above) and B+-tree (below) on same data



Database System Concepts - 6th Edition

©Silberschatz, Korth and Sudarshan



B-Tree Index Files (Cont.)

- Advantages of B-Tree indices:
 - May use less tree nodes than a corresponding B+-Tree.
 - Sometimes possible to find search-key value before reaching leaf node.
- Disadvantages of B-Tree indices:
 - Only small fraction of all search-key values are found early
 - Non-leaf nodes are larger, so fan-out is reduced. Thus, B-Trees typically have greater depth than corresponding B⁺-Tree
 - Insertion and deletion more complicated than in B⁺-Trees
 - Implementation is harder than B⁺-Trees.
- Typically, advantages of B-Trees do not out weigh disadvantages.



Indices on Multiple Keys

- Composite search keys are search keys containing more than one attribute
 - E.g. (*dept_name*, *salary*)
- Lexicographic ordering: (a₁, a₂) < (b₁, b₂) if either
 - a₁ < b₁, or
 - $a_1 = b_1$ and $a_2 < b_2$



Indices on Multiple Attributes

Suppose we have an index on combined search-key (*dept_name, salary*).

With the where clause

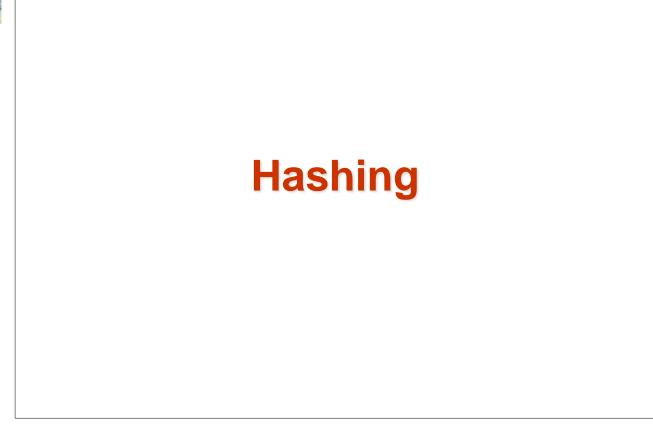
where dept_name = "Finance" and salary = 80000
the index on (dept_name, salary) can be used to fetch only records
that satisfy both conditions.

- Using separate indices in less efficient we may fetch many records (or pointers) that satisfy only one of the conditions.
- Can also efficiently handle where dept_name = "Finance" and salary < 80000</p>
- But cannot efficiently handle

where *dept_name* < "Finance" and *balance* = 80000

May fetch many records that satisfy the first but not the second condition





Database System Concepts, 6th Ed.

©Silberschatz, Korth and Sudarshan See <u>www.db-book.com</u> for conditions on re-use



Static Hashing

- A bucket is a unit of storage containing one or more records (a bucket is typically a disk block).
- In a hash file organization we obtain the bucket of a record directly from its search-key value using a hash function.
 - Hash function *h* is a function from the set of all search-key values *K* to the set of all bucket addresses *B*.
 - Hash function is used to locate records for access, insertion as well as deletion.
- Records with different search-key values may be mapped to the same bucket
 - thus entire bucket has to be searched sequentially to locate a record.



Example of Hash File Organization

Hash file organization of *instructor* file, using *dept_name* as key (See figure in next slide.)

- There are 10 buckets,
- The binary representation of the *i*th character is assumed to be the integer *i*.
- The hash function returns the sum of the binary representations of the characters modulo 10
 - E.g. h(Music) = 1 h(History) = 2 h(Physics) = 3 h(Elec. Eng.) = 3



Example of Hash File Organization

bucket 0

bucket 1

15151	Mozart	Music	40000

bucket 2

32343	El Said	History	80000	
58583	Califieri	History	60000	

bucket 3

22222	Einstein	Physics	95000
33456	Gold	Physics	87000
98345	Kim	Elec. Eng.	80000

bucket 4

12121	Wu	Finance	90000
76543	Singh	Finance	80000

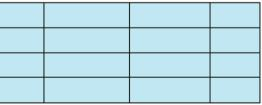
bucket 5

76766	Crick	Biology	72000

bucket 6

1	10101	Srinivasan	Comp. Sci.	65000
4	45565	Katz	Comp. Sci.	75000
8	83821	Brandt	Comp. Sci.	92000

bucket 7



Hash file organization of *instructor* file, using *dept_name* as key (see previous slide for details).



Hash Functions

- Worst hash function maps all search-key values to the same bucket; this makes access time proportional to the number of search-key values in the file.
- An ideal hash function is uniform, i.e., each bucket is assigned the same number of search-key values from the set of all possible values.
- Ideal hash function is random, so each bucket will have the same number of records assigned to it irrespective of the actual distribution of search-key values in the file.
- Typical hash functions perform computation on the internal binary representation of the search-key.
 - For example, for a string search-key, the binary representations of all the characters in the string could be added and the sum modulo the number of buckets could be returned.

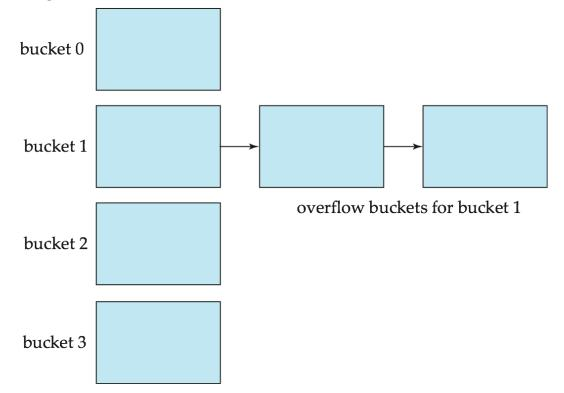


Handling of Bucket Overflows

- Bucket overflow can occur because of
 - Insufficient buckets
 - Skew in distribution of records. This can occur due to two reasons:
 - multiple records have same search-key value
 - chosen hash function produces non-uniform distribution of key values
- Although the probability of bucket overflow can be reduced, it cannot be eliminated; it is handled by using overflow buckets.

Handling of Bucket Overflows (Cont.)

 Overflow chaining – the overflow buckets of a given bucket are chained together in a linked list.



- Above scheme is called closed hashing.
 - An alternative, called **open hashing**, which does not use overflow buckets, is not suitable for database applications.

Database System Concepts - 6th Edition

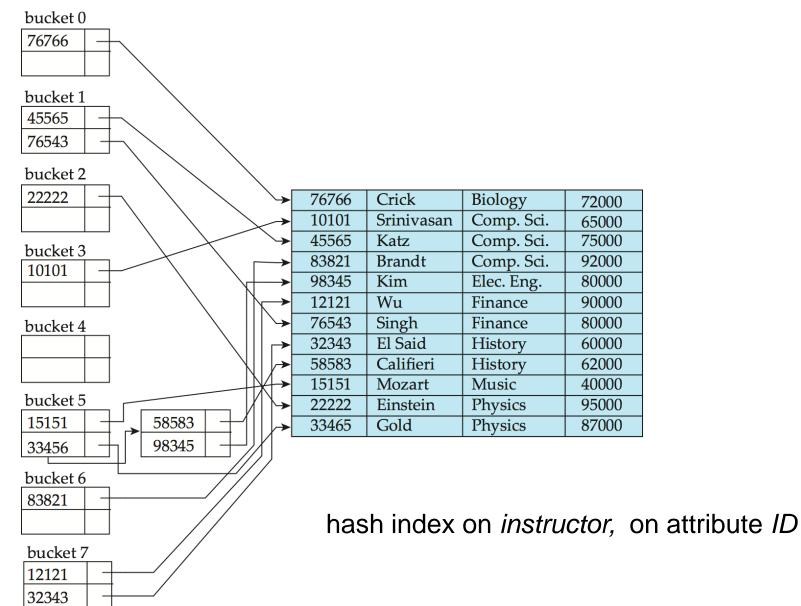


Hash Indices

- Hashing can be used not only for file organization, but also for indexstructure creation.
- A hash index organizes the search keys, with their associated record pointers, into a hash file structure.
- Strictly speaking, hash indices are always secondary indices
 - if the file itself is organized using hashing, a separate primary hash index on it using the same search-key is unnecessary.
 - However, we use the term hash index to refer to both secondary index structures and hash organized files.



Example of Hash Index



Database System Concepts - 6th Edition



Deficiencies of Static Hashing

- In static hashing, function h maps search-key values to a fixed set of B bucket addresses. Databases grow or shrink with time.
 - If initial number of buckets is too small, and file grows, performance will degrade due to too much overflows.
 - If space is allocated for anticipated growth, a significant amount of space will be wasted initially (and buckets will be underfilled).
 - If database shrinks, again space will be wasted.
- One solution: periodic re-organization of the file with a new hash function
 - Expensive, disrupts normal operations
- Better solution: allow the number of buckets to be modified dynamically.

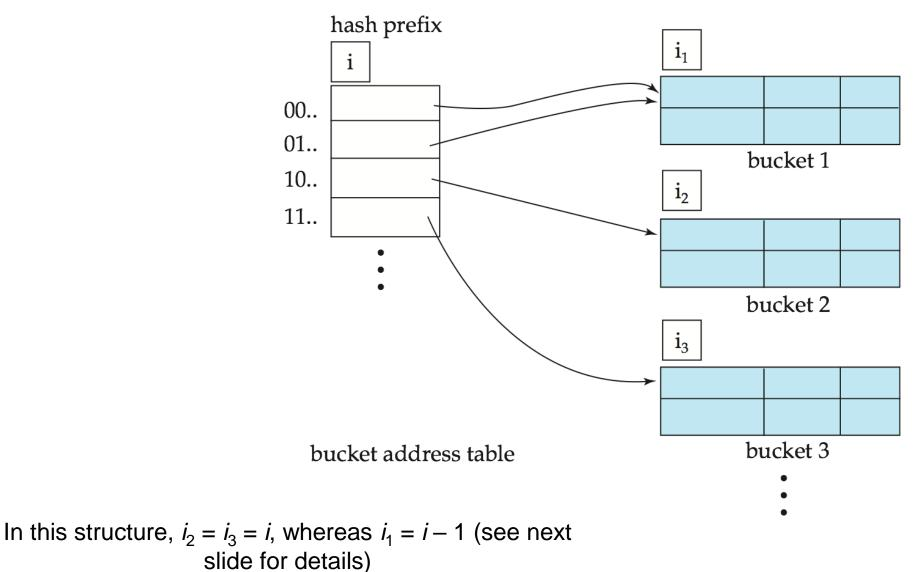


Dynamic Hashing

- Good for database that grows and shrinks in size
- Allows the hash function to be modified dynamically
- Extendable hashing one form of dynamic hashing
 - Hash function generates values over a large range typically b-bit integers, with b = 32.
 - At any time use only a prefix of the hash function to index into a table of bucket addresses.
 - Let the length of the prefix be *i* bits, $0 \le i \le 32$.
 - Bucket address table size = 2^{i} . Initially i = 0
 - Value of *i* grows and shrinks as the size of the database grows and shrinks.
 - Multiple entries in the bucket address table may point to a bucket (why?)
 - Thus, actual number of buckets is $< 2^{i}$
 - The number of buckets also changes dynamically due to coalescing and splitting of buckets.

General Extendable Hash Structure

 $h(Physics) = 1001\ 1000\ 0011\ 1111\ 1001\ 1100\ 0000\ 0001$



Database System Concepts - 6th Edition



Use of Extendable Hash Structure

- Each bucket *j* stores a value *i*_j
 - All the entries that point to the same bucket have the same values on the first *i_i* bits.
- To locate the bucket containing search-key K_i :
 - 1. Compute $h(K_j) = X$
 - 2. Use the <u>first *i* high order bits</u> of *X* as a displacement into bucket address table, and follow the pointer to appropriate bucket
- To insert a record with search-key value K_i
 - follow same procedure as look-up and locate the bucket, say *j*.
 - If there is room in the bucket *j* insert record in the bucket.
 - Else the bucket must be split and insertion re-attempted (next slide.)
 - Overflow buckets used instead in some cases (will see shortly)

Insertion in Extendable Hash Structure (Cont)

To split a bucket *j* when inserting record with search-key value K_j :

- If $i > i_j$ (more than one pointer to bucket *j*)
 - Allocate a new bucket *z*, and set $i_j = i_z = (i_j + 1)$
 - Update the second half of the bucket address table entries originally pointing to j, to point to z
 - Remove each record in bucket *j* and reinsert (in *j* or *z*)
 - Recompute new bucket for K_j and insert record in the bucket (further splitting is required if the bucket is still full)
- If $i = i_j$ (only one pointer to bucket *j*)
 - If *i* reaches some limit *b*, or too many splits have happened in this insertion, create an overflow bucket
 - Else
 - ▶ Increment *i* and double the size of the bucket address table.
 - Replace each entry in the table by two entries that point to the same bucket.
 - Recompute new bucket address table entry for K_j Now $i > i_j$ so use the first case above.

Deletion in Extendable Hash Structure

- To delete a key value,
 - locate it in its bucket and remove it.
 - The bucket itself can be removed if it becomes empty (with appropriate updates to the bucket address table).
 - Coalescing of buckets can be done (can coalesce only with a "buddy" bucket having same value of i_j and same i_j –1 prefix, if it is present)
 - Decreasing bucket address table size is also possible
 - Note: decreasing bucket address table size is an expensive operation and should be done only if number of buckets becomes much smaller than the size of the table



Use of Extendable Hash Structure: Example

dept_name

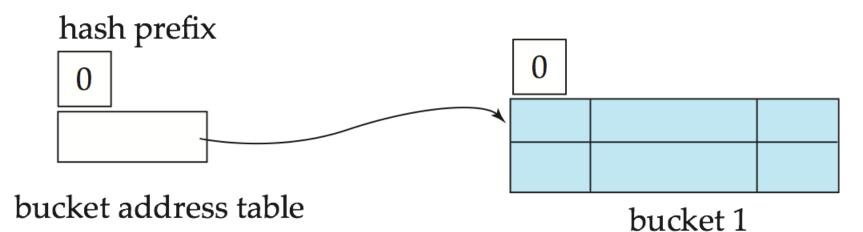
Biology Comp. Sci. Elec. Eng. Finance History Music Physics

h(*dept_name*)

0010 1101 1111 1011 0010 1100 0011 0000 1111 0001 0010 0100 1001 0011 0110 1101 0100 0011 1010 1100 1100 0110 1101 1111 1010 0011 1010 0000 1100 0110 1001 1111 1100 0111 1110 1101 1011 1111 0011 1010 0011 0101 1010 0110 1100 1001 1110 1011 1001 1000 0011 1111 1001 1100 0000 0001



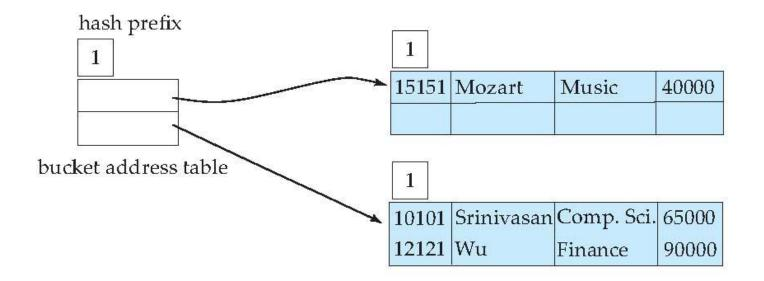
Initial Hash structure; bucket size = 2



Database System Concepts - 6th Edition

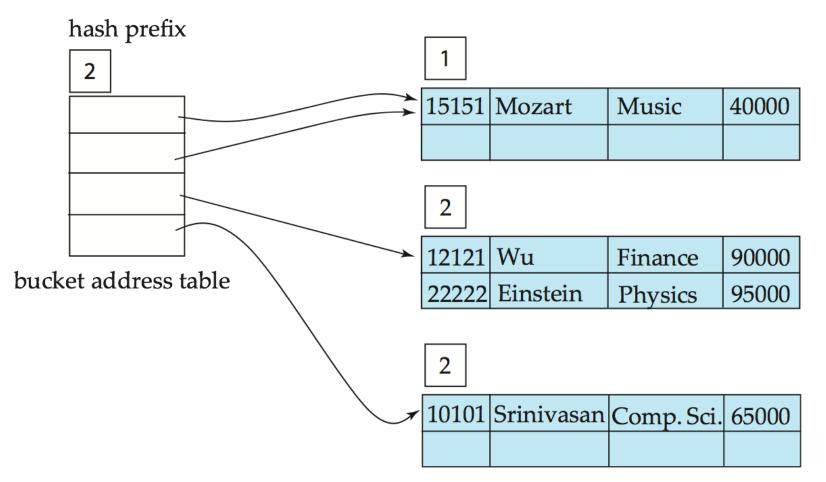


 Hash structure after insertion of "Mozart", "Srinivasan", and "Wu" records





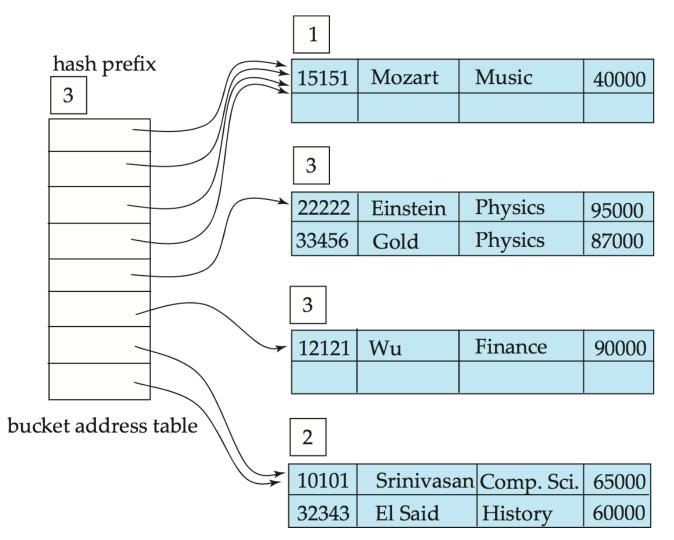
Hash structure after insertion of (22222, Einstein, Physics, 95000) record



Database System Concepts - 6th Edition



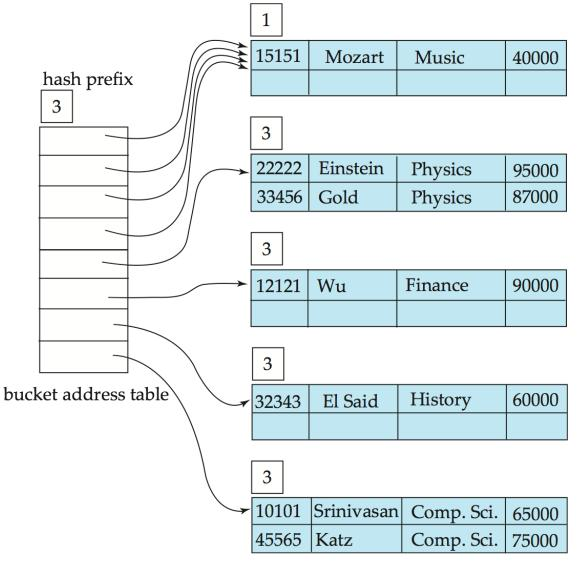
Hash structure after insertion of Gold and El Said records



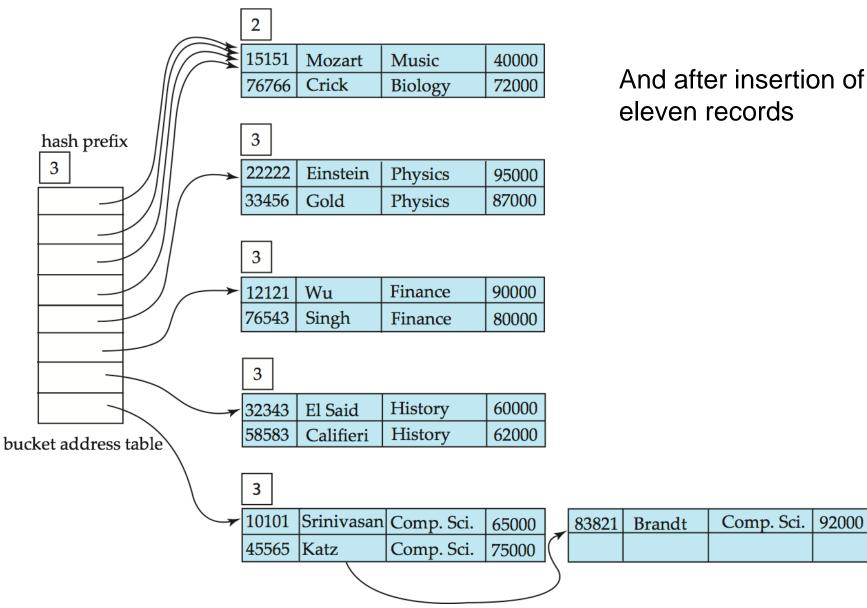


Example (Cont.)

Hash structure after insertion of Katz record





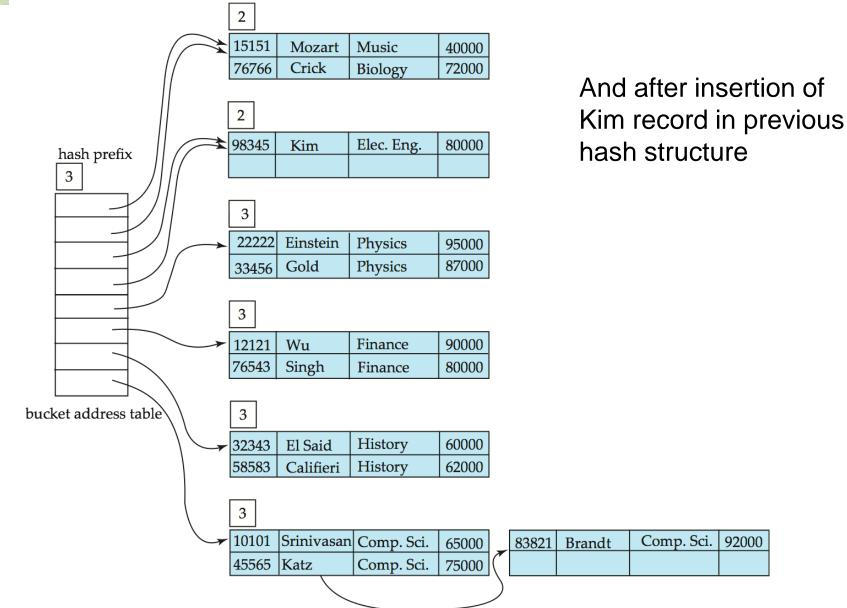


Database System Concepts - 6th Edition

©Silberschatz, Korth and Sudarshan

92000





Database System Concepts - 6th Edition

©Silberschatz, Korth and Sudarshan

92000

Extendable Hashing vs. Other Schemes

- Benefits of extendable hashing:
 - Hash performance does not degrade with growth of file
 - Minimal space overhead
- Disadvantages of extendable hashing
 - Extra level of indirection to find desired record
 - Bucket address table may itself become very big (larger than memory)
 - Cannot allocate very large contiguous areas on disk either
 - Solution: B⁺-tree structure to locate desired record in bucket address table
 - Changing size of bucket address table is an expensive operation
- Linear hashing is an alternative mechanism
 - Allows incremental growth of its directory (equivalent to bucket address table)
 - At the cost of more bucket overflows

Comparison of Ordered Indexing and Hashing

- Cost of periodic re-organization
- Relative frequency of insertions and deletions
- Is it desirable to optimize average access time at the expense of worst-case access time?
- Expected type of queries:
 - Hashing is generally better at retrieving records having a specified value of the key.
 - If range (interval) queries are common, ordered indices are to be preferred
- In practice:
 - PostgreSQL supports hash indices, but discourages use due to poor performance
 - Oracle supports static hash organization, but not hash indices
 - SQLServer supports only B+-trees



Index Definition in SQL

Create an index

create index <index-name> **on** <relation-name> (<attribute-list>)

E.g.: create index dept_index on instructor (dept_name)

- Use create unique index to indirectly specify and enforce the condition that the search key is a candidate key is a candidate key.
 - Not really required if SQL **unique** integrity constraint is supported
- To drop an index

drop index <index-name>

Most database systems allow specification of type of index, and clustering.



End of Chapter

Database System Concepts, 6th Ed.

©Silberschatz, Korth and Sudarshan See <u>www.db-book.com</u> for conditions on re-use