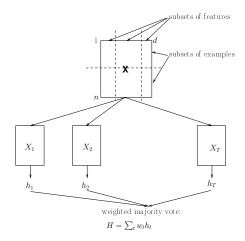
PA196: Pattern Recognition 08. Multiple classifier systems (cont'd)

> Dr. Vlad Popovici popovici@recetox.muni.cz

> > RECETOX Masaryk University, Brno

> > > ▲□▶ ▲□▶ ▲ 三▶ ▲ 三▶ - 三 - のへぐ

General idea



・ロト・四ト・ヨト・ヨト・日・ション

Outline

▲□▶ ▲□▶ ▲ □▶ ▲ □▶ ▲ □ ● の < @



2 Random forests

3 AdaBoost

Introduction Basic AdaBoost Different views on AdaBoost An additive logistic regression perspective

Bagging (Breiman, 1996)

ション キョン キョン キョン しょう

- bagging = bootstrap aggregation
- create *T* bootstrap samples *X*_t by sampling with replacement
- train a classifier on each X_t
- aggregate the classifications by plurality voting to obtain the aggregated classifier *H*
- a similar approach works for regression
- works well with unstable classifiers (with high variance): decision trees, neural networks

Why does bagging work?

• reduces variance (due to sampling in the test sets):

$$\mathbb{E}[(y - H(\mathbf{x}))^2] = (y - \mathbb{E}[H(\mathbf{x})])^2 + \mathbb{E}[(H(\mathbf{x}) - \mathbb{E}[(H(\mathbf{x}))])^2]$$

= bias² + variance

• the bias of *H* remains approximately the same as for *h_t*:

$$\operatorname{Bias}(H) = \frac{1}{T} \sum_{t=1}^{T} \operatorname{Bias}(h_t)$$

but the variance is reduced:

$$\operatorname{Var}(H) \approx \frac{1}{T}\operatorname{Var}(h_1)$$

▲□▶ ▲□▶ ▲ □▶ ▲ □▶ ▲ □ ● の < @

Variants:

- draw random subsamples of data \rightarrow "Pasting"
- draw random subsets of features \rightarrow "Random Subspaces"
- draw random subsamples and random features \rightarrow "Random Patches"

▲ロト ▲ 同 ト ▲ 国 ト → 国 - の Q ()

Outline

▲□▶ ▲□▶ ▲ □▶ ▲ □▶ ▲ □ ● の < @



2 Random forests

3 AdaBoost

Introduction Basic AdaBoost Different views on AdaBoost An additive logistic regression perspective Idea: induce randomness in the base classifier (tree) and combine the predictions of an ensemble of such trees (forest) by averaging or majority vote.

- refinement of bagging trees
- (1st level of randomness) grow the trees on bootstrap samples
- (2nd level of randomness) when growing a tree, at each node consider only a random subset of features (typically √d or log₂ d features)
- for each tree, the error rate for observation left out from the learning set is monitored ("out-of-bag" error rate)
- the result is a collection of "de-correlated" trees that by averaging/voting should lead to decreased variance of the final predictor

Outline

▲□▶ ▲□▶ ▲ □▶ ▲ □▶ ▲ □ ● の < @



2 Random forests

3 AdaBoost

Introduction Basic AdaBoost Different views on AdaBoost An additive logistic regression perspective

Outline

▲□▶ ▲□▶ ▲ □▶ ▲ □▶ ▲ □ ● の < @







Introduction

Basic AdaBoost Different views on AdaBoost An additive logistic regression perspective

General approach

(I will follow Freund & Schapire's tutorial on boosting)

- let $S = \{(\mathbf{x}_i, y_i) | i = 1, ..., n\}$ be a data set with $y_i \in \{\pm 1\}$ and \mathbf{x}_i a *d*-dimensional vector of features x_{ij}
- let there exist a learner (or a few) able to produce some basic classifiers h_t, based on sets such as S
- h_t will be called "weak classifiers" and the condition is that $Err(h_t) = 0.5 \epsilon_t$ where $0 < \epsilon \le 0.5$
- for each iteration t = 1,..., T produce a version of the training set S_t on which h_t are fit and then, assemble their predictions

- how to select the training points at each round?
 → concentrate on most difficult points
- how to combine the weak classifiers?
 - \rightarrow take the (weighted) majority vote

Boosting

A general methodology of producing highly accurate predictors based on averaging some weak classifiers.

◆□▶ ◆□▶ ◆ □▶ ◆ □▶ ○ □ ○ ○ ○ ○

Context

- PAC framework:
 - a strong-PAC algorithm:
 - for any distribution (of data)
 - $\forall \epsilon > 0, \forall \delta > 0$
 - given enough data (i.i.d. from the distribution)
 - with probability at least 1 δ , the algorithm will find a classifier with error $\leq \epsilon$
 - a weak-PAC algorithm: the same conditions, but the guaranteed error is $\epsilon \geq \frac{1}{2} \gamma$
- when weak-PAC learnability leads to strong-PAC?

AdaBoost

- a development of previous "boosting" algorithms
- first to reach widespread applicability, due to simplicity of the implementation and good observed performance (in addition to theoretical performance)
- Freund & Schapire (EuroCOLT, 1995); the more complete version: "A decision-theoretic generalization of on-line learning and an application to boosting", J. Comp Sys Sc 1997
- AdaBoost: adaptive boosting

Outline

▲□▶ ▲□▶ ▲ □▶ ▲ □▶ ▲ □ ● の < @





3 AdaBoost

Introduction

Basic AdaBoost

Different views on AdaBoost An additive logistic regression perspective

Basic AdaBoost

ション キョン キョン キョン しょう

Input: a training set $S = \{(\mathbf{x}_i, y_i)\}$ and the number of iterations T**Output:** final classifier H as a combination of weak classifiers h_t for t = 1 to T do construct a distribution D_t on $\{1, ..., n\}$

find a weak classifier

 $h_t: \mathcal{X} \rightarrow \{-1, +1\}$

which minimizes the error ϵ_t on D_t ,

$$\epsilon_t = \Pr_{D_t}[h_t(\mathbf{x}_i) \neq y_i]$$

end for

How to construct D_t ?

- let $D_1(i) = 1/n$ (uninformative priors)
- given D_t and a weak classifier h_t ,

$$D_{t+1} = \frac{D_t(i)}{Z_t} \times \begin{cases} \exp(-\alpha_t) & \text{if } h_t(\mathbf{x}_i) = y_i \\ \exp(\alpha_t) & \text{if } h_t(\mathbf{x}_i) \neq y_i \end{cases} = \frac{D_t(i)}{Z_t} \exp(-\alpha_t y_i h_t(\mathbf{x}_i))$$

• Z_t is a properly chosen normalization constant

$$\alpha_t = \frac{1}{2} \ln \left(\frac{1 - \epsilon_t}{\epsilon_t} \right) \in \mathbb{R}_+$$

▲□▶ ▲□▶ ▲ 三▶ ▲ 三▶ - 三 - のへぐ

What about the final decision/classifier?

$$H(\mathbf{x}) = \operatorname{sign}\left(\sum_{t=1}^{T} \alpha_t h_t(\mathbf{x})\right)$$

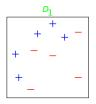
How to use D_t for training a classifier?

 either generate a new training sample from S by sampling according to D_t, or

use directly the sample weights for constructing h_t

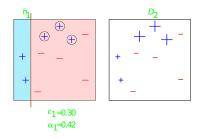
▲□▶ ▲□▶ ▲ 三▶ ▲ 三▶ - 三 - のへぐ

Initial state:



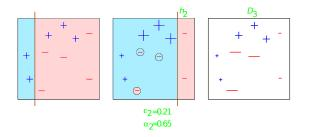
weak classifiers: single variable threshold function

Iteration 1:



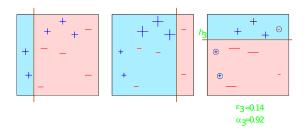
◆□▶ ◆□▶ ◆臣▶ ◆臣▶ ○臣 - のへで

Iteration 2:



▲□▶ ▲圖▶ ▲国▶ ▲国▶ - 国 - のへで

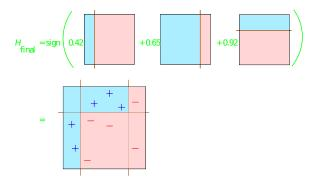
Iteration 3:



(日)

э

Final classifier:



Training error theorem: let $\epsilon_t < 1/2$ be the error rate at step *t* and let $\gamma_t = 1/2 - \epsilon_t$, then the training error of the final classifier is upper bounded by

$$\operatorname{Err}_{\operatorname{train}}(H) \leq \exp\left(-2\sum_{t=1}^{T}\gamma_t^2\right)$$

- then if $\forall t : \gamma_t \ge \gamma > 0$, $\operatorname{Err}_{\operatorname{train}} \le \exp(-2\gamma^2 T)$
- it follows that $\operatorname{Err}_{\operatorname{train}} \to 0$ as $T \to \infty$
- if $\gamma_t \gg \gamma$ the convergence is much faster

What about overfitting?

Occam's razor suggests that simpler rules are preferable

- for SVMs, sparser models (less SVs) have better generalization properties
- AdaBoost?

What about overfitting?

- Occam's razor suggests that simpler rules are preferable
- for SVMs, sparser models (less SVs) have better generalization properties
- AdaBoost?
- practice shows that AdaBoost is resistant to overfitting, in normal conditions


What about overfitting?

- Occam's razor suggests that simpler rules are preferable
- for SVMs, sparser models (less SVs) have better generalization properties
- AdaBoost?
- practice shows that AdaBoost is resistant to overfitting, in normal conditions
- in highly noisy conditions, AdaBoost can overfit! Regularized versions exist to tackle this situation

Where does the robustness (to overfitting) come from?

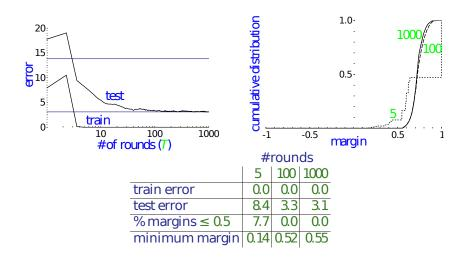
- it's a matter of margin! (most likely)
- define the margin as the "strength of the vote", i.e. "weighted fraction of correct votes" - "weighted fraction of incorrect votes"

The output from the final classifier (before sign()) $\in [-1, 1]$:



▲ロト ▲周ト ▲ヨト ▲ヨト - ヨ - のへで

Example (from F&S's tutorial): the "letters" data set from UCI, C4.5 weak classifiers



・ロト ・母 ト ・ヨ ト ・ヨ ・ つくで

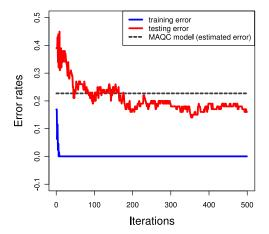
...and a real world example: prediction of pCR in breast cancer

- AdaBoost with weighted top scoring pairs weak classifiers
- data: MDA gene expression data (~22,000 variables) from MAQC project: n = 130 training samples, n = 100 testing samples
- data comes different hospitals, clinical series, no much control on the representativeness of the training set

• endpoint: pathologic complete response (pCR)

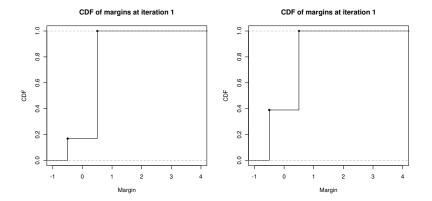
Training and testing errors (with functional margin)

AdaBoost with wTSP



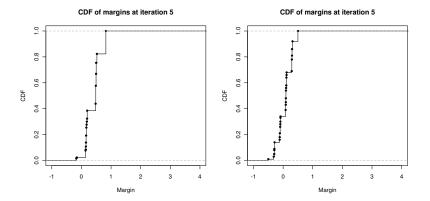
◆□▶ ◆□▶ ◆三▶ ◆三▶ ・三 ・ のへで

iterations = 1, $err_{tr} = 0.17$, $err_{ts} = 0.39$



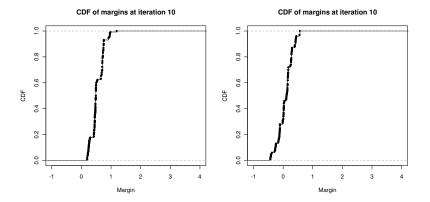
▲□▶▲□▶▲□▶▲□▶ = ● のへで

iterations = 5, $err_{tr} = 0.02$, $err_{ts} = 0.34$



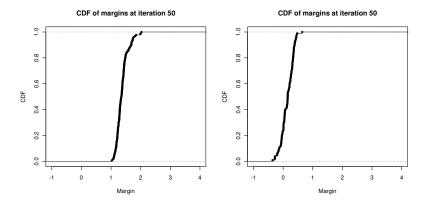
▲□▶▲御▶▲臣▶▲臣▶ 臣 のへ⊙

iterations = 10, $err_{tr} = 0.0, err_{ts} = 0.31$



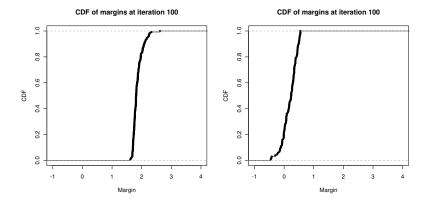
▲□▶▲圖▶▲臣▶▲臣▶ 臣 のへ⊙

iterations = 50, $err_{tr} = 0.0$, $err_{ts} = 0.23$



◆□▶ ◆□▶ ◆臣▶ ◆臣▶ ○臣 ○のへで

iterations = 100, $err_{tr} = 0.0$, $err_{ts} = 0.22$



▲□▶▲圖▶▲≣▶▲≣▶ ■ の々⊙

Ideas:

- large margin allows a sparser approximation of the final classifier, hence the final classifier should have better generalization properties than its size would suggest
- the AdaBoost increases the margin as T grows and decreases the effective complexity of the final classifier
- ∀θ > 0, Err(H) ≤ Pr[margin ≤ θ] + O(√h/n/θ) where h is the "complexity" of weak classifiers

• $\hat{\Pr}[\text{margin} \le \theta] \rightarrow 0$ exponentially fast in *T* if $\gamma_t > \theta$

Outline

▲□▶ ▲□▶ ▲ 三▶ ▲ 三▶ - 三 - のへぐ





3 AdaBoost

Introduction Basic AdaBoost Different views on AdaBoost An additive logistic regression perspective

A few different interpretations

▲□▶ ▲□▶ ▲ 三▶ ▲ 三▶ - 三 - のへぐ

- game theory: AdaBoost classifier as a solution of a minmax game
- loss minimization
- additive logistic model
- maximum entropy
- etc. etc.

AdaBoost as a minimizer of exponential loss

- let L(y, f(x)) be the *loss function* measuring the discrepancies between true target (label or real value) y and the predicted value f(x)
- it can be shown that AdaBoost minimizes (remember the scaling factor Z_t?)

$$\prod_{t} Z_t = \frac{1}{n} \sum_{i} \exp(-y_i f(\mathbf{x}_i))$$

where $f(\mathbf{x}) = \sum_t \alpha_t h_t(\mathbf{x})$

- yf(x) is the (functional) margin, similar to SVM
- exponential loss is an upper bound of the 0-1 loss
- AdaBoost is a greedy procedure for loss minimization: *α_t* and *h_t* are chosen locally to minimize the current loss

Coordinate descent [Breiman]

- let $\{h_1, \ldots, h_m\}$ be the space of all weak classifiers
- the goal is to find β₁,...,β_m (coordinates in the space of weak classifiers) where the loss

$$L(\beta_1,\ldots,\beta_m) = \sum_i \exp(-y_i \sum_k \beta_k h(\mathbf{x}_i))$$

is minimized

- coordinate descent procedure:
 - start with $\beta_k = 0$
 - at each step: choose coordinate β_k (on axis h_t) and update it by an increment α_t
 - α_t is chosen to maximize the decrease in loss
- this is the very procedure implemented by AdaBoost

Outline

▲□▶ ▲□▶ ▲ 三▶ ▲ 三▶ - 三 - のへぐ





3 AdaBoost

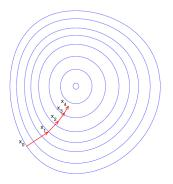
Introduction Basic AdaBoost Different views on AdaBoost An additive logistic regression perspective

Gradient descent optimization (reminder)

- let Ω be a differentiable optimization criterion
- let $x_k = x_{k-1} \gamma \nabla \Omega(x_{k-1})$, then for some small $\gamma > 0$ $\Omega(x_k) \le \Omega(x_{k-1})$

Issues:

- slow convergence
- sensitive to initial point



◆ □ ▶ ◆ □ ▶ ▲ □ ▶ ▲ □ ▶ ● ○ ○ ○ ○

Gradient descent in function space

- in the following, we will generalize from ±1-valued classifiers to real-valued functions
- change of notation: F becomes the generalized version of H and f the generalized version of h, respectively
- $F_M(\mathbf{x}) = \sum_{1}^{M} f_m(\mathbf{x})$ is evaluated at each \mathbf{x}
- gradient (steepest) descent:

$$f_m(\mathbf{x}) = -\rho_m g_m(\mathbf{x}) = -\rho_m \nabla_F \left[\mathsf{E}_{y,\mathbf{x}} \left[L(y, F(\mathbf{x})) \right] \right]_{F=F_{m-1}}$$

$$\rho_m = \arg\min_{\rho} \mathsf{E}_{y,\mathbf{x}} \left[L(y, F_{m-1}(\mathbf{x}) - \rho g_m(\mathbf{x})) \right]$$

ション 小田 マイビット ビックタン

Additive models

Friedman, Hastie, Tibshirani, Additive logistic regression: a statistical view of boosting, The Annals of Statistics, 2000.

• regression models: let $y \in \mathbb{R}$ and model the mean:

$$\mathsf{E}\left[y|\mathbf{x}\right] = \sum_{j=1}^{p} f_j(x_j),$$

where $\mathbf{x} = (x_1, \ldots, x_p) \in \mathbb{R}^p$.

iteratively update (backfit) the current approximation until convergence:

$$f_j(x_j) \leftarrow \mathsf{E}\left[y - \sum_{k \neq j} f_k(x_k) \mid x_j\right].$$

• the final solution, $F(\mathbf{x}) = \sum_{j=1}^{p} f_j(x_j)$, is a minimizer of

$$\mathsf{E}\left[(y - F(\mathbf{x}))^2\right]$$

◆□▶ ◆圖▶ ◆臣▶ ◆臣▶ ─臣 ─のへで

Extended additive models

consider a family of functions

$$f_m(\mathbf{x}) = \beta_m b(\mathbf{x}; \gamma_m).$$

- b(·): basis functions (linear, sigmoid, RBF, wavelets,...)
- Notes on basis functions:
 - span a function subspace
 - they need not be orthogonal, nor form a complete/minimal base
 - they can be chosen to form a *redundant dictionary*: matching pursuit
- applications in (statistical) signal processing; image compression; multi–scale data analysis;...

Fitting the model:

• generalized backfitting:

$$\{\beta_m, \gamma_m\} \leftarrow \arg\min_{\beta, \gamma} \mathsf{E}\left[\left(y - \left(\sum_{k \neq m} \beta_k b(\mathbf{x}; \gamma_k) + \beta b(\mathbf{x}; \gamma)\right)\right)^2\right]$$

• greedy optimization: let $F_M(\mathbf{x}) = \sum_{1}^{M} \beta_m b(\mathbf{x}; \gamma_m)$ be the solution after *M* iterations; the successive approximations are

$$\{\beta_m, \gamma_m\} = \arg\min_{\beta, \gamma} \mathsf{E}\left[\left(y - (F_{m-1}(\mathbf{x}) + \beta b(\mathbf{x}; \gamma))^2\right]\right]$$

 \rightarrow matching pursuit; in classification: kernel matching pursuit

◆ □ ▶ ◆ □ ▶ ▲ □ ▶ ▲ □ ▶ ● ○ ○ ○ ○

Mallat, Zhang, Matching pursuit with time-frequency dictionaries, 1993 Vincent, Bengio, Kernel matching pursuit, 2002 Popovici, Thiran, Kernel matching pursuit for large datasets, 2005

From regression to classification

- goal (for binary problems): estimate $Pr(y = 1 | \mathbf{x})$
- logistic regression:

$$\ln \frac{\Pr(y=1|\mathbf{x})}{\Pr(y=-1|\mathbf{x})} = F_M(\mathbf{x})$$

with $F_M(\mathbf{x}) \in \mathbb{R}$.

- $\Leftrightarrow p(\mathbf{x}) = \Pr(y = 1 | \mathbf{x}) = \frac{\exp(F_M(\mathbf{x}))}{1 + \exp(F_M(\mathbf{x}))}$
- *F_M* is obtained by minimizing the *expected loss*:

$$F_{M}(\mathbf{x}) = \arg\min_{F} \mathsf{E}_{y,\mathbf{x}} \left[L(y, F(\mathbf{x})) \right] = \arg\min_{F} \mathsf{E}_{\mathbf{x}} \left[\mathsf{E}_{y} \left[L(y, F(\mathbf{x})) \right] | \mathbf{x} \right]$$

ション 小田 マイビット ビックタン

Generalized boosting algorithm

- 1: given $\{(\mathbf{x}_i, y_i) | i = 1, ..., N\}$, let $F_0(\mathbf{x}) = f_0(\mathbf{x})$
- 2: for all m = 1, ..., M do
- 3: compute the current negative gradient:

$$z_i = -\nabla_F L(F)\Big|_{F=F_{m-1}} = -\frac{\partial L(y_i, F(\mathbf{x}_i))}{\partial F}\Big|_{F=F_{m-1}(\mathbf{x}_i)}$$

and fit f_m using the new set $\{(\mathbf{x}_i, z_i) | i = 1, ..., N\}$

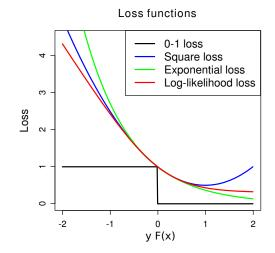
4: find the step-size

$$c_m = \arg\min_c \sum_{i=1}^N L(y_i, F_{m-1}(\mathbf{x}_i) + cf_m(\mathbf{x}_i))$$

ション 小田 マイビット ビックタン

- 5: let $F_m(\mathbf{x}) = F_{m-1}(\mathbf{x}) + c_m f_m(\mathbf{x})$
- 6: end for
- 7: **return** final classifier sign $[F_M(\mathbf{x})]$

Which loss function?



Exponential loss

$$L(y,F) = \mathsf{E}\big[e^{-yF(\mathbf{x})}\big]$$

Notes:

• L(y, F) is minimized at

$$F(\mathbf{x}) = \frac{1}{2} \ln \frac{\Pr(y=1|\mathbf{x})}{\Pr(y=-1|\mathbf{x})}$$

- $\frac{yF(\mathbf{x})}{\|F\|}$ is called *margin of sample* $\mathbf{x} \Rightarrow L(y, F)$ forces margin maximization
- L is differentiable and an upper bound of 1[yF(x)<0]
- *L* has the same population minimizer as the binomial log–likelihood

AdaBoost builds an additive logistic regression model

- 1: let $w_i = 1/N$
- 2: for all m = 1, ..., M do
- 3: fit the weak classifier $f_m(\mathbf{x}) \in \{\pm 1\}$ using the weights w_i on the training data
- 4: $err_m = E_w \left[\mathbf{1}_{[y \neq f_m(\mathbf{x})]} \right] \{ \text{ expectation with respect to weights! } \}$
- 5: $c_m = \ln \frac{1 err_m}{err_m}$ (note: $c_m = 2 \arg \min_c L(\sum_{1}^{m-1} f_i + cf_m)$)
- 6: update the weights

$$w_i \leftarrow w_i \exp\left(c_m \mathbf{1}_{[y_i \neq f_m(\mathbf{x}_i)]}\right), \ i = 1, \dots, N$$

and normalize such that ||w|| = 1

- 7: end for
- 8: **return** final classifier sign $\left[\sum_{m=1}^{M} c_m f_m(\mathbf{x})\right]$

Real AdaBoost: stagewise optimization of exponential loss

- 1: let $w_i = 1/N$
- 2: for all m = 1, ..., M do
- 3: fit the *weak classifier* using the weights *w_i* on the training data and obtain the posteriors

$$p_m(\mathbf{x}) = \hat{P}_w(y = 1 | \mathbf{x}) \in [0, 1]$$

- 4: let $f_m(\mathbf{x}) = \frac{1}{2} \ln \frac{p_m(\mathbf{x})}{1 p_m(\mathbf{x})}$ {note: this is the local minimizer of *L*}
- 5: update the weights

$$w_i \leftarrow w_i \exp\left(-y_i f_m(\mathbf{x}_i)\right), \ i = 1, \dots, N$$

and normalize such that ||w|| = 1

- 6: end for
- 7: **return** final classifier sign $\left[\sum_{m=1}^{M} f_m(\mathbf{x})\right]$

LogitBoost: stagewise opt. of binomial log-likelihood

Let $y^* = (1 + y)/2 \in \{0, 1\}$ and $\Pr(y^* = 1 | \mathbf{x}) = p = \exp(F(\mathbf{x}))/(\exp(F(\mathbf{x})) + \exp(-F(\mathbf{x})))$

- 1: let $w_i = 1/N$, $p_i = 1/2$, $\forall i = 1, ..., N$, $F(\mathbf{x}) = 0$
- 2: for all m = 1, ..., M do
- 3: let $z_i = \frac{y_i^* p_i}{p_i(1-p_i)}$ { new responses, instead of *y*}
- 4: let $w_i = p_i(1 p_i)$
- 5: fit *f_m* by weighted least–square regression of *z_i* to **x**_i using weights *w_i*
- 6: update $F \leftarrow F + 1/2f_m$
- 7: update $p \leftarrow \exp(F)/(\exp(F) + \exp(-F))$
- 8: end for
- 9: **return** final classifier sign $\left[\sum_{m=1}^{M} f_m(\mathbf{x})\right]$

Which weak learner?

▲ロト ▲ 同 ト ▲ ヨ ト ▲ ヨ ト ・ ヨ ・ の Q ()

- any classifier with an error rate < 0.5
- decision stumps (classification tree with 1 node)
- classical classification trees
- top scoring pairs classifier
- linear (logistic) regression (an example later)
- radial basis functions
- ...

Practical issues

▲ロト ▲ 同 ト ▲ ヨ ト ▲ ヨ ト ・ ヨ ・ の Q ()

- the weak classifier should not be too strong
- AdaBoost or LogitBoost are good first choices for classification problems
- stopping rules:
 - quit when the weak classifier cannot fit the data anymore
 - choose M by an inner cross-validation or independent data set
 - use AIC, BIC, MDL as criteria for choosing M