


PA220: Database systems for data analytics

Data Warehouse Modelling




#### Contents

- Business event
- Dimensional modelling
- Star schema
- Data warehouse design
- Slowly changing dimension
- Date dimension
- Degenarate dimension



### Transactional Database Design (OLTP)

- OLTP Performance is about Inserting and Updating Quickly
- Locking Must Be Minimized
- Very Small Sets of Data Is Retrieved in a Query
- Data Consistency is Critical
- Laws of Normalization



# Reporting Database Design (Data Warehouse)

- Copy of OLTP
- Data Performance is about retrieving the data quickly
- Locking is not an issue
- Large sets of data are retrieved in a query
- Insert and Update speed is not important.



#### Business Process Measurements

- Want to store information about business processes.
  - -> Store "business process measurement events"
- Example: Retail sales
  - -> Could store information like: date/time, product, store number, promotion, customer, clerk, sales dollars, sales units, ...
  - -> Implies a level of detail, or grain.
- Observe: These stored data have different flavors:
  - Ones that refer to other entities, e.g., to describe the context of the event (e.g., product, store, clerk)
    - -> dimensions
  - Ones that look more like "measurement values" (sales dollars, sales units)
    - -> facts or measures



#### Business Process Measurements Events

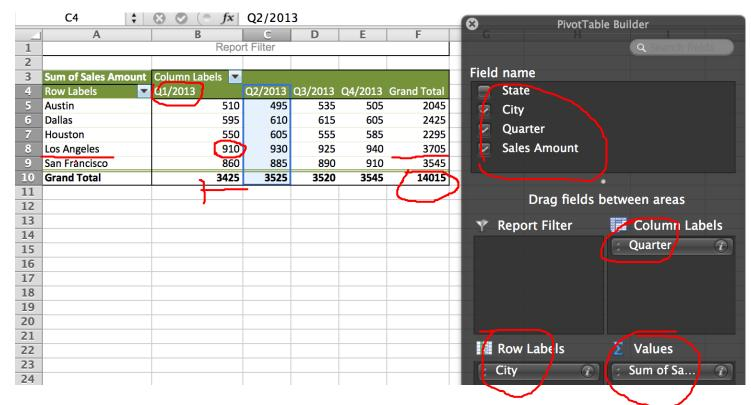
A flat table view of the events could look like


State	City	Quarter	Sales Amount	
California	Los Angeles	Q1/2013	910	
California	Los Angeles	Q2/2013	930	
California	Los Angeles	Q3/2013	925	
California	Los Angeles	Q4/2013	940	
California	San Francisco	Q1/2013	860	
California	San Francisco	Q2/2013	885	
California	San Francisco	Q3/2013	890	
California	San Francisco	Q4/2013	910	
:	:	÷	:	



### **Business Analysts**

• Business people are used to analyzing such data using pivot tables in spreadsheet software.





### Dimensional Modeling

 Ralph Kimball: "Dimensional Modeling is a design technique for databases intended to support end-user queries in a data warehouse"

- Event table attributes:
  - use some as dimensions and some as measures to aggregate (facts)
- Descriptive data is separated from quantity
  - e.g. customer name is separated from the order amount.




# Dimensional Modeling (2)

Order Number	Order ineNumber	Customer FirstName	Customer LastName	Sale Date	Product	Quantity	Price
123	1	Bryan	Jones	2013- 01-05	Bike	1	\$350.00
124	1	Mary	Smith	2013- 03-03	Hat	2	\$50.00
333	1	Mark	Marks	2013- 04-05	Gloves	1	\$25.00
333	1	Mark	Marks	DAMAGE PARTICION	Gloves	1	\$25.00
	Dimens	ions				Λ	F

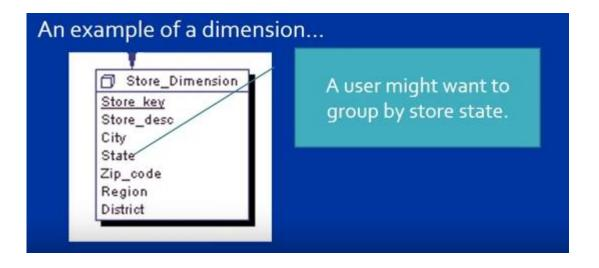
## Dimensional Modeling (3)

- Data is denormalized as needed to support reporting.
- The resulting model reflects the kinds of questions the business wants to ask rather than the functions of the underlying operational system.
- Data maintenance performance is secondary.



### What is a Dimension?

- Dimensions describe business events like the sale of a product.
- They are what users would want to sort, group and filter
  - e.g. dates, customer number, store number





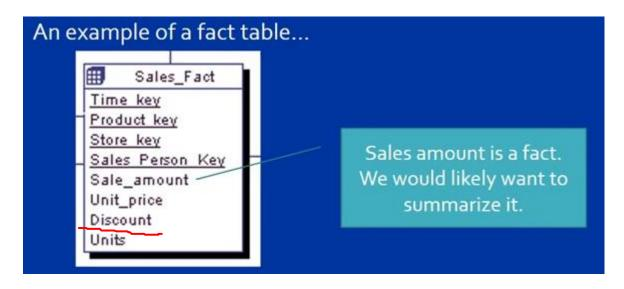
#### Dimension


- Typical criterion for grouping
- Many dimensions support some form of hierarchy
  - E.g., city -> region -> state -> country
- Sometimes: more than one natural hierarchy
  - E.g., date -> day -> month -> quarter -> year
  - -> weekday
- Bottom level of hierarchy
  - the finest granularity
- Top level of hierarchy
  - typically "ALL"



### What is a fact?


- A fact, also called a measure, is a measurable metric which is described by the dimensions.
  - e.g. the sale amount or order quantity
- There are usually many more dimensions than facts.





#### **Facts**

- Facts represent the subject of the desired analysis
  - The "important" in the business that should be analyzed
- A fact is most often identified via its dimension values
  - A fact is a non-empty cell
  - Some models give facts an explicit identity
- Generally, a fact should
  - be attached to exactly one value in each dimension;
  - only be attached to dimension values in the bottom levels
    - e.g., if the lowest time granularity is day, for each fact the exact day should be specified;
    - some models do not require this.



### Facts (2)

- Different types of facts are distinguished
  - Transaction (Event) facts
    - A fact for every business event (sale)
  - Snapshot facts
    - A fact for every dimension combination at given time interval (period), which is the grain of it.
    - Typically uniformly dense zero/null-value row for periods of "no activity"
    - Captures current status (inventory)
  - Cumulative snapshot facts
    - A fact for every dimension combination at given time interval
      - from the beginning to the end of a process (e.g. claim processing)
    - Captures cumulative status up to now, e.g., sales to date
    - So the fact row is updated
  - "Fact-less" facts
    - A fact per event (customer contact)
    - No numerical measures
    - An event happened for a dimension value combination




## Facts (3)

- Different types of facts are distinguished
  - Aggregate facts
    - simple numeric rollups of atomic fact table
    - just to accelerate queries
  - Consolidated facts
    - facts combined from multiple processes if they can be expressed at the same grain.
    - e.g. sales actuals combined with sales forecasts
- Every type of facts answers different questions
  - Often transaction facts and snapshot facts exist



## Fact Granularity (Grain)


- Granularity of facts is important
  - What does a single fact mean?
  - Determines the level of detail
  - Given by the combination of bottom levels
    - e.g., "total sales per store per day per product"
  - Important for scalability of the number of facts
- Often the granularity is a single business transaction
  - Example: sale
  - Sometimes the data is aggregated (total sales per store per day per product)
  - Aggregation might be necessary for scalability
- Generally, transaction detail can be handled
  - Except perhaps huge clickstreams, etc.



17


#### Measures

- Measures represent the fact property that users want to study and analyze
  - e.g., the total sales price
- A measure has two components
  - Numerical value: (sales price)
  - Aggregation formula: (SUM)
    - used for aggregating / combining several measure values into one
- Additivity is an important property for measures
  - Single fact table rows are (almost) never retrieved, but aggregations over millions of fact rows.
- Measure value determined by the combination of dimension values
  - Measure value is meaningful for all aggregation levels



### Measures (2)

- Three types of measures are distinguished
  - (Fully-)Additive measures
    - Can be aggregated over all dimensions using SUM
    - e.g., sales price, gross profit computed from sales and cost
    - Often occur in transaction (event) facts
  - Semi-additive measures
    - Cannot be aggregated over some dimensions typically time
    - e.g., banking: account balance is additive across all dimensions but time
    - Often occur in snapshot facts
  - Non-additive measures
    - Cannot be aggregated over any dimensions
    - e.g., unit cost cannot be added, ratios
    - Occur in all types of facts

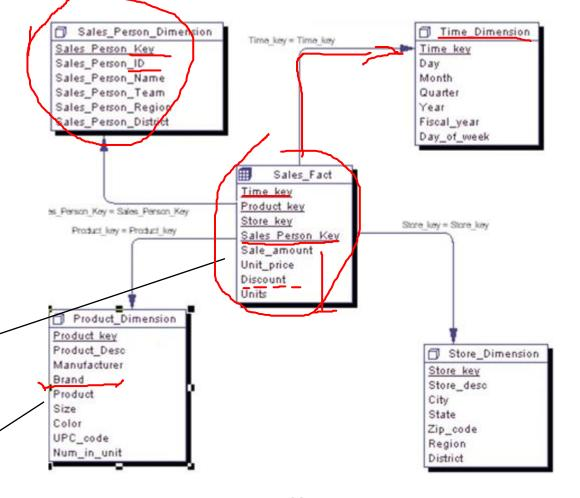


### Star Schema

 Rather than a flat table, use a star schema for dimensional modelling in a relational database.

What types of queries are supported?

• How will "slice and dice" queries look like on such a schema?



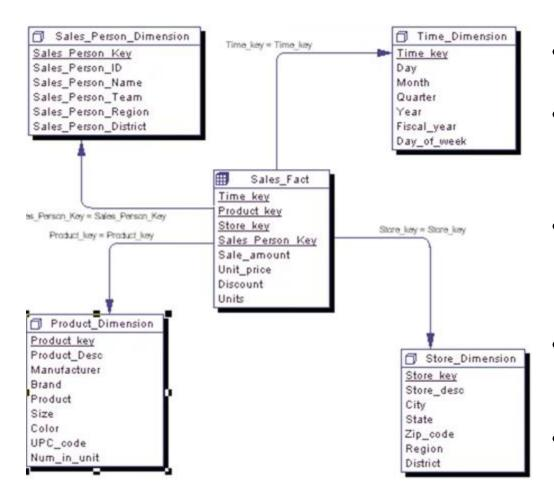
A fact table has facts
(measures) and a key to
each related dimension.

A dimension can
contain many

attributes

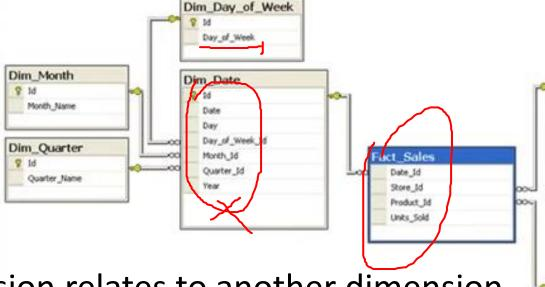
### Star Schema – Key Points





- Dimensions relate directly to the fact table only.
- The dimensions are denormalized
  - i.e. Sales Person Region does not have a related region lookup table
    - as an OLTP design would likely have.
- Usually the dimension keys are <u>NOT keys</u> from the source systems
  - they are generated by DW load process
  - -> called <u>surrogate keys</u>
- Grain of the facts
  - defined by the dimension attributes
  - i.e. how detailed the measures are.
- Warning! This is not a relational design so be careful if you are an OLTP developer.

### The Snowflake Schema



- When a dimension relates to another dimension
- Beware! OLTP designers must resist the urge to normalize by creating snowflakes.
- Snowflakes cause a number of performance and usability issues and are rarely justified.



Dim Store Q Id

> Store\_Number Geography\_Id

Dim Product


EAN\_Code

Brand Id

Product Name

#### The Snowflake Schema

- + Hierarchies are made explicit/visible
- + Very flexible
- + Dimension tables use less space
  - However this is a minor saving
  - Disk space of dimensions is typically less than 5 percent of disk for DW
- Harder to use due to many joins
- - Worse performance
  - e.g., efficient bitmap indexes are not applicable



### Some Key Terms



#### Surrogate Keys

• artificially created keys (usually integers) used only by the data warehouse to uniquely identify a row in a dimension table.

#### Grain


- level of detail a fact row represents. For example, sale amount of a single item at a given date/time by salesperson A in the Boston store.
  - Must be also consistent with the level of detail of dimensions of the fact table.

#### Conformed Dimension

• Different source systems (CRM versus Sales) often have differences in the list of dimension values they support. The CRM system may not have closed branches but the sales system does. A consolidated list of dimension values that supports all the source systems values is called a conformed dimension. Conformed dimensions are critical for a successful data warehouse.

### Surrogate Keys

- Surrogate keys are integers that are assigned sequentially in a dimension table, e.g., 1, 2, 3, ...
- Should be used instead of natural operational production codes.
- Many advantages over operational codes
  - Make the DW independent from operational changes
    - e.g., re-use of old operational keys after some time
  - Avoid key overlap problem when consolidating data
  - Dimension keys should not contain "intelligence"
  - Should be stored explicitly as additional attribute
  - Performance: Small integer vs. long alpha-numeric code
    - Results in smaller fact tables
    - 1 Byte in a 1 billion fact table translates into 1 GB disk space



### Steps of Dimensional Modelling

- 1. Choose the business process
- 2. Declare the grain
- 3. Identify the dimensions
- 4. Identify the facts



### DM Steps: 1. Choose the business process

The basics in the design build on the actual business process which the data warehouse should cover. Therefore the first step in the model is to describe the business process which the model builds on.

This could for instance be a sales situation in a retail store. To describe the business process, one can choose to do this in plain text or use basic Business Process Modeling Notation (BPMN) or other design guides like the Unified Modeling Language (UML).

## DM Steps: 2. Declare the grain



The grain of the model is the exact description of what the dimensional model should be focusing on.

This could for instance be "An individual line item on a customer slip from a retail store".

To clarify what the grain means, you should pick the central process and describe it with one sentence. Furthermore the grain (sentence) is what you are going to build your dimensions and fact table from.

You might find it necessary to go back to this step to alter the grain due to new information gained on what your model is supposed to be able to deliver.


05.10.2020 PA220 DB for Analytics 28

### DM Steps: 3. Identify the dimensions

The dimensions must be defined within the grain from the second step of the 4-step process.

Dimensions are the foundation of the fact table and is where the data for the fact table is collected.

Typically dimensions are nouns like date, store, inventory etc. These dimensions are where all the data is stored. For example, the date dimension could contain data such as year, month and weekday.



### DM Steps: 4. Identify the facts


After defining the dimensions, the next step in the process is to make keys for the fact table.

This step is to identify the numeric facts that will populate each fact table row. This step is closely related to the business users of the system, since this is where they get access to data stored in the data warehouse.

Therefore most of the fact table rows are numerical, additive figures such as quantity or cost per unit, etc.

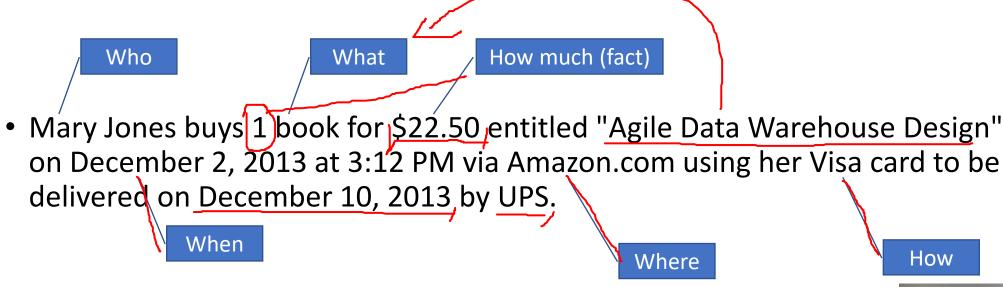
### The Seven W's of DW Design

- One instance of the event:
  - Mary Jones buys 1 book for \$22.50 entitled "Agile Data Warehouse Design" on December 2, 2013 at 3:12 PM via Amazon.com using her Visa card to be delivered on December 10, 2013 by UPS.
- The W's:
  - How
  - What
  - When
  - Where
  - Who
  - How many/much
  - Why



### The Seven W's of DW Design


One instance of the event:





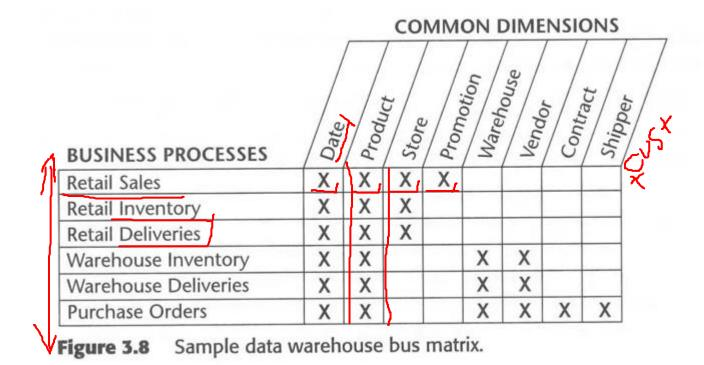
### The Seven W's of DW Design

- Intuitive and natural for business users
- Efficient way to get the required details
- Provides jumping off point to get other information
  - e.g., "Mary ordered via the internet. Are there other outlets for buying products?" or "Mary is an individual, do you have groups or corporate customers?"
- Helps you focus on a single process at a time.




### Data Warehouse Bus Matrix

• Finding common dimensions



- Create one dimension per column
- Create one fact table per row



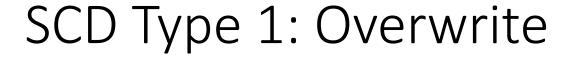
# Slowly Changing Dimension (SCD)



- Dimension values can change
- How the change is handled depends on the value the business places on knowing the historical values of a dimension.

#### • Example:

- The New York store is reassigned from the Northeast Region to the Middle Region.
- Does management want to be able to see changes in sales as the Northeast Region before the change and the Middle Region after the change?





- Simply overwrite the existing dimension data with the new information
  - Adv: Easy to implement
  - Disadv: Lose ability to see how data looked in past -> no history of values

#### Example:

 After the change, all sales in history of the NY store will be counted to the Middle Region.





- Keep all historical values take snapshots / make versioning
  - Adv: Better ability to report accurately historically.
  - Disadv: Most complex to implement.
- Example:
  - Sales in New York store made prior to the change will be reported in the Northeast Region
  - Any sales after that will be reported in the Middle Region.

	id	store_name	store_city	store_region	valid_from	valid_to	current_row
New	123	SkirtJoyce	New York	NorthEast	2010-01-14	2020-09-21	expired
surrogate key	123	SkirtJoyce	New York	Middle	2020-09-22	NULL	current

Are NULLs allowed?





- Keep the prior value and the new value
  - Adv: Easier to implement than SCD type 2 while still providing some support for historical reporting
  - Disadv: Historical reporting is limited.

#### Example:

- Sales in New York store made prior to the change will be reported in the Northeast Region but any sales after that will be reported in the Middle Region.
- However, if the store was moved to the Southeast Region subsequently, you would lose that it was ever in the Northeast Region.

ia		store_name	store_city	store_region	prev_store_region	valid_from
123	3	SkirtJoyce	New York	Middle	NorthEast	2020-09-22

05.10.2020 PA220 DB for Analytics 38

## SCD Type 4: Add Mini-Dimension

- For rapidly changing attributes of a dimension
- Introduces a new mini-dimension over such attributes

Fact table is extended by the new dimension

Store dimension

id	store_name	store_city
123	SkirtJoyce	New York

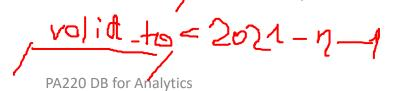
Attributes valid\_from/to were added here just to keep the information when the change happened. It is not required by design.

Region dimension

id	store_region	valid_from	valid_to	CVLL.
1	NorthEast	2010-01-14	2020-09-21	
2	Middle	2020-09-22	9999-12-31	









# SCD Type 5: Mini-dim & Type 1 Outrigger


• Preserves historical attribute value and historical facts as of current attribute values.

Store dimension

id	store_name	store_city	cur_region
123	SkirtJoyce	New York	2

Region dimension


id	store_region	valid_from	valid_to
1	NorthEast	2010-01-14	2020-09-21
2	Middle	2020-09-22	9999-12-31



## SCD Type 6


- Preserves history as Type 5
  - current value is added on top.
    - on change, all rows of the "durable" key are systematically updated.
- Mix of types 1, 2 and 3

id	store_id	store_name	store_city	cur_store_region	prev_store_region	valid_from	valid_to	current_row
123	NY1	SkirtJoyce	New York	Middle	NorthEast	2010-01-14	2020-09-21	expired
123	NY1	SkirtJoyce	New York	Middle	Middle	2020-09-22	9999-12-31	current




# SCD Type 0: Retain Original

- Passive method
- when source value changes, we do not do the update in DW.
  - Ignore changes ((-:
- E.g. the attribute is obsolete fax number




## SCD Types – Summary

- SCD 0 Passive method (No Change)
- SCD 1 Overwriting the old value (Latest Record Only)
- SCD 2 Creating a new additional record (Maintains History)
- SCD 3 Creating an additional Column (Rarely Used)
- SCD 4 Using history table, for rapidly changing dimensions
- SCD 5 History table and "nested" dimension
- SCD 6 The hybrid approach of overwriting, adding attrs and history
- SCD 7 Dual type 1 and type 2 dims
  - places both the durable and surrogate key to the fact table



## The Date Dimension

- Typically uses the date value in integer form, e.g, 20130101 as its key.
- Used to provide descriptive date information, i.e. month name, quarter, day of week, etc.
- Often has multiple keys in the fact table that point to it. There are called the role-playing dimensions.
  - Can be substituted by view to differentiate the references semantically.
- Load with all past and future dates possible from the data.
  - aka created in advance
- SSAS has a wizard to generate this dimension data.



## The Date Dimension

- "Meaningful" values are important, e.g., for report generation
  - Holiday/Nonholiday vs. Yes/no
  - Some other events, ....
- Time-of-day is a separate dimension
- Date dimension vs. SQL date type
  - Many date attributes are not supported in SQL, e.g., fiscal month
  - Business user is not versed in SQL
  - Date dimension is relatively small
    - 10 years = 3,650 rows

#### **Date Dimension**

DateKey

Date

Full Date Description

Day of Week

Day Number in Epoch

Week Number in Epoch

Day Number in Calendar Month

Day Number in Calendar Year

Last Day in Week Indicator

Last Day in Month Indicator

Calendar Week Ending Date

Calendar quarter

Calendar Year-Quarter

Calendar Half Year

Calendar Year

Fiscal Week

Fiscal Month

Fiscal Quarter

Fiscal Half Year

Fiscal Year


Holiday Indicator

Weekday Indicator

Selling Season

Major Event


• • •



## Degenerate Dimensions

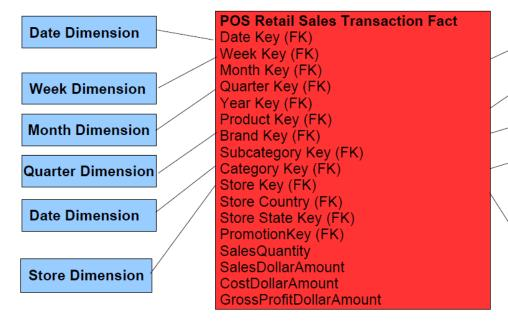
- "empty", i.e., dimension keys without dimension table
- Examples are operational control numbers
  - e.g., order #, invoice #, POS transaction #, etc.
  - Contain important information
  - Still useful to serve as part of primary key in fact table or for grouping
  - e.g., grouping by POS transaction number to retrieve all products purchased in a single transaction





## Amount of Dimensions

- Typically 4-15 per fact table
- Too many dimensions is bad
  - A sign that dimensions are not independent, and hence should be combined
  - Significantly increases space requirements of fact table




Product Dimension

Brand Dimension

Category Dimension


Subcategory Dimension

**Promotion Dimension** 



## Redundancy in DW

- Only very little redundancy in fact tables
  - The same fact data (generally) only stored in one fact table
- Redundancy is mostly in dimension tables
  - Star dimension tables have redundant entries for the higher levels
- Redundancy problems?
  - Inconsistent data the central load process helps with this
  - Update time the DW is optimized for querying, not updates
  - Space use dimension tables typically take up less than 5% of DW
- So: controlled redundancy is good
  - Up to a certain limit



## Summary

- Dimensional modelling four steps
- Key terms: surrogate keys, grain, conformed dim., bus matrix
- Star schema vs. snowflake schema
- Slowly changing dimensions
- Date dimension
  - can become a role-playing dimension, when referenced multiple times (issue date, settlement date, due date, ...)

