

PA220: Database systems for data analytics

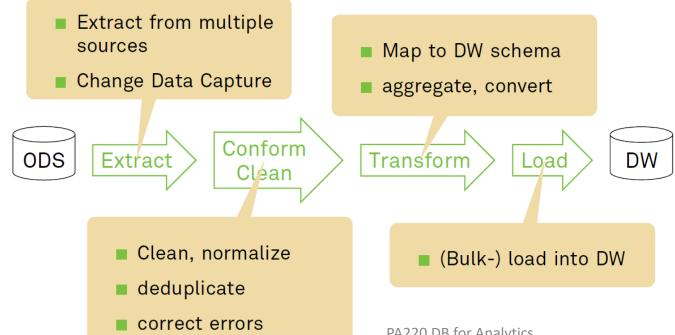
**ETL Process** 

#### Contents

- Overview of ETL
- Data Cleaning
- Loading Tips
- Issues
- Summary

#### ETL Process Overview

- Data is periodically brought from the ODS to the data warehouse.
- In most DW systems, the ETL process is the most complex part.
  - and the most underestimated and time-consuming part.
    - Often, 80% of development time is spent on ETL

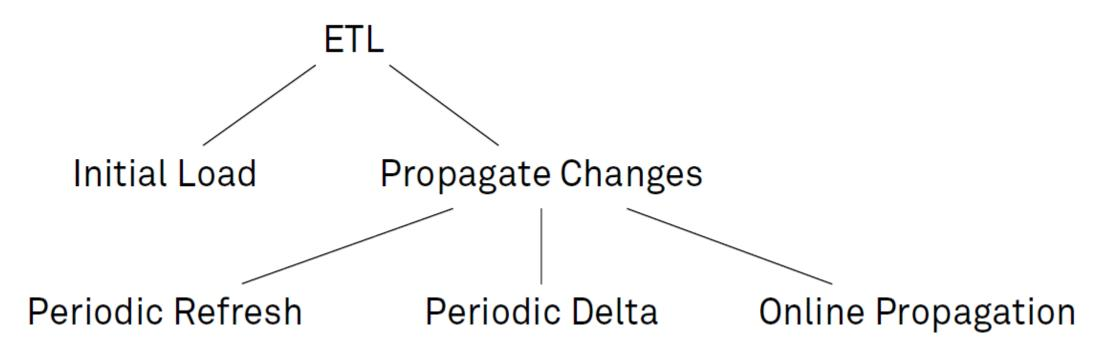


#### Data Staging Area

- Transit storage for data underway in the ETL process
  - Transformations/cleansing done here
- No user queries (some do it)
- Sequential operations (few) on large data volumes
  - Performed by central ETL logic
  - Easily restarted
  - No need for locking, logging, etc.
  - RDBMS or flat files? (DBMS have become better at this)
- Finished dimensions copied from staging area to relevant marts

#### ETL Process Types

• When do we run the ETL process?



#### **ETL Process Types**

- Considerations:
  - Overhead on data warehouse and source sides.
    - E.g., online propagation puts a permanent burden on both sides; cannot benefit from bulk loading mechanisms
  - Data Staleness
    - Frequent updates reduce staleness but increase overhead.
  - Debugging, Failure Handling
    - With online/stream-based mechanisms, it may be more difficult to track down problems.
  - Different process for different flavors of data?
    - E.g., periodic refresh may work well for small (dimension) tables.

# Capturing Data Changes

- Detecting changes is a challenge:
  - Audit Columns
    - E.g., "last modified" time stamp
    - Set time stamps or "new" flags on every row update. How?
    - Unset "new" flags on every load into the DW. Why?
  - Full Diff
    - Keep old snapshot and diff it with the current version.
    - Thorough, will detect any change
    - Resource-intensive: need to move and scan large volumes
    - Optimization: Hashes/checksums to speed up comparison
  - Database Log Scraping
    - The database's write-ahead log contains all change inform.
    - Scraping the log may get messy, though.
    - Variant: create a message stream ODS  $\rightarrow$  DW

## Data Cleansing

#### • After extraction, data must be **normalized** and **cleaned**.

	Name	Street	Clty	Phone
<i>r</i> <sub>1</sub>	Sweetlegal Investments Inc	202 North	Redmond	425-444-5555
<i>r</i> <sub>2</sub>	ABC Groceries Corp	Amphitheatre Pkwy	Mountain View	4081112222
<b>r</b> 3	Cable television services	One Oxford Dr	Cambridge	617-123-4567

	Name	Street	Clty	Phone
s <sub>1</sub>	Sweet legal Invesments Inc.	202 N	Redmond	
s <sub>2</sub>	ABC Groceries Corpn.	Amphitheetre Parkway	Mountain View	
s <sub>3</sub>	Cable Services	One Oxford Dr	Cambridge	6171234567

## Data Quality (Revision)

- Data almost never has decent quality
- Data in DW must be:
  - Precise
    - DW data must match known numbers or explanation needed
  - Complete
    - DW has all relevant data, and the users know
  - Consistent
    - No contradictory data: aggregates fit with detail data
  - Unique
    - The same thing is called the same and has the same key (customers)
  - Timely
    - Data is updated "frequently enough" and the users know when

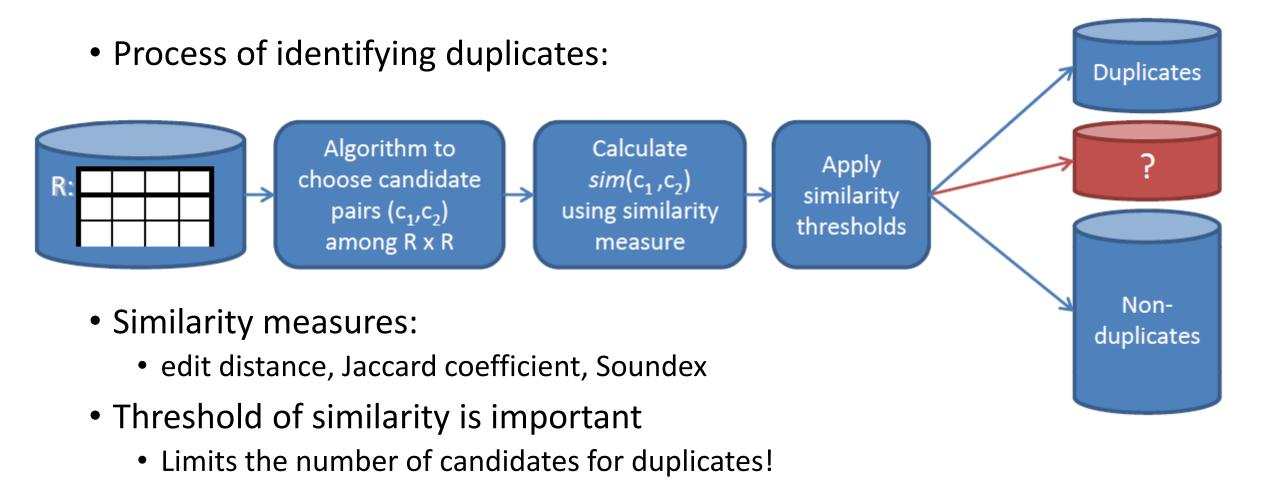
# Data Cleansing

- Problem:
  - Real-world data is messy.
  - Consistency rules in the OLTP system?
    - A lot of data is still entered by people.
    - Data warehouses serve as an integration platform.
- Typical cleaning and normalization tasks:
  - Correct spelling errors.
  - Identify record matches and duplicates.
  - Resolve conflicts and inconsistencies.
  - Normalize ("conform") data.

# Data Cleansing – Primitives

- Similarity Join
  - Bring together similar data
  - For record matching and deduplication
- Clustering
  - Put items into groups, based on "similarity"
  - E.g., pre-processing for deduplication
- Parsing
  - E.g., source table has an 'address' column; whereas target table has 'street', 'zip', and 'city' columns
  - Might have to identify pieces of a string to normalize (e.g., "Road"  $\rightarrow$  "Rd")

## Data Cleansing – Similarity Join



### Data Cleansing – Detecting Inconsistencies

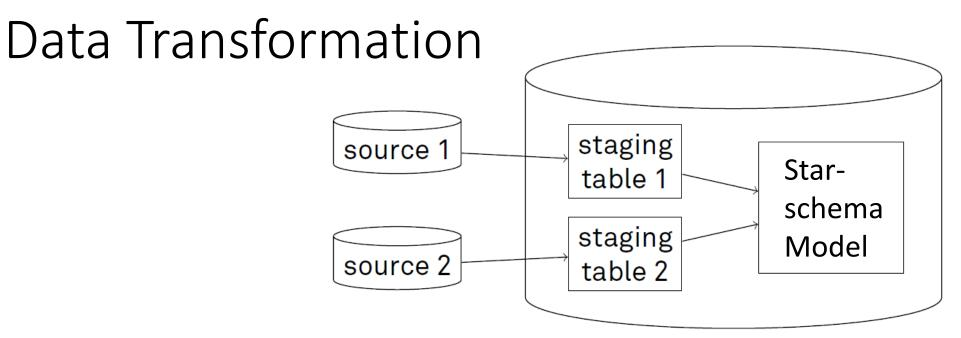
- Data screening system:
  - Column screens: Test data within a column
    - Correct value ranges, value formatting, null values?
    - Detect random/noise values
  - Structure screens: Relationship across columns
    - Foreign key relationships?
    - Combination of columns is a valid postal address?
  - Business rule screens: Data plausible according to business rules?
    - E.g., customer status X requires Y years of loyalty, Z EUR total revenue, etc.

## Improving Data Quality

- Appoint "data stewards" responsible for data quality
  - A given steward has the responsibility for certain tables
  - Includes manual inspections and corrections!
- DW-controlled improvement
  - Default values
  - "Not yet assigned 157" note to data steward
- Source-controlled improvements
  - The optimal?
- Construct programs that check data quality
  - Are totals as expected?
  - Do results agree with alternative source?
- Do not fix all problems with data quality
  - Allow management to see "weird" data in their reports?

#### Schema Integration

- Different source systems, types, and schemas must be integrated.
- Infer mapping between schemas (automatically)?
- Tools:
  - Compare table and attribute names; consider synonyms and homonyms
  - Infer data types/formats and mapping rules
  - Techniques like similarity joins and deduplication.
- Still:
  - Often a lot of manual work needed.



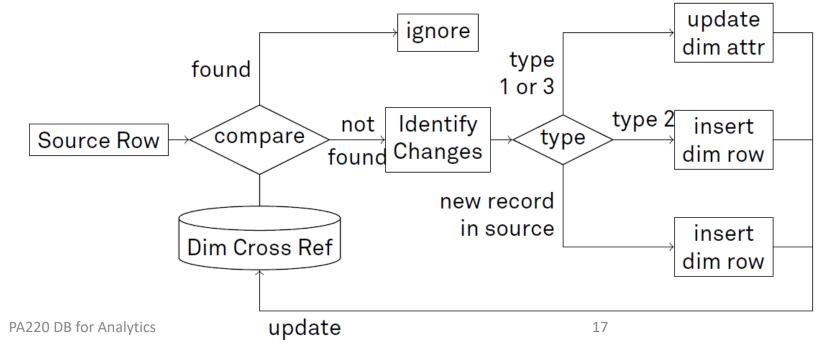
#### • Source → Staging Table:

- Tool depends on data source (database, XML, flat files, etc.)
  - e.g., SQL, XQuery, Perl, awk, etc.
- Often:
  - Extract to flat file (e.g., CSV)
  - Then bulk-load into staging table

#### Prepare Dimension Tables

#### Checks

- dimension row is new
- attributes in dimension have changed
- handle updates respecting SCD type of dimension



#### Prepare Dimension Tables - Problems

- "upsert" update if exists, else insert (aka SQL-based update)
  - often a real performance killer
  - better: separate updates and bulk-load inserts
- Generate and find dimension surrogate keys
  - e.g., use key generator of back-end DB
  - Maintain "Dim Cross Ref" table in memory or in back-end DB
- Dimensions must be updated before facts
  - The relevant dimension rows for new facts must be in place
  - Special key considerations if initial load must be performed again
- May re-compute aggregates (Type 1 updates)
  - again, bulk-loading/changing is a good choice

## Loading Data – Performance Tips

- 1. Turn off logging
  - Databases maintain a write-ahead log to implement failure tolerance mechanisms.
  - Row-by-row logging causes huge overhead.
- 2. Disable indexes and reindex after updates
- 3. Pre-sort data
  - Depending on system, may speed up index construction.
  - Additional benefit: may result in better physical layout
- 4. Truncate table
  - When loading from scratch

#### Loading Data – Performance Tips

- 5. Enable "fast mode"
  - If data is prepared properly, database may use faster parsing mechanisms
  - e.g., "copy from" command
- 6. Make sure data is correct
  - Transformation, field truncation, error reporting may slow down bulk-loading significantly
- 7. Temporarily disable integrity control
  - Avoid checking during load, but do it in bulk, too.
  - e.g., foreign keys in the fact table

## Loading Data – Performance Tips

#### 8. Parallelization

- Dimensions can be loaded concurrently
- Fact tables can be loaded concurrently
- Partitions can be loaded concurrently
  - when horizontal partitioning of fact tables is used

#### Hints on ETL Design

- Do not try to implement all transformations in one step!
- Do **one** (or just a few) thing(s) at the time
  - Copy source data one-one to staging area
  - Compute deltas
    - Only if doing incremental load
  - Handle versions and DW keys
    - Versions only if handling slowly changing dimensions
  - Implement complex transformations
  - Load dimensions
  - Load facts

#### Issues

- Files versus streams/pipes
  - Streams/pipes: no disk overhead, fast throughput
  - Files: easier restart, often the only possibility
- ETL tool or not
  - Code: easy start, co-existence with IT infrastructure
  - Tool: better productivity on subsequent projects
- Load frequency
  - ETL time dependent of data volumes
  - Daily load is much faster than monthly
  - Applies to all steps in the ETL process
- Should DW be on-line 24\*7?
  - Use partitions or several sets of tables

### Summary

- ETL is very time consuming (80% of entire project)
  - Needs to be implemented as a sequence of many small steps
  - Data quality is crucial fixed in ETL
- Extraction of data from source systems might be very time consuming
  Incremental approach is suggested
- Transformation into DW format includes many steps, such as
  - building key, cleansing the data, handle inconsistent/duplicate data, etc.
- Load includes the loading of the data in the DW, updating indexes and pre-aggregates, etc.