Neural Machine Translation

Philipp Koehn

3 October 2023



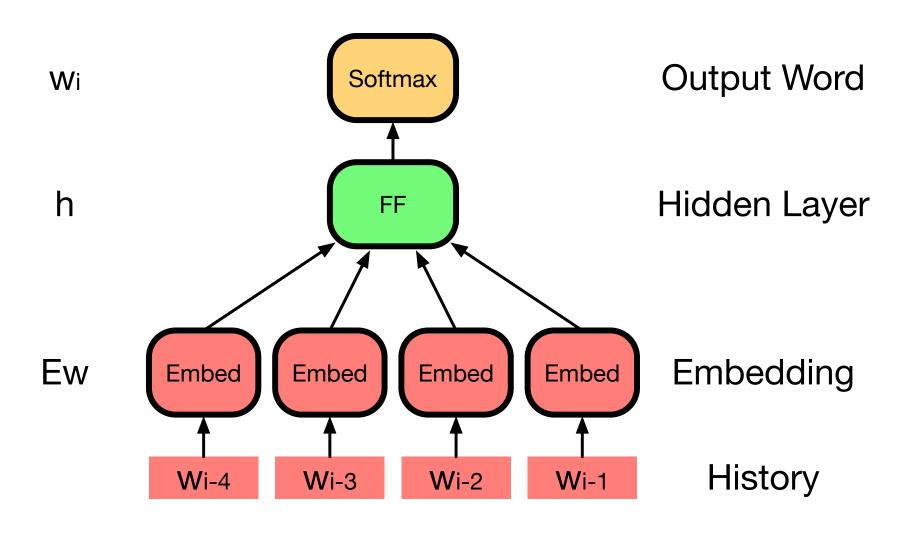
Language Models



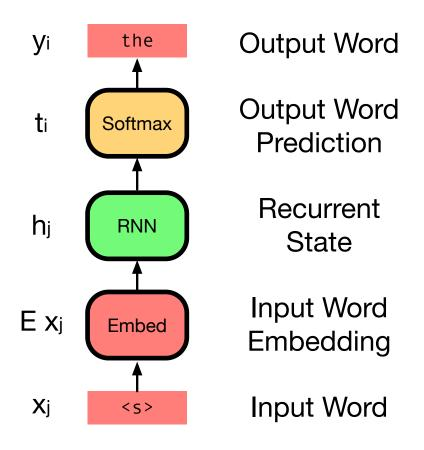
- Modeling variants
 - feed-forward neural network
 - recurrent neural network
 - long short term memory neural network
- May include input context

Feed Forward Neural Language Model



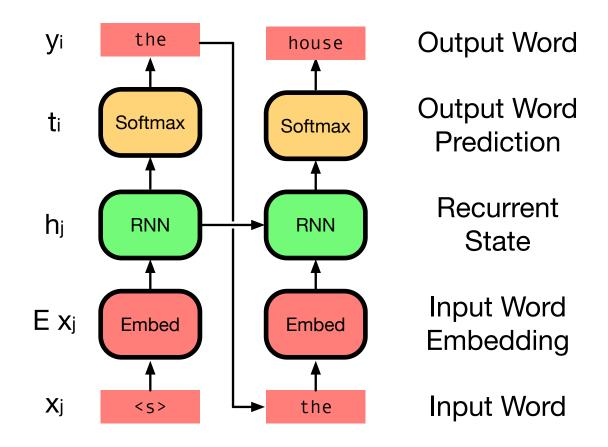






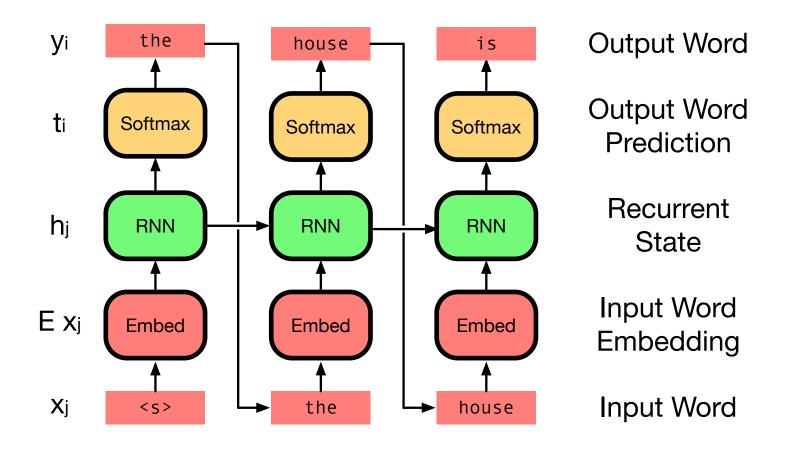
Predict the first word of a sentence





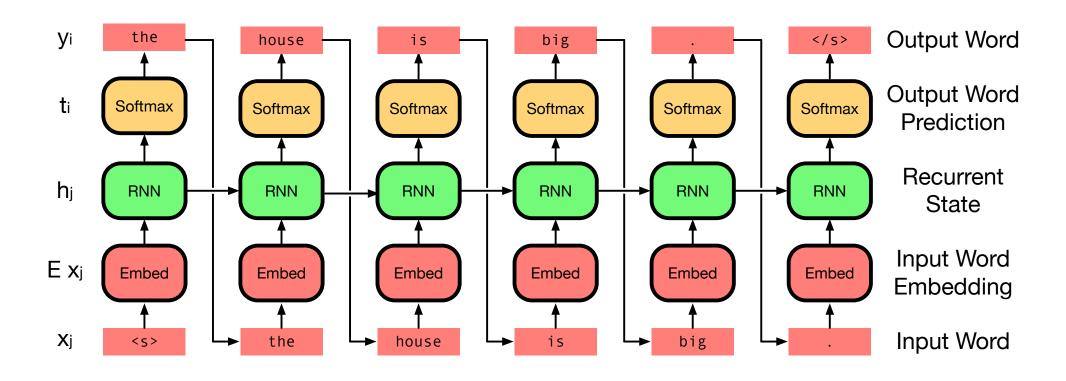
Predict the second word of a sentence Re-use hidden state from first word prediction





Predict the third word of a sentence ... and so on





Recurrent Neural Translation Model

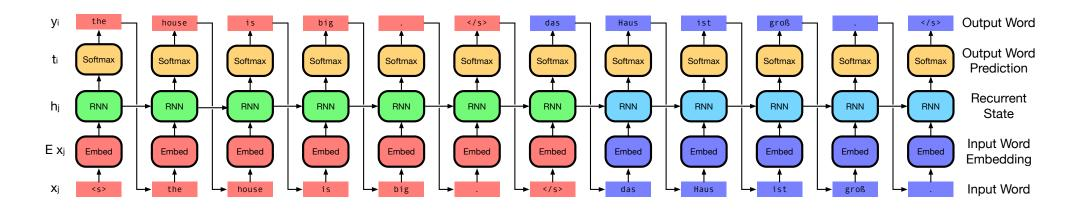


• We predicted the words of a sentence

• Why not also predict their translations?

Encoder-Decoder Model





- Obviously madness
- Proposed by Google (Sutskever et al. 2014)

What is Missing?



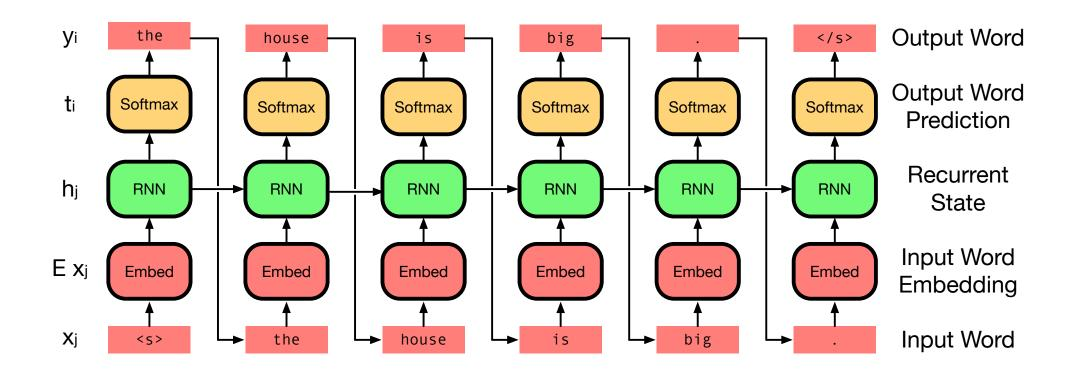
- Alignment of input words to output words
- ⇒ Solution: attention mechanism



neural translation model with attention

Input Encoding





• Inspiration: recurrent neural network language model on the input side

Hidden Language Model States



This gives us the hidden states

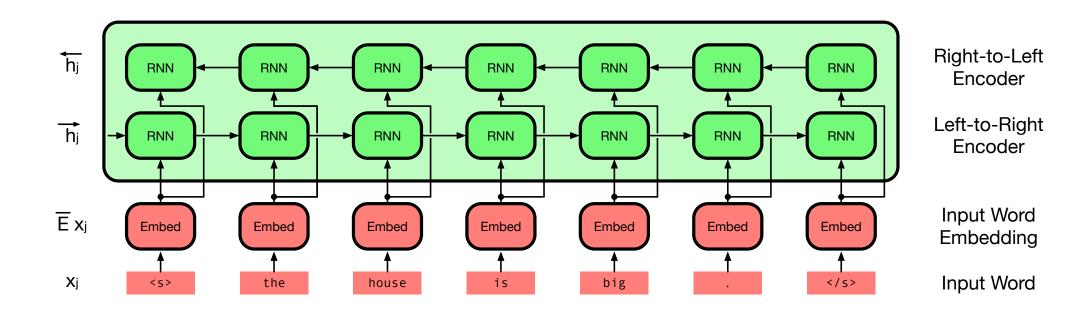


These encode left context for each word

• Same process in reverse: right context for each word



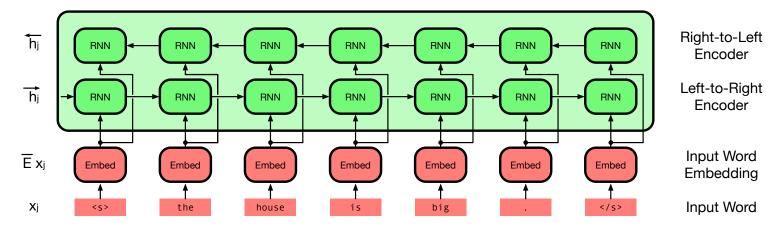
Input Encoder



- Input encoder: concatenate bidrectional RNN states
- Each word representation includes full left and right sentence context

Encoder: Math





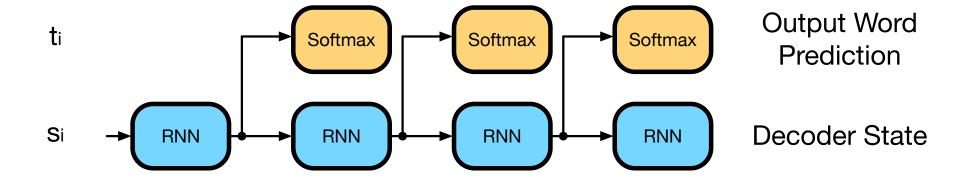
- Input is sequence of words x_j , mapped into embedding space \bar{E} x_j
- Bidirectional recurrent neural networks

• Various choices for the function f(): feed-forward layer, GRU, LSTM, ...

Decoder



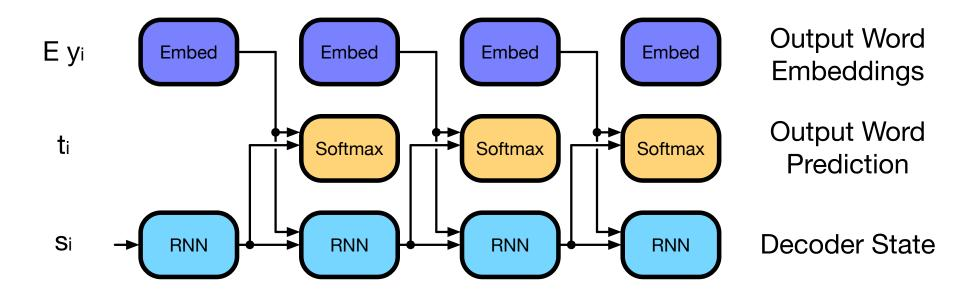
• We want to have a recurrent neural network predicting output words



Decoder



We want to have a recurrent neural network predicting output words

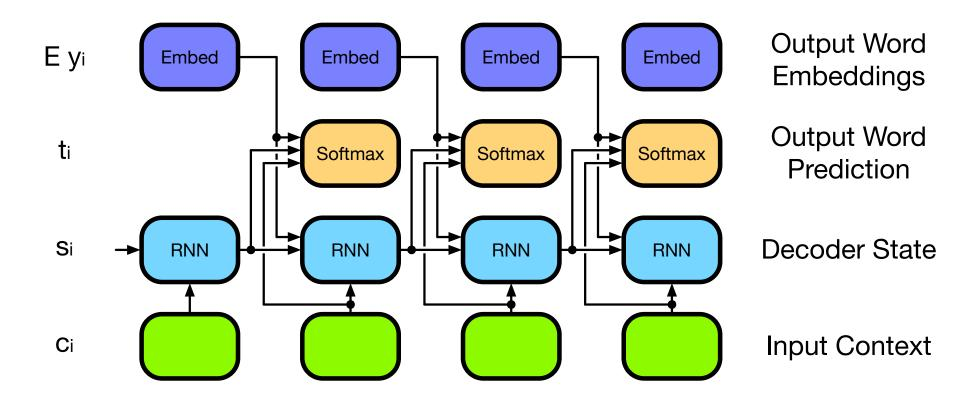


• We feed decisions on output words back into the decoder state

Decoder



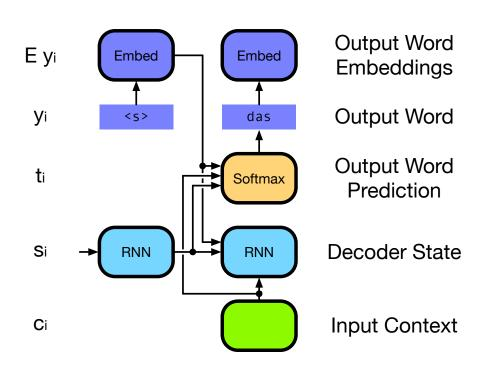
We want to have a recurrent neural network predicting output words



- We feed decisions on output words back into the decoder state
- Decoder state is also informed by the input context

More Detail





• Decoder is also recurrent neural network over sequence of hidden states s_i

$$s_i = f(s_{i-1}, Ey_{-1}, c_i)$$

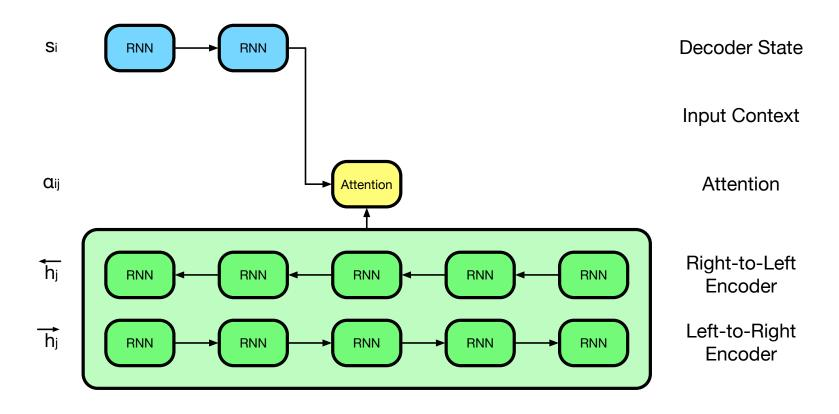
- Again, various choices for the function f(): feed-forward layer, GRU, LSTM, ...
- Output word y_i is selected by computing a vector t_i (same size as vocabulary)

$$t_i = W(Us_{i-1} + VEy_{i-1} + Cc_i)$$

then finding the highest value in vector t_i

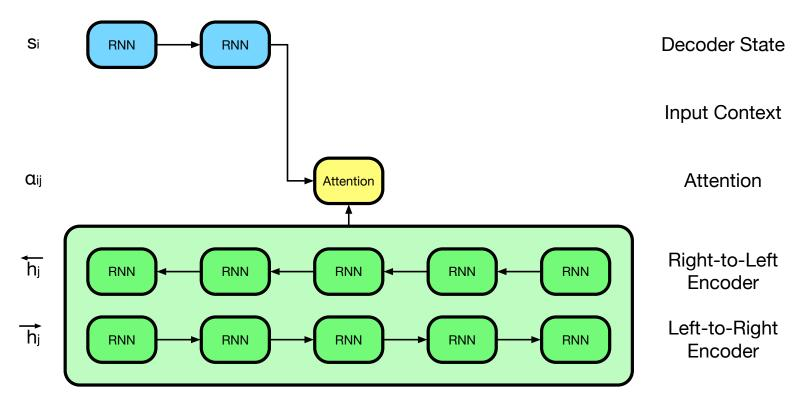
- If we normalize t_i , we can view it as a probability distribution over words
- Ey_i is the embedding of the output word y_i





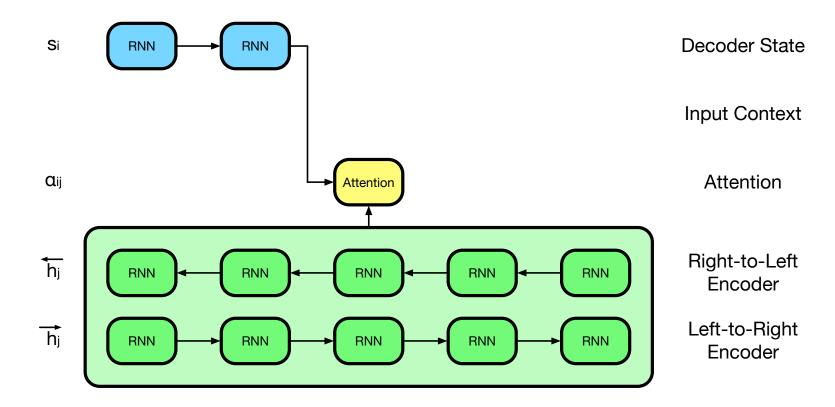
- Given what we have generated so far (decoder hidden state)
- ... which words in the input should we pay attention to (encoder states)?





- Given: the previous hidden state of the decoder s_{i-1} the representation of input words $h_j=(\overleftarrow{h_j}, \overleftarrow{h_j})$
- Predict an alignment probability $a(s_{i-1}, h_j)$ to each input word j (modeled with with a feed-forward neural network layer)

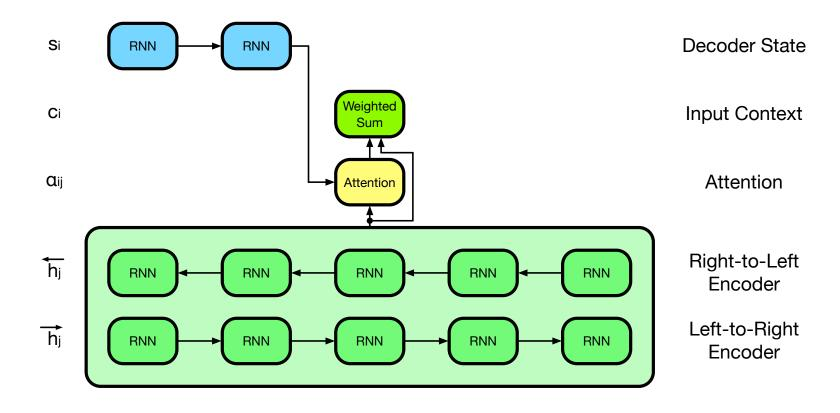




• Normalize attention (softmax)

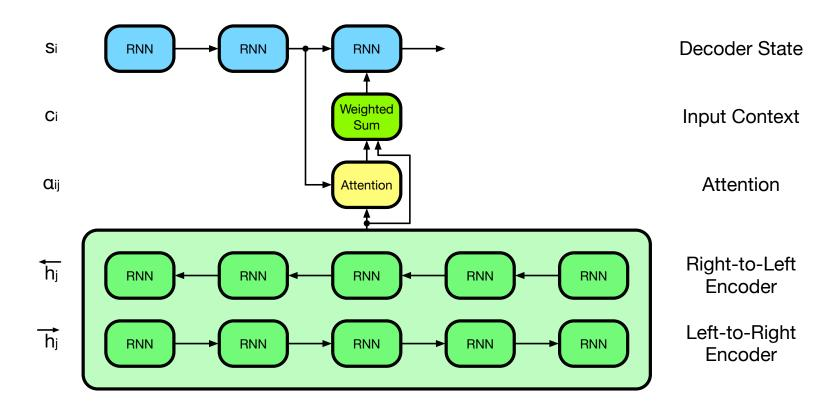
$$\alpha_{ij} = \frac{\exp(a(s_{i-1}, h_j))}{\sum_k \exp(a(s_{i-1}, h_k))}$$





• Relevant input context: weigh input words according to attention: $c_i = \sum_j \alpha_{ij} h_j$





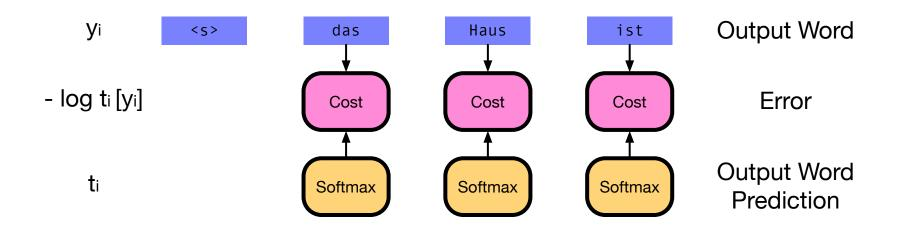
• Use context to predict next hidden state and output word



training

Comparing Prediction to Correct Word

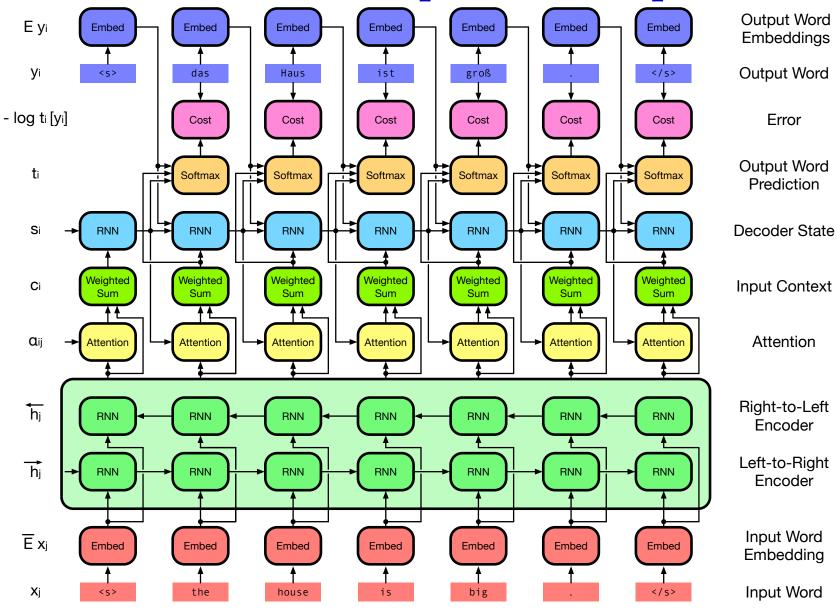




- Current model gives some probability $t_i[y_i]$ to correct word y_i
- We turn this into an error by computing cross-entropy: $-\log t_i[y_i]$

Unrolled Computation Graph

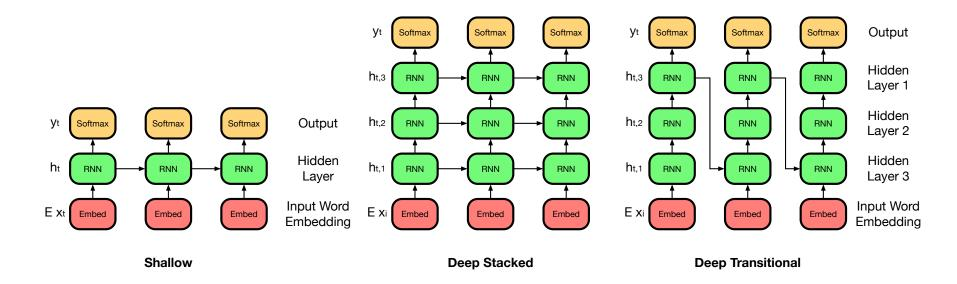




Deeper Models



- Encoder and decoder are recurrent neural networks
- We can add additional layers for each step
- Recall shallow and deep language models



• Adding residual connections (short-cuts through deep layers) help