#### **Alternative Architectures**

Philipp Koehn

12 October 2023





## attention

#### **Attention**



- Machine translation is a structured prediction task
  - output is not a single label
  - output structure needs to be built, word by word
- Relevant information for each word prediction varies
- Human translators pay attention to different parts of the input sentence when translating
- ⇒ Attention mechanism

### **Computing Attention**



- Attention mechanism in neural translation model (Bahdanau et al., 2015)
  - previous hidden state  $s_{i-1}$
  - input word embedding  $h_j$
  - trainable parameters b,  $W_a$ ,  $U_a$ ,  $v_a$

$$a(s_{i-1}, h_j) = v_a^T \tanh(W_a s_{i-1} + U_a h_j + b)$$

- Other ways to compute attention
  - Dot product:  $a(s_{i-1}, h_j) = s_{i-1}^T h_j$
  - Scaled dot product:  $a(s_{i-1}, h_j) = \frac{1}{\sqrt{|h_j|}} s_{i-1}^T h_j$
  - General:  $a(s_{i-1}, h_j) = s_{i-1}^T W_a h_j$
  - Local:  $a(s_{i-1}) = W_a s_{i-1}$

### Attention of Luong et al. (2015)



• Luong et al. (2015) demonstrate good results with the dot product

$$a(s_{i-1}, h_j) = s_{i-1}^T h_j$$

- No trainable parameters
- Additional changes
- Currently more popular

### **General View of Dot-Product Attention**



Three element

**Query**: decoder state

**Key** : encoder state

**Value**: encoder state

- Intuition
  - given a query (the decoder state)
  - we check how well it matches keys in the database (the encoder states)
  - and then use the matching score to scale the retrieved value (also the encoder state)
- Computation

$$\operatorname{Attention}(Q, K, V) = \operatorname{softmax}(\frac{QK^T}{\sqrt{d_k}})V$$

#### **Scaled Dot-Product Attention**



- Refinement of query, key, and value
- Scale it down to lower-dimensional vectors (e.g., 512 from 4096)
- Using a weight matrix for each:  $QW^Q$ ,  $KW^K$ ,  $VW^V$

#### **Multi-Head Attention**



- Add redundancy
  - say, 16 attention weights
  - each based on its own parameters
- Formally:

$$\begin{aligned} \text{head}_i &= \text{Attention}(QW_i^Q, KW_i^K, VW_i^V) \\ \text{MultiHead}(Q, K, V) &= \text{Concat}(\text{head}_1, ..., \text{head}_h)W^O \end{aligned}$$

• Multi-head attention is a form of ensembling

#### **Self Attention**



- Finally, a very different take at attention
- Motivation so far: need for alignment between input words and output words
- Now: refine representation of input words in the encoder
  - representation of an input word mostly depends on itself
  - but also informed by the surrounding context
  - previously: recurrent neural networks (considers left or right context)
  - now: attention mechanism
- Self attention:

Which of the surrounding words is most relevant to refine representation?

### **Self Attention**



• Formal definition (based on sequence of vectors  $h_j$ , packed into matrix H self-attention(H) = Attention( $HW_i^Q, HW_i^K, HW_i^V$ )

- Association between every word representation  $h_j$  any other context word  $h_k$
- Resulting vector of normalized association values used to weigh context words



# transformer

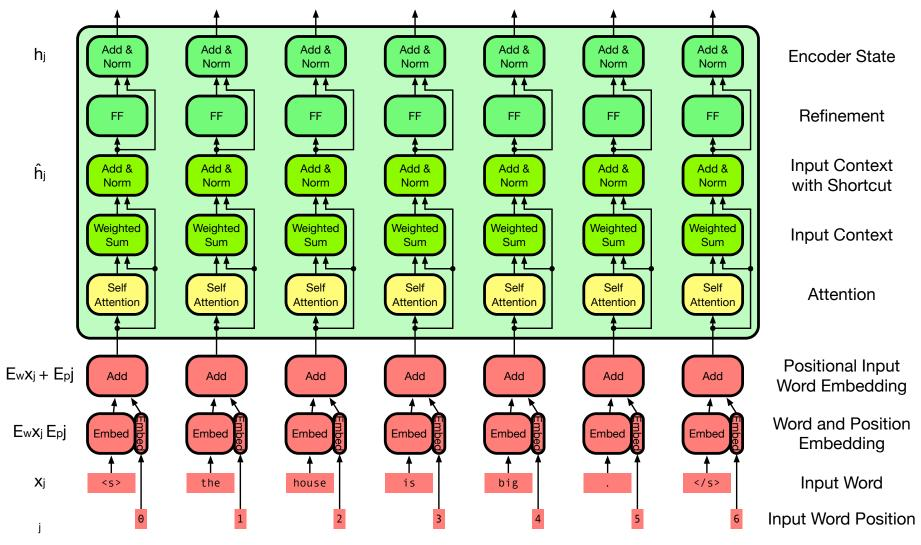
#### **Self Attention: Transformer**



- Self-attention in encoder
  - refine word representation based on relevant context words
  - relevance determined by self attention
- Self-attention in decoder
  - refine output word predictions based on relevant previous output words
  - relevance determined by self attention
- Also regular attention to encoder states in decoder
- Currently most successful model
  (maybe only with self attention in decoder, but regular recurrent decoder)

#### Encoder





Sequence of self-attention layers

### **Self Attention Layer**



- Given: input word representations  $h_j$ , packed into a matrix  $H = (h_1, ..., h_j)$
- Self attention self-attention(H) = MultiHead(H, H, H)
- Shortcut connection

self-attention
$$(h_j) + h_j$$

Layer normalization

$$\hat{h}_j = \text{layer-normalization}(\text{self-attention}(h_j) + h_j)$$

• Feed-forward step with ReLU activation function

$$\operatorname{relu}(W\hat{h}_j + b)$$

• Again, shortcut connection and layer normalization

layer-normalization(relu(
$$W\hat{h}_j + b$$
) +  $\hat{h}_j$ )

### **Stacked Self Attention Layers**



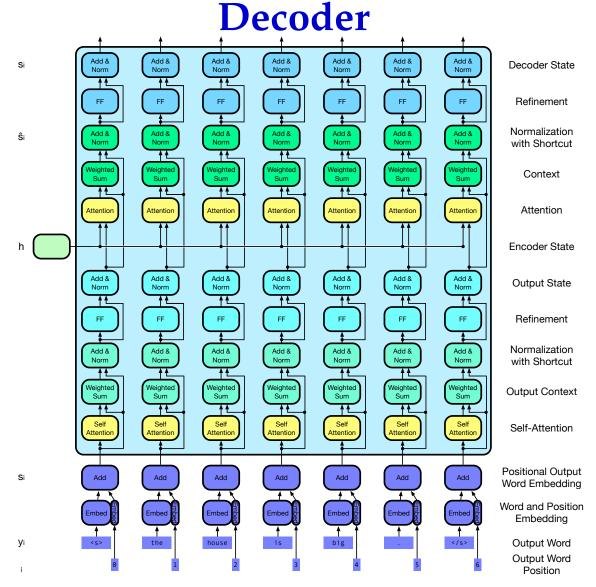
- Stack several such layers (say, D=6)
- Start with input word embedding

$$h_{0,j} = Ex_j$$

• Stacked layers

$$h_{d,j} = \text{self-attention-layer}(h_{d-1,j})$$





Decoder computes attention-based representations of the output in several layers, initialized with the embeddings of the previous output words

#### Self-Attention in the Decoder



- Same idea as in the encoder
- Output words are initially encoded by word embeddings  $s_i = Ey_i$ .
- Self attention is computed over previous output words
  - association of a word  $s_i$  is limited to words  $s_k$  ( $k \leq i$ )
  - resulting representation  $\tilde{s_i}$

 $\operatorname{self-attention}(\tilde{S}) = \operatorname{MultiHead}(\tilde{S}, \tilde{S}, \tilde{S})$ 

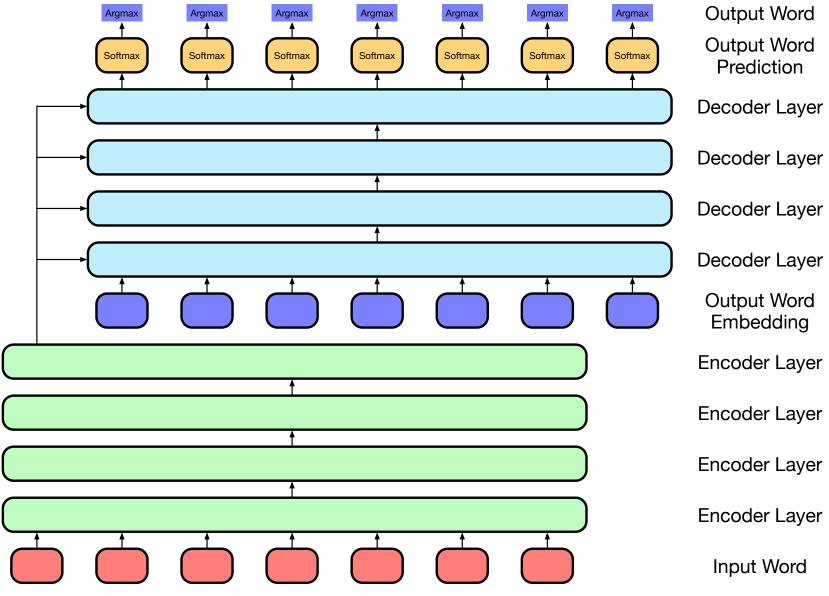
#### Attention in the Decoder



- Original intuition of attention mechanism: focus on relevant input words
- Computed with dot product  $\tilde{S}H^T$
- Compute attention between the decoder states  $\tilde{S}$  and the final encoder states H attention $(\tilde{S},H)=$  MultiHead $(\tilde{S},H,H)$
- Note: attention mechanism formally mirrors self-attention

#### Full Decoder





#### Full Decoder



• Self-attention

$$\operatorname{self-attention}(\tilde{S}) = \operatorname{MultiHead}(\tilde{S}, \tilde{S}, \tilde{S})$$

- shortcut connections
- layer normalization
- feed-forward layer
- Attention

$$\operatorname{attention}(\tilde{S}, H) = \operatorname{softmaxMultiHead}(\tilde{S}, H, H)$$

- shortcut connections
- layer normalization
- feed-forward layer
- Multiple stacked layers

### **Learning Rate**



- Gradient computation gives direction of change
- Scaled by learning rate
- Weight updates

- Simplest form: fixed value
- Annealing
  - start with larger value (big changes at beginning)
  - reduce over time (minor adjustments to refine model)

### **Ensuring Randomness**



• Typical theoretical assumption

independent and identically distributed

training examples

- Approximate this ideal
  - avoid undue structure in the training data
  - avoid undue structure in initial weight setting
- ML approach: Maximum entropy training
  - Fit properties of training data
  - Otherwise, model should be as random as possible (i.e., has maximum entropy)

### **Shuffling the Training Data**



- Typical training data in machine translation
  - different types of corpora
    - \* European Parliament Proceedings
    - \* collection of movie subtitles
  - temporal structure in each corpus
  - similar sentences next too each other (e.g., same story / debate)
- Online updating: last examples matter more
- Convergence criterion: no improvement recently
  - → stretch of hard examples following easy examples: prematurely stopped
- ⇒ randomly shuffle the training data (maybe each epoch)

### Weight Initialization



- Initialize weights to random values
- Values are chosen from a uniform distribution
- Ideal weights lead to node values in transition area for activation function

### For Example: Sigmoid



- Input values in range [-1; 1]
- $\Rightarrow$  Output values in range [0.269;0.731]
  - Magic formula (*n* size of the previous layer)

$$\left[-\frac{1}{\sqrt{n}}, \frac{1}{\sqrt{n}}\right]$$

Magic formula for hidden layers

$$\left[-\frac{\sqrt{6}}{\sqrt{n_j+n_{j+1}}}, \frac{\sqrt{6}}{\sqrt{n_j+n_{j+1}}}\right]$$

- $n_i$  is the size of the previous layer
- $n_{j+1}$  size of next layer

#### **Problem: Overconfident Models**



- Predictions of the neural machine translation models are surprisingly confident
- Often almost all the probability mass is assigned to a single word (word prediction probabilities of over 99%)
- Problem for decoding and training
  - decoding: sensible alternatives get low scores, bad for beam search
  - training: overfitting is more likely
- Solution: label smoothing
- Jargon notice
  - in classification tasks, we predict a *label*
  - jargon term for any output
  - $\rightarrow$  here, we smooth the word predictions

### **Label Smoothing during Decoding**



- Common strategy to combat peaked distributions: smooth them
- Recall
  - prediction layer produces numbers for each word
  - converted into probabilities using the softmax

$$p(y_i) = \frac{\exp s_i}{\sum_j \exp s_j} \blacksquare$$

ullet Softmax calculation can be smoothed with so-called **temperature** T

$$p(y_i) = \frac{\exp s_i/T}{\sum_j \exp s_j/T}$$

 Higher temperature → distribution smoother (i.e., less probability is given to most likely choice)

### **Adjusting the Learning Rate**



- Gradient descent training: weight update follows the gradient downhill
- Actual gradients have fairly large values, scale with a learning rate (low number, e.g.,  $\mu = 0.001$ )
- Change the learning rate over time
  - starting with larger updates
  - refining weights with smaller updates
  - adjust for other reasons
- Learning rate schedule

#### **Momentum Term**



- Consider case where weight value far from optimum
- Most training examples push the weight value in the same direction
- Small updates take long to accumulate

- Solution: momentum term  $m_t$ 
  - accumulate weight updates at each time step t
  - some decay rate for sum (e.g., 0.9)
  - combine momentum term  $m_{t-1}$  with weight update value  $\Delta w_t$

$$m_t = 0.9m_{t-1} + \Delta w_t$$

$$w_t = w_{t-1} - \mu \ m_t$$

### Adapting Learning Rate per Parameter



- Common strategy: reduce the learning rate  $\mu$  over time
- Initially parameters are far away from optimum → change a lot
- Later nuanced refinements needed → change little

• Now: different learning rate for each parameter

### Adagrad



- Different parameters at different stages of training
  - → different learning rate for each parameter
- Adagrad
  - record gradients for each parameter
  - accumulate their square values over time
  - use this sum to reduce learning rate
- Update formula
  - gradient  $g_t = \frac{dE_t}{dw}$  of error E with respect to weight w
  - divide the learning rate  $\mu$  by accumulated sum

$$\Delta w_t = \frac{\mu}{\sqrt{\sum_{\tau=1}^t g_\tau^2}} g_t$$

- Big changes in the parameter value (corresponding to big gradients  $g_t$ )
  - → reduction of the learning rate of the weight parameter

### **Adam: Elements**



- Combine idea of momentum term and reduce parameter update by accumulated change
- Momentum term idea (e.g.,  $\beta_1 = 0.9$ )

$$m_t = \beta_1 m_{t-1} + (1 - \beta_1) g_t$$

• Accumulated gradients (decay with  $\beta_2 = 0.999$ )

$$v_t = \beta_2 v_{t-1} + (1 - \beta_2) g_t^2$$

### **Adam: Technical Correction**



- Initially, values for  $m_t$  and  $v_t$  are close to initial value of 0
- Adjustment

$$\hat{m}_t = \frac{m_t}{1 - \beta_1^t}, \quad \hat{v}_t = \frac{v_t}{1 - \beta_2^t}$$

• With  $t \to \infty$  this correction goes away

$$\lim_{t\to\infty}\frac{1}{1-\beta^t}\to 1$$

#### Adam



- Given
  - learning rate  $\mu$
  - momentum  $\hat{m}_t$
  - accumulated change  $\hat{v}_t$
- Weight update per Adam (e.g.,  $\epsilon = 10^{-8}$ )

$$\Delta w_t = \frac{\mu}{\sqrt{\hat{v}_t} + \epsilon} \hat{m}_t$$

### **Batched Gradient Updates**



- Accumulate all weight updates for all the training example → update (converges slowly)
- Process each training example → update (stochastic gradient descent)
  (quicker convergence, but last training disproportionately higher impact)
- Process data in batches
  - compute all their gradients for individual word predictions errors
  - use sum over each batch to update parameters
  - → better parallelization on GPUs
- Process data on multiple compute cores
  - batch processing may take different amount of time
  - asynchronous training: apply updates when they arrive
  - mismatch between original weights and updates may not matter much



# avoiding local optima

# **Avoiding Local Optima**



- One of hardest problem for designing neural network architectures and optimization methods
- Ensure that model converges to at least to a set of parameter values that give results close to this optimum on unseen test data.
- There is no real solution to this problem.
- It requires experimentation and analysis that is more craft than science.
- Still, this section presents a number of methods that generally help avoiding getting stuck in local optima.

## **Overfitting and Underfitting**



- Neural machine translation models
  - 100s of millions of parameters
  - 100s of millions of training examples (individual word predictions)
- No hard rules for relationship between these two numbers
- Too many parameters and too few training examples → overfitting
- Too few parameters and many training examples → underfitting

### Regularization



- Motivation: prefer as few parameters as possible
- Strategy: set un-needed paramters a value of 0
- Method
  - adjust training objective
  - add cost for any non-zero parameter
  - typically done with L2 norm
- Practical impact
  - derivative of L2 norm is value of parameter
  - if not signal from training: reduce value of parameter
  - alsp called weight decay
- Not common in deep learning, but other methods understood as regularization

### **Curriculum Learning**



- Human learning
  - learn simple concepts first
  - learn more complex material later
- Early epochs: only easy training examples
  - only short sentences
  - create artificial data by extracting smaller segments
    (similar to phrase pair extraction in statistical machine translation)
  - Later epochs: all training data
- Not easy to callibrate

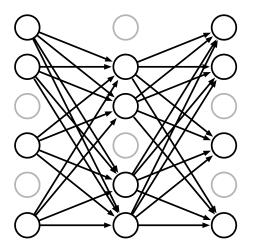
# **Dropout**

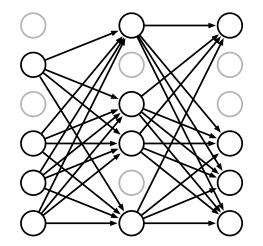


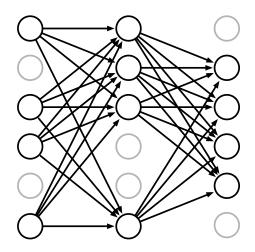
- Training may get stuck in local optima
  - some properties of task have been learned
  - discovery of other properties would take it too far out of its comfort zone.
- Machine translation example
  - model learned the language model aspects
  - but cannot figure out role of input sentence
- Drop out: for each batch, eliminate some nodes

#### **Dropout**









#### Dropout

- For each batch, different random set of nodes is removed
- Their values are set to 0 and their weights are not updated
- 10%, 20% or even 50% of all the nodes
- Why does this work?
  - robustness: redundant nodes play similar nodes
  - ensemble learning: different subnetworks are different models

# **Gradient Clipping**



- Exploding gradients: gradients become too large during backward pass
- $\Rightarrow$  Limit total value of gradients for a layer to threshold ( $\tau$ )
  - Use of L2 norm of gradient values *g*

$$L2(g) = \sqrt{\sum_{j} g_j^2}$$

• Adjust each gradient value  $g_i$  for each element i in the vector

$$g_i' = g_i \times \frac{\tau}{\max(\tau, L2(g))}$$

## **Layer Normalization**



- During inference, average node values may become too large or too small
- Has also impact on training (gradients are multiplied with node values)
- $\Rightarrow$  Normalize node values
  - During training, learn bias layer

### **Layer Normalization: Math**



• Feed-forward layer  $h^l$ , weights W, computed sum  $s^l$ , activation function

$$s^{l} = W h^{l-1}$$
$$h^{l} = \operatorname{sigmoid}(h^{l})$$

• Compute mean  $\mu^l$  and variance  $\sigma^l$  of sum vector  $s^l$ 

$$\mu^l = \frac{1}{H} \sum_{i=1}^H s_i^l$$

$$\sigma^l = \sqrt{\frac{1}{H} \sum_{i=1}^{H} (s_i^l - \mu^l)^2}$$

## **Layer Normalization: Math**



• Normalize  $s^l$ 

$$\hat{s^l} = \frac{1}{\sigma^l} (s^l - \mu^l)$$

 $\bullet$  Learnable bias vectors g and b

$$\hat{s^l} = \frac{g}{\sigma^l}(s^l - \mu^l) + b$$

### **Shortcuts and Highways**



- Deep learning: many layers of processing
- ⇒ Error propagation has to travel farther
  - All parameters in processing change have to be adjusted
  - Instead of always passing through all layers, add connections from first to last
  - Jargon alert
    - shortcuts
    - residual connections
    - skip connections

#### **Shortcuts**



• Feed-forward layer

$$y = f(x)$$

• Pass through input *x* 

$$y = f(x) + x$$

• Note: gradient is

$$y' = f'(x) + 1$$

• Constant  $1 \rightarrow$  gradient is passed through unchanged

# **Highways**

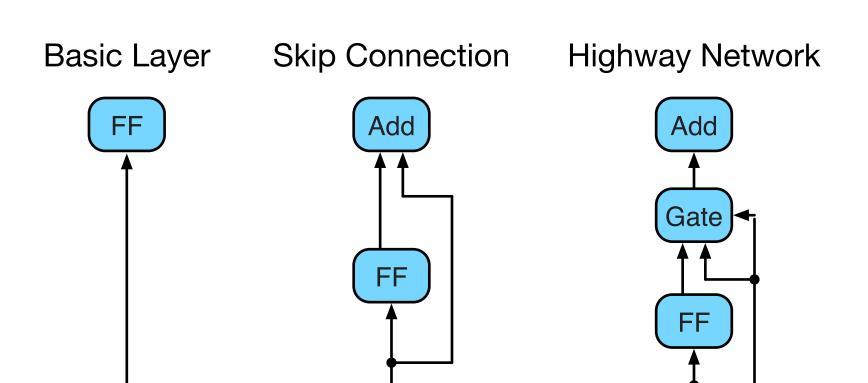


- ullet Regulate how much information from f(x) and x should impact the output y
- Gate t(x) (typically computed by a feed-forward layer)

$$y = t(x) f(x) + (1 - t(x)) x$$

#### **Shortcuts and Highways**





# **Batching**

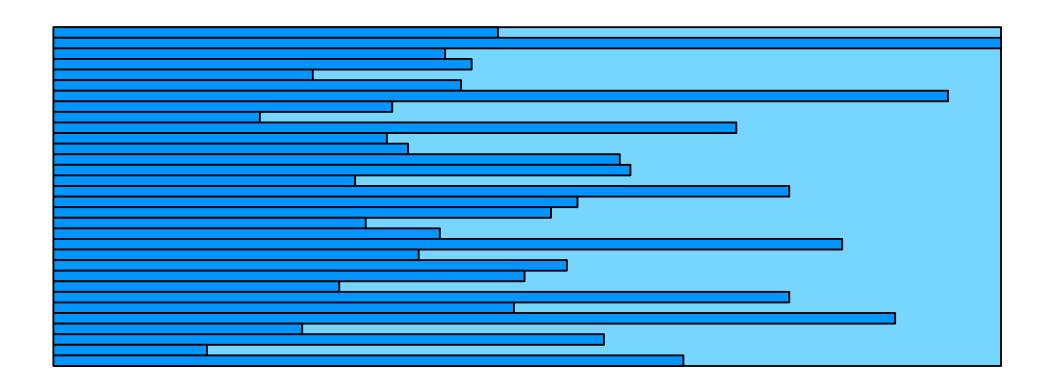


- Already large degree of parallelism
  - most computations on vectors, matrices
  - efficient implementations for CPU and GPU
- Further parallelism by batching
  - processing several sentence pairs at once
  - scalar operation → vector operation
  - vector operation  $\rightarrow$  matrix operation
  - matrix operation → 3d tensor operation
- Typical batch sizes 50–100 sentence pairs

#### **Batches**



- Sentences have different length
- When batching, fill up unneeded cells in tensors

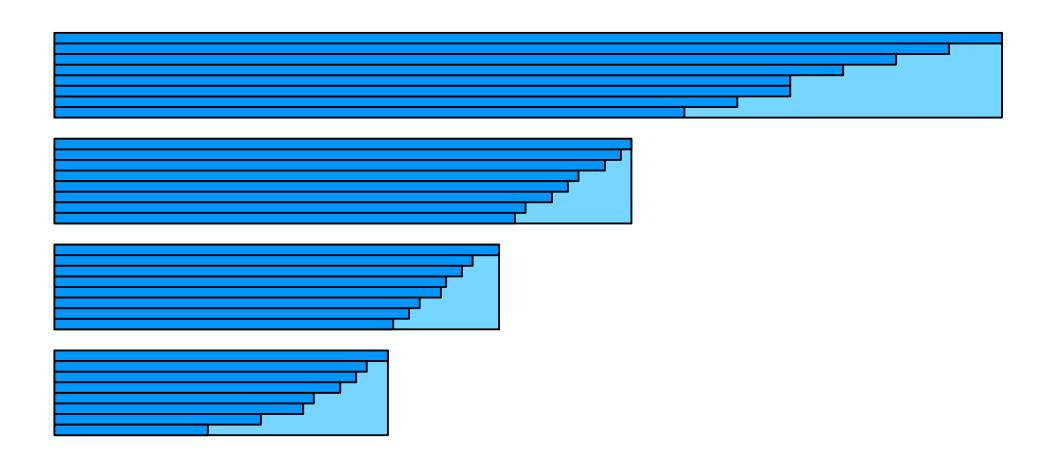


⇒ A lot of wasted computations

#### **Mini-Batches**



• Sort sentences by length, break up into mini-batches



• Example: Maxi-batch 1600 sentence pairs, mini-batch 80 sentence pairs

# **Overall Organization of Training**



- Shuffle corpus
- Break into maxi-batches
- Break up each maxi-batch into mini-batches
- Process mini-batch, update parameters
- Once done, repeat
- Typically 5-15 epochs needed (passes through entire training corpus)