PW259

Generative Design Programming

Week 10

Audio-reactive visuals

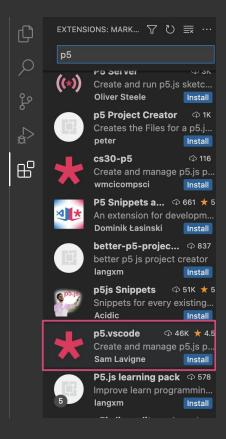
MUNI Marko Řeháček
FI rehacek@mail.muni.cz

p5 in VScode

p5 in VScode GENERATIVE DESIGN PROGRAMMIN

Install p5.vscode

- 1. Open Visual Studio Code
- 2. Open Extensions tab (Shift + Ctrl + X)
- 3. Search "p5"
- 4. Install "p5.vscode"



Create new p5 project

- 1. Open Command Palette (Ctrl + Shift + P or View -> Command Palette)
- 2. Start typing "p5" and select "Create p5.js Project"
- 3. Select folder to put your project in

to open your sketch in a browser click the "Go Live" button

Installing libraries:

Command Palette -> "Install p5.js Contributor Library" and install any library you want to add to your sketch

p5 in VScode GENERATIVE DESIGN PROGRAMMING

Useful extensions

Live Preview from Microsoft

Allows you to see the sketch in the


GitHub Copilot

Computer audition

Matrix III

John Whitney, 1971

Pioneer in audio-visuals.



Recreating the visuals in Processing.



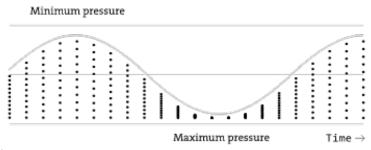
A Personal Search For the Complementarity of Music and Visual Art (1992)



"Musical language, visual action, symbol, and color. But are these elements united in true complementarity? I do not know. But I do know, that the union of color and tone is a very special gift of computer technology."

COMPUTER AUDITION GENERATIVE DESIGN PROGRAMMING

Sound



amplitude, frequency



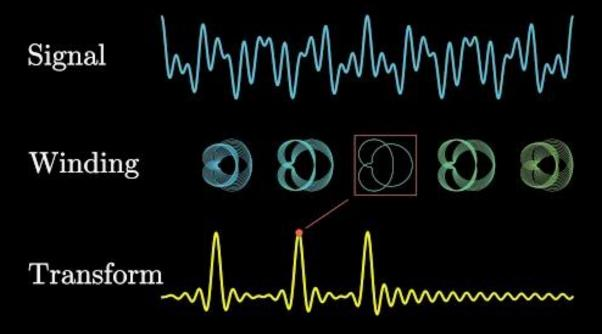
https://processing.org/tutorials/sound/#music-and-sound-programming-in-the-arts

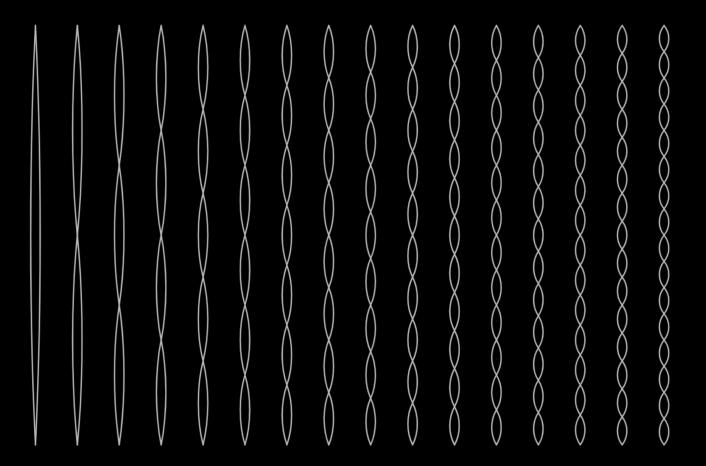
What can we do?

- **□** amplitude
- ☐ frequency
- **□** beat
- pitch detection
- lyrics, pre-analyzed data about songs (look at <u>Spotify API</u>)
- → music score MIDI

COMPUTER AUDITION GENERATIVE DESIGN PROGRAMMING

Decomposing soundwaves

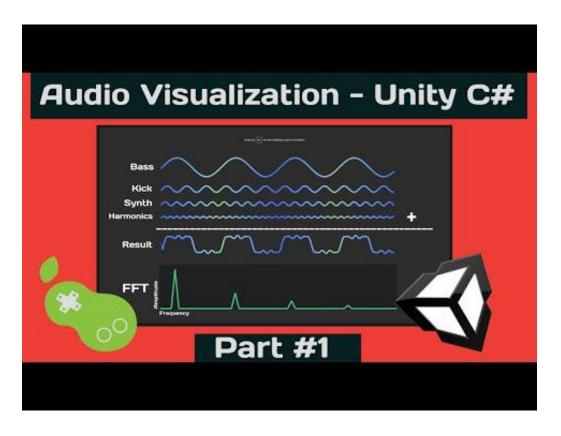




COMPUTER AUDITION GENERATIVE DESIGN PROGRAMMING

Division of the audio spectrum

subbass 20-60 hertz bass 60-250 mid 250-4k high 4k-20k

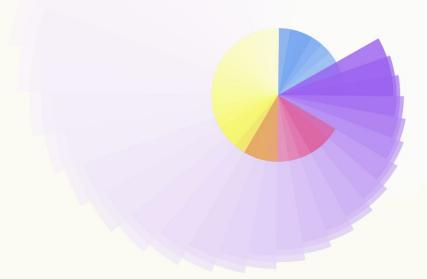


demo, demo 2

other examples

FFT

music to download (Nicolas Jaar) p5.sound library reference, most important p5.FFT analyze frequencies using fft.analyze([smoothing=0.8], [bins=1024]) returns array of length **bins**, with each value representing the volume of frequencies corresponding to that bin (frequency spectrum divided into 1024 parts) get the volume of bass using **fft.getEnergy("...")** try arguments "bass", "lowMid", "mid", "highMid", "treble" connect to microphone, if you have one mic = new p5.AudioIn(); mic.start(); detect beat



→ IMAGE

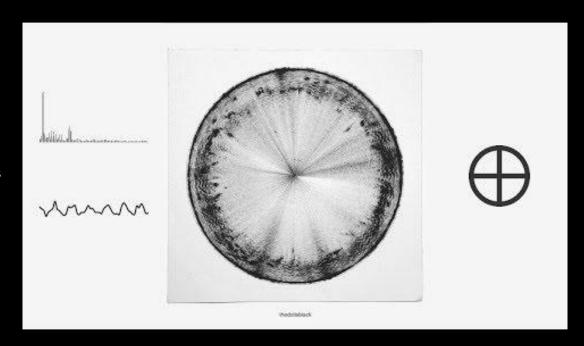
Sound of EARTH ® SOUND OF SPACE

thedotisblack, 2017

The audiovisual is made with Processing based on an audible collage constructed from various plasma wave recordings of NASA's Voyager 1 and 2 spacecrafts. The audible collage is part of a collection of works by Brain/Mind Research that was inspired by these audible-frequency plasma waves and arranged selections from these recordings into a "musical" form. Launched in 1977 by NASA, Voyager 1 and 2 passed near different planetary and moon bodies within our solar system.

The astrological symbol for the planet Earth is \oplus . It represents the cardinal directions.

The audiovisual consists of one original "audio" file, cut down to 3 minutes, and edited with a beginning and end transition for a perfect loop.



Sonification

Sonification is the use of non-speech audio to convey information or perceptualize data (Wiki).

Listen to wikipedia: http://listen.hatnote.com/

Listen to bitcoin: https://www.bitlisten.com/

Inside Out (2015 film)

The Swan Princess







→ LIVE PERFORMANCE

Messa di Voce (placing the voice)


Tmema, 2003

An audiovisual performance in which the speech, shouts and songs produced by two abstract vocalists are radically **augmented** in real-time by custom interactive visualization software. The performance touches on themes of abstract communication, synaesthetic relationships, cartoon language, and writing and scoring systems, within the context of a sophisticated, playful, and virtuosic audiovisual narrative.

→ AUDIO-VISUALS


Transfinite


RYOJI IKEDA





Party visuals





https://vimeo.com/116097721

https://vimeo.com/68161863

Algoraves

An **algorave** (from an algorithm and rave) is an event where people dance to music generated from algorithms, often using **live coding** techniques.

An example of a live coding dev environment for real-time visual performance: www.visor.live



Make it react

Take any of your previous sketches, select proper music, and make it audio-reactive.

Calming thing

Make a calming thing.

Create new p5 project

- 1. Open Command Palette (Ctrl + Shift + P or View -> Command Palette)
- 2. Start typing "p5" and select "Create p5.js Project"
- 3. Select folder to put your project in

to open your sketch in a browser click the "Go Live" button in bottom blue panel.

Installing libraries:

Command Palette -> "Install p5.js Contributor Library" and install any library you want to add to your sketch