



WWW.PHDCOMICS.COM

Original research articles

Detailed structure

Topics:

| Structure in details The most interesting part ahead of us ;-)) | Introduction | Method |
|---|--------------|---------|
| Results | Discussion | Package |

Structure in details

The most interesting part ahead of us ;-))

IMRaD

• Introduction – why did your study need to be done?

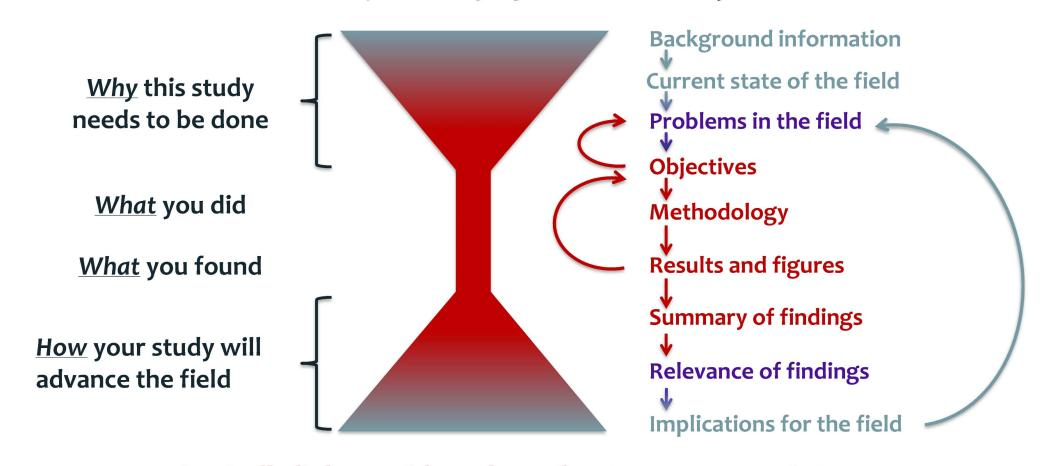
• Methods - what did you do?

• Results - what did you find? and

• **D**iscussion - how will your study advance the field?

Linking your ideas

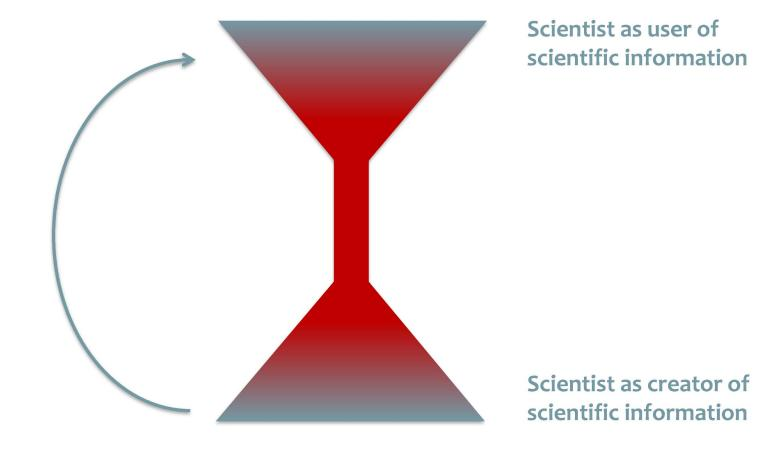
Answer the four key questions for your reader



Logically link your ideas throughout your manuscript

Source: Step-by-step guide to prepare a successful paper for publication by Dr. Nabil Khélifi – provided by SpringerNature

Research cycle and Necessity to publish



Source: Step-by-step guide to prepare a successful paper for publication by Dr. Nabil Khélifi – provided by SpringerNature

Introduction

Introduction – why your study need to be done? Good opening sentence: worldwide relevance or very general More specialized: what is currently known? - up-to-date - -international review Very specialized: - Identify the gap - Identify the problem Formulate aims and objective Aims/objectives based on the problem and gaps

Method

Method - what did you do and how?

Opening

- Research design
- Ethical issues

What or who did you used?

- Samples
- Material
- Participants (Subjects)

How it was done?

- Procedure
- Tasks
- Techniques
- Equipment

How it was analyzed?

- Data reduction
- Statistical analysis

Results

Results - what did you find?

Logical presentation

Subsections

- Initial observation
- Characterization
- Aplication

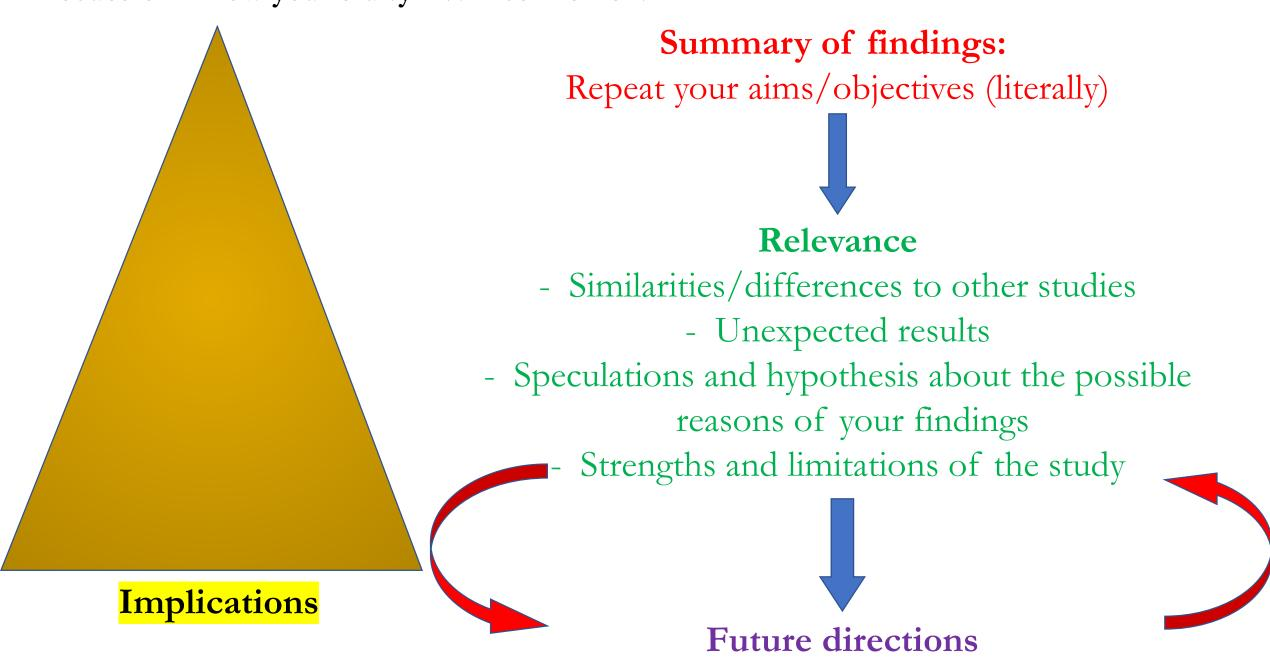
Paragraph or subsections correspond to one figure or one table

Factual description

You describe <u>FACTS</u> not what they <u>MEAN</u>

Discussion

Discussion - how your study advance the field



Discussion

Strong conclusions... What do you want your readers to remember about your study?

In conclusion, polymeric nanoparticles could be used as a generic carrier of hydrophobic drugs for efficient delivery. Compared with drug administration alone, these nanoparticles mediated a higher and more rapid uptake of the encapsulated drug by nanoparticle-cell contact-mediated transfer. A contact-mediated mechanism of delivery into the cytosol could enable effective delivery of anticancer drugs directly to the intracellular molecular targets. Further understanding of this contact-based transfer mechanism will be important to exploit this novel delivery system for the administration of hydrophobic chemotherapeutic drugs to improve cancer therapy.

Conclusion

Key finding

Implications

Future directions

Modified from: Snipstad et al. Cancer Nanotech. 2014; 5: 8.

Discussion according to CONSORT – randomized trials (Consolidated Standards of Reporting Trials)

- Suggested structure for discussion of scientific papers
- Statement of principal findings
- Strengths and weaknesses of the study
- Strengths and weaknesses in relation to other studies, discussing particularly any differences in results
- Meaning of the study: possible mechanisms and implications for clinicians or policymakers
- • Unanswered questions and future research

Source: Docherty Michael, Smith Richard. The case for structuring the discussion of scientific papers Much the same as that for structuring abstracts. BMJ 1999; 318:1224 https://doi.org/10.1136/bmj.318.7193.1224









WWW.PHDCOMICS.COM

Package

Selling your paper

If you can't make it good, at least make it look good

Bill Gates

It is all about Windows Vista. When Vista was designed, some excitement was created. But it failed to raise to the expectation. But its appearance was attractive. In this context Bill quoted "If you can't make it good, at least make it look good."

Title and abstract

Title – summary of your study

Abstract – concise summary of your paper

BOTH OF THEM MAKE THE FIRST IMPRESSION!

Abstract

• Aims Importance of your topic

• Results Significance of your study

• Conclusions Relevance of your study

Abstract

Background

Aims

Methods

Results

Conclusion

Why the study was done

Aim and/or objectives of the study

Techniques

Most important findings

Conclusions/ implications