# Reconstruction after WWII and Golden Age

Europe in International Economy 2017

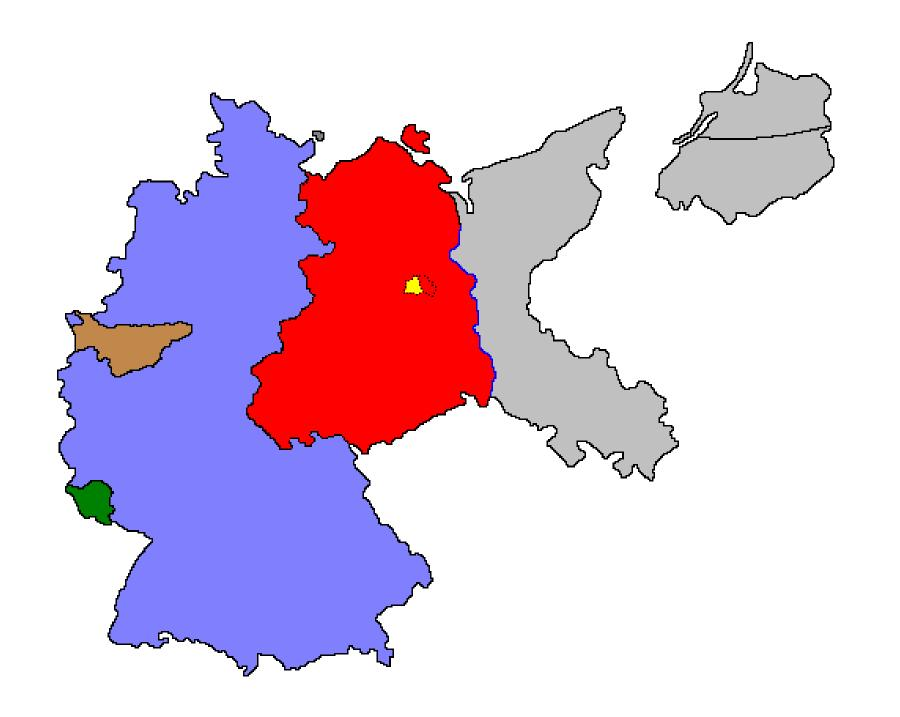


#### **Reconstruction after WII**

- US to avoid mistakes after WWI new goal:
  - high output and full employment on world scale; trade specialization and reliable world currency system;
  - Europe as crucial participant;
- US organizations brought aid directly to Europe early on (UNRRA, GARIOA, MP);
  - WE states readily joined IMF 1945, IBRD 1945, UN 1946;
- US and Canada even more ahead than in 1939 active role;
  - US further developed consumer goods (sophisticated, mass consumption);
  - until 1948 danger of communist takeover in Europe;
  - growing problem 1947 not enough USD to pay for US goods and services total trade deficit of WE 7,4 bil. USD;
  - Solution: secretary of state George C. Marshall massive aid; goal: economies without USD deficits;
- OEEC 1947 incorporation of West Germany as full member contrast with reparation atmosphere after WWI (and Morgenthau plan);
  - US looking for the day West Germany would become the leader of WE;
  - GB and FRA less so FRA even looking forward to absorb its occupation zone into FRA;
- USD world economy spreading further to Japan and Australia, Taiwan;
  - Growth of large business organizations (EoS) boosted efficiency;







### **East-West split**

- 1946 W. Churchill's speech at Fulton, Missouri coming division of Europe by Iron Curtain;
  - 1948 division confirmed by **Berlin airlift**;
  - Soviet refusal of Marshall plan;
  - creation of fortified barrier to the movement of people and goods;
- **Stalin**: **industrialization** and **collectivization** policy (since 1928 in USSR) applied were appropriate:
  - EE spared full **collectivization** (recognition that agriculture there is more productive);
  - industrialization in all EE;
  - heavy industry stressed -> unbalanced economies partly dependent on USSR;
- 1949 Stalin founded COMECON little or no planning or coordination;
  - East did little trade with West and until late 1960s no investments from west;
  - E->W migration virtually eliminated since 1948;
- Rates of growth were high in Soviet system: 5%GDP during 1950-73;
  - however begun from very low level;
  - massive use of natural resources;
  - labor could be directed easily;

Table 5.1 Manufacturing production in the leading western European countries 1947-50 (100 = 1938)

	1947	1948	1949	1950
UK	115	129	137	151
France	95	108	118	121
Germany	33	50	75	95
Italy	93	96	101	115
Belgium	105	121	122	125
Netherlands	104	113	126	139

Source: Sutcliffe (1996, 24).

### Cooperation, integration and planning in WE

- With no markets in the east:
  - GER turning on SE + together with GB (Commonwealth) drew WE into world exporting;
- 1970 many products competitive on both price and quality;
- Post-war technology gap "advantage" for WE US encouragement WE could adopt perfected US processes, marketing, information;
  - **consumer goods:** refrigerators, vacuum cleaners, washing machines; **TV**; canned goods, frozen foods;
- Growth of WE economy from early 1950s -> E overcame USD shortage aims of MP achieved;
- End of MP 1952 WE on the way to full employment;
  - GB and Nordic even able to combine full employ with generous welfare policies;
  - GER on the way becoming E leading exporter;
- Until oil shocks WE produced and traded within stable world system set up by the US...
  - WE benefited more than any other region;

## **Growing productivity and employment**

- GB, GER, FRA fully industrialized, with similar living standard and strong export sector
   –> convergence;
- Fluctuations of the business cycle still detectable but no absolute contractions growth at rates unknown;
- Biggest shock Korean war 1950 less disturbing than feared WE exported military goods to US;
- Participation in the Cold War helped secure full employment and encouraged technology (electronics, jet engines...):
  - WE NATO members spent between ½ and 2/3 of US military expenditures (peace dividend);
- France 1960: nuclear weapons; withdrew from NATO 1966 different path, expanding
  its exports of arms on basis independent on US technology; valued by third world
  countries international respect:
  - Anti US character something new suggesting E might develop as an independent political force;

By mid**1950**s **fears** of **depression** dispelled – confidence had grown in the **economic** control **policies** linked to <u>Keynes</u> macro policies – **promoted** by the **US** (*Publ. <-> Priv. demand + Infl. <-> Growth/Empl.*);

#### **Germany**

- German refugees flooded allied zones (10+ mill. 1945):
  - not much jobs in cities, lived on farms labor for lodging;
  - enhanced labor force; when moved into factories proved hard-working and easy to train;
- Existing industrial workers equally cooperative long hours, low wages;
  - New industry-wide unions reinforced this attitude encouraging cooperation between employers and the workers;
- Industrial structure leaned since 1900 towards producer goods:
  - historicaly exported largely to EE;
  - **supplies** of **coal**, **iron**, **steel** Ruhr basin– fitted to produce **cheap producer** goods most of Europe in need;
  - large exports railway engines, transport equipment, machine tools;
  - imported consumer goods especially form SE;
- High quality created secure markets in Europe, from 1950 exporting outside Europe growing reserves of sterling and USD;
  - maintained the value of **DM** with low inflation GER increased exports when GB beginning to struggle with uncompetitive export prices;
  - 1950-1973 **export increased** annualy **12,4% highest** between AIC;
  - living standards overtooking GB 1960;
- GER unique product of the war new housing (urbanism, infrastrucute).



Bundesarchiv, Bild 183-B0527-0001-753 Foto: Röhnert | 31. März 1947



#### **France**

- Defense of strong Franc between wars on expense of industrial growth —> national perception that France was economically weak and backward;
- Modernization strategy (Germany still feared);
  - Modernization pushed forward by civil servants in cooperation with number of big firms (indicative planing);
- Monnet plan since 1946:
  - to control German coal-producing areas (Saarland, Ruhr): to redirect the production away from GER industry and into FRA;
  - sought to **coordinate** basic **production** and **infrastructural investment** business+ government + labor representatives in **committees**;
  - **5 years targets** (investment and workforce training **confidence**);
- Growth proceeded rapidly -> improvements in transport and power networks ->
  extended scope for industrialization to remote areas;
- Big surplus of labor high birth rate, transferred from agriculture;
- Colonial empire with big French population: market + export of lifestyle;
- In North Africa oil reserves developed 1950s to compensate lack of coal + nuclear power programe;
- 1960 third industrial power in WE...

#### **Great Britain**

- Less damaged than GER leading European economy;
- In 1945 still more military bases worldwide than US + nuclear capacity;
- For US major European foothold;
- Problems:
  - BoP: industrial export have to be maximized to secure USD and domestic production expanded to limit imports;
  - At the same time people were seen to need reward for wartime efforts (welfare state);
- **1960** GB loosing **competiveness**, investment held back, firms struggled with **old equipment**;
- Government still aiming at full employment, wages much higher than on continent:
  - trade unions able to prevent substitution of labor by technology and new capital goods (neither lower wages nor shorter hours);
- Very low growth only 2,9% 1950-55; 2,5% to 1955-1960;
- First industrializer -> moving on to a stage of maturity:
  - hard **manual work** no longer optimal;
  - most best careers seen in **tertiary sector**, industry did no attract people of advanced education;
  - workers not as grateful for job as in GER;
- With large home market producers did not need to secure foreign markets -> many products not competitive abroad (Commonwealth easy and conservative market; vs. EEC+GATT);
- Few fully aware till **1960** living **standards** still **highest** in E + consumer boom and leisure culture;
- These years of relative **decline reduced** role and influence of GB.

## Italy

- Partial modernization affecting north;
- US main modernizing force (danger of Communism);
- Inability to develop mass markets and exports even in traditional cotton textiles;
- State intervention in industry retained in the interest of directing effort into dollar earning export cotton first (US designed policies);
- Eventually low production costs and emphasis on consumer goods methods and equipment derived from US; Marshall plan bigger impact than elsevere;
- **Promotion of education**, especially in rural areas;
- Election 1948 -> centrist government -> GOV reduced price controls and regulations form fascist age;
- Transition from Mare Nostra to European integration outstanding formula for progress – example for the modernization of SE;
- GOV encouraged home market products at the same time as boosted exports (fridge, scooters competitive in SE);

#### Spain, Port, Greece

- POR colonial empire, conservative colonial policy;
- SPA still under facist big national companies most economy held down by small-scale unproductive agriculture;
- GRE paralyzed by civil war 1947-1949.

Table 5.2 Annual percentage compound growth rate in GDP 1950-64

	1950–55	1955–60	1960–64	
UK	2.9	2.5	3.1	
France	4.4	4.8	6.0	
Germany	9.1	6.4	5.1	
Italy	6.3	5.4	5.5	

Source: Alford (1988, 14).

Table 5.4 Annual average compound growth rate in export volume 1950–73 (per cent per annum)

Germany	12.4	
Italy	11.7	
Austria	10.8	
Netherlands	10.3	
Belgium	9.4	
France	8.2	
Switzerland	8.1	
Norway	7.3	
Sweden	7.0	
Denmark	6.9	
UK	3.9	

Source: Maddison (1989, 67).

#### Interpretation of European succes (Eichengreen)

- Catch-up was facilitated by solidaristic trade unions, cohesive employers associations, growth-minded governments working together to mobilize savings, finance investment, and stabilize wages at levels consistent with full employment;
- <u>Coordination problem</u> in industrial sector was solved by extra market mechanisms –
  government planning agencies, state holding companies, industrial conglomerates,
  nationalization;
- Financed by patient banks in long-standing relationships with their industrial clients;
- This codified <u>set of norms</u> + <u>understandings</u> (institutions) inherited from the past (<u>corporativism</u>);
  - Challenges of this period resembled those that had E confronted earlier modern industry had developed later on the continent than in GB and US;
- Prominent <u>role of the state</u>: late-industrializing economies —> initial growth spurt depended as much on assimilating and adapting existing technologies as on pioneering new ones;
- Naturally developed systems of human capital formation emphasizing apprenticeship training and vocational skills as much as university education;

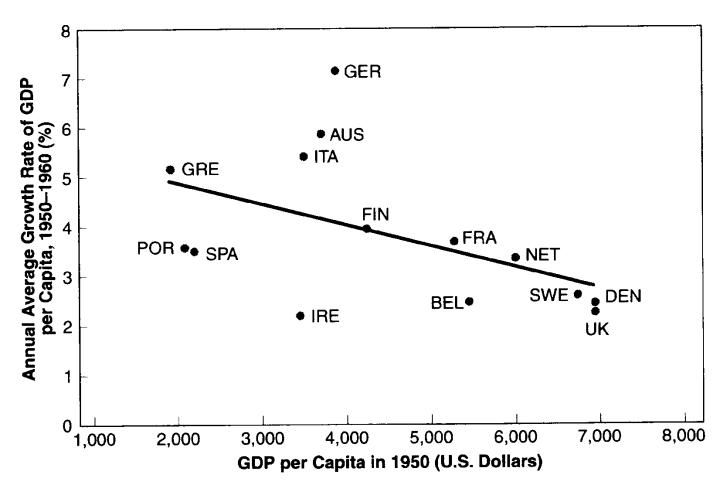


Figure 4.1. The starting point and growth in the 1950s. Source: Maddison (2001). *Note:* Gross domestic product per capita is expressed in 1990 U.S. dollars.

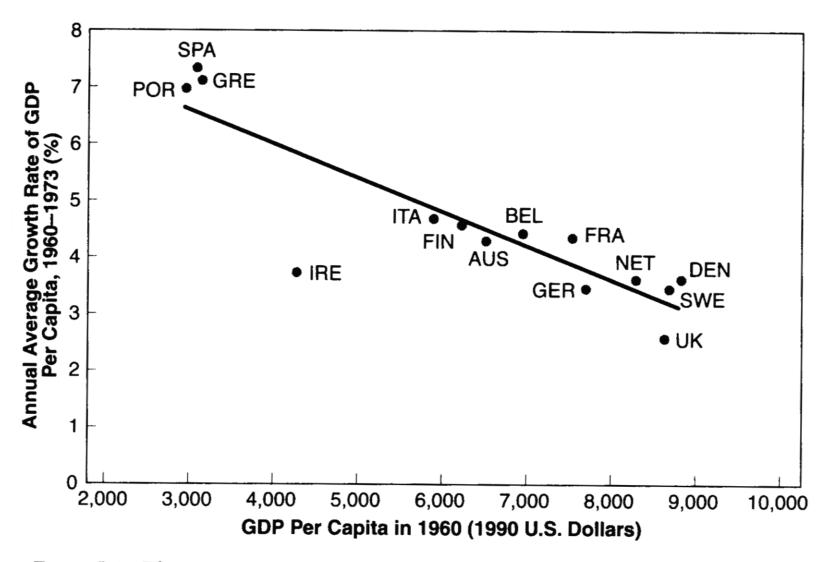


Figure 7.1. The starting point and growth in the 1960s. Source: Maddison (2001). Note: Gross domestic product per capita is expressed in 1990 U.S. dollars.

#### **Decolonization and immigration**

- **US advised** to **liberate colonies**; apart of FRA (and POR) progress quick;
- Powers found that can **maintain** economic **links** reluctance weakened;
- <u>FRA</u> colonies as a cultural extension of homeland defeat by Germany made case for overseas territories - young residents form colonies encouraged to study in France;
- French **empire decolonized 1958** (war in **Indochina lost 1954**; war in **Algeria** which gained independence **1962**);
- Influx of **arab immigrants** hostility among indigenous French;
- Decolonization ex-col. people allowed to live in their home country in Europe;
- Few Europeans crossing iron curtain composition of industrial population towards non-white/non-Europeans by the 60s.
- GER sources of labor in EE blocked off began import labor;
  - First drew on SE workers (returning home) few problems of cultural assimilation;
  - 1960s started to draw heavily on Turkey and Iran;
- **Moslem** workers **difficult** to **absorb** third world transplant;
- Most uneducated, unskilled -> low pay limited them to degraded housing;
- Europe new racial structure low paid industrial workers helped sustain E growth, but remained isolated social force.

Table 5.3 Total foreign workers in West Germany, and percentage of the total workforce 1954–71

Year	Total	Percentage	ıtage		
1954	72 906	0.4			
1960	279 390	1.3			
1965	1 164 364	5.5			
1970	1 838 859	8.5			
1971	2 163 766	10.0			

Source: Sutcliffe (1966, 188).

#### **Deceleration**

- Late 60s inflation increased partially function of investment cycle but long term factors were at work;
- As US and GB experienced slow growth after war owing to the completion of their industrialization process – WE industrialization approaching completion by 1970;
  - Land developed, infrastructure completed workers moving form low to industrial wages;
  - Agriculture formerly subsidized, now overproduction + further productivity gains hard to achieve;
- WE labor shortage cannot be solved by inexperienced non-Europeans;
- Growing demands by organized labor discouraging investment;
- **Political pressure** form **left** FRA, ITA, GER;
- Students: aspirations boosted by post-war boom turned against capitalism and liberal democracy late 1960s;
- Opposition to US intervention in Vietnam threatened European confidence in US;
- Student riots in Paris 1968; **post war** WE **consensus under** serious **threat**;
- (OPEC dragged WE towards international cooperation in the energy field...)
- Irony US now too weak to revive WE;



#### Oil shocks

- Resource shock 1973-74 exacerbated already inflationary environment;
- Cheapness of crude oil major factor of the boom 1966 oil supplanted coal as most significant energy resource (except in GB);
- Increasingly from Middle East:
  - Insignificant producer 1939; lions share after WWII Kuwait, SA, Iran, Iraq;
  - Risks of overdependence from region driven by antagonisms Arabs vs. Jews;
  - Prolonged enclosure of Suez 1967-1975, rise of OPEC since 1960;
- Dependence grew: 1972 2/3 WE energy consumption (France 72,5% primary resources of energy petroleum based, Italy 78,6%):
  - Bargain prices and abundant supplies development of energy intensive sectors cars, consumer durables and chemical products, fuel and heating in industry;
  - 6.10 1973 war Israel and Arabs OPEC doubled crude oil prices and imposed an oil embargo (Oil Decade 1973-82);
  - Foreign companies exclusive rights through concessions dating from 1920s replaced by national companies;
  - Vienna summit 6.11.1973: EEC backed Arab demand on Israel to withdraw to its pre 1967 boarders;
  - OPEC ministers: **further increase 11,65 USD/barel** (400% increase compared pre crisis 2,59USD);
- **1970s oil prices** increased **10x**, **EEC inflation 17,5%** and remained 13,5% between 1975-78, further up with second oil shock 1979;
- Energy conservation and efficiency became key themes (North Sea, Alaska, North Africa, USSR);

Table 6.2 Primary sources of energy in western Europe, 1955 and 1972 (%)

Use	1955	1972	
Coal	75	23	
Petroleum	22	60	
Natural gas	1	9	
Other	2	8	
Produced in Europe	78	35	
Imported from non-Europe, net	22	65	

Source: Prodi and Clo (1976, 92).



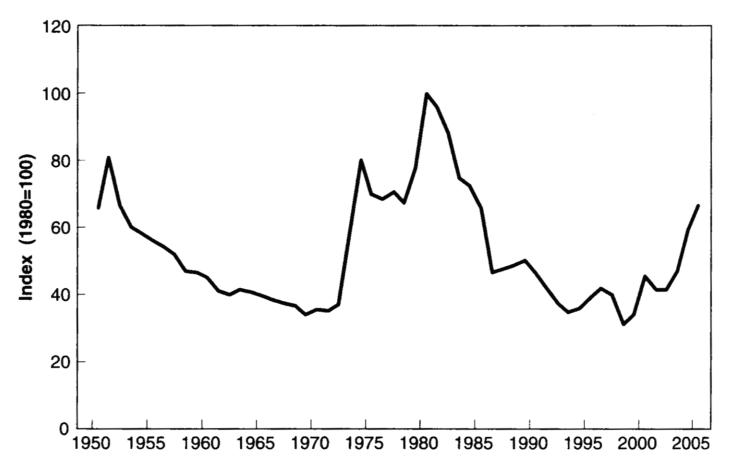


Figure 9.1. Real commodity prices (including oil), 1950–2005. Sources: Layard, Nickell, and Jackman (1991); International Monetary Fund, *Primary Commodity Prices* (various years).

Table 3–1a. Growth of Per Capita GDP, Population and GDP: World and Major Regions, 1000–1998 (annual average compound growth rates)

	1000-1500	1500-1820	1820-70	1870-1913	1913-50	1950-73	1973-98	
	Per capita GDP							
Western Europe	0.13	0.15	0.95	1.32	0.76	4.08	1.78	
Western Offshoots	0.00	0.34	1.42	1.81	1.55	2.44	1.94	
Japan	0.03	0.09	0.19	1.48	0.89	8.05	2.34	
Asia (excluding Japan)	0.05	0.00	-0.11	0.38	-0.02	2.92	3.54	
Latin America	0.01	0.15	0.10	1.81	1.42	2.52	0.99	
Eastern Europe & former USSR	0.04	0.10	0.64	1.15	1.50	3.49	-1.10	
Africa	-0.01	0.01	0.12	0.64	1.02	2.07	0.01	
World	0.05	0.05	0.53	1.30	0.91	2.93	1.33	
				Population				
Western Europe	0.16	0.26	0.69	0.77	0.42	0.70	0.32	
Western Offshoots	0.07	0.43	2.87	2.07	1.25	1.55	1.02	
Japan	0.14	0.22	0.21	0.95	1.31	1.15	0.61	
Asia (excluding Japan)	0.09	0.29	0.15	0.55	0.92	2.19	1.86	
Latin America	0.09	0.06	1.27	1.64	1.97	2.73	2.01	
Eastern Europe & former USSR	0.16	0.34	0.87	1.21	0.34	1.31	0.54	
Africa	0.07	0.15	0.40	0.75	1.65	2.33	2.73	
World	0.10	0.27	0.40	0.80	0.93	1.92	1.66	
	GDP							
Western Europe	0.30	0.41	1.65	2.10	1.19	4.81	2.11	
Western Offshoots	0.07	0.78	4.33	3.92	2.81	4.03	2.98	
Japan	0.18	0.31	0.41	2.44	2.21	9.29	2.97	
Asia (excluding Japan)	0.13	0.29	0.03	0.94	0.90	5.18	5.46	
Latin America	0.09	0.21	1.37	3.48	3.43	5.33	3.02	
Eastern Europe & former USSR	0.20	0.44	1.52	2.37	1.84	4.84	-0.56	
Africa	0.06	0.16	0.52	1.40	2.69	4.45	2.74	
World	0.15	0.32	0.93	2.11	1.85	4.91	3.01	