Electoral geography - USA

POL 248

28.4. 2017

Presidential election

- Introduction to federalism in USA
- Voting system nondirect, president USA is output of *United States Electoral* College (538 members)
- Members number of MP
- Majority system winner takes all
- But! Nebraska and Maine exception, votes are transformed proportionally
- Not all the time more votes winner (2000, Al Gore/G.W. Bush) etc.

Federalism USA

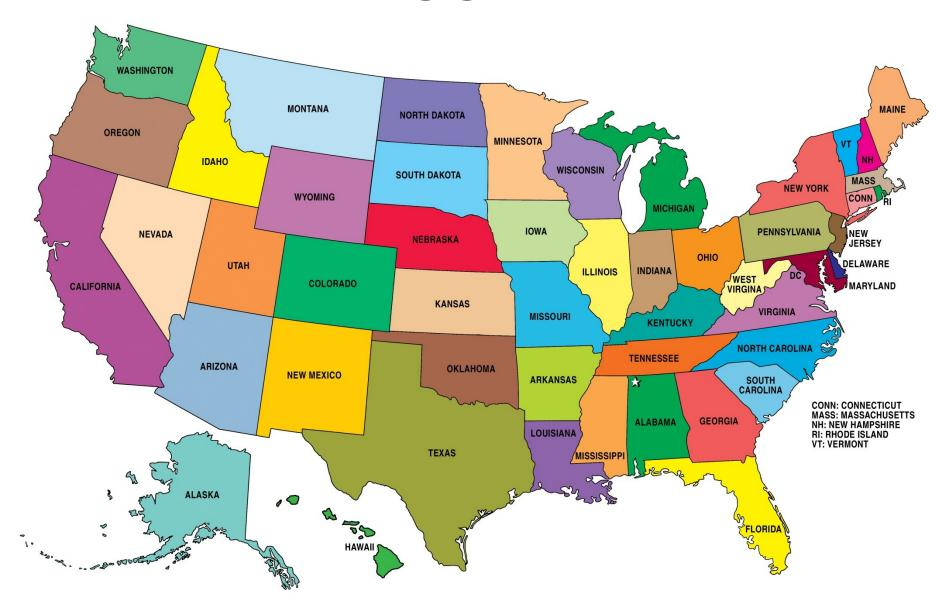
Constitutional sharing of powers

- Article I Congress may pass laws on …
- 10th Amendment all else to states

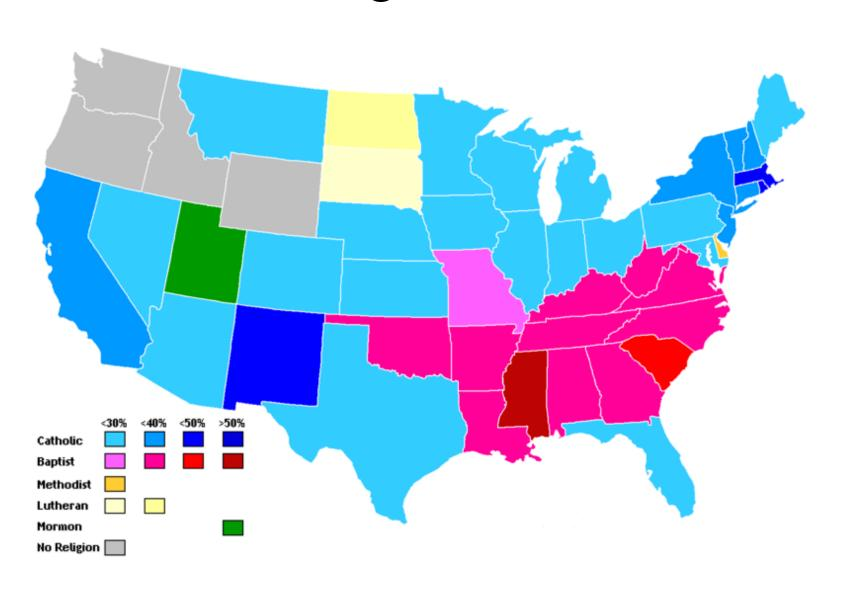
Necessary to ratify Constitution

- Southern states in 1787 worried about size of Northern states
 - 38% of South's population was slaves

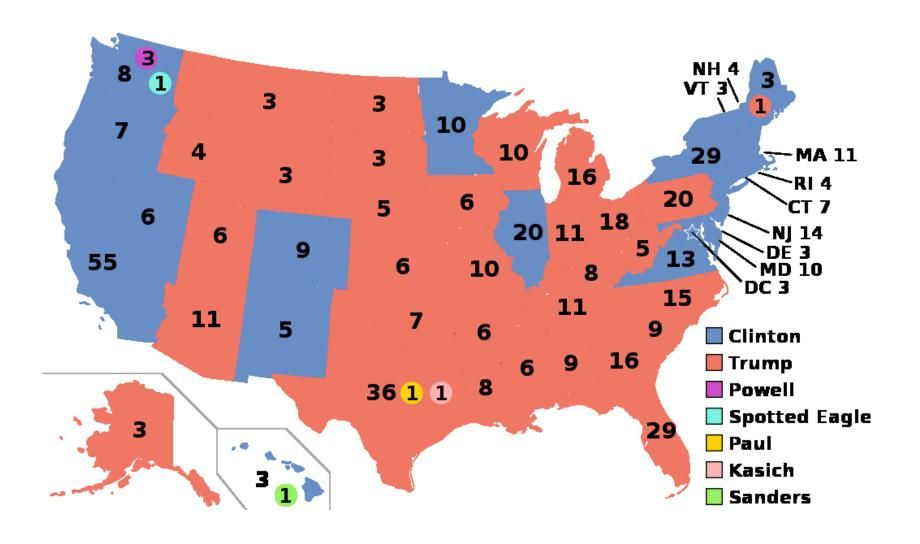
USA



Religion USA



Electoral College 2016

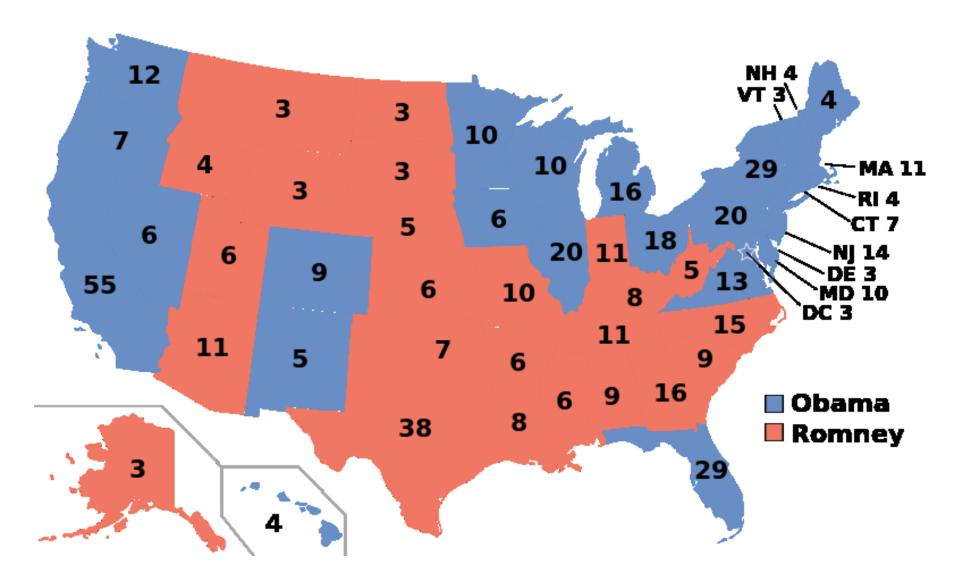


Top states 2016

- Michigan 0,23% (Republican) 16
- 10704 votes
- New Hampshire 0,31% (Democrat) 4
- 2736 votes
- Pennsylvania 0,72% (Republican) 20
- 44292 votes
- Wisconsin 0,76% (Republican) 10
- 22748 votes
- Florida (1,29%) and Minnesota (1,52%)

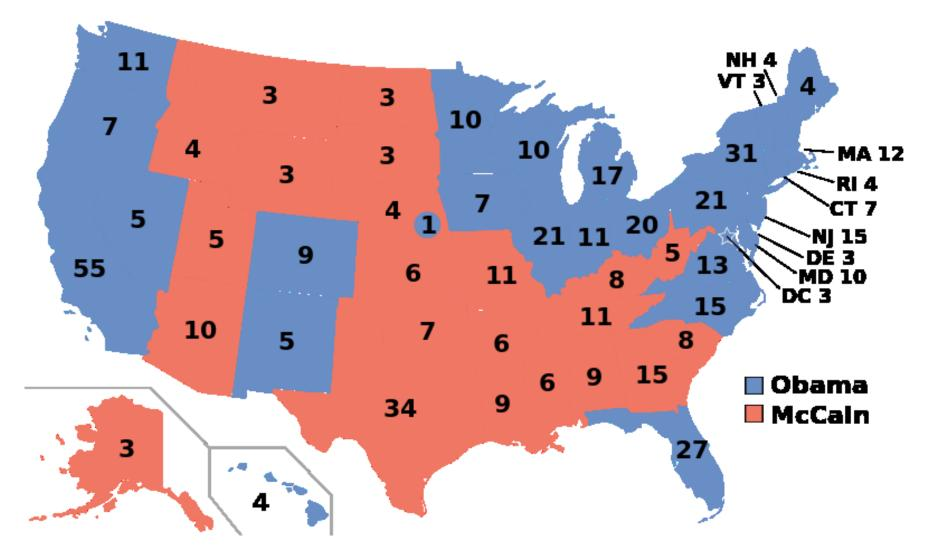
Top states 2016?

- California: 61,73% 31,62%
 - -8753788 4483810
- New York: 59,0% 36,52%
 - -4556124 2819534
- Texas: 43,24% 52,23%
 - -3877868 4685047

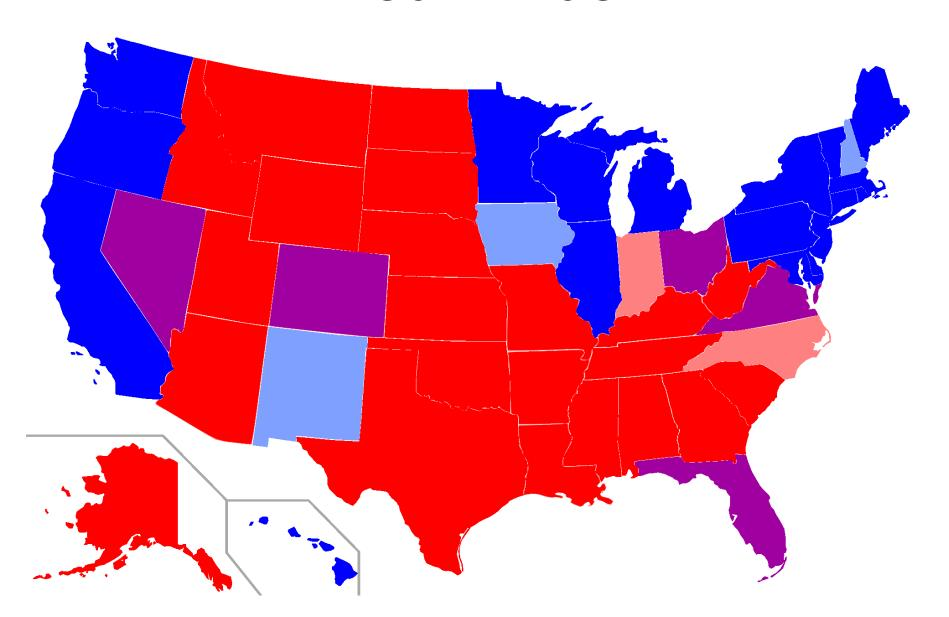


Top states 2012

- Difference less of 5 p.b.
- Florida 0,88% democrat (29)
- North Carolina 2,04% republican (15)
- Ohio 2,98% democrat (18)
- Virginia 3,87% democrat (13)

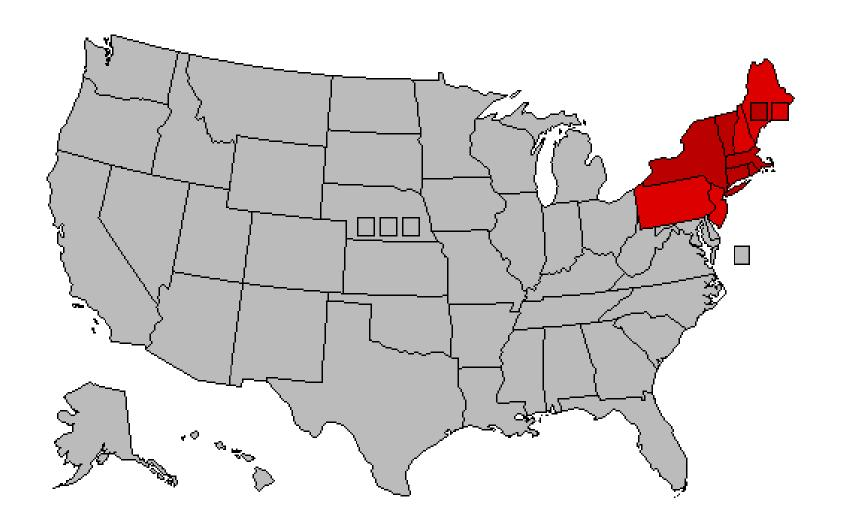


Red – Blue



North – East

Democrat, but not New Hampshire



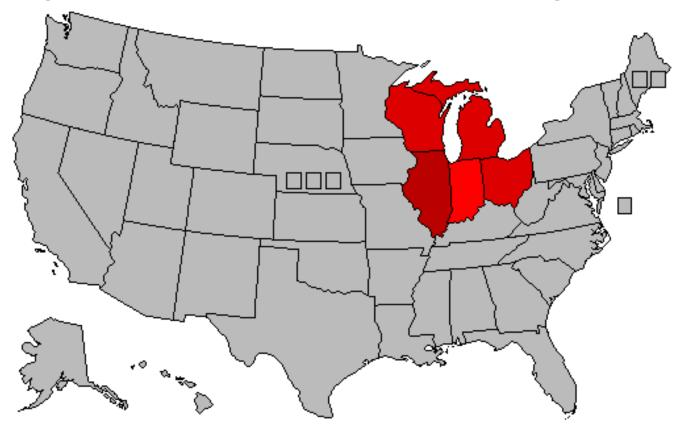
Middle Atlantic

 In the last century part of south, but now under influence of nort-east



Industrial midwest

Historical territory of democrats,
 competitive states, Indiana – republicans





Rust Belt

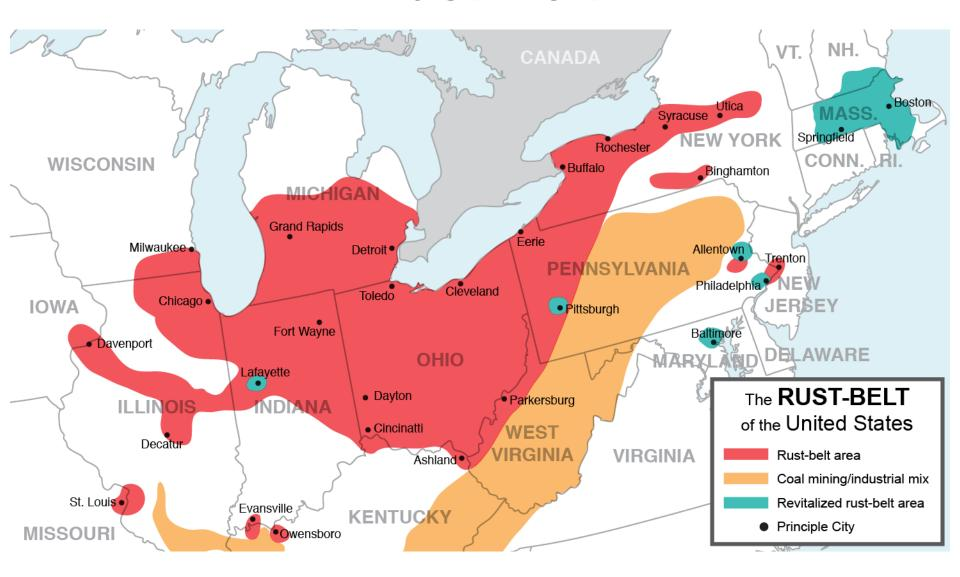


- South of great lakes
- Region of industry, mines and cars
- Last two decades recesion
- Area of trade unionist and low income
- Transformation IT, or service
- "white collars" out of this states
- https://www.youtube.com/watch?v=qyee_s
 xJpXc

Rust Belt

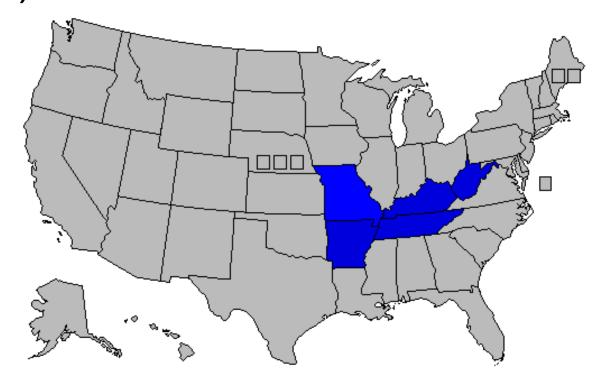


Rust Belt



In land – south (Appalachia)

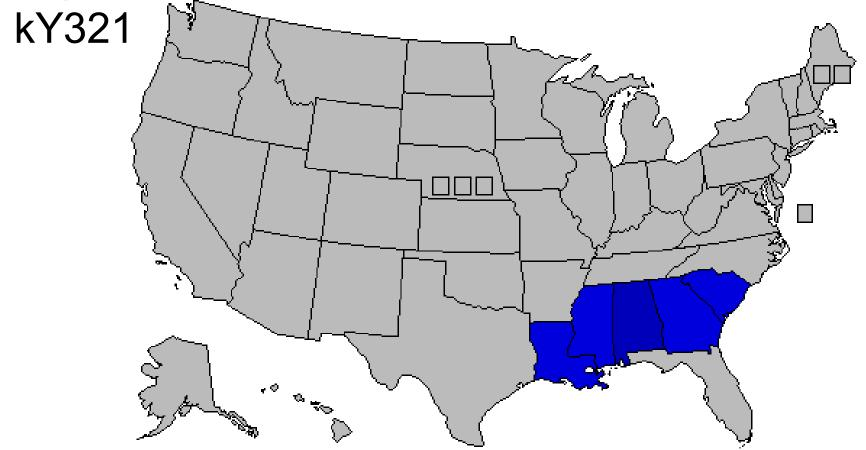
- Mainly similar like south, but ...
- Somewhere trade union activities (Hillary Clinton?).



Jih - Dixie

Clear polarisation Rep. /Democ.

https://www.youtube.com/watch?v=HQdTg



Florida

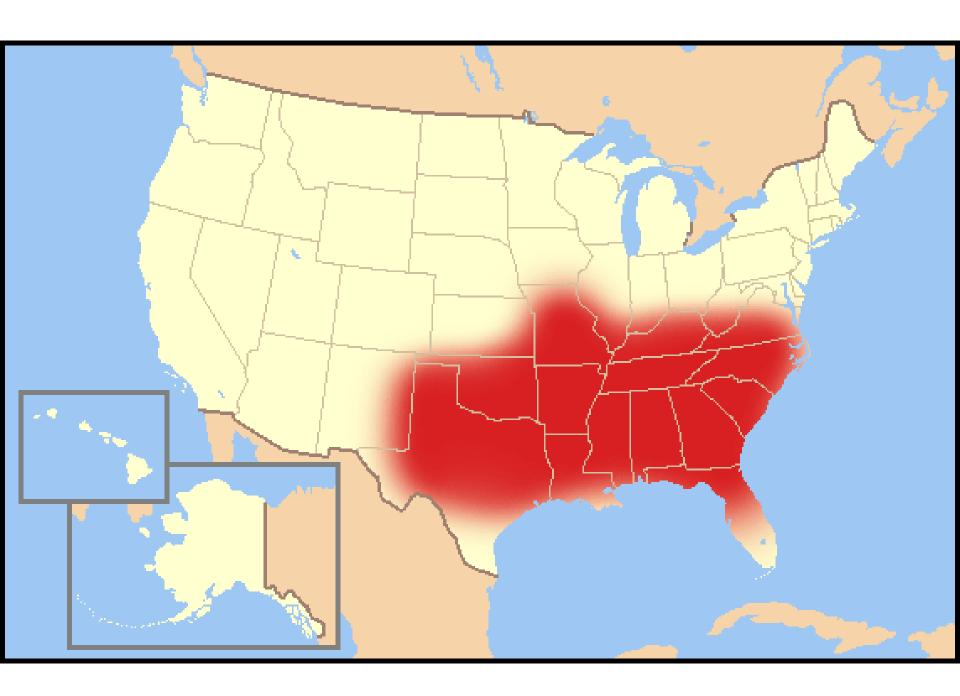
- Most competitive "laboratory"
- North near of South
- Out of coast line republic. and democ.
- South democrats?



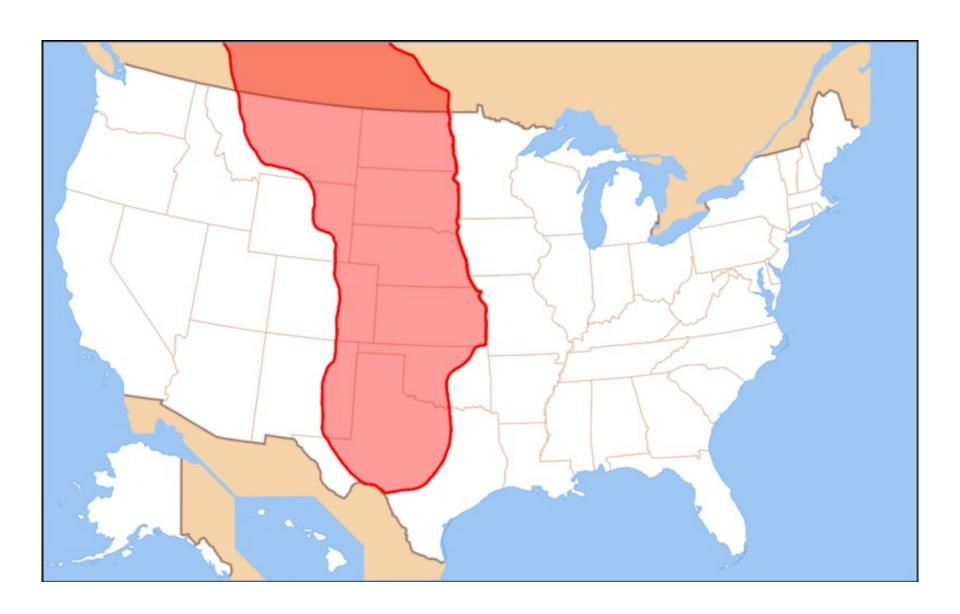


Bible Belt

- One of the most highest religion territory in USA
- Most of noncatholic churches protestans (baptist)
- Only 6 % atheist Alabama (no religion)
- Term comes from journalism in 1961, problem of ambasador in Vatican



Great Plains



Great Plains



- Home of buffalos, thiree waves of inhabitants
- Agrarian states, no larger cities or towns
- Hight number of abandoned towns
- Today windmill electric energy
- States with indigenous inhabitants



Corn Belt

- Historically agrarian, today decrese
- States of rural old middle class

 Less religious region (Nebraska – Czech emigratioi)

ation

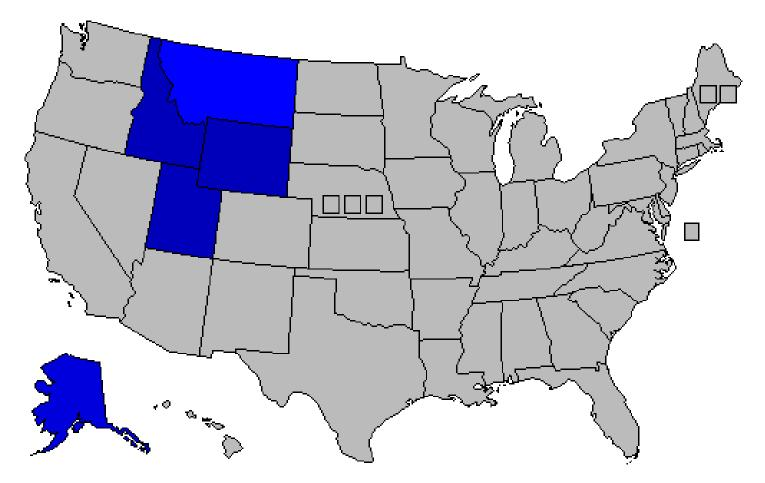
Lower "Great plains"

- Republican states
- Social conservative
- Hispanic population south of Texas



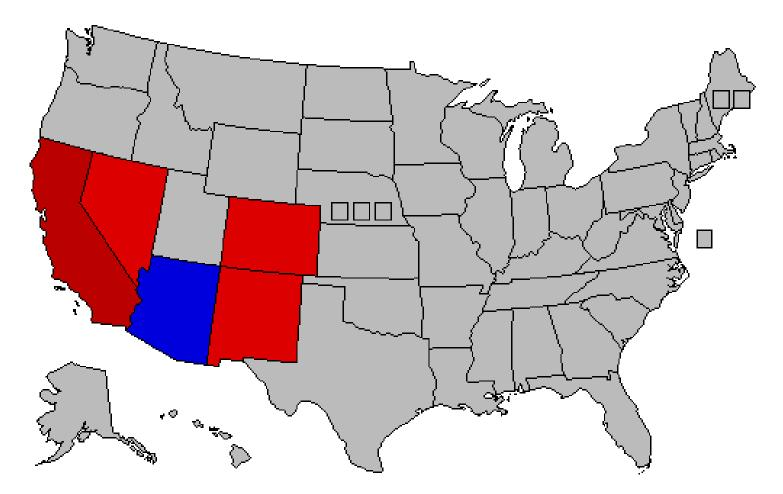
Northwest – in land

Conservative and libertarian states



Southwest

• Until 1950 republican, now more democrat



Pacific coastline

Democrat, social – liberal states



Ideology - 2016

	Clinton	Trump	Other
Liberal	84	10	6
Moderate	52	41	7
Cons.	15	81	4

Party

	Clinton	Trump	Other
Democrats	89	9	2
Republicans	7	90	3
Independents	42	48	10

Family – status

	Clinton	Trump	Ostatní
Married men	37	58	5
Married W.	49	47	4
Singl m.	46	45	9
Singl w.	62	33	5

Ethnicity

	Clinton	Trump	Other
White	37	58	5
Black	88	8	4
Hispanic	65	29	6
Asian	65	29	6
Other	56	37	7

Religion

	Clinton	Trump	Other
Protestant	37	60	3
Catholic	45	52	3
Mormon	25	61	14
Jewish	71	24	5
Other	58	33	9
Atheist	68	26	6

Age

	Clinton	Trump	Other
18 - 24	56	35	9
25 - 29	53	39	8
30 - 39	51	40	9
40 - 49	46	50	4
50 - 64	44	53	3
65 and more	45	53	2

Education

	Clinton	Trump	other
High school or less	45	51	4
Some college educ.	43	52	5
College graduate	49	45	6
Postgraduate educ.	58	37	5

Family income

	Clinton	Trump	Jiný
30.000	53	41	6
30 – 49.999	51	42	7
50 – 99.999	46	50	4
100 – 199.999	47	48	5
200 – 249.999	48	49	3
More 250	46	48	6

Number of cit. in town/city

	Clinton	Trump	Jiný
Cities	59	35	6
Suburbs	45	50	5
Rural	34	62	4

Issue most important

	Clinton	Trump
Foreign policy	60	34
Immigration	32	64
Economy	52	42
Terrorism	39	57

United states of Canada and "Jesusland"



Conclusion

- http://www.votenight.com/
- https://www.youtube.com/watch?v=ngTd5
 FK66 A
- Clear definition of each territory
- At. Of voting system
- Time shift in some states (1920 2012)
- Cross influence of lot off variables