External dimension of the EEP

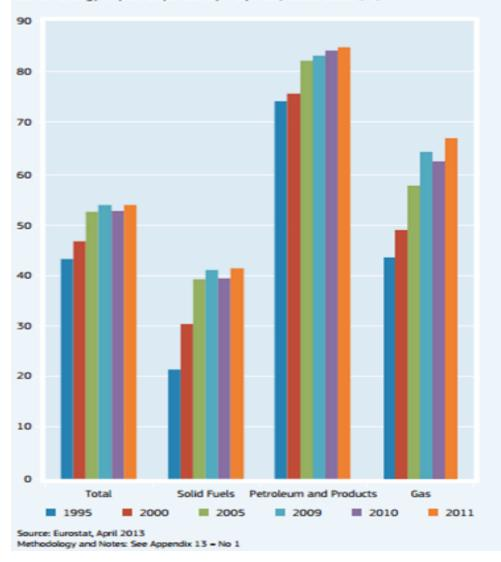
Filip Černoch cernoch@mail.muni.cz

EU-27 Energy Import Dependency

By Fuel

Import Dependency (%)	1995	2000	2005	2009	2010	2011
Total	43.2%	46.7%	52.4%	53.8%	52.6%	53.8%
Solid Fuels	21.4%	30.5%	39.2%	41.1%	39.4%	41.4%
Petroleum and Products	74.3%	75.7%	82.2%	83.2%	84.1%	84.9%
Gas	43.5%	48.9%	57.7%	64.3 %	62.4%	67.0%

EU-27 Energy Import Dependency - By Fuel, 1995-2011 (%)



Energy 'from abroad'

- To secure stable and reliable supplies of energy at affordable prices.
- To improve relationship between consuming countries, producers and tranzit countries.
- To strenghten the negotiating position of the EU by 'speaking with one voice'.
- Limited supranacionalisation energy security as an issue of high politics. Issues outside of the reach of the EU. Weak position of EC.
- Not clearly defined area only vague and rather supportive powers of the European Commission.
- Increasing importance due to the disintegration of Soviet Union, accession of new MS, Russia-Ukraine disputes....

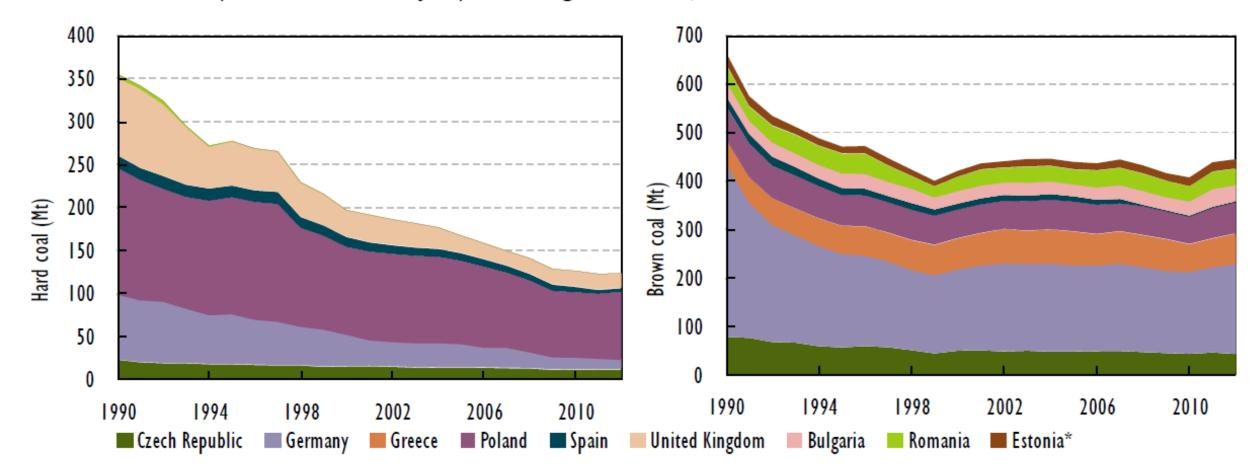
Powers and tools of the EC

- Support of diversification.
 - Diversification of fuels.
 - Diversification of suppliers.
 - Diversification of transit routes.
- Strategic reserves of oil and gas.
- Export of energy acquis communautaire via network of bilateral, multilateral and global treaties covering (to some extent) energy issues.
- IEM.

Coal security and supplies

- 17,5% of the total primary energy supply. From 2002 slowly decreasing with return to the growth from 2009.
- Main source for electricity.
- In 2013 65% of total consumption of hard coal imported from outside of the EU. Brown coal produced and consumed locally.
- Still substantial indigenous production security benefit.
- Environmental problems (CCS).
- EU focuses on environmental impacts and state aid.
- = not a security issue.

Coal production in major producing countries, 1990-2012



^{*} Data for Estonia is for oil shale.

Sources: IEA (2014a), Energy Balances of OECD Countries, OECD/IEA, Paris, IEA (2014b), Energy Statistics of Non-OECD Countries, OECD/IEA, Paris.

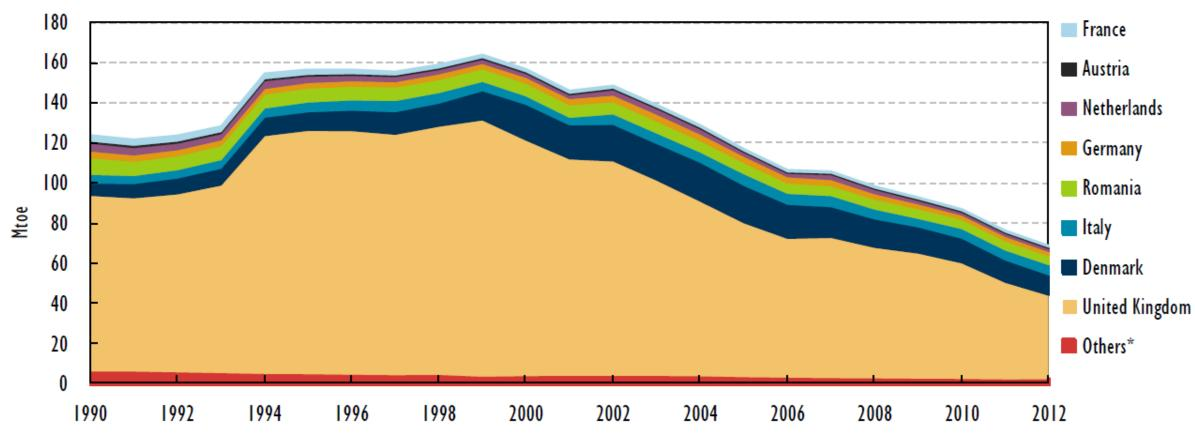
Nuclear security and supplies

- 27% of the total electricity generated in the EU. 56 NPPs (131 reactors) in 14 MS.
- Nuclear energy **not a security problem**:
 - Diversification of supplies.
 - Mining (1/2 half of the production from Canada, Australia, Niger, Kazakhstan, Russia, Namibia) and yellow cake production.
 - Enrichment (to raise the proportion of the uranium-235 isotope). Countries with Abomb technology.
 - Fabrication.
 - High energy content of fuel Temelin (2x1055MW) about 4m2/y.
- Megatons to Megawatts.

Oil security and supplies

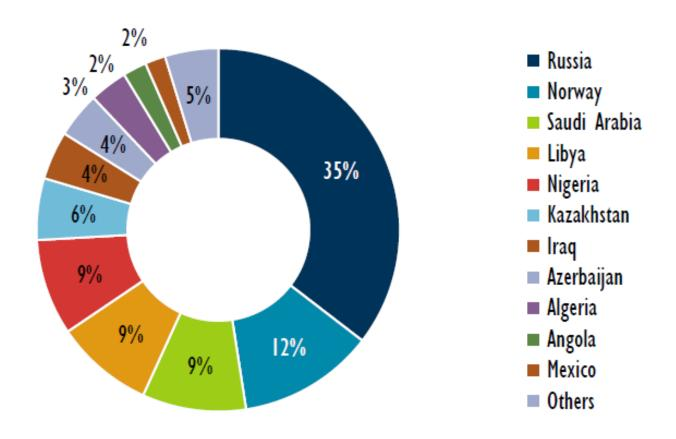
- 32% of the total primary energy supply.
- Indigenous production of crude has been falling faster the decline in consumption. (Norway?).
- = oil considered as a security (dependency on exporting countries) problem.
- Also problem of competitiveness European refineries face substantial restructuring (low margins and low utilisation rates) due to the decreasing regional demand an increased competition from Middle East, Asia, USA.
 - 15 of them closed between 2008-2014 8% decrease in processing capacity of the EU.
- Inreasing dependence on import of oil products.

Crude oil production, 1990-2012

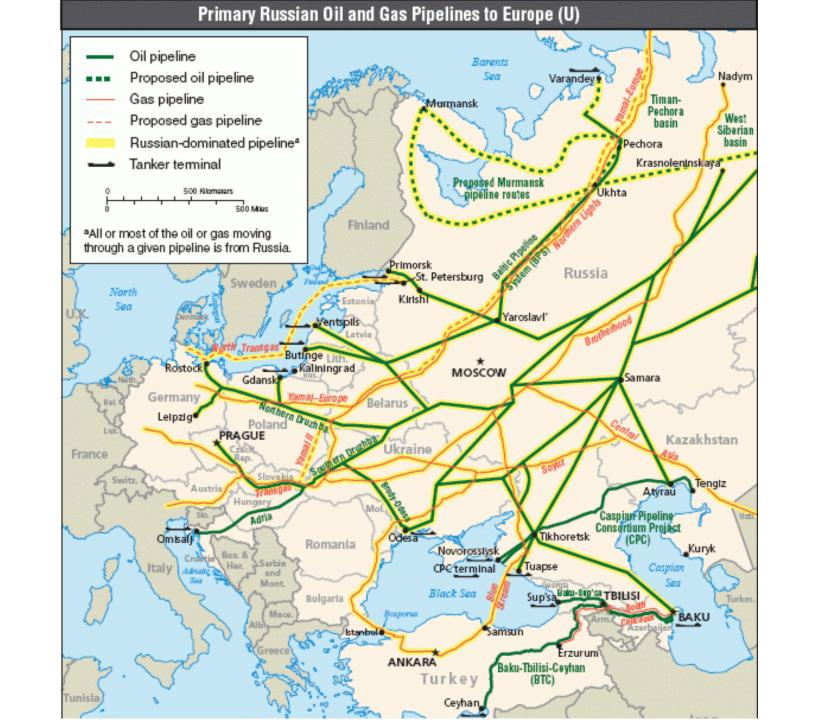


^{*} Others includes other EU member states which produced crude oil each year. In 2012, Belgium, Estonia, Finland, Ireland, Luxembourg, Portugal, Slovenia, Sweden, Cyprus**, Latvia and Malta did not produce crude oil.

Imports of crude oil to the EU by country of origin, 2012



Source: Eurostat, May 2014

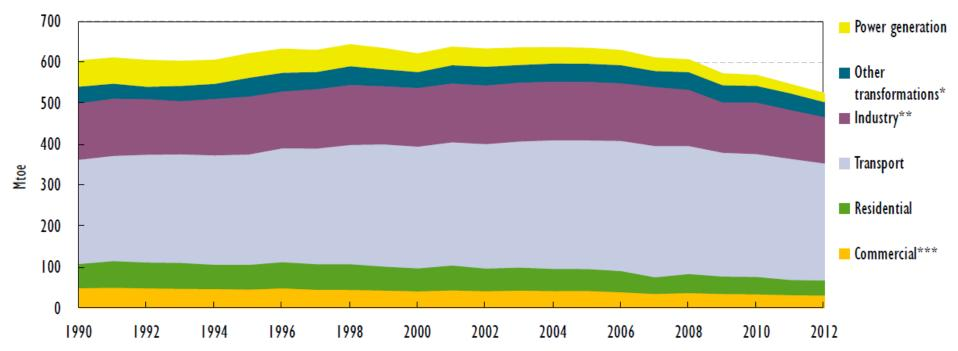


Oil security and supplies

- Difficult to replace mainly in transport and petrochemistry.
- Support of usage of RES instead of oil.
 - Biofuels Energy and climate package 10% of biofuels (RES) in transport in every MS by 2020. Later on strenghtened.
 - RES electricity in energy sector.

Oil security and supplies

EU oil consumption by sector, 1990-2012



Notes: TPES by consuming sector.

^{*} Other transformations includes refining and energy-own use.

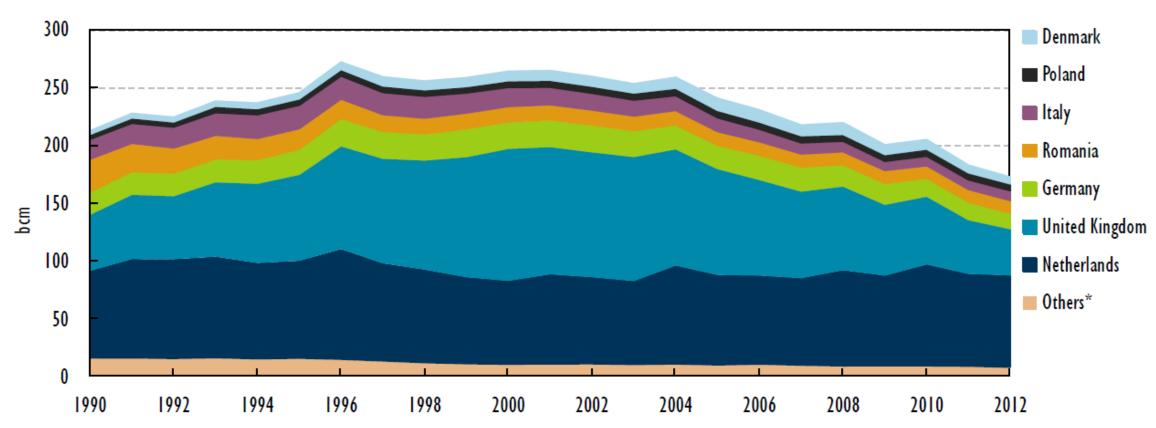
^{**} Industry includes non-energy use.

^{***} Commercial includes commercial and public services, agriculture/fishing and forestry.

Gas security and supplies

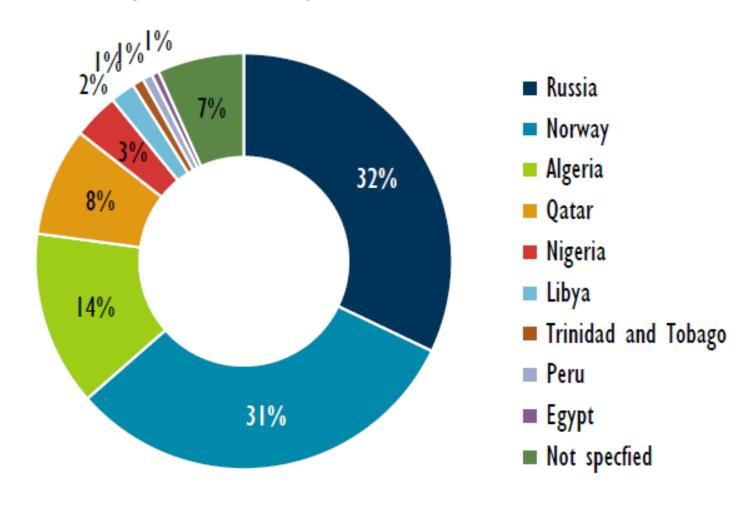
- 23,9% of the total primary energy supply.
- Peak in demand in 2010, now plateaued (slightly decreasing).
- Dependence on fixed pipelines low flexibility.
- Ensuring security of gas supply and limiting import dependency a priority = a high security concerns.
- A growing competition due to LNG, higher exposure to price differentials between Asia, North America and the EU.

Natural gas production, 1990-2012

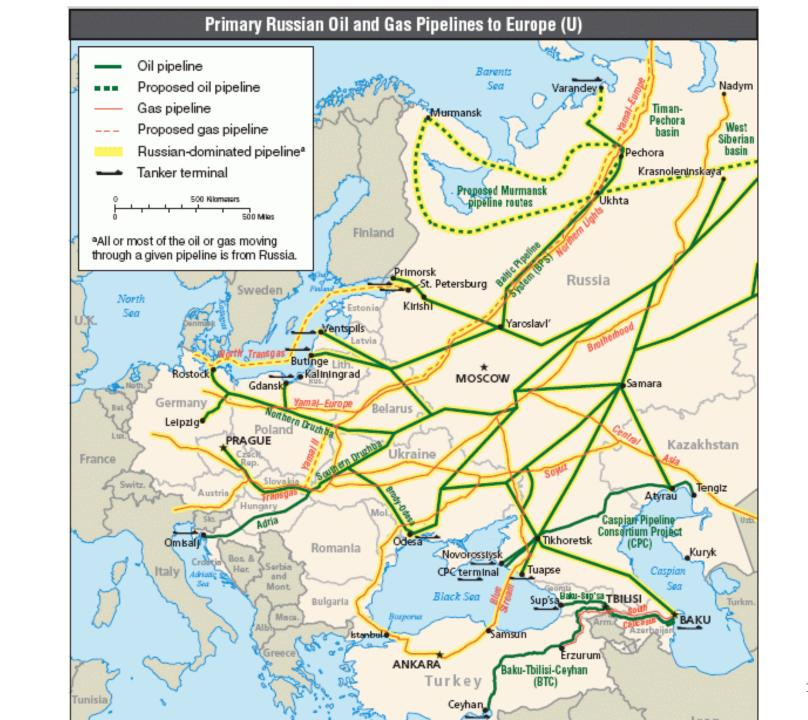


^{*} Others includes other EU member states which produced gas in each year. In 2012, Belgium, Estonia, Finland, Luxembourg, Portugal, Sweden, Cyprus**, Latvia, Lithuania and Malta did not produce gas.

Gas imports to the European Union, 2012



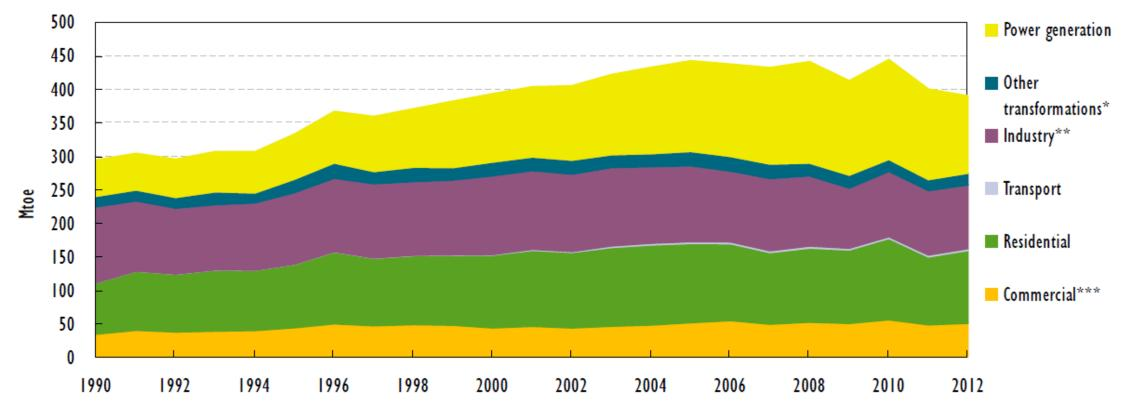
Source: Eurostat, 2014.



Gas security and supplies

- A high security concerns.
- In power generation could be replaced by RES or coal or nuclear.
- Indigenous production? (still substantial reserves in the North Sea) + unconventional sources (shale gas).

Natural gas supply by sector, 1990-2012



Notes: TPES by consuming sector.

^{*} Other transformations includes refining and energy-own use.

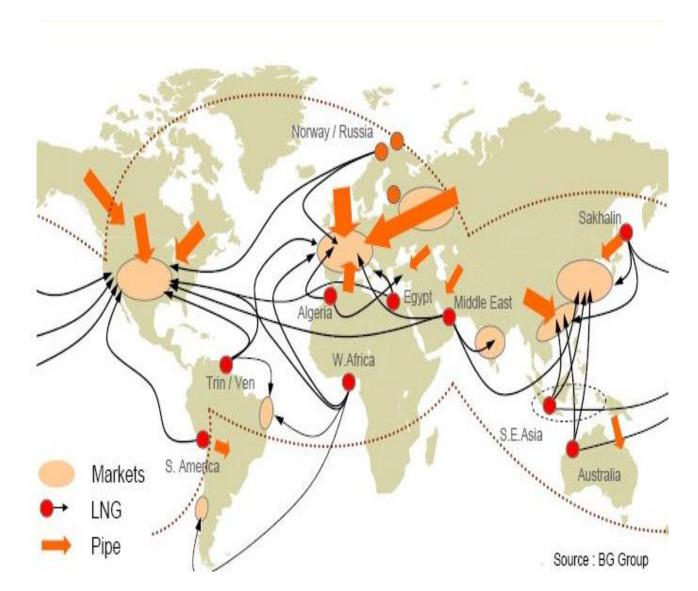
Unconventional gas

- Abundant reserves in the Netherlands, UK, Denmark, Romania, Poland, France, Germany, Bulgaria, Sweden, Spain.
- Europe (470 tcf) vs. USA (1685 tcf).
- Environmental concerns.
 - Gas itself is clean, but the exploration could be a problem.
 - Consumption of water $-280\ 000\text{hl/one}$ drill. $0,5-2\ \%$ of this water consists of drilling chemicals.
 - 2-4 ha/one drilling pad (up to 30 drills) 3-6km between pads.
 - Trafic one dril = 700-2000 trucks (one every 4 min. during construction).
 - Earthquakes (seismic activity).

Powers and tools

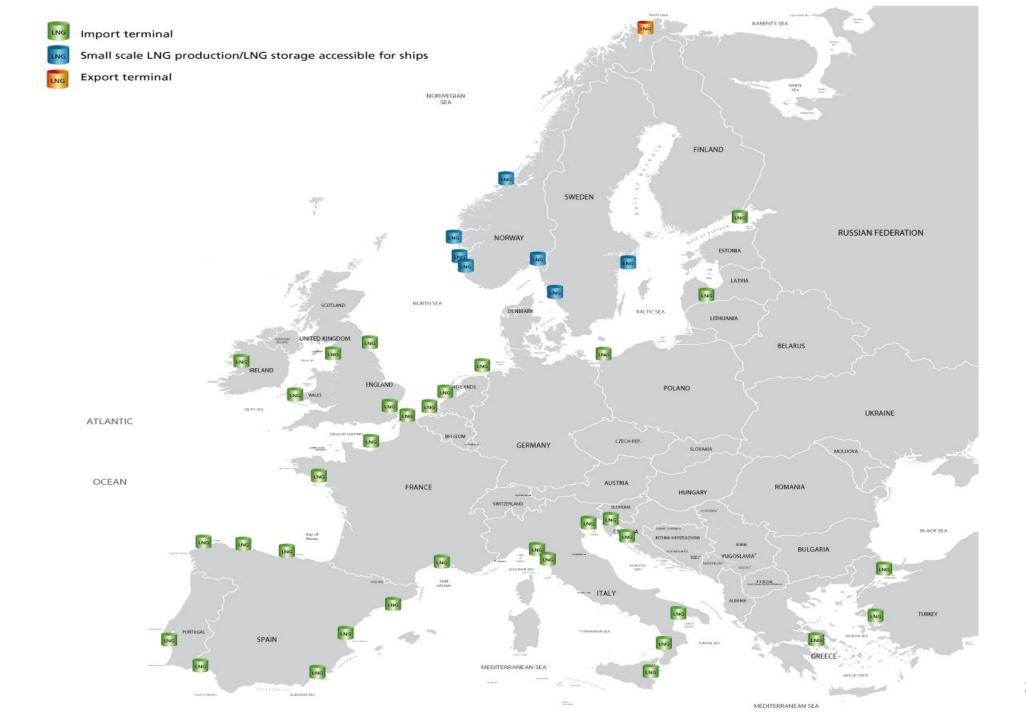
- Support of diversification.
 - Diversification of fuels.
 - Diversification of suppliers.
 - Diversification of transit routes.
- Strategic reserves of oil and gas.
- Export of energy acquis communautaire via network of bilateral, multilateral and global treaties covering (to some extent) energy.
- IEM.

Pipeline gas and LNG



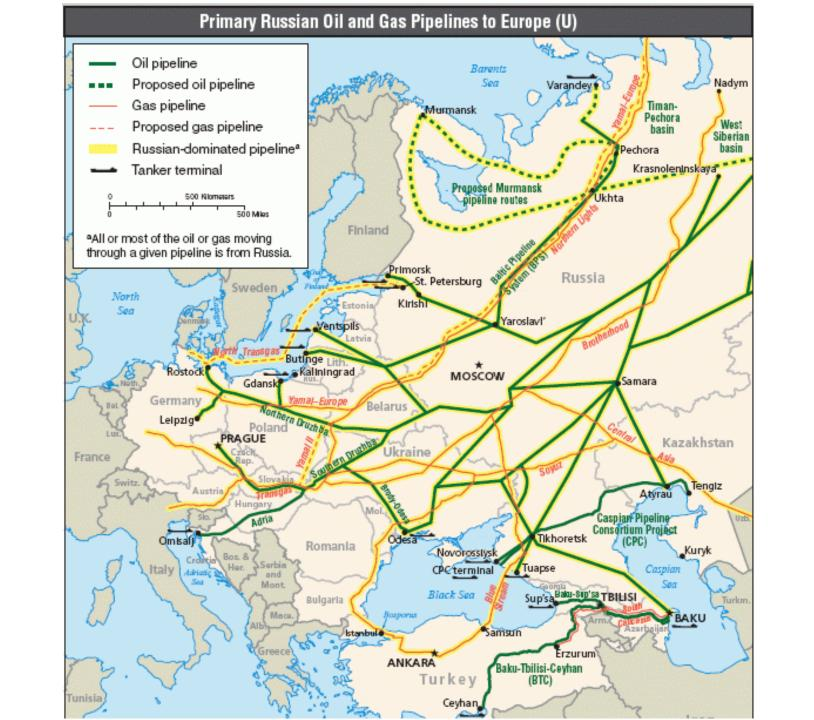
LNG

- In 2013 19 LNG terminals. Since 2008 new terminals in France, UK, the Netherlands and Italy. Three new commissioned (Lithuania, Poland NS interconnection, France). Financial support from the EU funds.
- TPA applied.



Powers and tools

- Support of diversification
 - Diversification of fuels
 - Diversification of suppliers
 - Diversification of transit routes
- Strategic reserves of oil and gas
- Export of energy acquis communautaire via network of bilateral, multilateral and global treaties covering (to some extent) energy
- IEM

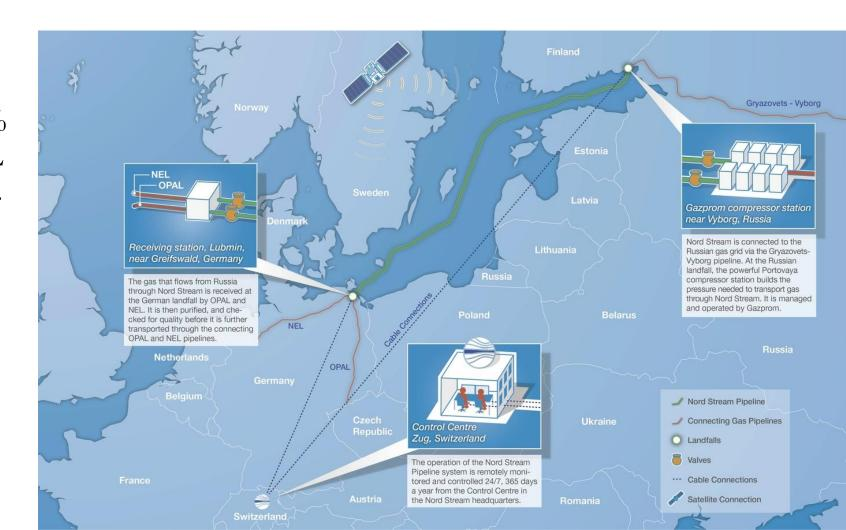


Russia-Ukraine gas crisis 2009

- 1.1.2009 Russian exports to Ukraine cut off, problems in 16 EU MS and Moldova for 2 weeks (7.-20.1.2009). Part of the Balkans in a humanitarian emergency, economic damages.
 - 15% of EU supplies via the Brotherhood pipeline.
- The missing 5bcm could be replaced by supplies in the EU gas market (storages in Germany, Austria and Italy), but there were no interconnections.
- Wake up call for the EU, investments to reverse flows, storage capacities, debate about new import pipelines.

Nord Stream

- Nord Stream (2 lines of 55 bcm/y) is not restricted by TPA but both OPAL (50 % of its 35 bcm/y) and NEL (35 % of its 20 bcm/y) are.
- Supported by the EU (just fraction of costs).



Powers and tools

- Support of diversification
 - Diversification of fuels
 - Diversification of suppliers
 - Diversification of transit routes
- Strategic reserves of oil and gas
- Export of energy acquis communautaire via network of bilateral, multilateral and global treaties covering (to some extent) energy.
- IEM.

Activities of the commission - reserves

- Strategic reserves of crude oil and petroleum products Directive 2009/119/EC MS are obliged to ensure a total level of oil stocks corresponding to the 90 days of average daily net imports or to the 61 days of average daily inland consumption, whichever of the two quantities is bigger.
- Regulation No 994/2010 concerning measures to safeguard security of gas supply.
 - Resolves the situation in case when the single largest gas infrastructure of country fails, which is the so called N-1 scenario. In such case, the regulation obliges the MS to ensure the supply for protected customers (mostly households + hospitals...).

Powers and tools

- Support of diversification.
 - Diversification of fuels.
 - Diversification of suppliers.
 - Diversification of transit routes.
- Strategic reserves of oil and gas.
- Export of energy acquis communautaire via network of bilateral, multilateral and global treaties covering (to some extent) energy.
- IEM.

Instruments of the external dimension of the EU energy policy

Instrument	Partners		
Bilateral cooperation			
Energy dialogue	Brazil (since 2007), China (since 2005), India (since 2004), Iraq (since 2010), Norway (since 2005), Russia (since 2000), The South African Republic (since 2008), Ukraine (since 2005), USA (since 2006)		
The bilateral agreements of different sorts treating the economic cooperation in total, including the power industry – for example Partnership and Cooperation Action (PCA), Free Trade Agreement (FTA), Stabilization and Association Agreements.	EU economic partners across the world PCA agreements were signed by the majority of CIS countries and represented the foundational element of the Deep and Comprehensive Free Trade Area Agreements, that is, of the instrument set by the Eastern Partnership		
The memorandums of understanding associated with cooperation in the field of power industry (MoU)	EU partners in the field of power industry, including Ukraine and the states from the Caspian Region The memorandums represented the first level of the intensified energy relations		

Instruments of the external dimension of the EU energy policy

Multilateral cooperation				
	EU closest neighbors			
Energy Community	Currently, the membership consists of the Balkan states, Ukraine and Moldavia			
	The observing status is held by Turkey, Norway a Georgia			
European Neighborhood and Partnership Instrument (ENPI)	17 neighboring states			
Energy Charter Treaty	Oil producers assembled under the OPEC			
Cooperation with the Gulf Cooperation Council				
Baku Initiative	EU Assistance Program for Turkey and CIS members states (Russia is the			
(INOGATE, Traceca)	observer)			
Black Sea Regional Energy Centre (BSREC)	11 states from the Black Sea Region			
Caspian Development Corporation (CDC)	Companies from the Caspian Region			
Union for the Mediterranean Revealence Drogoes	16 states located along the Mediterranean coastline in the North Africa, Middle			
Union for the Mediterranean, Barcelona Process	East and Balkan			

Instruments of the external dimension of the EU energy policy

Global cooperation		
Energy Charter Treaty	Signed by 51 countries worldwide In reality, a vast number of countries active in the energy market remained out of this structure (for example, Norway, Australia did not ratify the document, Russia withdrew in 2009)	
Kyoto Protocol	Signed and ratified in total by 191 countries worldwide, excluding the USA	
International Energy Forum (IEF)	Includes the states which represent approximately 90% of the world oil and gas demand and offer Members are the IEA and OPEC states, China, Russia	
G8 and G20	8 and 20 richest countries in the world	

Export of legal framework

- Energy Charter
 - EU, CIS countries (without RF), central Asian states, Azerbaian, Georgie, Turkey.
 - International agreement creating framework for cross-border cooperation in the energy. Covers trade, transit, investments (Khodorkovsky's Yukos tax evasions), energy efficiency. Legally binding with dispute resolution mechanisms.
 - 1991 Energy Charter declaration.
 - 1994 legally binding Energy Charter Treaty (plus Environmental protocol). Building strongly on GATT and WTO rules. 51 parties.

Export of legal framework

- Energy Community (2006)
 - EU, Albania, BIH, FYROM, Montenegro, Serbia, Kosovo. Moldova, Ukraine, Turkey and Norway as observers.
 - Extending the (energy) acquis of the EU to countries of SEE. Common regulatory framework in energy (security of supply, energy efficiency, RES, third liberalisation package), environment and competition.
 - Problems with opening of members to competition, with subsidies, unstable investment climate, insufficient measures to protect environments, state regulation of prices...

Powers and tools

- Support of diversification
 - Diversification of fuels
 - Diversification of suppliers
 - Diversification of transit routes
- Strategic reserves of oil and gas
- Export of energy acquis communautaire
- Network of bilateral, multilateral and global treaties covering (to some extent) energy
- IEM

External dimension and internal market

- EC vs. Gazprom.
- September 2011 EU antitrust officials made unannounced inspections of the energy companies in 10 CEE MS.
- September 2012 EC opened formal proceedings against Gazprom for allegedly violating EU competition rules (abusing its dominant position in CEE's gas supply markets).
- Three potentially anticompetitive practices:
 - Market partitioning (destination clauses).
 - Barriers to supply diversification (breaching of TPA principle).
 - Unfair pricing (long-term take-or-pay contracts, oil indexation).

Summary

- In external energy policy the role of the EU is feeble.
 - Some competences provided by Lisbon treaty.
 - No tradition of MS to cooperate when speaking with outside suppliers. Only soft powers of EU here.
 - Responsibility still on MS (their companies).
 - Very turbulent area with some demand for "speaking with one voice" (D. Tusk Energy union).

Sources

• IEA (2014): Energy Policies of IEA Countries – The European Union.