Energy efficiency

Lukáš Lehotský Masaryk University, Brno



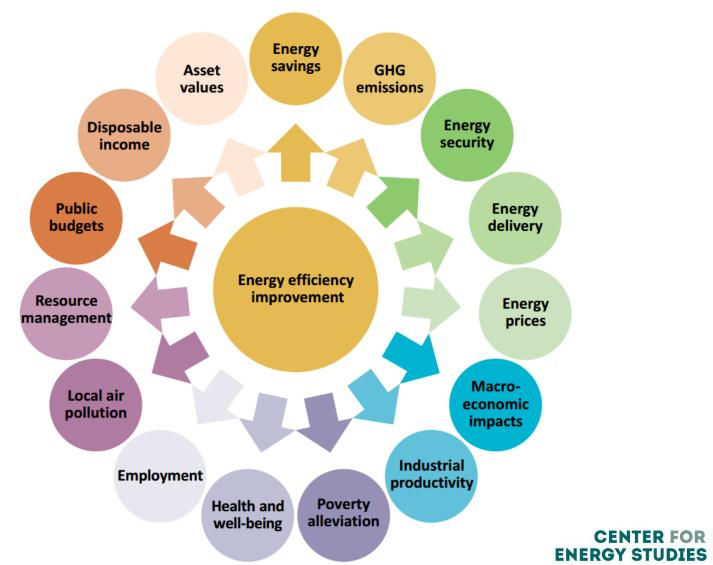
Conceptual notes



What is energy efficiency?

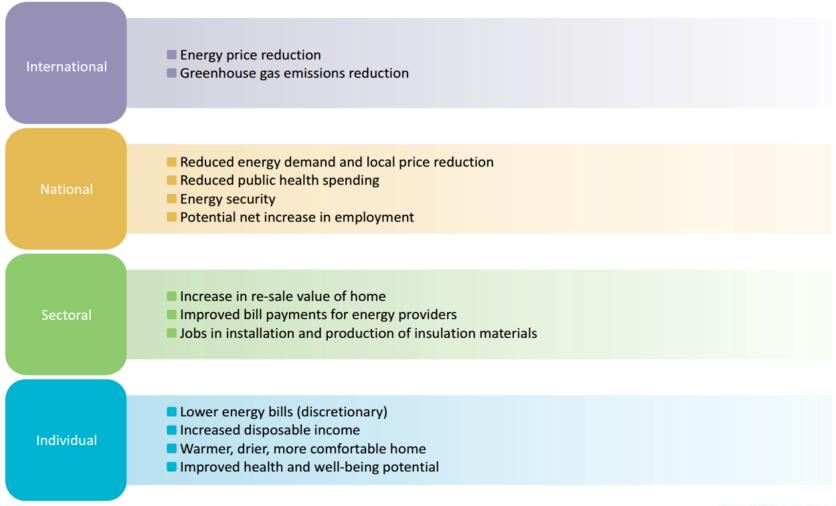


Why energy efficiency?

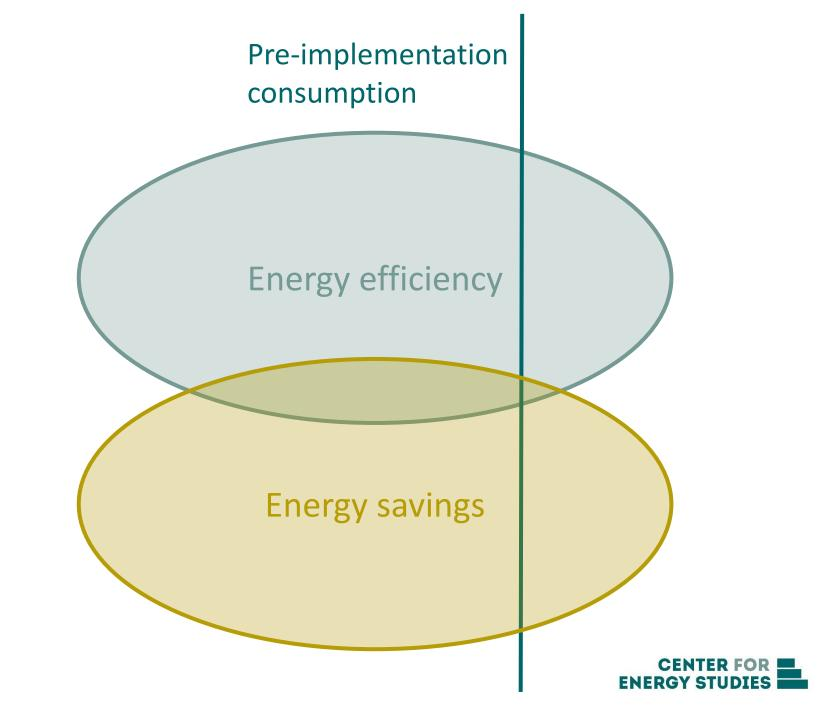


CENTER FOR !

EE has impacts on multiple levels







Rebound effect/Jevons paradox

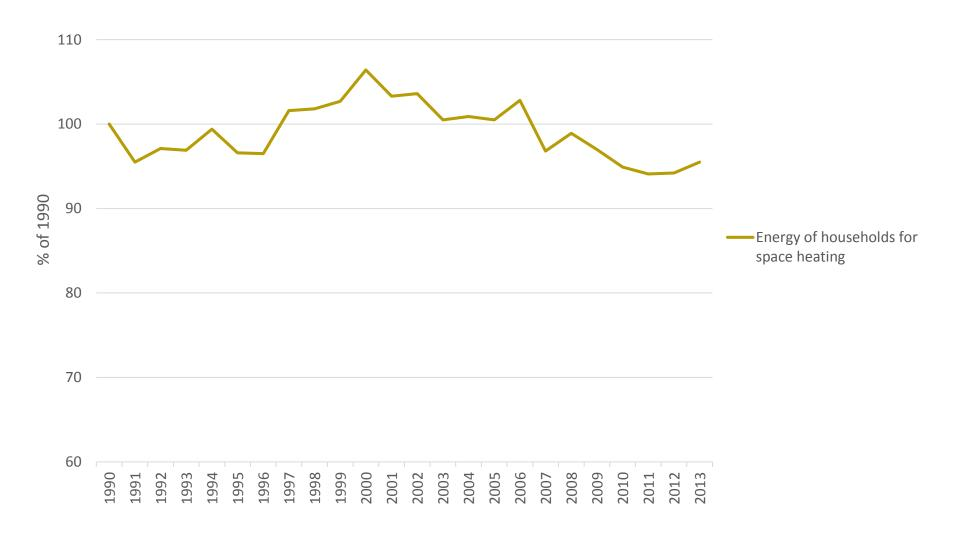


EE/ES vs. Environmental policies

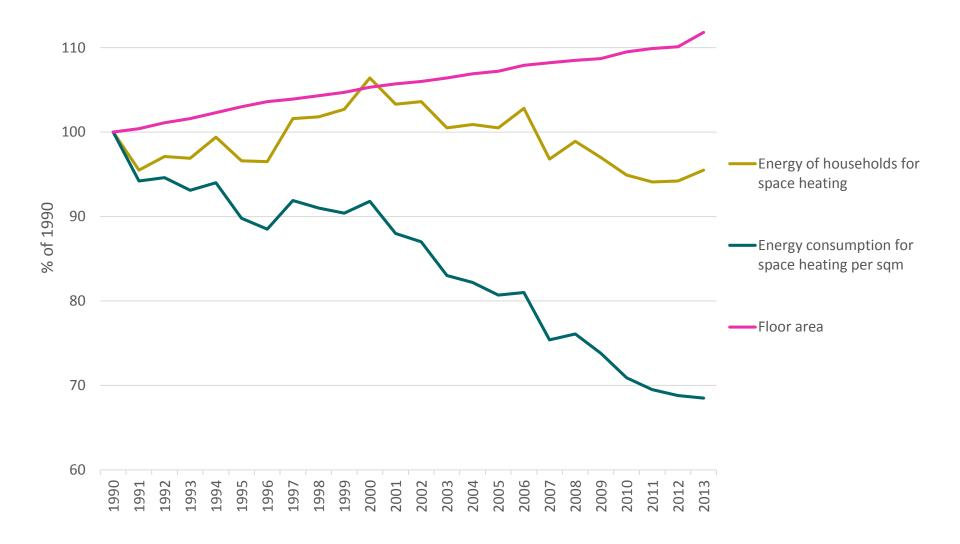


How to assess impact of EE/ES policies?







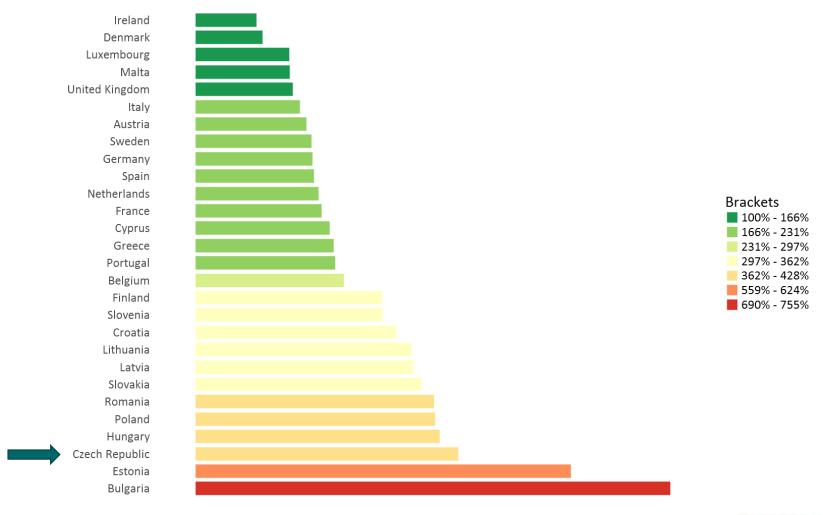




Energy intensity

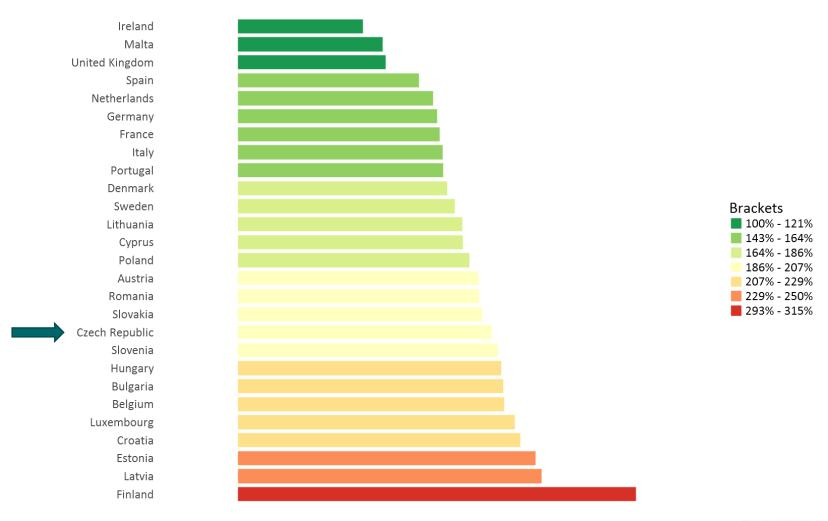


Energy intensity 2015

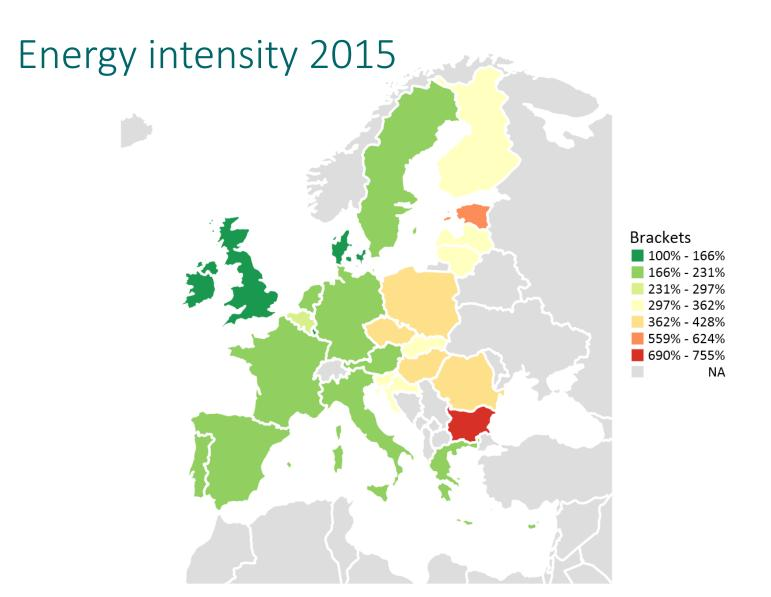




Final energy intensity 2015 - adjusted

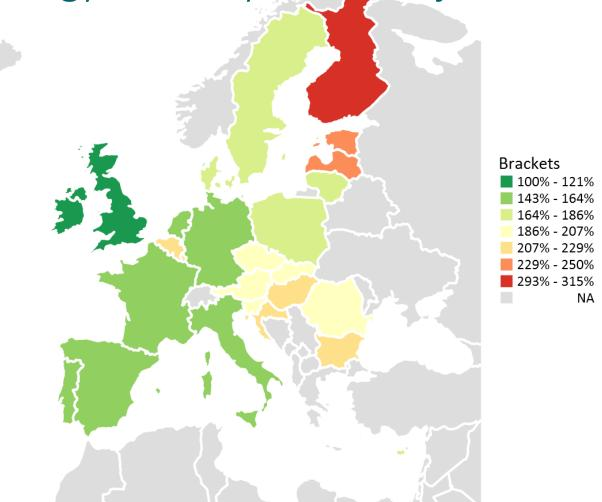




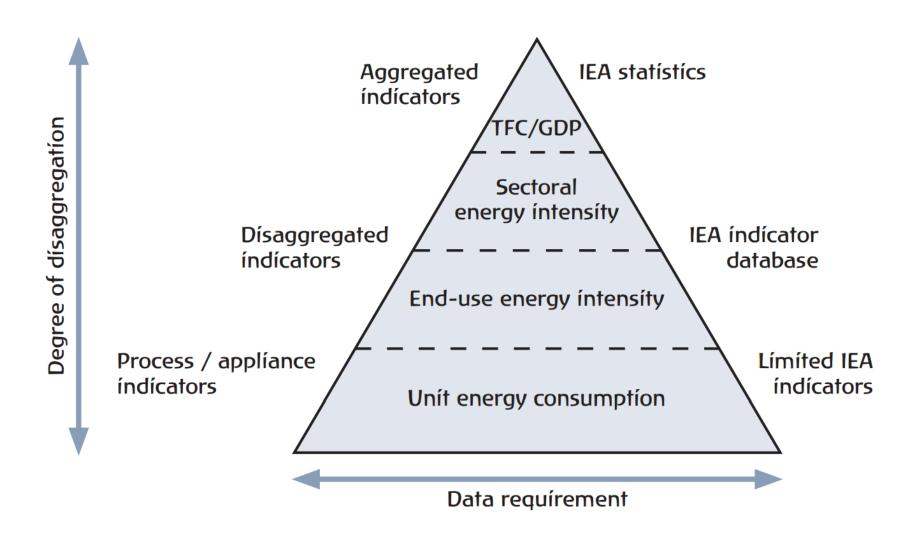




Final energy intensity 2015 - adjusted









Policy measures



What are technical/investment measures – what can be done?



Taxation



Regulations and rules



PRŮKAZ ENERGETICKÉ NÁROČNOSTI BUDOVY vydaný podle zákona č. 406/2000 Sb., o hospodaření energiL a vytdětky č. xxx/2012 Sb., u energetické náručnosti budov Ulice, číslo: PSČ, místo: Typ budovy: Plocha obálky budovy: Objemový faktor tvaru A/V: Celková energeticky vztažná plocha: m²

Opatření pro Stanovena V Vnější stěny: ☑ Okna a dveře: ☑ Střechu: Podlahu: \checkmark Vytápění: Chlazeni/klimatizaci: V Větrání: Přípravu teplé vody: $\overline{\mathbf{v}}$ Osvětlení: Jiné:

Zpracovatel:

Kontakt:

DOPORUČENÁ OPATŘENÍ



Celková dodaná energie (Energie na vstupu do budovy)			Neobnovitelná primární energie (Vliv provozu budovy na životní prostředí)						
Měrné hodnoty kWh(m² rok)									
Mimofadně A	Do	p. A		Dop.					
felmi ispornà B	< xx	х В		XXX					
Jeponia C		С		***					
treat experies D		D		- xxx					
inhospodamia E		E		-xxx					
lefmi lehospodárná F	xxx _	F		-xxx					
fimořádně ehospodárná G		G							
odnoty pro celou budovu	XX,	х		xx,x					

	Obálka bidovy	Vytápění	Chlazeni	Witrání	Oprava vitikosti	Teplá voda	Osvětlení	
	U _{em} Wijm ² K)	Diličí dodané energie Mémé hodnoty kWhijm ^e rok)						
		1	0	0	@	0	8	
A	Dop.	•	•	Dop.	0	Dop.	~	
В		\equiv	Dop.		13	XX	XX Dop.	
6	-		XX					
D		Dop.		XX				
13		■ XX			Dop.			
E					XX			
G								
	o celou budovu Nhirok	xx,x	xx,x	xx.x	xx,x	xx.x	XX,X	



Osvědčení č.:

Podpis:

Vyhotoveno dne:

Financial instruments: Green investment schemes

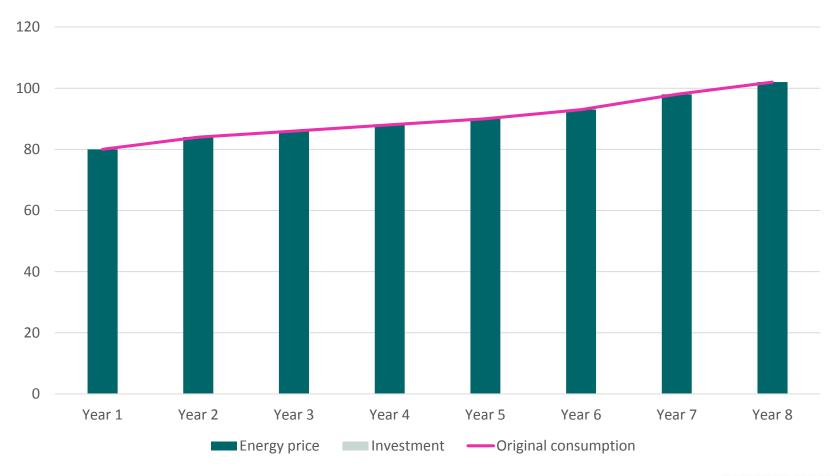


Energy obligation schemes: White certificates

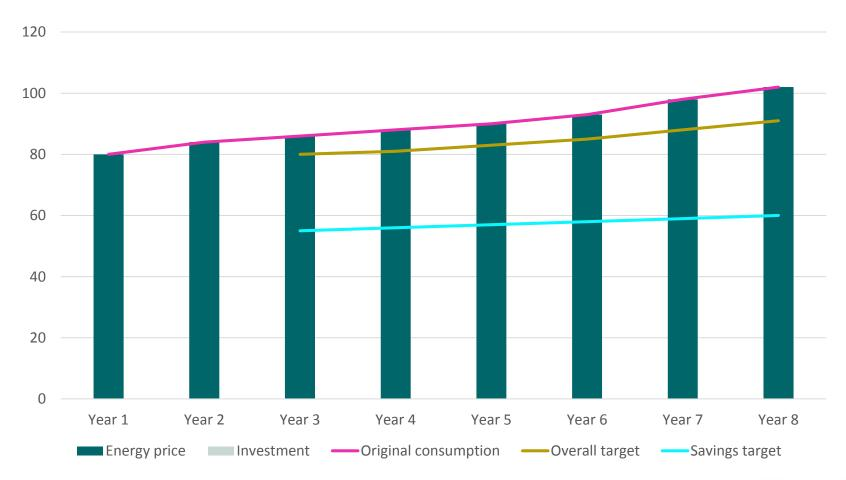


Energy services: Energy Performance Contracting

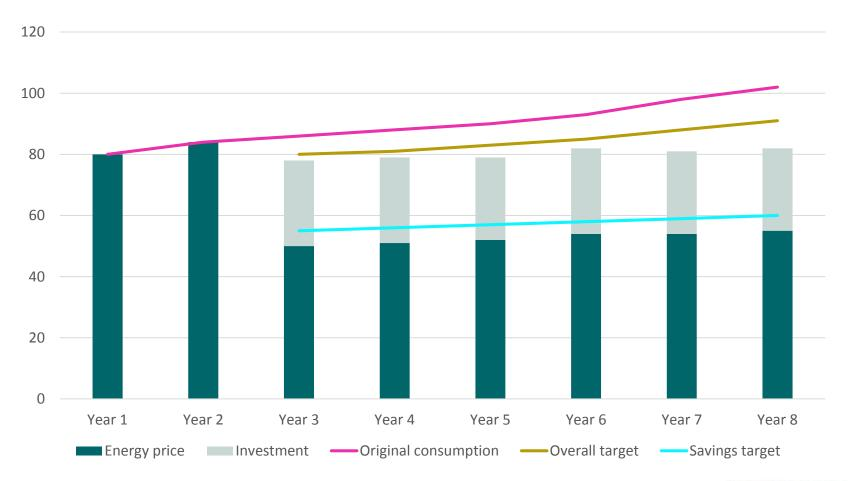




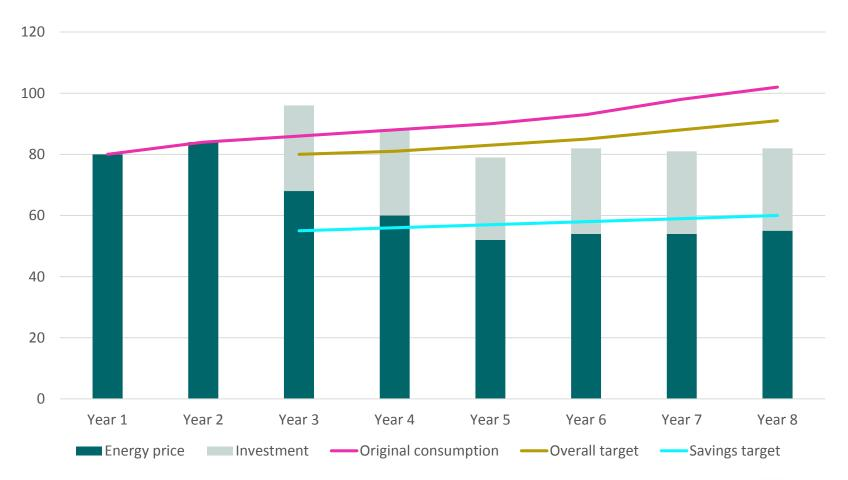














Voluntary agreements and other soft measures



Should efficiency/savings be market based?



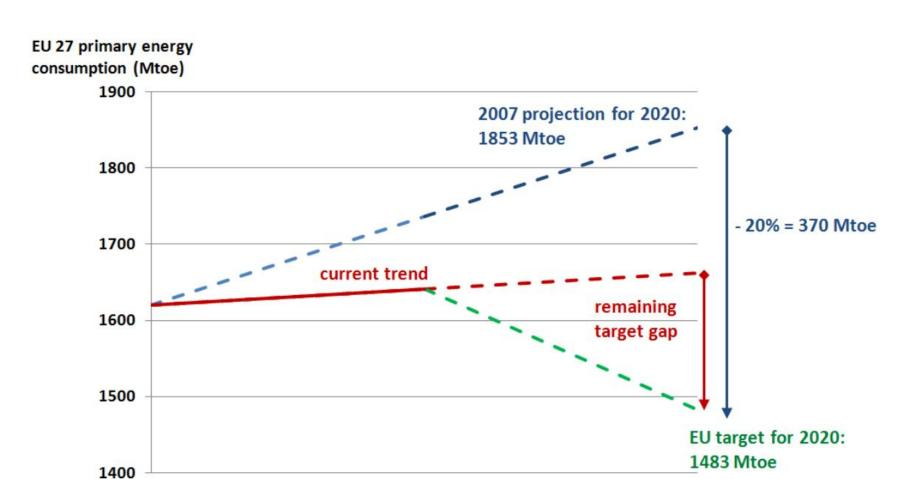
Efficiency policies – EU framework



Europe 2020



2020 efficiency target explained





2020

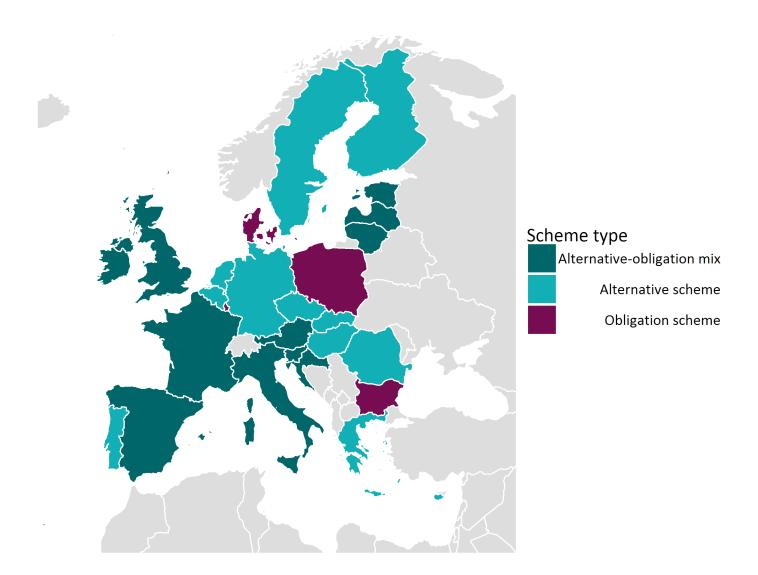
2007

2012/27/EU Energy efficiency directive



- Under review
- Focus on (public) buildings
- Efficiency obligation vs. alternative measures







- 2009/125/EC (Ecodesign)
- 2010/30/EU (Energy labelling)
- 2010/31/EU (Energy performacnee of buildings II) – under review



Energy efficiency policies in Czech Republic



Reasons for choice of alternative scheme

Avoid increases in end-user prices

Incorporate existing programmes

Maintain governmental oversight

Utilize EU financing while available

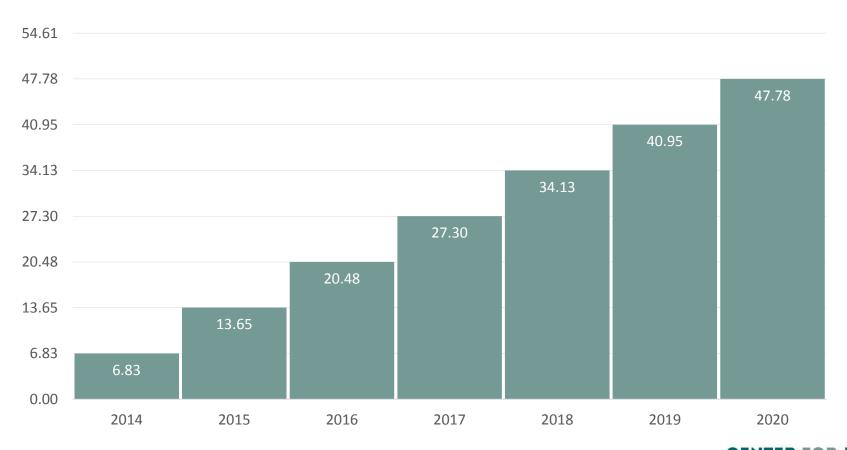
Avoid risks of implementation of unknown scheme



National EE action plan 2016

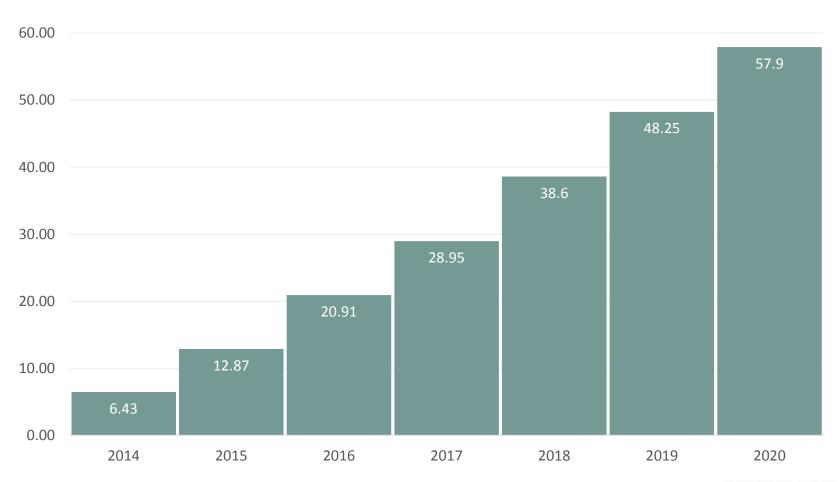


Czech target in savings 2014





Czech target in savings 2016





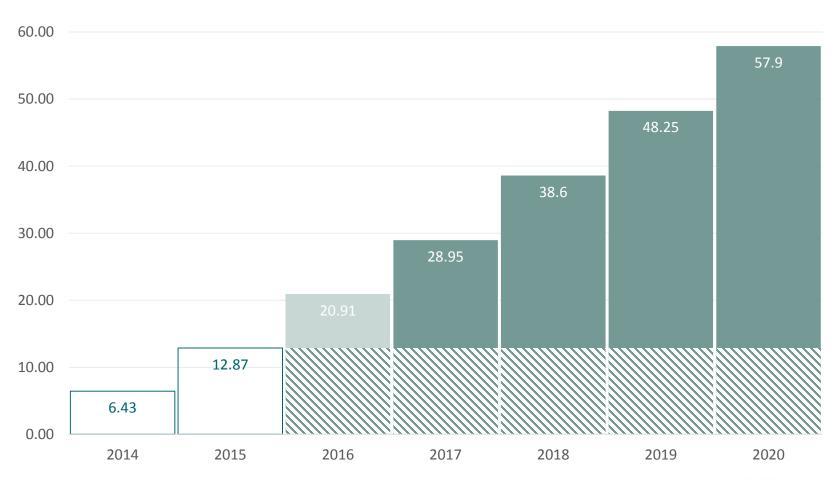
Measures and resources



Risks of the state-managed efficiency measures



Czech target in savings 2016/2017





Expected savings by 2020

Program	Predicted (PJ)	Actual (PJ)
Enterprises and innovations Operational Program (EU)	20,0	9,6
Operational Program Environment (EU)	5,0	5,0
Integrated Regional Operational Program (EU)	3,5	3,5
New Green Savings (GIS)	14,4	10,3
"Prague – Pole of Growth" Operational Program (EU)	0,01	0,01
EFEKT (National)	0,14	0,4
Total	43,05	28.81



Source: Sochor 2017

Thank you for your attention!

