# Coal: local pollution and externalities

Filip Černoch cernoch@mail.muni.cz



## Coal usage in history

- The first known depleted coal mine Fu Shun in China in 1000 BC. 300 BC Theophrastus described combustion of coal in Greece. Romans used coal in 400 BC to produce glass.
- Coal substituted wood (charcoal) in glass and metal production first energy revolution.
- Deforestation of London surroundings in 1200, by 1500 production moved to Ireland, Scotland, Wales.
- Coal depletition at Newcastle upon Tyne spreading the mining activities across the country.
- 1352 coal first internationally traded commodity (Newcastle → France).
- Start of industrial revolution, steam engine, production of steel, coke.
- Coal workers emancipation.
- In navy shift from sails to steam.
- In 1910 coal represented 60% of world energy mix, declining between world wars.



## CO<sub>2</sub> emissions by fuel (pouds of CO<sub>2</sub>/MBtu)

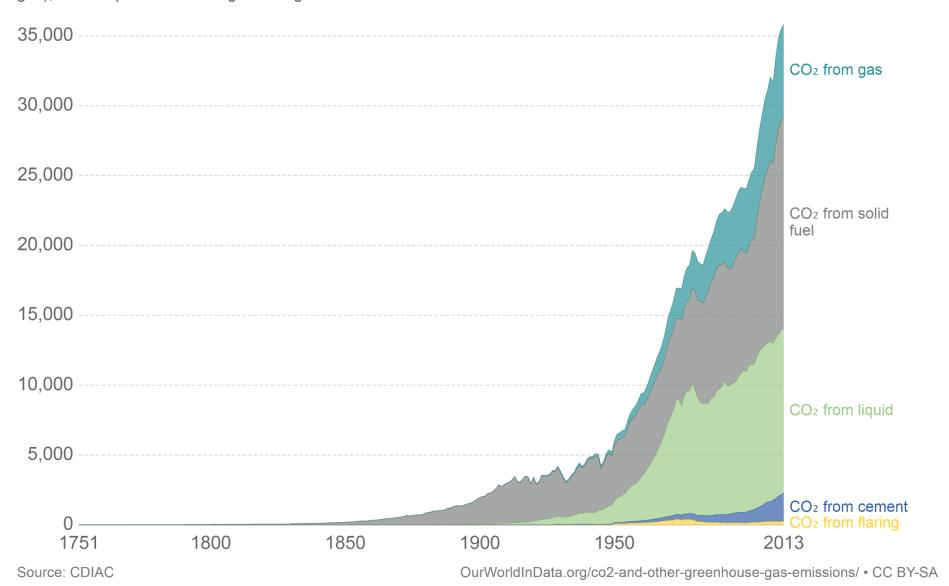
Coal (anthracite)	228.6
Coal (bituminous)	205.7
Coal (lignite)	215.4
Coal (subbituminous)	214.3
Diesel fuel and heating oil	161.3
Gasoline (without ethanol)	157.2
Propane	139.0
Natural gas	117.0

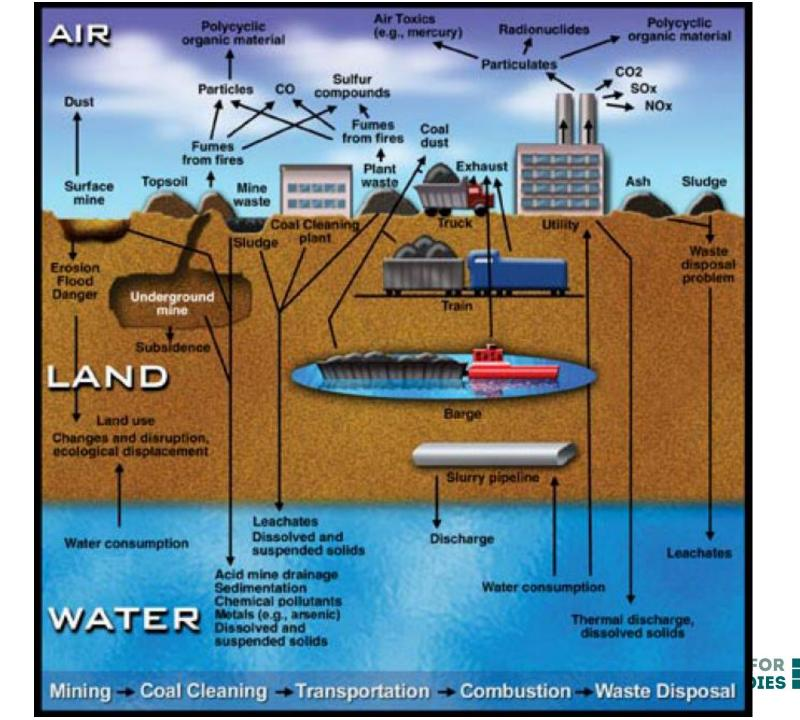


#### CO<sub>2</sub> emissions by source, World



Annual carbon dioxide (CO<sub>2</sub>) emissions in million tonnes from solid fuel (e.g. coal); liquid (e.g. oil); gas (e.g. natural gas); cement production and gas flaring





## Environmental impacts

- Mining (opecast/surface mines and underground mines) land use, water and air pollution, dust. Impact on biotops and landscape. Noise. Aestethical damages.
- Preparation for further processing removal of impurities acids, heavy metals, chemicals are released.
- Transport dust from coal, transport-related pollution.
- Workers exposition to the dust and chemicals, mining risks.
- Coal combustion GHG, primary pollutants, smog, acid rains.
- Solid waste ash.





# Air nollytants and thair affacts

Air poliutants and their effects			
lame	Source	Effects (esp. on human)	
articulate natter PM)	Combustion, industrial processes, wind erosion, atmospheric reactions of gases, transport	Respiratory: asthma development (suspected), asthma exacerbation, chronic obstructive pulmonary disease, stunted lung development (PM2.5), lung cancer; Cardiovascular: cardiac arrhythmias, acute myocardial infarction, congestive heart failure (PM2.5). Nervous system: ischemic stroke.	

chlorofluorocarbons...).

complex tasks.

Carcinogenic, ozone formation

block oxygen delivery to tissues.

Organic chemicals in varied forms (eg. benzene,

Poisonous because of ability to bind to hemoglobin and

dexterity, poor learning ability, difficulty in performing

Visual impairment, reduced work capacity, reduced manual

Incomplete combustion

evaporation of solvents

and gasoline, emission

Incomplete combustion

of fossil fuels,

from plants

of fuels

Volatile

organic

(VOC)

Carbon

(CO)

monoxide

compounds

## Air pollutants and their effects

chlorine

fuels (coal)

Other

elements

Name	Source	Effects (esp. on human)
Nitrogen oxides NOx)	Combustio n of fuels	Asthma development (suspected), asthma exacerbation, chronic obstructive pulmonary disease, stunted lung development; cardiac arrhythmias, ischemic stroke.  Reacts with VOCs in sunlight to form ground- level ozone Increases an amount of nitrogen in soil and country – change of diversity. In aquasystems causes eutrophication. Increases acidity of soil and water.
Sulfur oxides SOx)	Combustio n of sulfur- containing	Can affect respiratory system and lung functions, aggravation of asthma and chronic bronchitis, make people more prone to infections of the respiratory tract; irritation of eyes; cardiac

disease aggravated; ischemic stroke risk. Contributes acid rain.

Nickel, mercury, arsen, chromium, cadmium, lead, florine,

Emissions	Amount of pollutants (in tons per 1TWh – 1000MW plant for 1000hrs)
SO2	2600
NOx	2800

Representative 1000MW coal power plant = 6 million tons of CO2 per year = equivalent of 2 million cars. Plus 2 670 000 tons of ash.

In CR production of around 40 TWh of electricity from coal, installed capacity around 11 700 MW. (2014).



## Secondary pollution

#### London smog

- Smoke and fog, typically in winter (combination with inversion). SO2 + PM (soot) + vater wapour = transport of gaseous matters of smog to the lungs.
- http://www.youtube.com/watch?v=bSlwGIapFJI

#### Photochemical smog

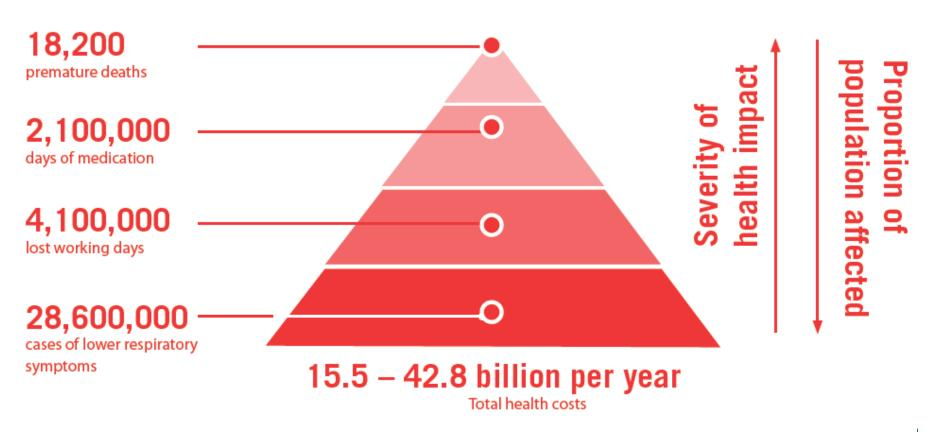
- Primary pollutants (NOx + Volatile Organic Compounds created during fossil fuel combustion) interacts under the influence of sunlight = ozon O<sub>3</sub> plus other pollutants.
- Ozone bronchial constriction, coughing, wheezing, respiratory irritation, eye irritation, decreased crop yields, retars plant growth, damages plastics...

#### Accid rains

• Acidic rains caused by emissions of sulfur dioxide and nitrogen oxide = with water produce acids.



## Health impacts of coal combustion

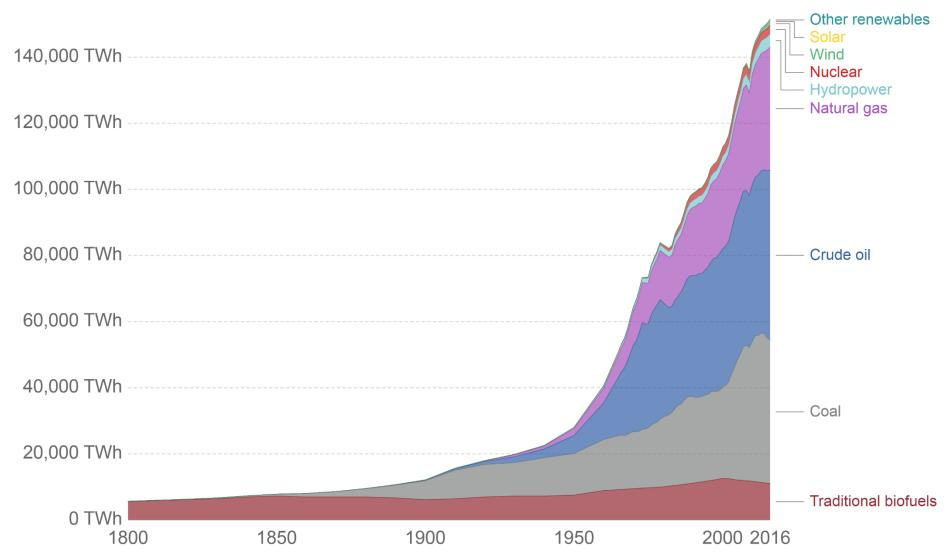


Annual health impacts caused by coal power plants in the EU (27 countries)

#### Global Primary Energy Consumption, World



Global primary energy consumption, measured in terawatt-hours (TWh) per year. Here 'other renewables' are renewable technologies not including solar, wind, hydropower and traditional biofuels.



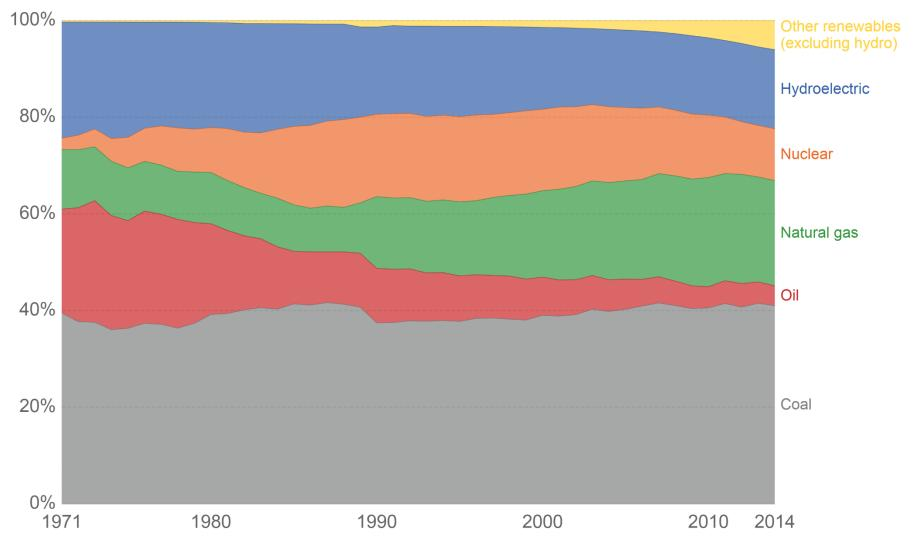
Source: Vaclav Smil (2017) and BP Statistical Review of World Energy

CC BY-SA

#### Electricity share by fuel source, World



Electricity production (measured as the percentage of total electricity production) by source (coal, oil, gas, nuclear, hydroelectric power and other renewables). Other renewables in this definition includes biomass, wind, solar, geothermal, and marine power.



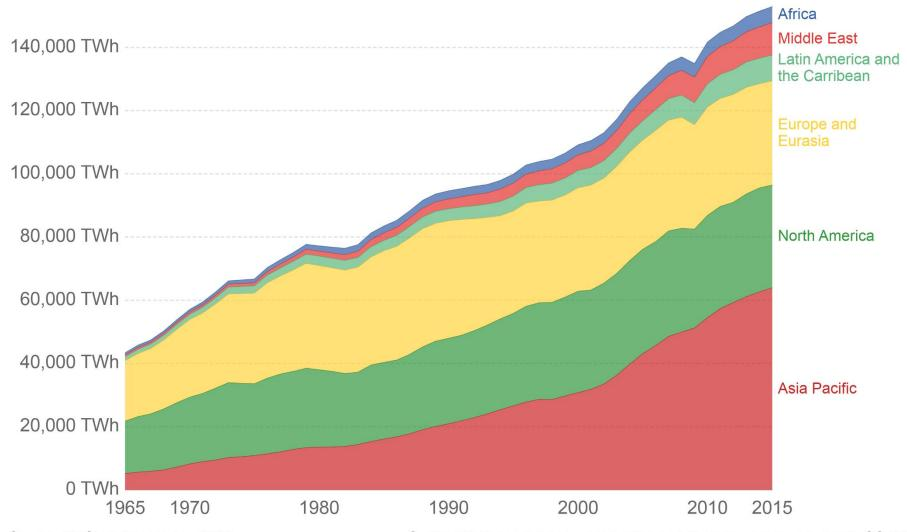
Source: International Energy Agency (IEA) via The World Bank

OurWorldInData.org • CC BY-SA

#### Primary energy consumption by region



Global energy consumption by region, measured in terawatt-hours (TWh). Note that this data includes only commercially-traded fuels (coal, oil, gas), nuclear and modern renewables used in electricity production. As such, it does not include traditional biomass sources.



Source: BP Statistical Review 2016

OurWorldInData.org/energy-production-and-changing-energy-sources/ • CC BY-SA

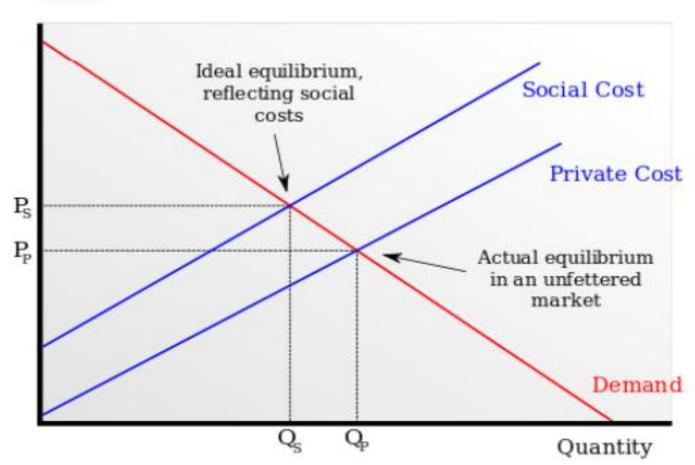
#### Externalities

- Who is paying for these damages to ecosystems and human health?
  - Reduction in life expectancy respiratory and hearth ilnesses, cancers...
  - Degradation of buildings
  - Reduction of crop yields
  - Global warming
  - Ecosystem loss and degradation...



### Externalities







## Externality

- A consequence of an economic activity that is experienced by unrelated third parties. An externality can be either positive or negative.
  - (Pigouvian) taxes/subsidies
  - Command and control solution
  - Ownership rights



#### Coase theorem

• If trade in an externality is possible and there are sufficiently low transaction costs, bargaining will lead to an efficient outcome regardless of the initial allocation of property.

#### • Uneffective if:

- there are many affected parties, so it is expensive to coordinate the necessary contracts for the sale of property rights.
- one person can block the sale, regardless of the costs actually imposed on them.
- enforcement of the contract is too expensive, such as the costs of court proceedings if there is a breach of contract.
- the costs of monitoring the offending behavior are high

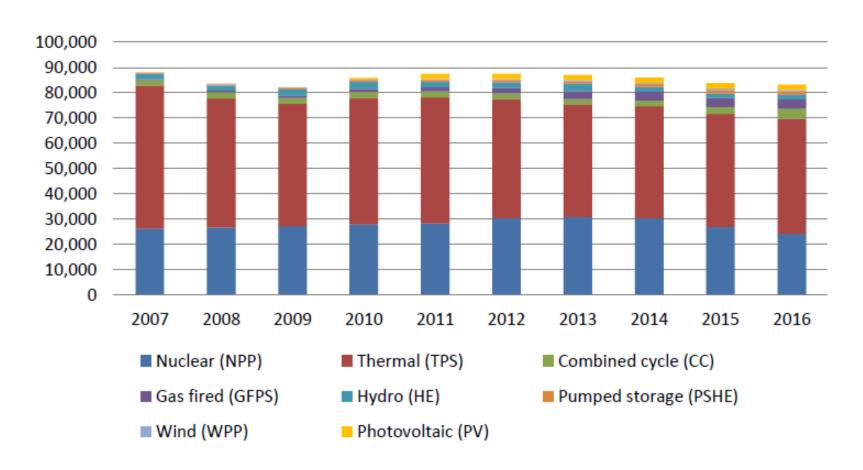


## Solution of the 'coal problem'?

- Source substitution.
- Higher efficiency of coal combustion.
- Reduction of coal pollutants during the process.
- CCS

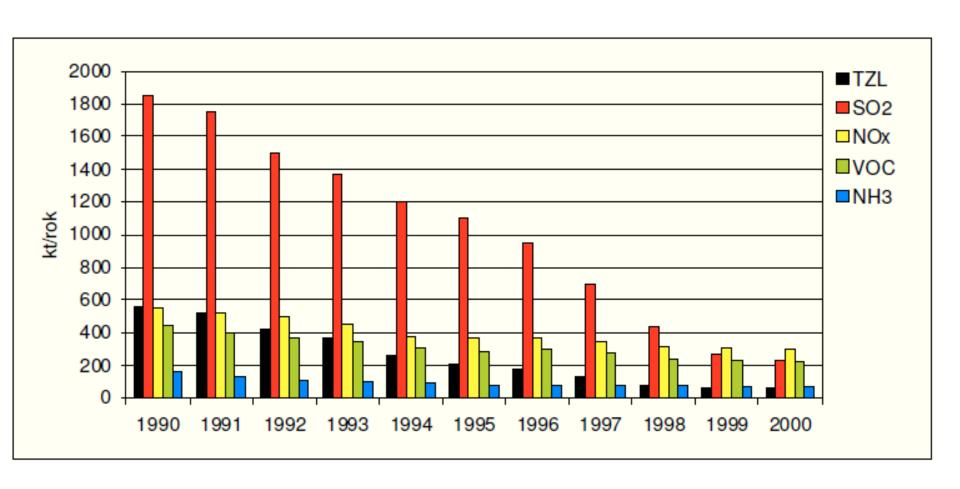


# Gross electricity generation in the Czech Republic (GWh)



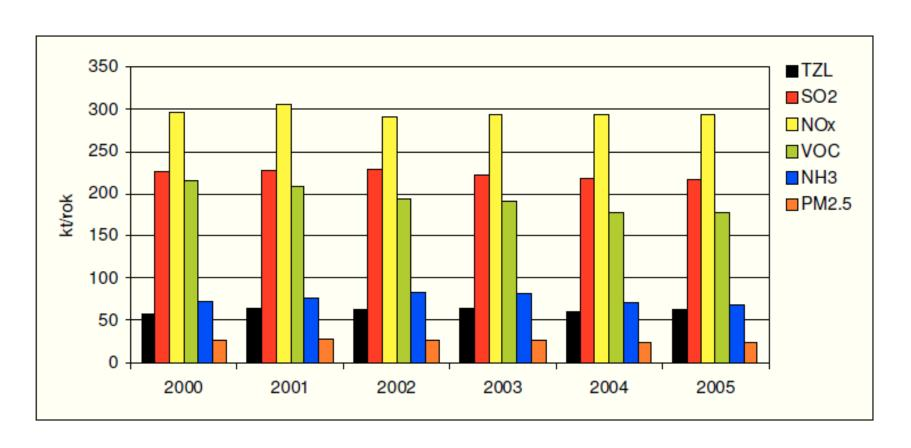


## Situation in the Czech Republic





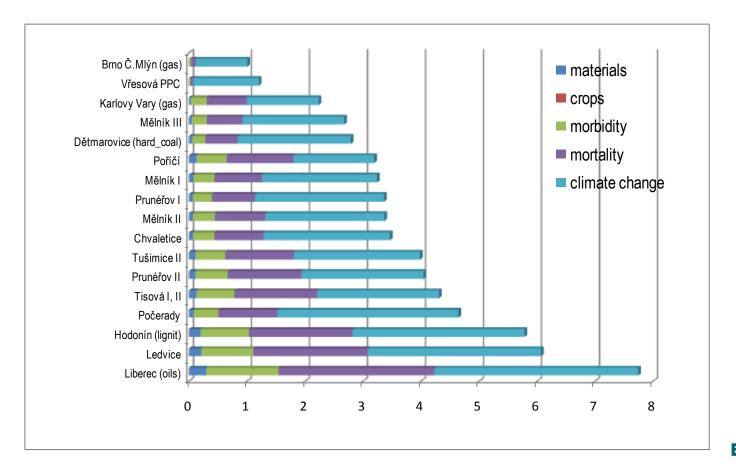
## Situation in the Czech Republic





## Externalities of electricity production

In €cents/kWh for selected energy sources in 2003 (Price of electricity in 2003 – 1-2 €cents/kWh





#### Sources

- IEA: Medium Term Coal Market Report 2015
- EIA: International Energy Statistics, 2015.
- HEAL: The Unpaid Helth Bill: How Coal Power Plants Make Us Sick, 2013
- Sourcewatch.org External costs of coal
- Ecofys: Subsidies and costs of EU energy, 2014
- Ščastný, M.; Melichar, J.: External Cost of Fossil And Non-fossil Energy Systems: The Case of the Czech Republic, 2007
- oEnergetice.cz (Bílina mine photo)

