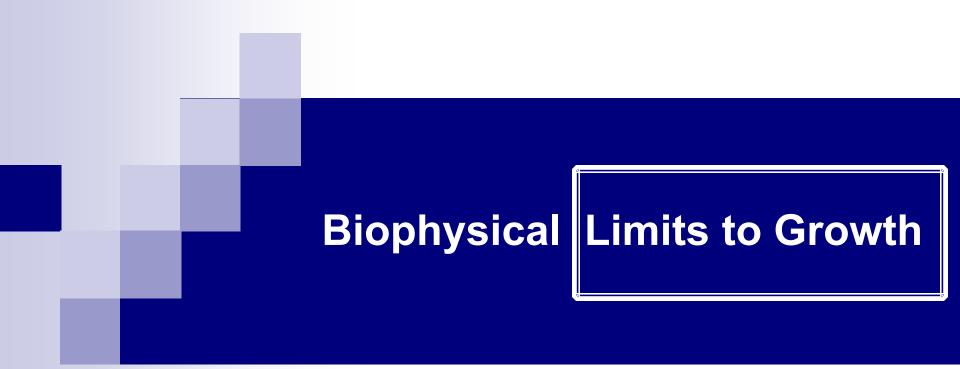
## **Biophysical Limits to Growth**

#### Brian D. Fath

Professor, Biology Dept, Towson University, USA Senior Research Scholar, IIASA, Austria Editor-in-Chief, *Ecological Modelling* Editor-in-Chief, *Current Research in Environmental Sustainability* 



### Brian D. Fath

Professor, Biology Dept, Towson University, USA

Senior Research Scholar, IIASA, Austria

Editor-in-Chief, Ecological Modelling

Editor-in-Chief, Current Research in Environmental Sustainability

# Questions?

- How does positive feedback induce system change?
- How does negative feedback restrain further system change
  Give an example of positive and negative feedback
- Explain hierarchy and how it plays a role in establishing a system boundary
- Which solidarity type (individualist, egalitarian, hierarchist, fatalist) was most likely to use the precautionary principle? Which type believes environment is most resilient?

# We witness unsustainable humanecosystem interactions

How could people make such serious mistakes in the past and why does society continue to repeat such mistakes today?

Is it inevitable that the environment must be degraded to satisfy human needs?

# Drivers of Unsustainability

## HUMAN POPULATION INCREASE

- > Agriculture
- > Shelter
- Mobility
- Stuff

Climate Change Eutrophication Acid precipitation Ozone Depletion Smog

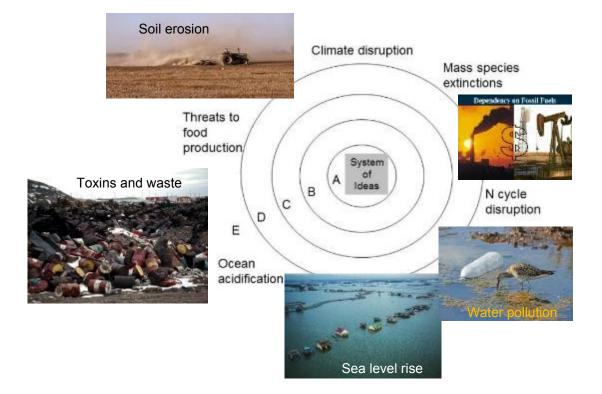
Use Energy and Material Resources causes

- Land use change
- Habitat loss
- Deforestation
- Alter biogeochemical cycles

Leads to



# Environmental (and Social) problems are symptoms of deeper failures

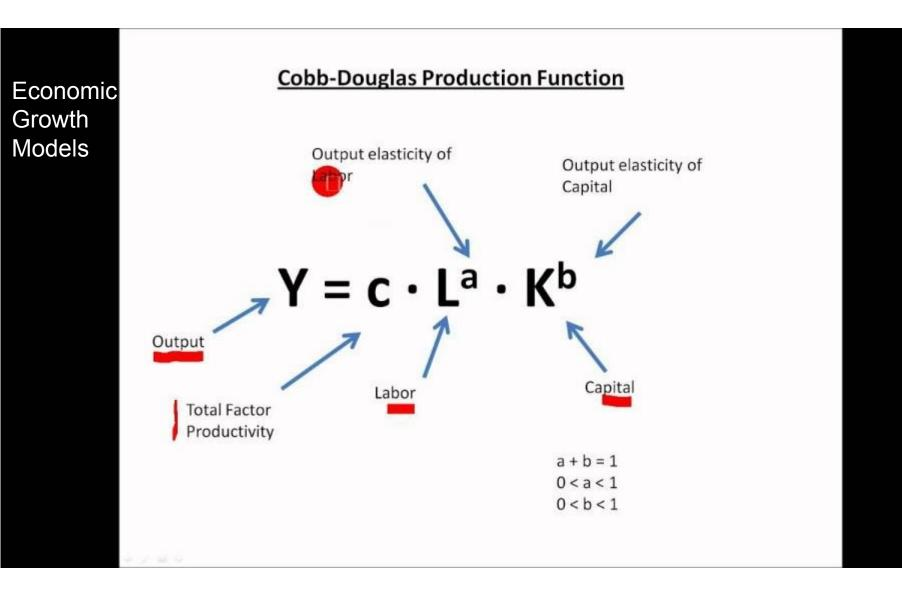


#### Economics



Economics is one the main organizing forces in society

Many decisions are made based on cost-benefit analysis but true costs (direct + indirect) to individual, society, or environment are often not known

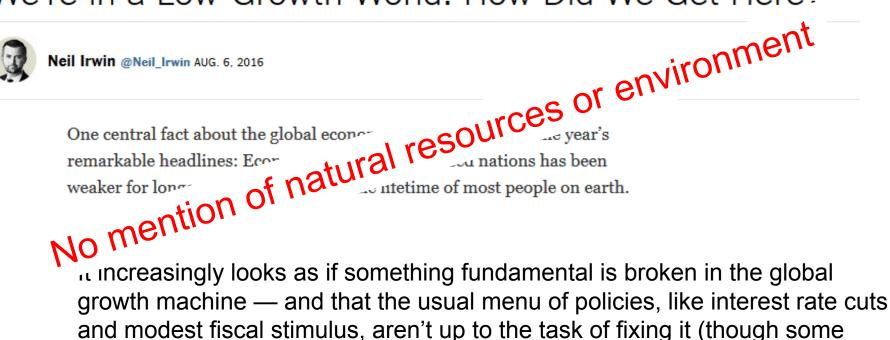


#### WHERE IS ENVIRONMENT?



ECONOMIC TRENDS

#### We're in a Low-Growth World. How Did We Get Here?



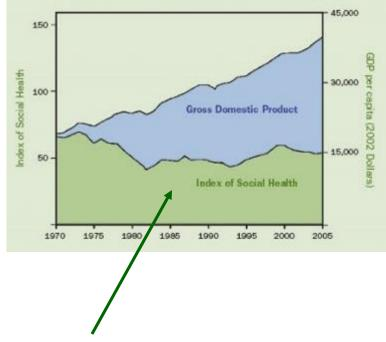
well-devised policies could help).

www.nytimes.com/2016/08/07/upshot/were-in-a-low-growth-world-how-did-we-get-

here.html?hp&action=click&pgtype=Homepage&clickSource=story-heading&module=first-column-region&region=top-news&WT.nav=top-news&\_r=0

What is the purpose of growth?

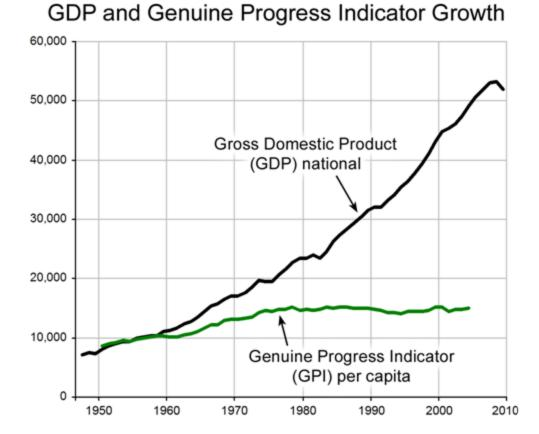
We know that bigger does not always mean better, nor more happiness





Alternative well-being indicators tell a different story

# How we measure progress matters

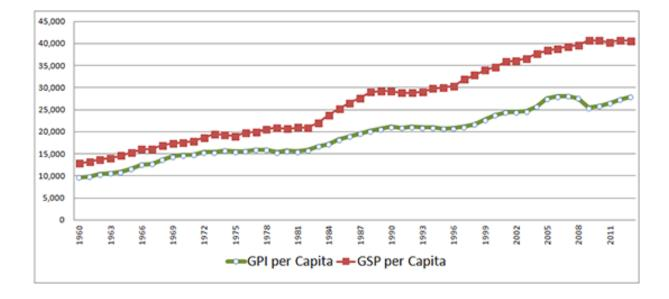


GPI accounts for 26 indicators including economic, environmental, and social factors to determine if we are well off.

GDP measures the circulation of money

Maryland was first state to adopt GPI as official indicator

#### Maryland's Genuine Progress Indicator compared with Gross State Product



#### **Memetic rivalries: Rene Girard**

Our wants are socially constructed in competition (for status) with others. We measure in terms of others, not absolutes



### Sustainable Development

Sustainable Development: "development that meets the needs of "development generation will are "our needs"? esent ability of future generations to meet their own needs" – Our Common Future/ Brundtland Report, 1987 The challenge is "To live undestructively in an economy that is overwhelmingly destructive..." p. 20


"The responsible consumer slips out of the consumer category altogether." P. 27

Wendell Berry, The Unsettling of America 1977




# Early social customs actually blocked consumerism

Religion Fasting (Lent, Ramadan) Poverty Simple living



Limited credit Preference for leisure time

How can we regain control over consumerism?



# Measuring environmental impact

### ■ I=PAT

Impact = Population \* Affluence \* Technology

- Affluence ~ consumption per person
- Technology ~ impact per consumption

# **Ecological Footprint**

the impact of human activities measured in terms of the area of biologically productive land and water required to produce the goods consumed and to assimilate the wastes generated.

- 1) Transportation,
- 2) Diet,
- 3) Household/lifestyle choices

# **Ecological Footprint Calculator**

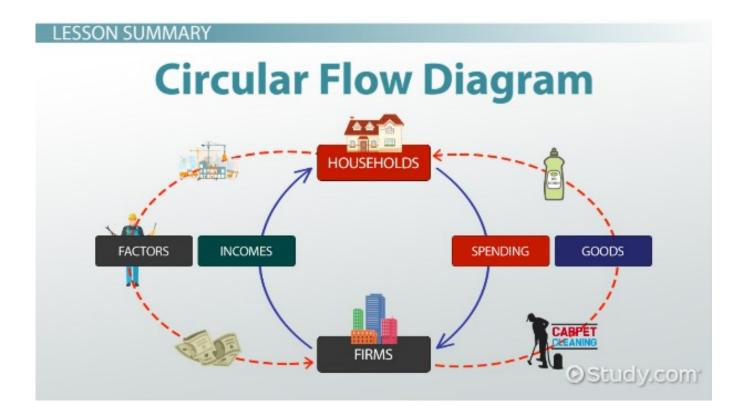
https://www.footprintcalculator.org/



## ECOLOGICAL FOOTPRINT

world-average ecological footprint in 2012 was 2.84 global hectares per person. world-average biocapacity of 1.73 global hectares per person

<u>Assumption error:</u> Economy as an isolated system



#### <u>A better model:</u> Economy as an open system

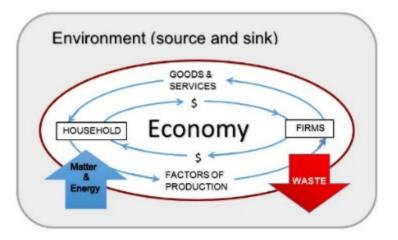
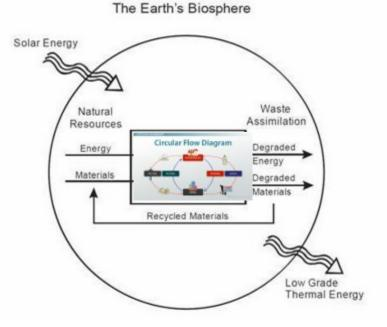


Fig. 2. Thermodynamic throughput model. Note the addition

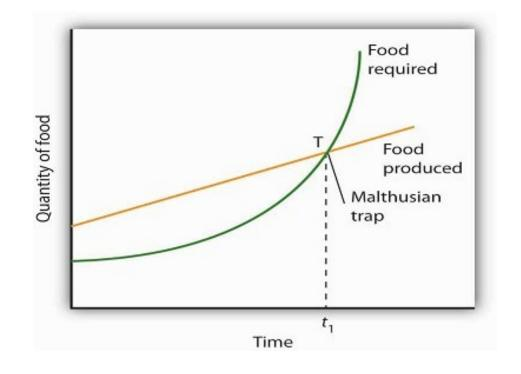



# A look back at the history recognizing limits


#### **Thomas Malthus**



 Predicts eventually food and resources will run out as populations explode








### **George Perkins Marsh**



- "A certain measure of transformation of terrestrial surface, of suppression of natural, and stimulation of artificially modified productivity becomes necessary. This measure man has unfortunately exceeded."
- The ravages committed by man subvert the relations and destroy the balance which nature has established...; and she avenges herself upon the intruder by letting loose her destructive energies..."

### Aldo Leopold






A Sand County

- A Sand County Almanac regarded as the most influential book on conservation ever written.
- The land ethic:
- "A thing is right when it tends to preserve the integrity, stability, and beauty of the biotic community. It is wrong when it tends otherwise."
- Enlarges the boundaries of the community to include soils, waters, plants, and animals, or collectively: the land.

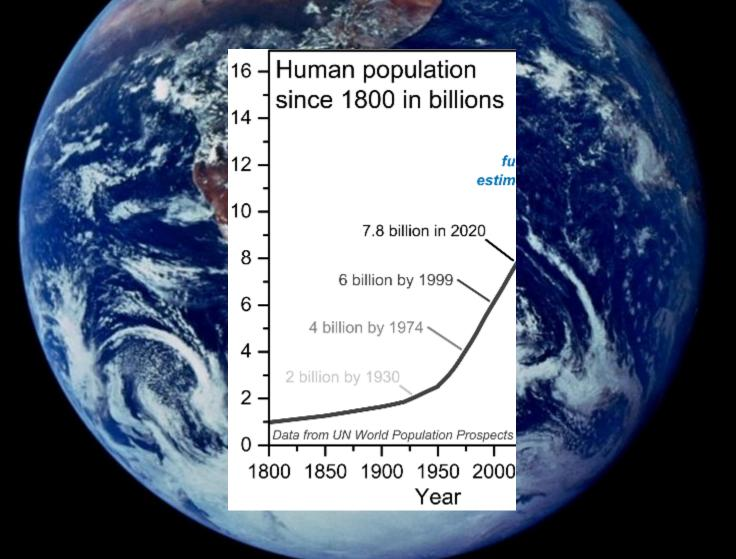
#### Donella Meadows and Club of Rome







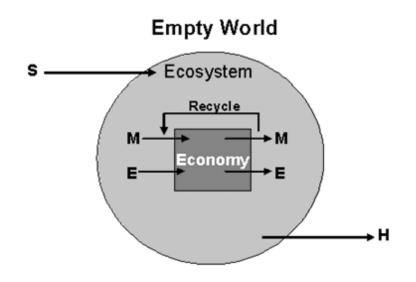
# Importance of scale

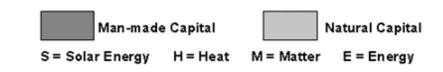


Emergence of humans, from a minor component of natural system to predominant occupant

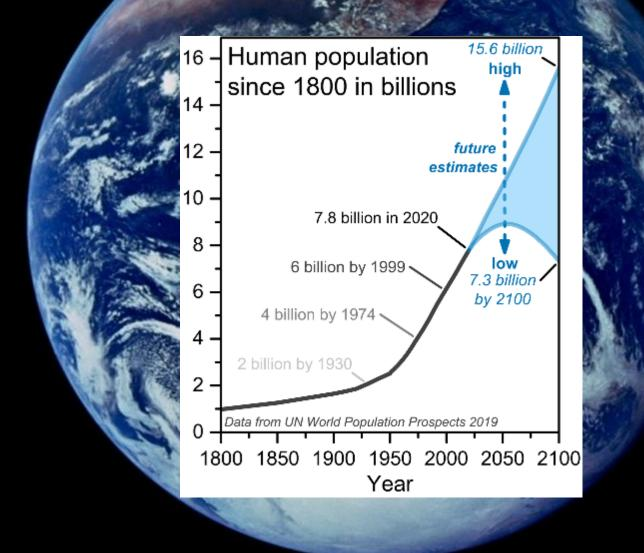
Scale of humanity has increased greatly putting pressure on all natural resources

The changes have come so fast our customs ethics, and religious patterns may not have adapted to them.

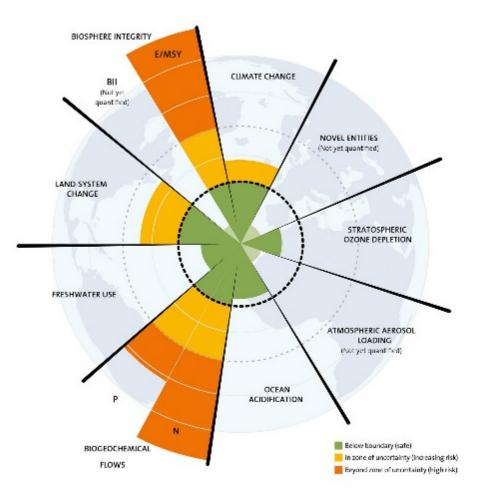




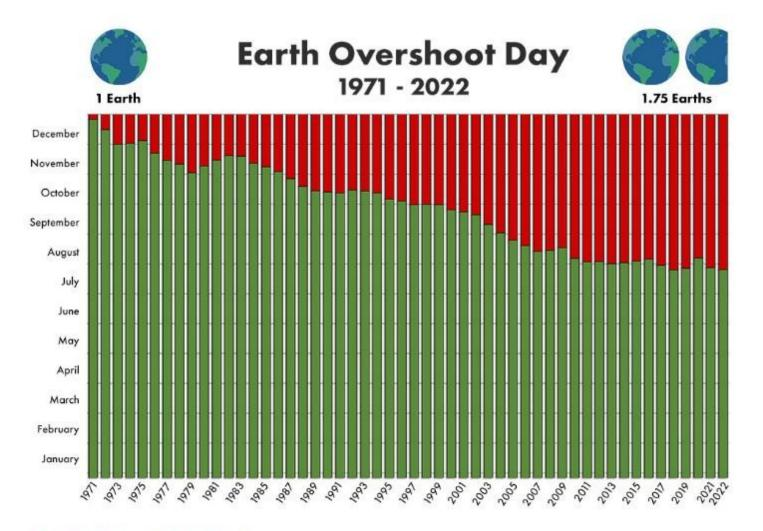
# Importance of scale



# Planetary Boundaries – Stockholm Resilience Centre



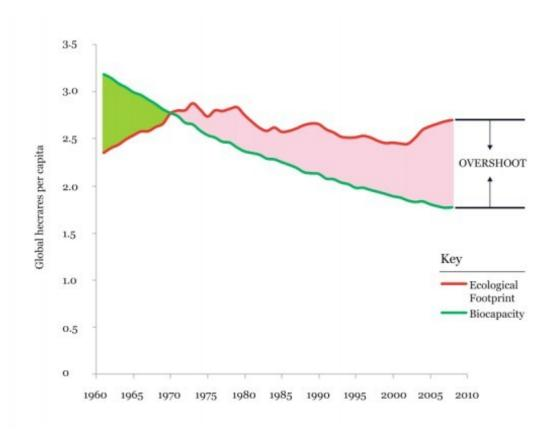
## Overshooting the limits – July 28, 2022

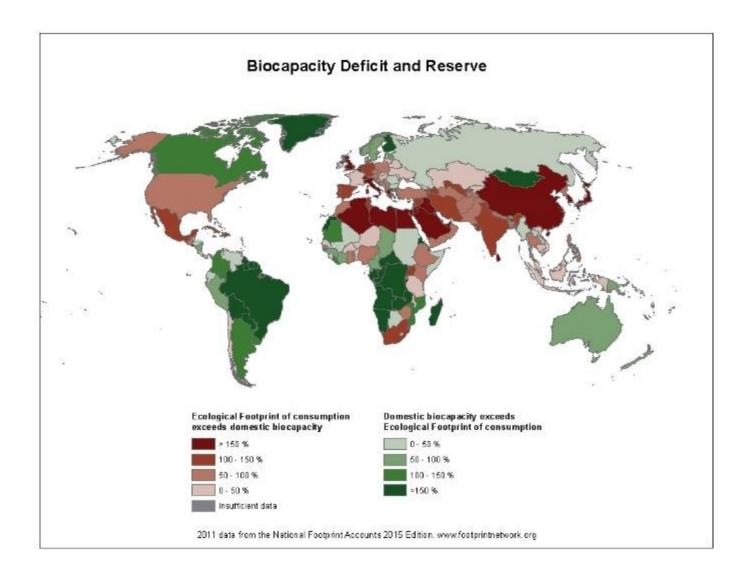




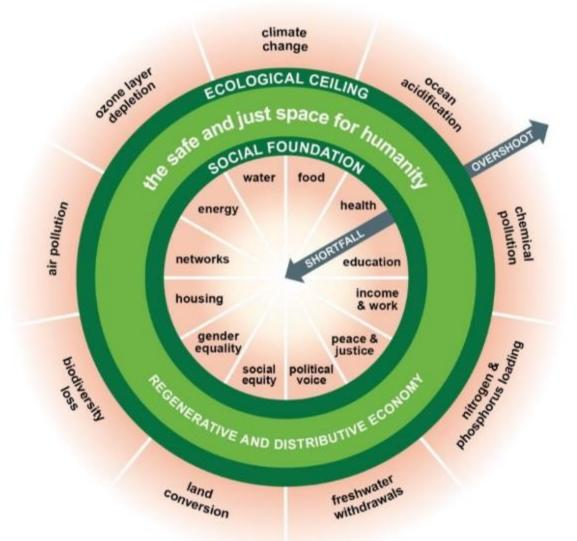
Source: National Footprint and Biocapacity Accounts 2022 Edition data.footprintnetwork.org


# **Overshoot!**





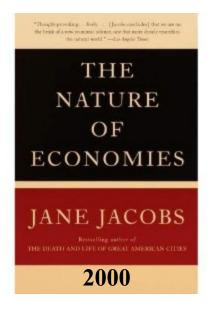
# Ceilings and Floors Donut Economics – Kate Raworth





### Limits to Growth

"Natural principles of chemistry, mechanics and biology are not merely limits. They're invitations to work along with them."



#### Jane Jacobs



"There are limits. Let's celebrate the limits, because we can reinvent a different future."







Sunita Narain This Changes Everything 2015 Ecosystems do quite well under constraints, let's learn from them

#### FLOURISHING WITHIN LIMITS TO GROWTH

Following nature's way

Sven Erik Jørgensen, Brian D. Fath, Søren Nors Nielsen, Federico M. Pulselli, Daniel A. Fiscus and Simone Bastianoni



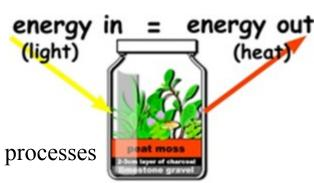
#### clubofsiena.eco-soft.dk

## 9 properties of ecosystems

#### **Material constraints**

- Ecosystems conserve matter and energy  $-1^{st}$  law 1)

- Ecosystems work together in networks that improve the resource flow 7) utilization
- Ecosystems are emergent hierarchically 8)
- Ecosystems have an enormous amount of genetic, biochemical, and 9) process information

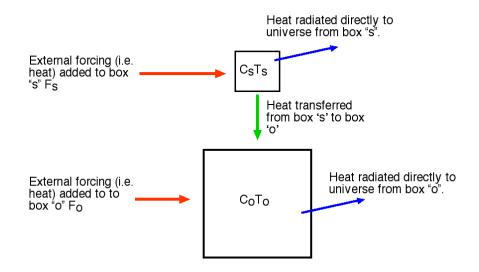




#### 1. Ecosystems conserve *matter and energy*

This principle allows one to write balance equations, such as: accumulation = input – output.

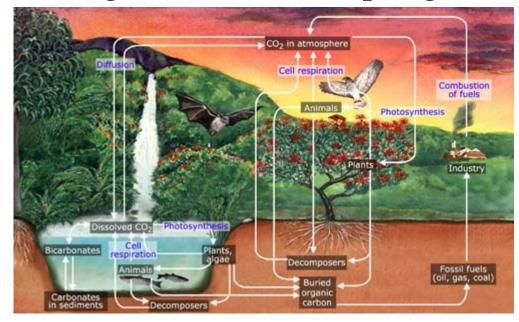
General Two Box Energy Balance Model.



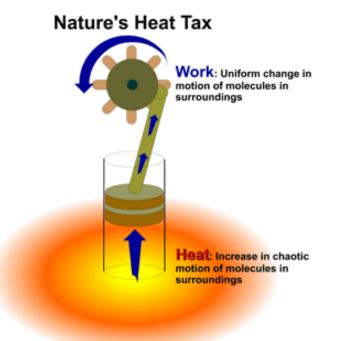
#### 1.1. *There are no trash cans in nature*



## Material is reused again and again through functional couplings



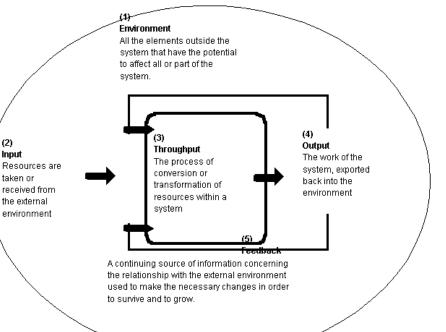
# 2. All processes are dissipative (irreversible) (useful way to express the 2<sup>nd</sup> Law in ecology).



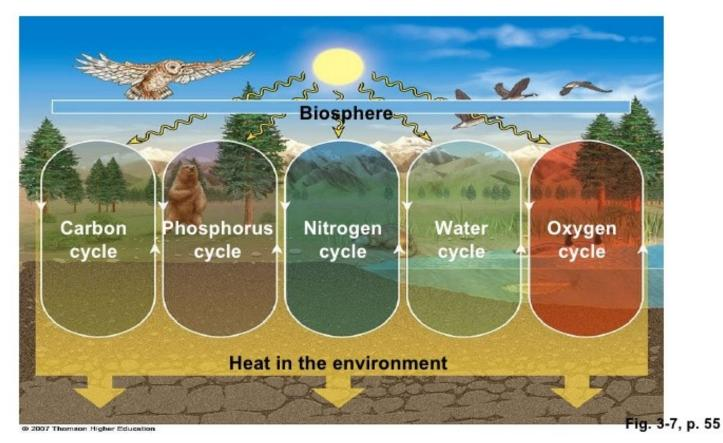
# 2.1. Ecosystems are open systems **and require an input of work energy** to maintain their function

From a thermodynamic point of view, this principle is a prerequisite for ecosystem processes. If ecosystems were isolated in the physics' sense, then they would inevitably go to thermodynamic equilibrium without gradients and without life.





### ECOLOGICAL CYCLES



# 3. All life uses largely the same biochemical constituents and processes

# Biochemical compounds found in all living organisms are derived from about 25 elements.

The Periodic Table of the Elements

1																	2
H																	He
Hydrogen 1.00794																	Helium 4.003
3	4											5	6	7	8	9	10
Li	Be											В	С	Ν	0	F	Ne
Lithium 6.941	Beryllium 9.012182											Boron 10.811	Carbon 12.0107	Nitrogen 14.00674	Oxygen 15,9994	Fluorine 18,9984032	Neon 20.1797
11	12											13	14	15	16	17	18
Na	Mg											AI	Si	P	S	CI	Ar
Sodium	Magnesium											Aluminum	Silicon	Prospherus	Sulfur	Oblaria	Argon
22.989770 19	24,3050 20	21	22	23	24	25	26	27	28	29	30	26.981538 31	28.0855 32	<u>30,973761</u> 33	<u>32.066</u> 34	35,4527	39.948 36
K	Ca	Sc	Ti	v	Čr	Mn	Fe	Co	Ni	Ču	Zn	Ga	Ge	As	Se	Br	Kr
Potassium	Calcium	Scandium	Titanium	Vaniedium	Chromium	Manganese	Iron	Cobalt	Nickel	Copper	Zine	Gallium	Germanium	Arsenic	Selenium	Bromine	Krypton
39.0983	40.078	44.955910	47.867	50,9415	51.9961	54.938049	55.845	58.933200	58.6934	63.546	65.39	69.723	72.61	74.92160	78,96	79.904	83.80
37	38	39	40	41	42	43	44	45	46	47	48	49	50	51	52	53	54
Rb	Sr	Y	Zr	Nb	Mo	Tc	Ru	Rh	Pd	Ag	Cd	In	Sn	Sb	Те	- I -	Xe
Rubidium 85.4678	Strontium 87.62	Yttrium 88.90585	Zirconium 91.224	Niobium 92.90638	Molylideniau 95,94	Technetium (98)	Ruthenium 101.07	Rhodium 102.90550	Palladium 106.42	Silver 107.8682	Cadmum 112.411	Indium 114.818	Tin 118.710	Antimony 121.760	Tellurium 127.60	lodine 126,90447	Xenon 131.29
55	56	57	72	73	74	75	76	77	78	79	80	81	82	83	84	85	86
Cs	Ba	La	Hf	Та	W	Re	Os	Ir	Pt	Au	Hg	TI	Pb	Bi	Ро	At	Rn
Cesium 132.90545	Barium 137.327	Lanthanum 138.9055	Hafnium 178.49	Tantalum 180.9479	Tungsten 183.84	Rhenium 186.207	Osmium 190.23	Iridium 192.217	Platinum 195.078	Gold 196.96655	Mercury 200,59	Thallium 204,3833	Lead 207.2	Bismuth 208.98038	Polonium (209)	Astatine (210)	Radon (222)
87	88	89	104	105	106	107	108	192.217	110	111	112	113	114	200,700,30	(209)	(210)	(222)
Fr	Ra	Ac	Rf	Db	Sg	Bh	Hs	Mt									
Francium	Radium	Actinium	Rutherfordium	Dubnium	Seaborgium	Bohrium	Hassium	Meitnerium									
(223)	(226)	(227)	(261)	(262)	(263)	(262)	(265)	(266)	(269)	(272)	(277)						

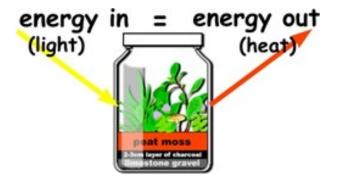
58	59	60	61	62	63	64	65	66	67	68	69	70	71
Ce	Pr	Nd	Pm	Sm	Eu	Gd	Tb	Dy	Ho	Er	Tm	Yb	Lu
Cerium	Praseodymium	Neodymium	Promethium	Samarium	Europium	Gadolinium	Terbium	Dysprosium	Holmium	Erbium	Thulium	Ytterbium	Lutetium
140.116	140.90765	144.24	(145)	150.36	151.964	157.25	158.92534	162.50	164.93032	167.26	168.93421	173.04	174.967
- 90	91	92	93	94	95	96	97	98	- 99	100	101	102	103
Th	Pa	U	Np	Pu	Am	Cm	Bk	Cf	Es	Fm	Md	No	Lr
Thorium	Protactinium	Uranium	Neptunium	Plutonium	Americium	Curium	Berkelium	Californium	Einsteinium	Fermium	Mendelevium	Nobelium	Lawrencium
232.0381	231.03588	238.0289	(237)	(244)	(243)	(247)	(247)	(251)	(252)	(257)	(258)	(259)	(262)

Yellow Boxes = Top 5 Elements present in the human body Green Boxes = Second 5 Top Elements present in the human body Blue Boxes = Trace elements

**that are required** by the human body

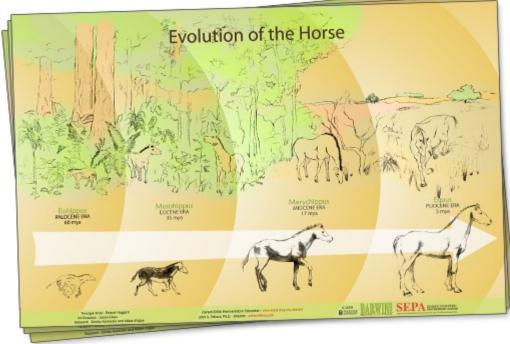
**Violet Boxes = Elements that are deleterious** to the human body. 4. An ecosystem uses surplus energy to move further away from thermodynamic equilibrium

This is just another way of expressing that ecosystems can grow – progressive, directional change



# 5. An ecosystem co-evolves by adapting to and modifying its environment

Evolution is a step-wise development that is based on previous configurations for survival in a changeable and very dynamic world.



# 7. Ecosystems work together in networks that improve the resource flow utilization

Connectivity is a basic property that, through transactions and relations, binds ecosystem parts together as an interacting system.

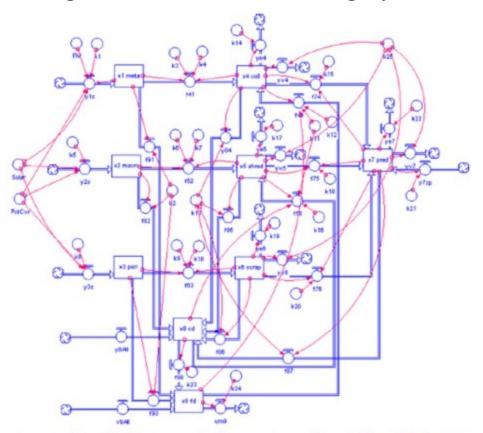


Fig. 1 - Trophic model of Olentangy Wetland in STELLA (recreated from Spieles and Mitsch, 2003).

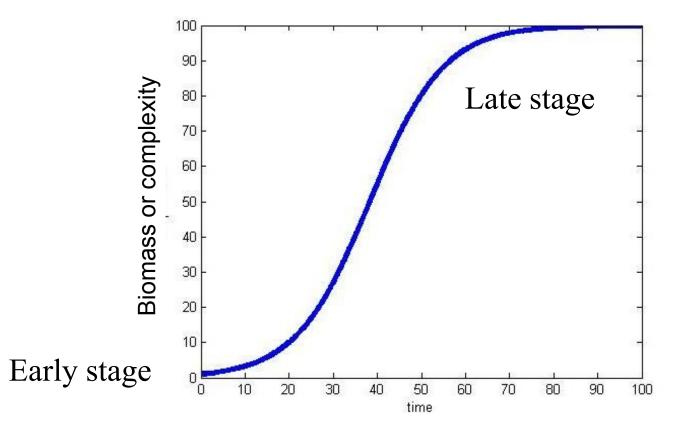
#### 8. Ecosystems are emergent hierarchically

**Biosphere** Reports of the Carth's crust, safed address that the light by heirg things. **Consulant** A community plus the physical environment Community. Interacting populations in a particular area. Pagalation ma of the same species. in a particular area. Organism An included, complex includes in contain organ systems. **Organ System** used of several organic introducing together Cegary Composed of Season Subdiving together for a specific tests. These A proop of cells with a common statistican and hereiters. Cell The ethycheral and functional unit of all loing things. Moheeule Union of fact or more adorest of the same or different elements Antonia Smalled unit if an element composed of electrons, protons, and neutrons.

Ecosphere Ecosystems Communities Populations Organisms Organ systems Organs Tissue Cells Molecules Atoms

Copyright & The McGraw-Hill Companies, Inc. Permission required for reproduction or display.

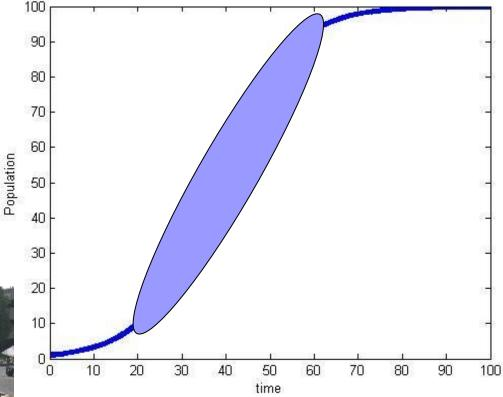
#### **Ecosystem growth and development follows a logistic curve from early to late successional stages**



# **Ecosystem services** are extracted to exploit growth phase

Human induced succession -deforestation, agriculturemoves the system back to earlier stage.



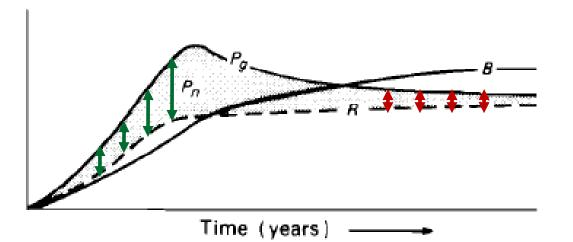




### Bioenergetic model of succession

In early stages of succession, P=R and excess is channeled into growth and accumulation of biomass.

Negative feedback maintains steady state, with little or no change in biomass Increase capacity and complexity of the energy storage compartments (total biomass of all species and trophic levels) as well as the complexity of energy transfer pathways.



**Fig. 25.17** Changes in gross  $(P_g)$  and net  $(P_n)$  production, respiration (*R*) and biomass (*B*) through succession.

#### Four types of Ecosystem Growth and Development





Fath BD, Jørgensen SE, Patten BC, Straškraba M. 2004. Biosystems 77, 213–228.

#### **Growth** $\rightarrow$ *Quantitative* increase **Development** $\rightarrow$ *Qualitative* increase

"We must realize that growth and development are two very different things. You can develop without growing and vice versa."

Tibor Vasko, 2009, www.solon-line.de/interview-with-tibor-vasko.html


# Alternative Economic Systems...

#### **Herman Daly**



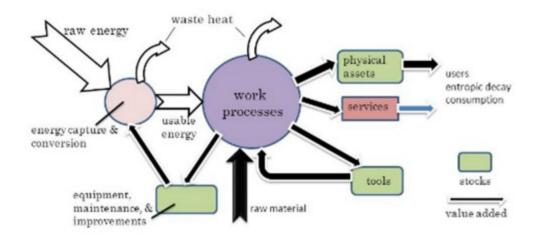
 Beyond Growth: the economics of sustainable development

- The first and second laws of thermodynamics must be the starting point of economics
- Neither the sources of useful inputs nor the sinks for polluting waste outputs are infinite.



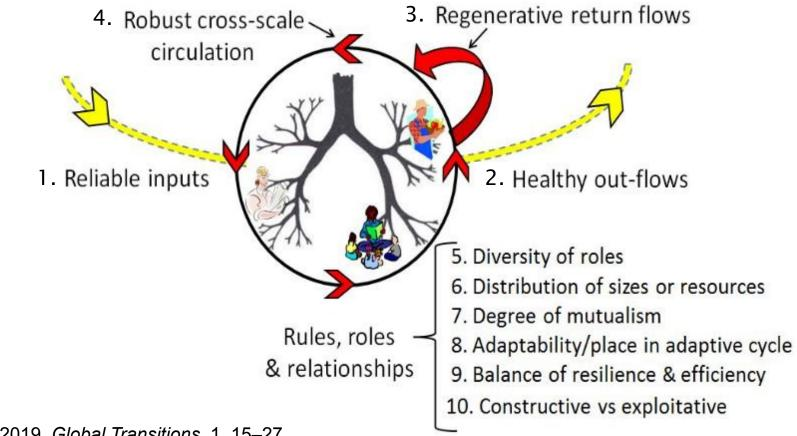
#### Nicolas Georgescu-Roegen

- The Entropy Laws and the Economic Process (1971)
  - Wealth is an open system, a structure maintained in the midst of throughput
  - It begins with the depletion of useful matter/energy and ends with the return of an equal quantity of spent matter/energy back to the environment.
    - The Economy: Energy, work, and goods/services






### Regenerative economy Input, Output, and System Dynamics



Fath et al. 2019. Global Transitions. 1, 15–27.

### John Stuart Mill



- British philosopher, political economist and civil servant (1806-1873)
- Considered "the most influential English-speaking philosopher of the nineteenth century"

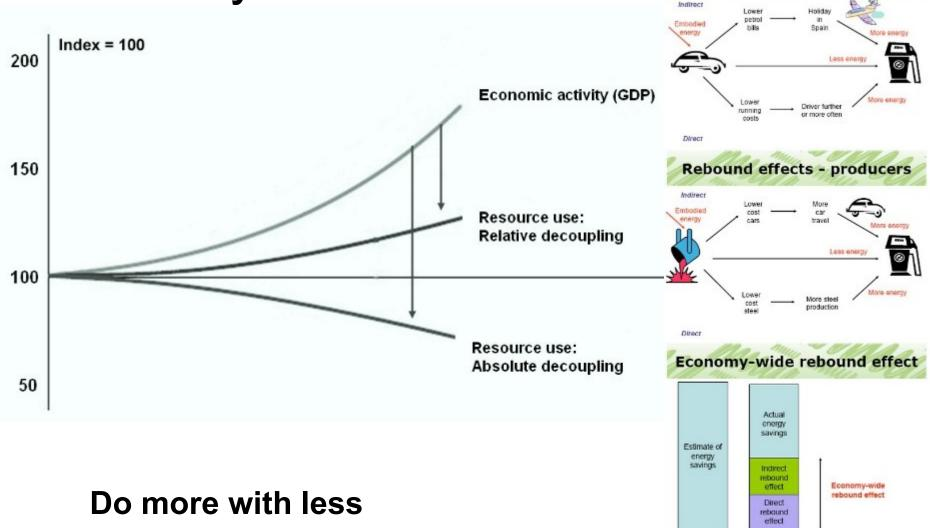
#### "Perpetual growth in material well-being is not possible or desirable."

Mill argued that the logical conclusion of unlimited growth was destruction of the environment and a reduced quality of life. He concluded that a stationary state could be preferable to unending economic growth



#### WHY HAVE WE NOT LEARNED THIS LESSON?

### Decoupling –greater resource efficiency



### degrowth

#### Reduce scale to fit within planetary boundaries

DECROPORTINI



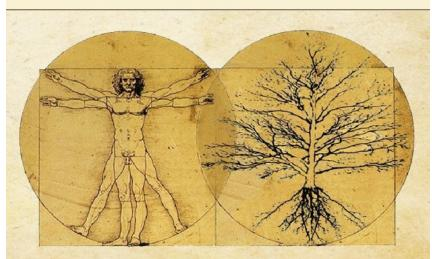
### **Discussion questions**

- Should biophysical limits be considered in economics?
  How?
- Is it mostly a matter of getting the prices right internalize extranalities?
- How to differentiate between productive work and exploitative work?
- How to move away from growth as a goal function?
- Give an example of increased efficiency leading to increased consumption. How can we account for this in reducing environmental impacts?

### Thank you for your attention!



A Coherent Framework of Life-Environment Relations



Daniel A. Fiscus, Brian D. Fath



2019