Compound words in medical terminology



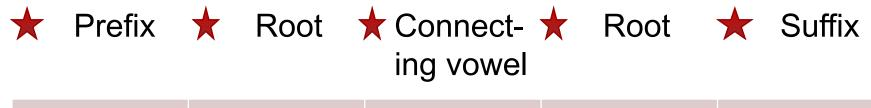
BASIC RULES OF COMPOUNDING

DERIVATED WORDS BASIC ELEMENTS

Prefix	Root	Suffix
en-	-cephal-	-(on)
	cephal-	-icus
en-	-cephal-	-itis
perien-	-cephal-	-itis
peri- en-	-cephal-	-iticus

BASIC RULES OF COMPOUNDING

COMPOUND WORDS BASIC ELEMENTS



en- -cephal- -o- -spin- -alis

Cheil-o-gnath-o-palat-o-schis-is

ROOTS /Nouns, Verbal forms, Numerals

	cerebr-	-0-	-spin-	-alis
en-	-cephal-	-0-	-graph-	-ia
	cerebr-	-0-	cardi-	-acus
	lact-	-i-	fer	
	prim-	-i-	-gravid-	(-a)

BASIC RULES OF COMPOUNDING

CONNECTING WOVELS (ELEMENTS)

★Prefix(es) ★ At least 2★ Connect- ★ At least 2★ Suffix(es)
Roots ing vowels Roots

en-	-cephal-	-0-	-graph-	-ia
	falc-	-i-	-formis	
	bili-	-i-	-fer	
	secund-	-i-	-gravid-	(-a)

endo-	brachy-	-oesophag-	(-us)
	cephal-	-alg-	-ia

FORM LATIN COMPOUND ADJECTIVES, FOLLOW THE EXAMPLE

articulatio + (carpus+metacarpus) > articulatio carpometacarpea

```
articulatio + (costa + vertebra)
articulatio + (metacarpus + phalanx)
articulatio + (sternum + costa)
ganglion + (cervix + thorax)
ganglion + (cranium + spina)
ganglion + (encephalon + spina)
ligamentum + (carpus + metacarpus)
ligamentum + (costa + clavicula)
ligamentum + (hepar + duodenum)
musculus + (brachium + radius)
muculus + (cranium + spina)
musculus + (urethra + vagina)
```

NAME MUSCLES ON PICTURES FORMING COMPOUND WORDS



This muscle arises from *crista iliaca* and inserts into the upper six *ribs* and into the back of the transverse Process of the seventh cervical vertebra, it is

Musculus ______ dorsi

This muscle arises from posterior surface of *manubrium* and 1st rib. and inserts into oblique line of *thyroid cartilage*, it is *Musculus*





This muscle arises from *crista supracondylaris lateralis* (humeri) and inserts at *processus styloideus* radii, it is Musculus

NAME STRUCTURES ACCORDING TO DEFINITIONS,

TERMS SHOULD BE COMPOUND ADJECTIVES

The structure is the connection between the sacrum and coccyx
it is frequently a true joint, but often occurs as a synchondrosis,
it is: <i>Articulatio</i>

Suture lateral to the nasal bone that connects the nasal portion of the *frontal bone* and the frontal process of the *maxilla*, is:

Sutura

Epicanthus, is the skin fold of the upper eyelid covering the inner angle of the eye (i. e. on the side close to the nose), another Latin name for it is: *Plica*

The pleural recess between the lateral wall of thorax (i. e. *ribs*) and the descending is sides of *diaphragm* and, is called: *Recessus*

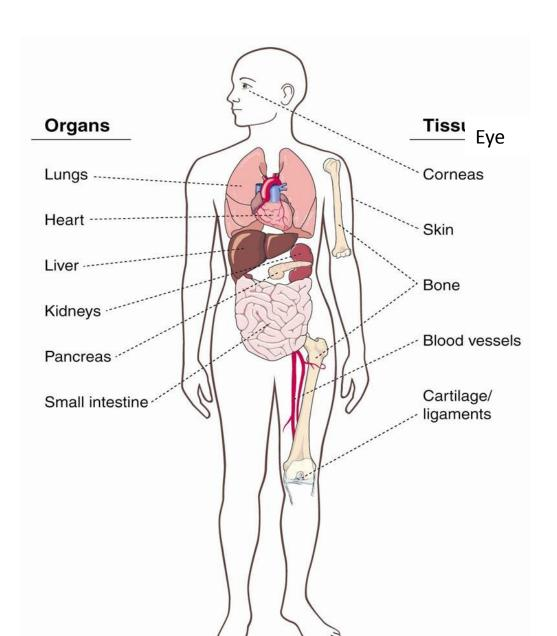
NAME STRUCTURES ACCORDING TO DEFINITIONS,

TERMS SHOULD BE COMPOUND ADJECTIVES

Recessus is the deep recess of the peritoneal cavity extending upward between the liver in front and the kidney behind.
The anterior portion of the superficial fibers of the medial collateral ligament of the ankle joint, attached superiorly to the anterior surface of the medial malleolus of the <i>tibia</i> and inferiorly to <i>the navicular bone</i> is: <i>Pars</i>
Right or left opening between the <i>atrium</i> and <i>ventricle</i> is: Ostium
One of facial lymph nodes situated near the junction of the

One of facial lymph nodes situated near the junction of the superior labial and facial arteries, which drains the external nose and upper lip into the submandibular node is called: Nodus lymphaticus

NAME GREEK ELEMENTS OF SELECTED BODY PARTS, DERIVE TERMS FOR INFLAMMATIONS



MATCH GREEK ELEMENTS WITH LATIN EQUIVALENTS

glandula splanchna cheilos manus rhis (rhin-) vagina chondros labium digitus cheir myelos uterus medulla dactylos us (ot-) auris aden nasus pus (pod-) viscera cartilago hystera kolpos pes

GIVE LATIN EQUIVALENTS (FULL FORM) TO GREEK ELEMENTS

Mys
Osteon
Arthron
Spondylos
Gony
Stoma
Soma
Kefale

FORM COMPOUND TERMS WITH GREEK ELEMENT

- **-ECTOMIA**: excision, surgical removal of part or of all organ....
- e. g. appendectomia removal of vermiform appendix
- Removal of the FINGER -
- Removal of the STOMACH -
- Removal of the LIVER -
- Removal of the LARYNX -
- Removal of the LOBE -
- Removal of the BREAST -
- Removal of the PANCREAS -
- Removal of the PROSTATE -
- Removal of the WOMB-

EXPLAIN MEANING OF THE COMPOUND WORDS

-METRIA: measurement....

e. g. pupillometria – measurement of the diameter of the eye pupil

Measurement of the SKULL

Measurement of the PELVIS

Measurement of the HEAD

Measurement of TEETH

Measurement of BONES

Measurement of the BLADDER to evaluate its function

FORM COMPOUND TERMS WITH GREEK ELEMENT

- -SCOPIA: visual examination of the interior of a hollow body organ, broadly also examine, inspect
- e. g. endoscopia: examination of the inside of the body

Inspect FETUS-

Inspect PHARYNX -

Inspect ANUS -

Inspect ABDOMINAL CAVITY -

Inspect LARGE INTESTINE -

Inspect THORACIC CAVITY -

Inspect VAGINA -

Inspect EYE -

EXPLAIN MEANING OF THE COMPOUND WORDS

-GRAPHIA: recorging, image, X-ray....

e. g. hysterographia – graphic recording of the strenght of uterine contractions

A breast examination with imaging technology

A vessels examination with some type of viewing/recording device

Internal organs examination by taking X-ray photographs

The process of recording electrical impulses of the heart

FORM COMPOUND TERMS WITH GREEK ELEMENT

-TOMIA: cutting, incision, section...

e. g. herniotomia – a cutting for the repair of hernia

Incision of the ARTERY-

Incision of the BRONCHUS -

Incision of the SKULL -

Incision of the LOBE -

Incision of the MUSCLE -

Incision of the PERICARDIUM -

Incision of the PERINEUM (PUBIC REGION) -

Incision of the VEIN -

Incision of the TYMPANUM -

DECIDE WHETHER THE COMPOUND WORD CONTAINS GREEK ELEMENT CORRESPONDING WITH THE LABELLED BODY PART

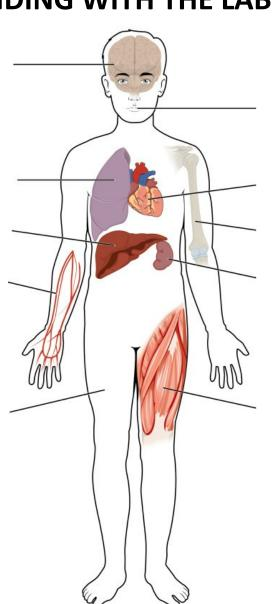
Encephalopathia

Thoracographia

Cholecystitis

Adenocarcinoma

Podarthritis



Somatologia

Phlebotomia

Otoscopia

Nephrostomia

Myeloneuritis

NAME GREEK ELEMENTS WHICH CORRESPOND WITH LATIN WORDS

- **1. VAS**
- 2. VENA
- 3. COR
- 4. REN
- 5. VESICA
- 6. LINGUA
- 7. MAMMA
- 8. CUTIS

FORM COMPOUND TERMS BASED ON DEFINITIONS

- 1. Plastic surgery to repair a blood vessel (e.g. narrowed artery) is...
- 2. An X-ray examination of a vein using radio-opaque dye so the vein will show up on the film is...
- 3. (Adjective) One that refers to the heart and the chest region is...
- 4. Surgical operation to make a permanent opening into the pelvis of kidney from the surface is...
- 5. Surgical operation to make an opening between the bladder and the abdominal wall is...
- 6. Surgical removal of the tongue is...
- 7. Plastic surgery to reduce the size of breasts is...

FILL IN THE MISSING TERMS

Gall leaving the gallbladder enters the hepatic duct, its descending part that enters the duodenum is *common hepatic duct*, and the Greek word *dochos* (receptacle) is used in naming it. Thus inflammation of the common hepatic duct is called, surgical operation to make cut in the common bile duct to remove the stones is.....

