### REGIONAL ANAESTHESIA

Katarina Zadrazilova FN

Brno October 2010

- Local anaesthetics
  - Mode of action
  - Use
  - Toxicity
- Regional anesthesia
  - Types
  - Uses and benefits
  - Video

### Local anaesthetics

- Block transmission of action potentials in nerve fibers
- Sensory and motor block
- Weak bases

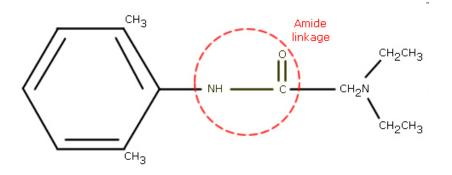


Which nerve fibres transmit pain?



### LA - structure

Esters	Amides
procaine	lidocaine
chlorprocaine	bupivacaine
tetracaine	ropivacaine
amethocaine	trimecaine



### Pharmacokinetics

#### **Esters**

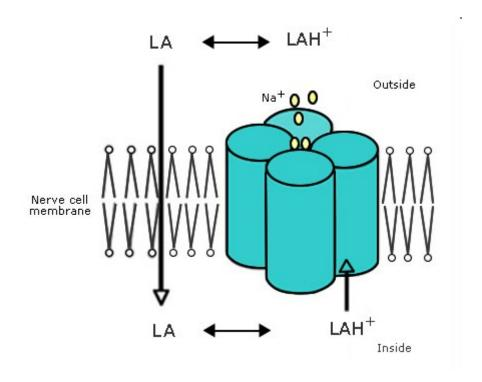
- Poorly protein bound shorter duration of action
- Broken down by esterases
- Allergic reaction

#### **Amides**

- Highly protein bound longer duration of action
- Metabolised by amidases in the liver
- Rarely allergic reactions

### Mechanism of action

Reversible blockade of Na channels



### Choice of LA

- Potency
- Speed of onset
- Duration of action
- Toxicity

### Potency

- Lipid solubility
  - bupivacaine is more lipid soluble than lidocaine by a factor of about nine

Lidocaine	Bupivacaine
150	1000

## Speed of onset



What determines the proportion of any drug in the ionized form compared with the unionized form?

#### Three factors:

- Whether the drug is a weak acid or a weak base.
- The pKa of the drug: the pKa is the pH at which the ionized and unionized forms are present in equal amounts.
- The pH of the environment.

### Speed of onset - pKa

• The higher the proportion of unionized drug, the more rapid the passage across the membrane and the faster the onset of block.

Lidocaine	Bupivacaine
7.7	8.1



**Question:** What could be done to increase the proportion of drug in the unionized form?

**Question:** Can you think of a situation when tissue pH is low and local anaesthesia may be indicated?

### **Duration of action**

- Protein binding
- Rate of removal from the site and subsequent metabolism
- Drug's inherent vasodilator property
- Additives adrenaline

	Lidocaine	Bupivacaine
Protein binding	70 %	95 %
Metabolism	liver	liver

### Local anaesthetics - additives

- Adrenaline decreased absorption, metabolism, toxicity
  - CAVE terminal extremity
- **Bicarbonate** faster onset of action
- Clonidine  $\alpha 2$  adrenergic agonist, prolongs duration of sensory and motor block
- Opiates spinal/peripheral opiates receptors
- Ketamine NMDA receptor agonist, weak LA properties

## LA - complications

- Toxicity cardiac and neuro
- Autonomic blockade
- Gangrene with additives
- Allergic reactions anaphylaxis
- Technique related

## Toxicity of LA

#### **Cardiotoxicity**

- Block of Na cardiac channels
- Direct myocardial depressant effect
- Tachycardia may enhance frequency dependent blockade
- Bupivacaine > ropivacaine > lidocaine

### Toxicity of LA

#### **Neurotoxicity**

- Biphasic effect
- Inhibitory neurons are blocked excitatory effects
- Central neurones are then depressed
- Circumoral tingling
- Visual disturbance
- Tremors
- Dizziness



- Convulsions
- Arrhythmias
- Coma
- Apnoea
- Death

### Management of LA toxicity

- ABC approach
- Oxygen
- Treat convulsions diazepam, thiopentone
- Treat arrhythmias amiodarone
- If cardiovascular collapse start CPR
- Lipid emulsion

## Lidocaine, Trimecaine

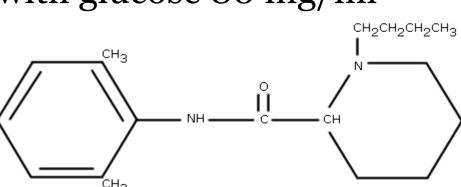
- Low level of toxicity
- Lidocaine class Ib anti-arrhytmic
- Max doses lidocaine
  - 3mg/kg without adrenaline
  - 7 mg/kg with adrenaline
- Concentrations
  - Topical 10%, 2%
  - Nerve blockade 0.5 1%





## Bupivacaine

- Slower onset
- Longer duration of action
- More toxic
- Racemic mixture
- 0.25 % and 0.5 % concentrations
- Also in combination with glucose 80 mg/ml
- Max dose 2mg/kg





### Articaine

- Fast onset
- Moderate duration of action
- Used in dentistry with adrenaline
- Concentrations 1 2 %



#### EMLA cream

- Eutectic mixtute of local anaesthetic in cream
- 2.5 % lidocaine + 2.5 % prilocaine

Topical anaesthesia prior

cannulation



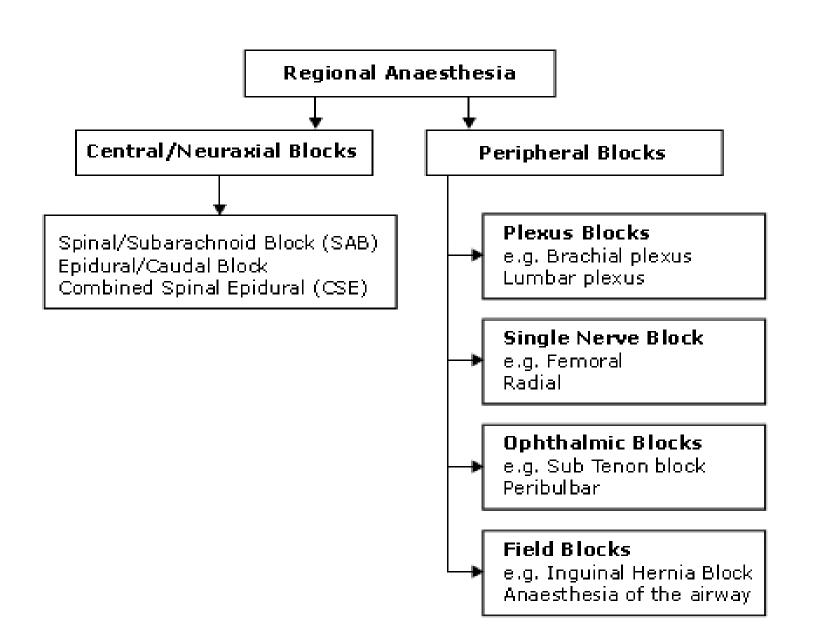


### Local anaesthetics - summary

- Esters and amides
- Onset of action pH and pKa
- Duration of action protein binding, vascularity
- Potency lipid solubility
- Used with additives
- Side effects neuro and cardiac toxicity, allergic reaction (esters)

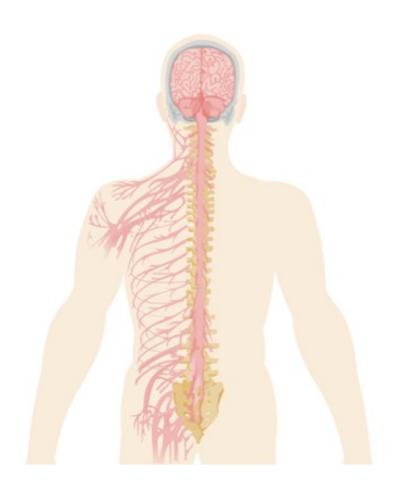
## Use of Local Anaesthetic agent

- Topically: skin, mucous membranes, gel, cream, spray
- Infiltration: for field-blocks where superficial nerves are blocked locally
- Intravenously: for intravenous regional anaesthesia (IVRA)
- Epidural or subarachnoid: for regional anaesthesia blocking spinal nerves



## When to use regional techinques

- 1. Patient safety
- 2. Patient satisfaction
- 3. Surgical outcome



### 1. Patient safety

 A frail elderly diabetic patient with severe COPD, requires an amputation of the fifth toe.

- Ring block
- Ankle block
- Popliteal block
- Sciatic block
- Spinal or epidural

### 1. Patient safety

 A frail elderly diabetic patient with severe COPD, requires an amputation of the fifth toe.

- Ring block
- Ankle block
- Popliteal block
- Sciatic block
- Spinal or epidural

### 2. Patient satisfaction

- Very low incidence of postoperative nausea or vomiting (PONV)
- Rapid resumption of oral intake
- No sore throat
- Good initial post operative analgesia
- Early ambulation/discharge
- Increased 'control'

### 3. Surgical outcome

 Any measure that improves safety will improve surgical outcome.

- 'awake' carotid endarterectomy
- 'awake' craniotomy
  - assess the patient's neurological status during surgery

## Preequisites for the block

- Informed patient consent incl. risks/benefits
- Discussion with the operating surgeon
- Check no contraindications to block
- Skilled assistance available
- Intravenous access
- Full patient monitoring
- Immediate access to emergency drugs/defibrillator
- Fasted patient

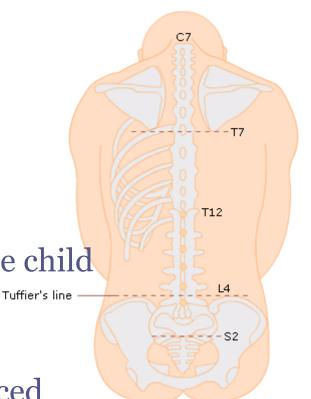
### Golden rules

- 1. Know the anatomy, the technique and the possible complications
- 2. Be prepared to fail have a back up plan

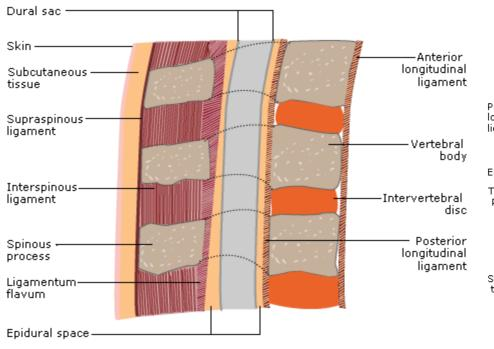
## Most common regional anaesthesia

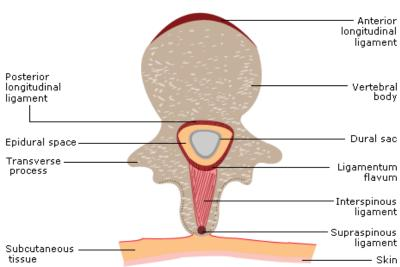
#### **Caesarian section**

- Patient safety
  - Control of airway
- Patient satisfaction
  - Awake during the delivery of the child
  - Presence of partner
- Surgical outcome
  - Intraoperative bleeding is reduced
  - Reduced stress response



### Neuroaxial blocks





#### RA combined with GA

#### **Before GA**

- Typically, blocks are performed in the awake or sedated patient **before** inducing anaesthesia.
  - Able to respond to severe pain and paraesthesia
  - Verbal contact LA toxicity signs, side effects
    related to blocks intrathecal injection

### RA combined with GA

#### After induction

- Paediatric population
- Non compliant adult population
- Difficult position, e.g. placement of an epidural for a fractured pelvis
- If the patient refuses to have the technique performed awake

## Regional anaesthesia - summary

- RA can be used alone or in combination with general anaesthesia
- RA can improve patient safety and satisfaction or surgical outcome
- RA is a serious and potentially dangerous procedure
- All the appropriate consent, monitoring and safeguards need to be in place before block performance
- The subset of neuraxial blocks are very common and have clear contraindications and complications



# Questions?

