Prosthetics II.

Fixed dentures Inlay, root canal inlay

Fixed dentures

Cemented (fixed) on/in pilots, abutment teeth.

Inlays (inlays, onlays, overlays, partial crowns).
 Crowns
 Bridges



Rigid fillings

Manufactured in a dental lab

- Direct or indirect method
- Direct method rarely
- Indirect method most common



Crown inlay a part of a clinical crown is replaced

Root canal inlay

 The inlay is cemented into the root canal and replaces a crown (abutment tooth – stump, <u>snag</u>)

Crown inlay

<u>Material</u>

➤ Composit
➤ Ceramics
➤ Metal Alloys





Angle of convergence

- >0° maximum
- ≻6° very good≻15°- acceptable
- ≥ 20° insuficient

Optimum 6° - 15°.

Crown inlays

Indikations

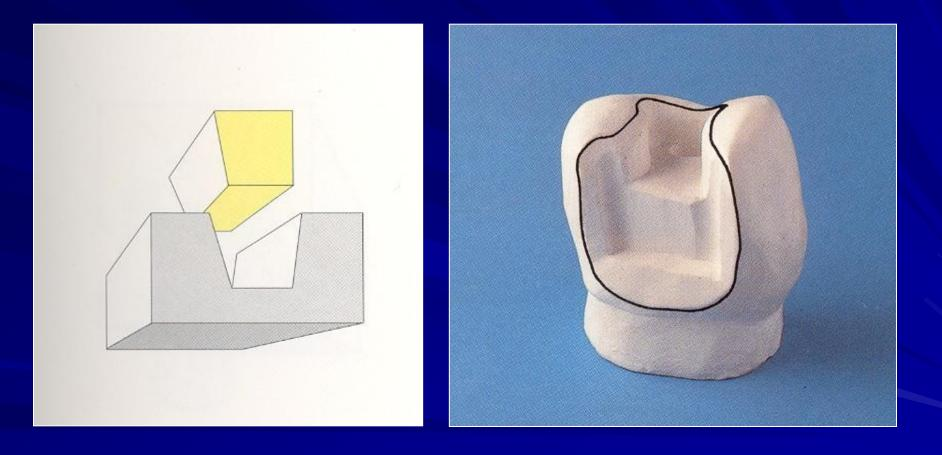
- A big lost of dental tissues
- Big interdental spaces
- Next to the crowns and bridges made of metal alloy

Crown inlays


Contra - indication

- 1. Too small shallow (flat) cavities
- 2. High caries risk
- 3. Frontal area (metallic)

Inlay

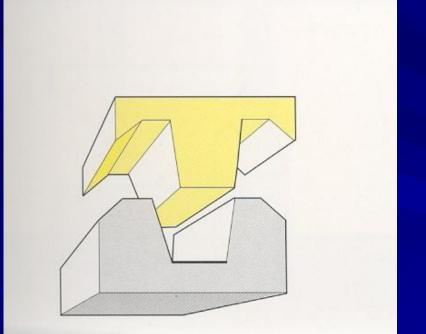


Onlay






Overlay






Partial crown



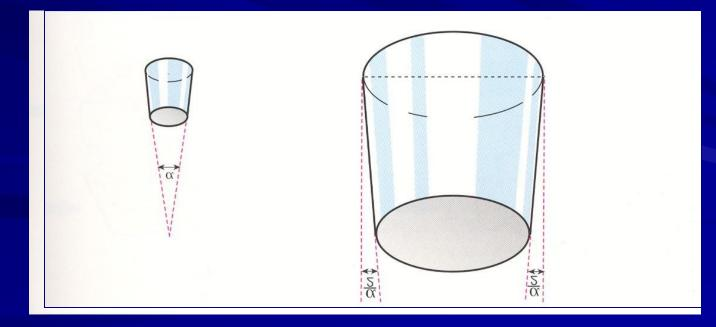


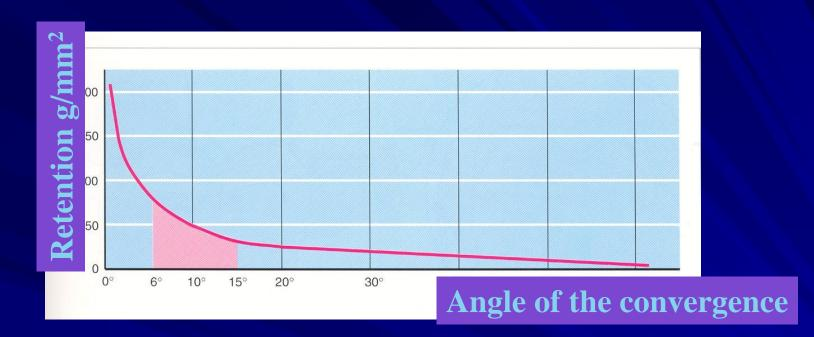


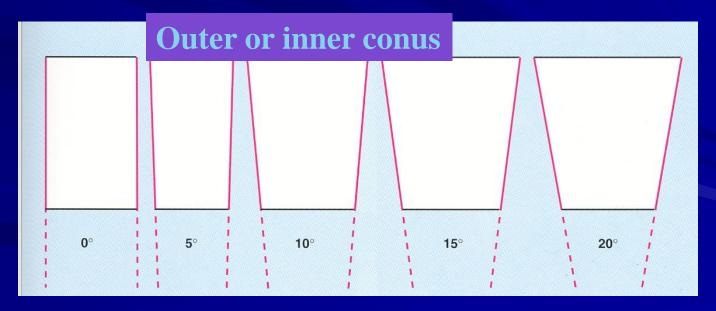
Retention of rigid fillings

Whitstand capability against axial forces:

Geometry of the preparation Quality of the luting material (facilitating shape)







Rau G. 1994

Retaining areal

Surface of contact

Rigid filling Inlay or crown (internal, outer, combined)







Stability of rigid fillings

Whitstand capability against horizontal

forces

Angle of convergence Axial length contact surface



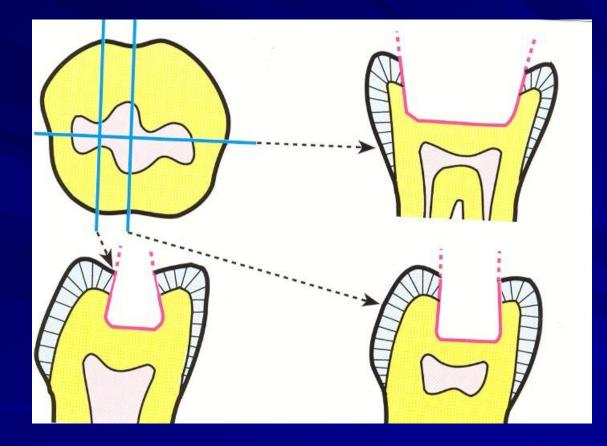


Basic rules of cavity preparation

➢ Box

No undercuts

Light divergence of the walls (facilitating shape)




<u>Box</u>

Undercuts Simple box Facilitating form

Direct method

Indirect method

Direct method



Direct modellation in the mouth Special wax – casting wax, (special polymers) Sprue pin Investment Method of the lost wax

Direct method

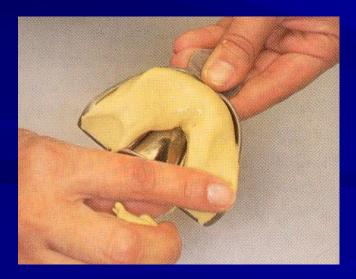
Central cavities (class I., classs V.)

Root canal inlays

Indirect method

Taking of the impression Model Modellation of the casting wax, (special polymers) Sprue pin Investment Method of the lost wax

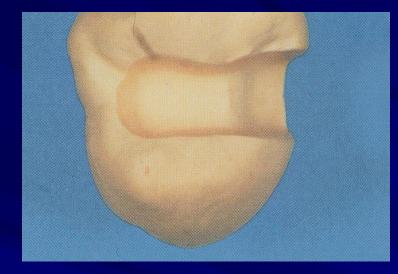




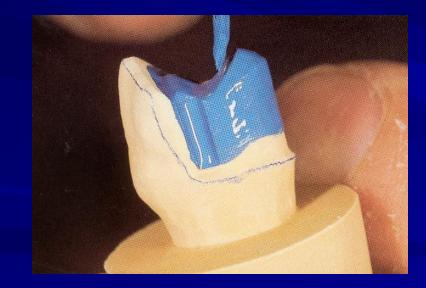




















Aesthetic inlays – composite materials, ceramics



Special procedure



Indirect method always







Root canal inlay Root canal filling Root post Core Root Crown

Root canal inlay

Indication :

Restoration for teeth with lost crown (cca 2/3 of the crown) It is anchored in the root canal (the tooth must be endodontically treated) The coronal part is formed as a stump for the crown

It enables to treat this teeth with crown

Contraindication

- Teeth that cannot be treated endodontically
- Decay of the root or coronal part of the crown
- Less than 1mm hard dental tissues supragingivally
- Destruction of root canal walls circulary


Root canal inlay - preparation

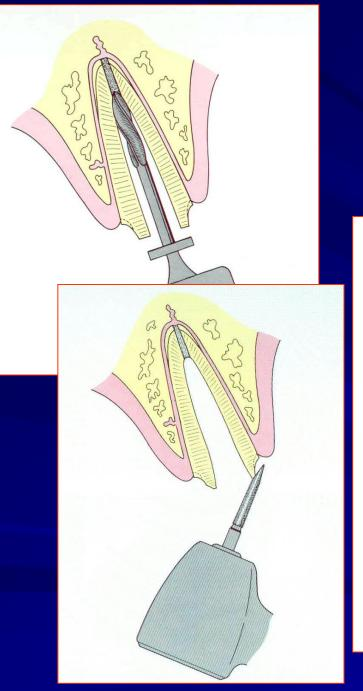
Removal of the root canal filling (2/3), 4 mm of the root canal filling must be left.
 The third rule

Gates, Peeso – Largo,

Beutelrock – these burs has <u>"flame form"</u>

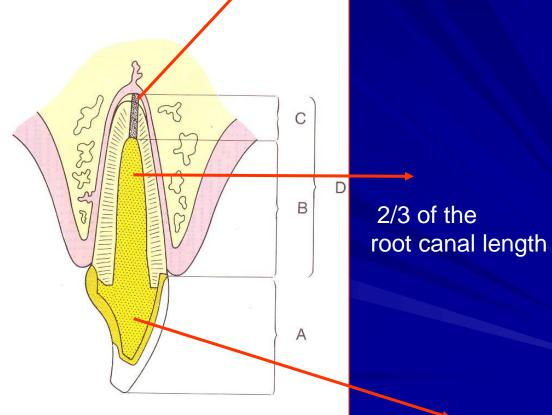




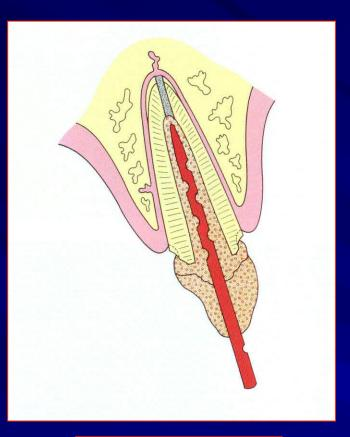


Preparation

4mm at least



1/4 of the total length





Direct method

Isolation

Modellation – casting wax, heated, flowing

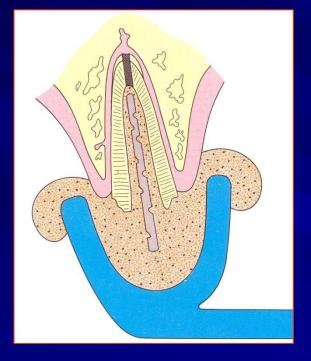
Sprue pin with reservoir

Sprue cone

Investment

Lost wax method

(burntout in the special oven)



Indirect method

Impression

Model

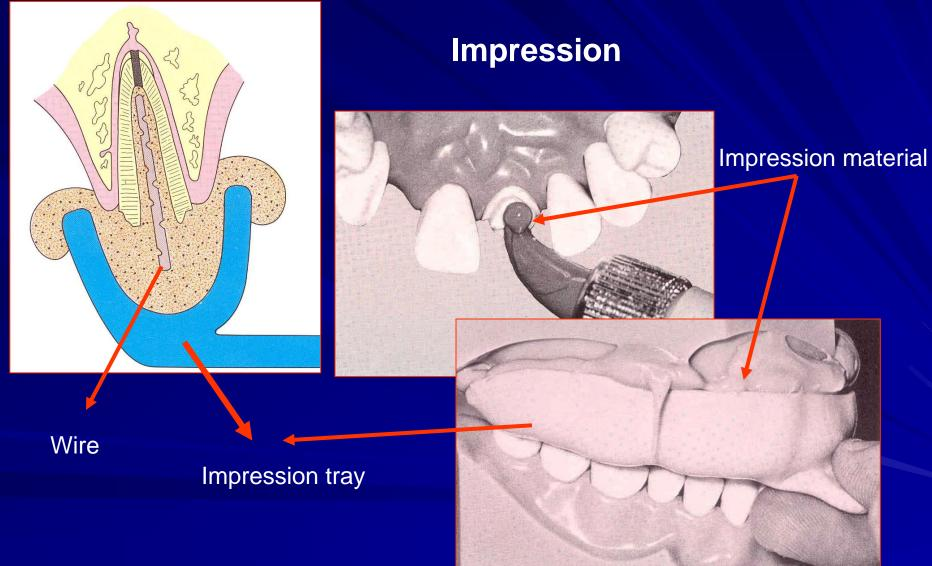
Modellation – casting wax, heated, flowing

Sprue pin

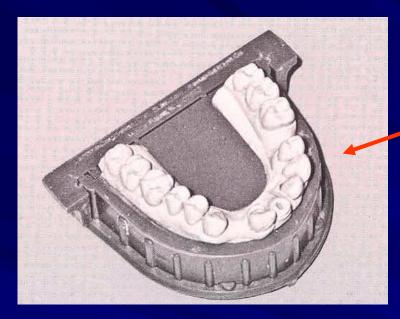
Investment

Lost wax method

(burntout in the special oven)



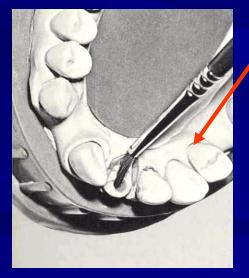
Indirect method

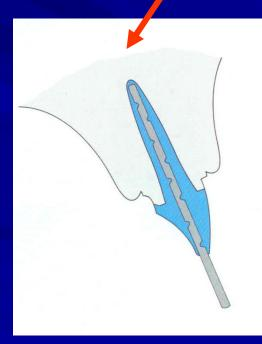


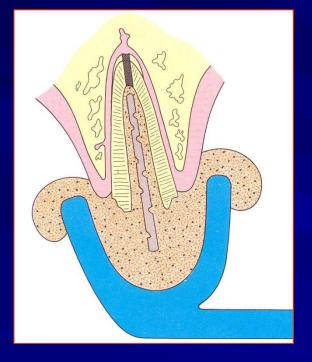


Insulation

Modellation







Indirect method

Impression

Model

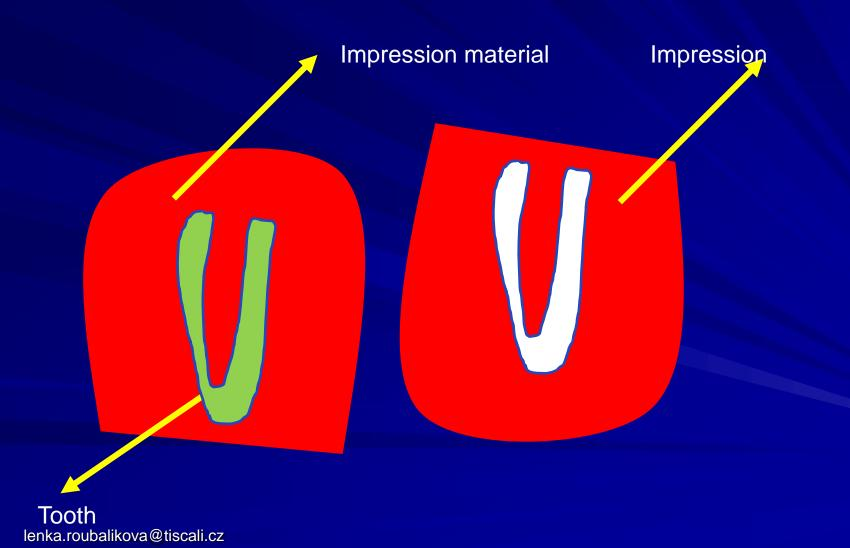
Modellation – casting wax, heated, flowing


Sprue pin

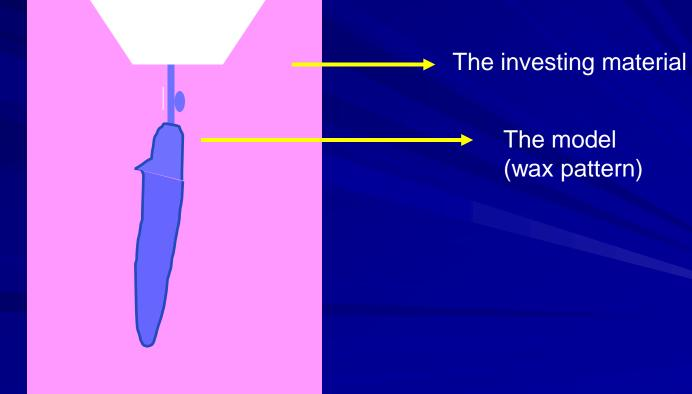
Investment

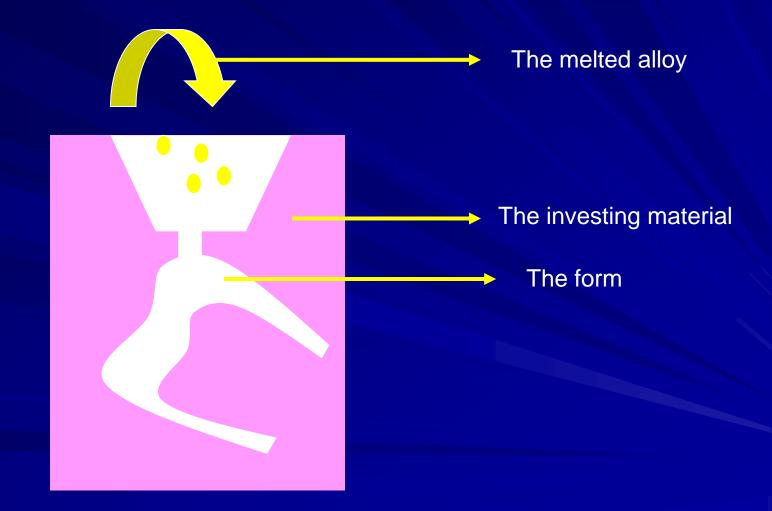
Method of the lost wax

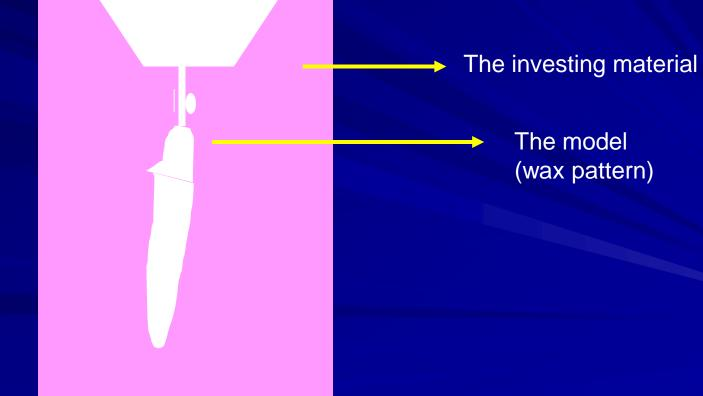
(burntout in the special oven)

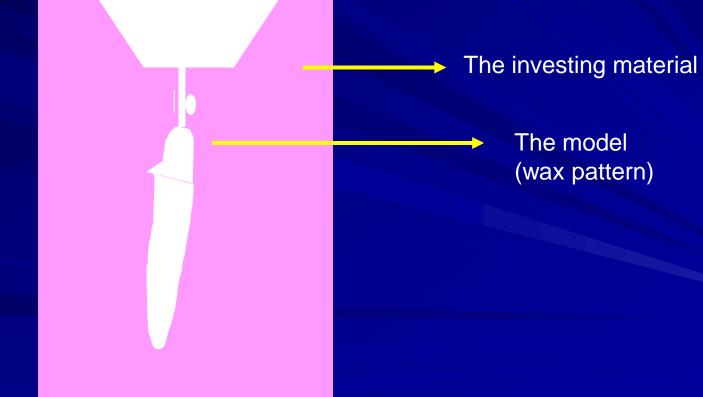















lenka.roubalikova@tiscali

Final product



Cementation

Zinkoxid phosphate cement
Lentulo
Vaseline

Removal of access of the cement

