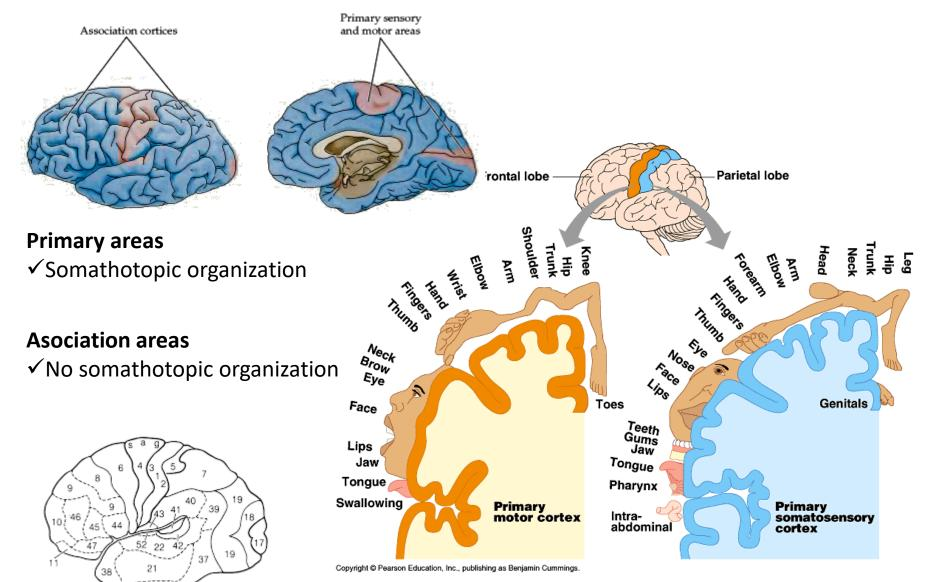


Neocortex II

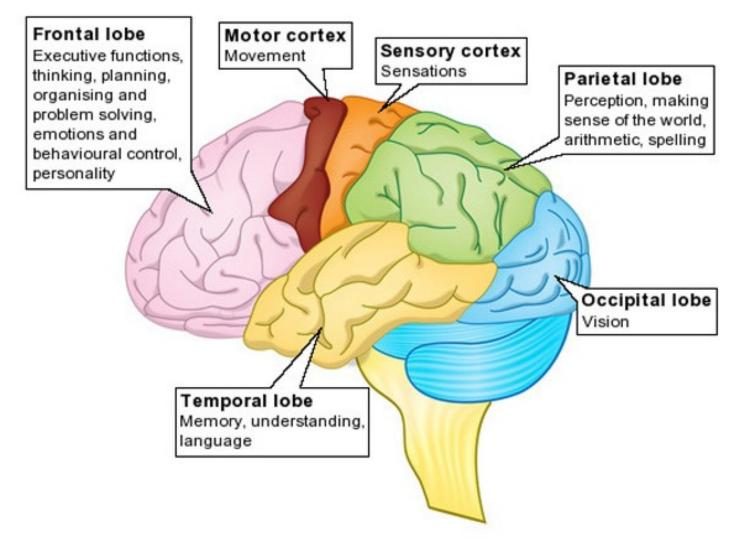
Brain Cortex



20

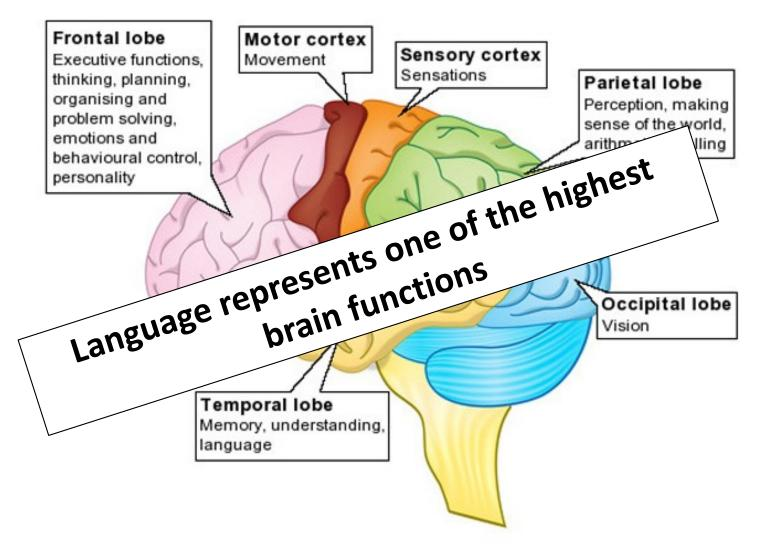
http://www.emunix.emich.edu

Brain Functions



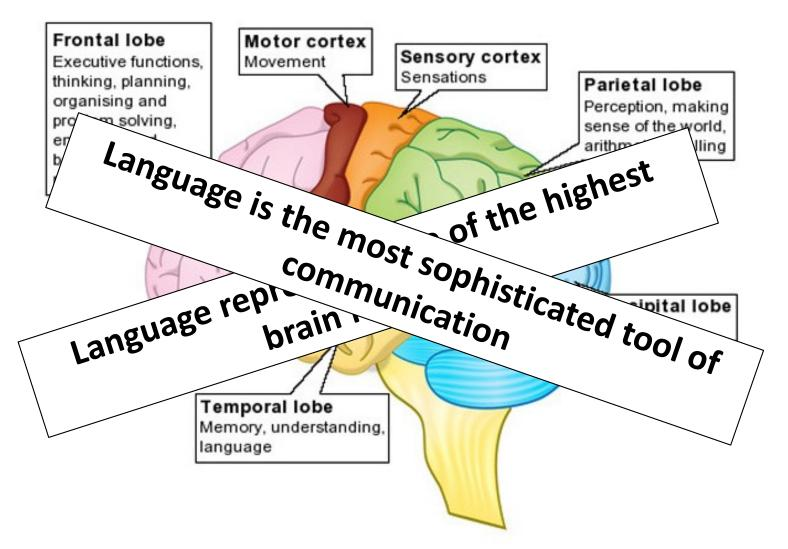
http://www.modernfamilyideas.com

Brain Functions



http://www.modernfamilyideas.com

Brain Functions



http://www.modernfamilyideas.com

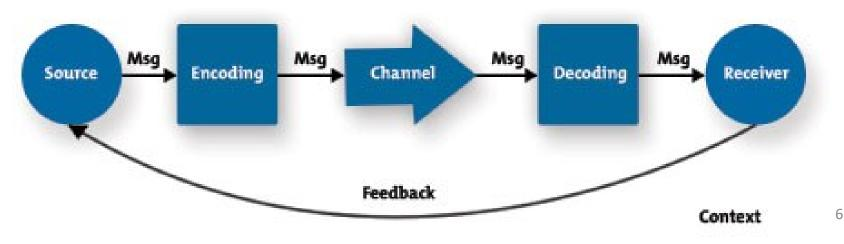
Communication

- Signal exchange
 - ✓ Smell
 - ✓ Visual
 - ✓ Acoustic

- Encoding
 - ✓ Simple body size
 - ✓ Complex dance of the honey bee

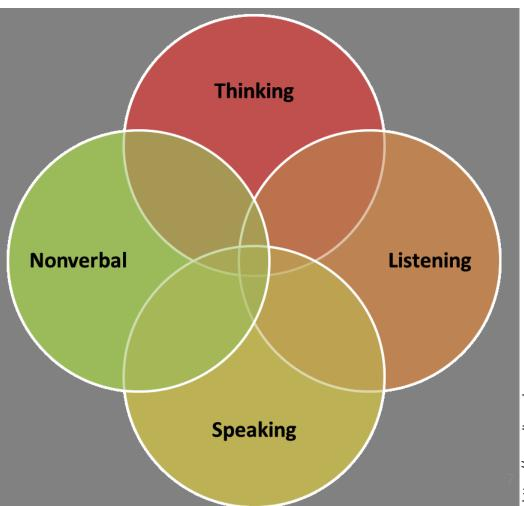
- Between individuals of
 - ✓ Same species
 - ✓ Different species

https://www.mindtools.com/media/Diagrams/CommunicationsProcess.jpg



Communication in human society

- Non-verbal
 - Hard to control
 - Influence of limbic
- Verbal
 - Fully controllable
 - Neocortex



https://s-media-cacheak0.pinimg.com/originals/93/dc/42/93dc42 40059a0635eed4d672c98c343c.png

- The most sophisticated tool of communication
- Language is characteristic that defines the human species
 - No human society without language
 - No other species that have a language
- Language was a precondition for development of complex society and development of culture



8

- The ability to acquire and use complex systems of communication, particularly the human ability to do so
- Complex hierarchic code



http://parsleysinmissions.org/images/postimages/language.jpg

- The ability to acquire and use complex systems of communication, particularly the human ability to do so
- Complex hierarchic code
- ➢ Syllable
 - Unit of organization for a sequence of speech sounds



http://parsleysinmissions.org/images/postimages/language.jpg

- The ability to acquire and use complex systems of communication, particularly the human ability to do so
- Complex hierarchic code
- ➢ Syllable

Unit of organization for
 a sequence of speech sounds

> Word

- Symbol with a meaning



http://parsleysinmissions.org/images/postimages/language.jpg

- The ability to acquire and use complex systems of communication, particularly the human ability to do so
- Complex hierarchic code
- ➢ Syllable
 - Unit of organization for
 a sequence of speech sounds
- ➢ Word
 - Symbol with a meaning



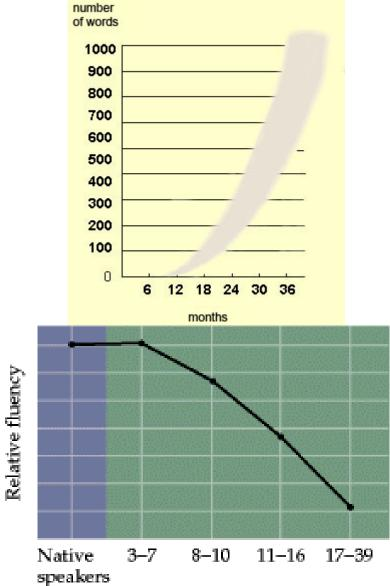
http://parsleysinmissions.org/images/postimages/language.jpg

Sentence

- A group of words organized according to the rules of syntax

Learning to speak

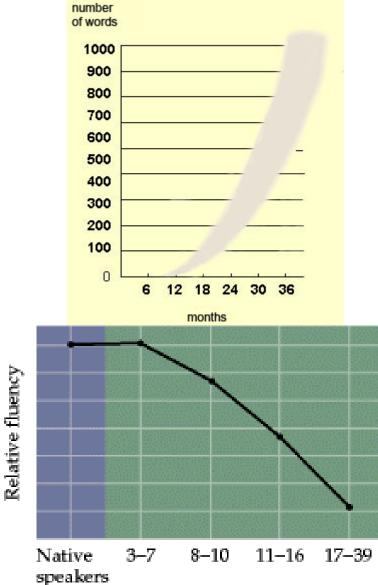
٠



- Learning to speak takes a long time period
 - Understanding "sensoric"
 - Speaking "motor action"

13

Age of arrival (years)

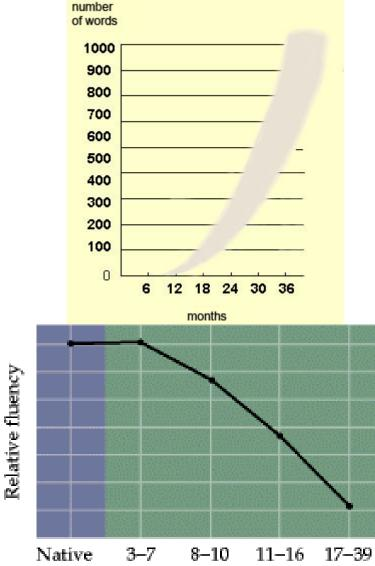


Age of arrival (years)

Learning to speak

- Learning to speak takes a long time period
 - Understanding "sensoric"
 - Speaking "motor action"
- 7.-12. month baby begins to understand simple orders
- 1. year baby uses a couple of words
- 2.-5. years baby maters syntax rules
 - 6. years child uses around 2500 words

14



Learning to speak

- Learning to speak takes a long time period
 - Understanding "sensoric"
 - Speaking "motor action"
- 7.-12. month baby begins to understand simple orders
- 1. year baby uses a couple of words
- 2.-5. years baby maters syntax rules
 - 6. years child uses around 2500 words

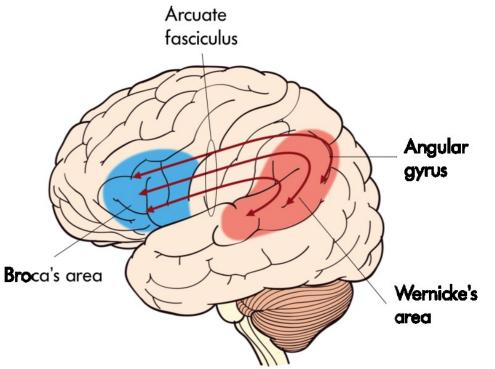
Adult vocabulary

- Active: 3000 -10 000 words
- Passive: 3-6x higher than active v.

speakers

Age of arrival (years)

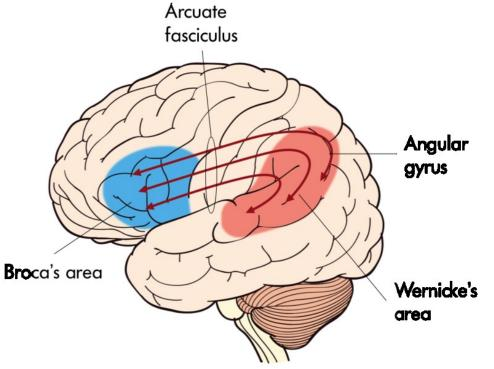
Language areas



There are two main language areas

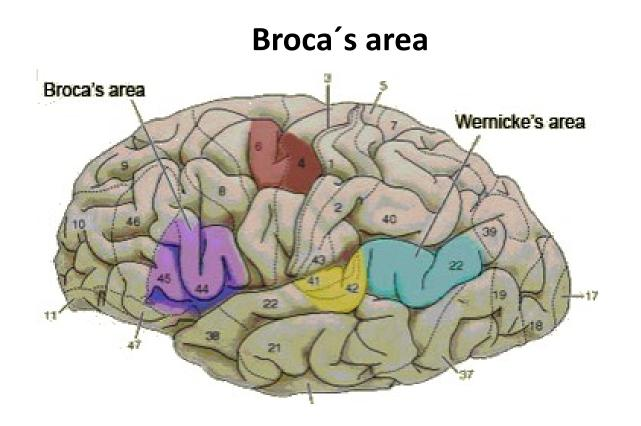
- Broca's area (motor)
 - \checkmark Close to motor cortex
- Wernicke´s area (sensor)
 - ✓ Close to auditory cortex
- Fasciculus arcuatus

Language areas



- Broca´s aphasia
 - Motor, expressive
 - Comprehension preserved, speach unarticulated
- Wernicke´s aphasia
 - ✓ perceptive, sensor
 - Comprehension damaged, speech fluent, but not meaningful
- There are two main language areas
- Broca´s area (motor)
 - Close to motor cortex
- Wernicke´s area (sensor)
 - ✓ Close to auditory cortex
- Fasciculus arcuatus

- Conduction aphasia
 - ✓ Damage of fasc. arcuatus
 - ✓ Speech fluent, comprehension preserved
 - ✓ Problem with repeating words and sentences
- Dysarthria
 - Problem with articulation
 - ✓ For example, damage of vocal cord ... ¹⁷



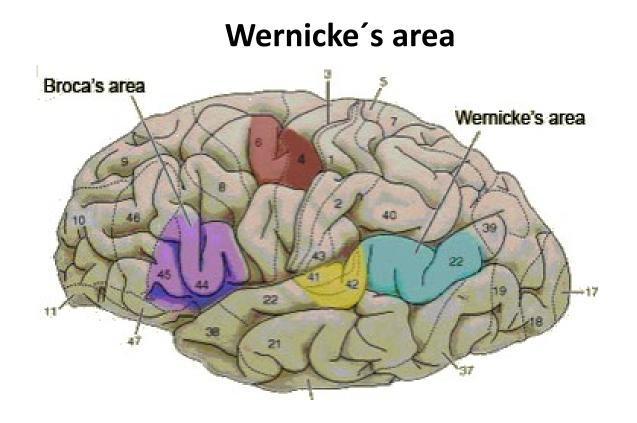
Area 45

✓ Semantic processing

"selection and manipulation with appropriate words"

Area 44

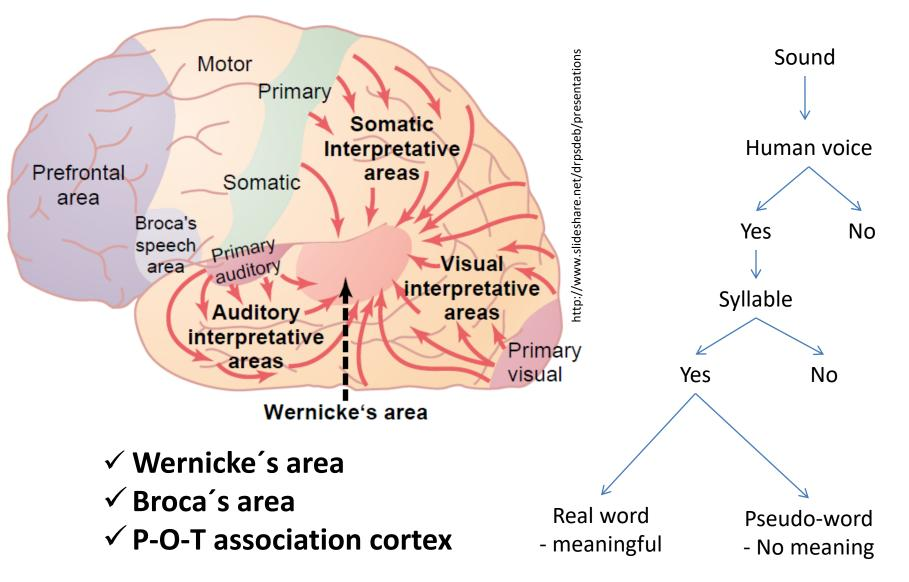
Phonological processing and language production
 "selection and activation of particular motor centers"

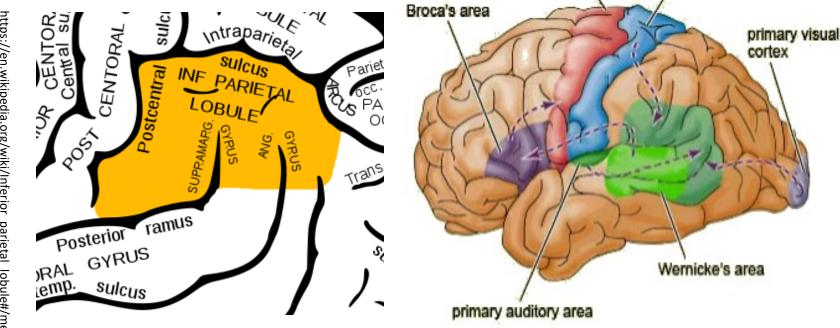


Area 22

- Three subdivisions
 - 1. The first responds to spoken words (including the individual's own) and other sounds
 - 2. The second responds only to words spoken by someone else but is also activated when the individual recalls a list of words.
 - 3. The third sub-area seems more closely associated with producing speech than with perceiving it 19

Algorithm of sound processing





Gyrus supramarginalis (Area 40)

✓ Phonological and articulatory processing of words

Gyrus angularis (Area 39)

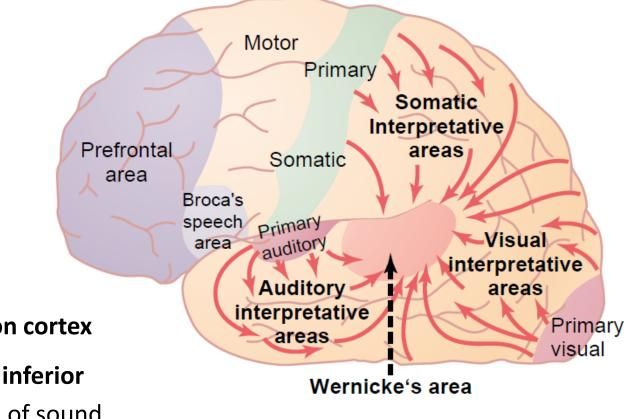
Semantic processing

Rich communication with Broca's and Wernicke's areas (triangular communication)

Integration of auditory, visual and somatosensory information

http://www.slideshare.net/CsillaEgri/presentations

Integration of auditory, visual and somatosensory information



P - O - T association cortex

- Interpretation of sound
- Interpretation of visual signal
- Interpretation of somatosensation
- Interpretation of spoken/read word



- Late evolutionary as well as ontogenic development
- Fully developed at the age of 5 6 years
 - Children usually cannot "activelly" read before this age (understand the meaning of the text which he/she reads)

- Late evolutionary as well as ontogenic development
- Fully developed at the age of 5 6 years
 - Children usually cannot "activelly" read before this age (understand the meaning of the text which he/she reads)
- The language functions are also involved in complex "inner" categorization
- The language ("both spoken and inner") enabled development of complex (abstract) thinking and development of culture

- Late evolutionary as well as ontogenic development
- Fully developed at the age of 5 6 years
 - Children usually cannot "activelly" read before this age (understand the meaning of the text which he/she reads)
- The language functions are also involved in complex "inner" categorization
- The language ("both spoken and inner") enabled development of complex (abstract) thinking and development of culture
- The human society development is linked to information technology development
 - ✓ Spoken language
 - ✓ A system of writing
 - ✓ Printing
 - ✓ Internet

Language functions lateralization

- Broca's and Wernicke's area is localized in the left hemisphere in 97% of people
- Localization of B-W areas is not fully linked to left/right hand lateralization
 - ✓ 90% of people are right handed
 - \checkmark 95% of right handed people have B-W area in the left hemisphere
 - ✓ The majority of left handed people has B-W areas also in left hemisphere

Language functions lateralization

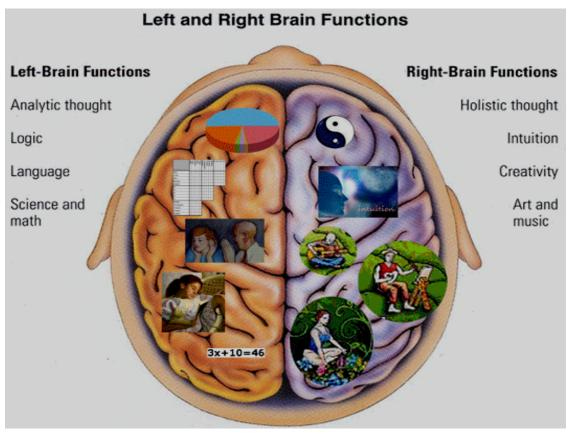
- Broca's and Wernicke's area is localized in the left hemisphere in 97% of people
- Localization of B-W areas is not fully linked to left/right hand lateralization
 ✓ 90% of people are right handed
 - ✓ 95% of right handed people have B-W area in the left hemisphere
 - ✓ The majority of left handed people has B-W areas also in left hemisphere
- Some scientists suggest that the left hemisphere dominance for language evolved from this hemisphere's better motor control
- The language specialization develops in the left hemisphere, which matures slightly earlier

Right hemisphere language functions

 Non-verbal aspect of language

> ✓ Prosody – intonation, stress...

- Non-literal language aspects
 ✓ Irony
 ✓ Metaphors
- Understanding to discourse
 / complex speech
 - ✓ Lecture, discussion



http://www.slideshare.net/drpsdeb/presentations

Women and language

- Females' speech is more fluent
 - they can pronounce more words or sentences in a given amount of time

Women and language

- Females' speech is more fluid
 - they can pronounce more words or sentences in a given amount of time
- Women have the reputation of being able to talk and listen while doing all sorts of things at the same time
- Women language is more widespread in both hemispheres while in men more left lateralized
 - more nerve fibers connecting the two hemispheres of their brains, which also suggests that more information is exchanged between them.

Women and language

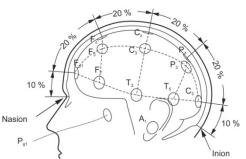
- Females' speech is more fluid
 - they can pronounce more words or sentences in a given amount of time
- Women have the reputation of being able to talk and listen while doing all sorts of things at the same time
- Women language is more widespread in both hemispheres while in men more left lateralized
 - more nerve fibers connecting the two hemispheres of their brains, which also suggests that more information is exchanged between them.
- The males' higher levels of testosterone, which delays the development of the left hemisphere
 - 4 times more boys than girls suffer from stuttering, dyslexia

Functional diagnostic methods

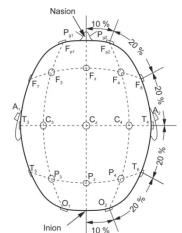
- Detection of electrical activity
 - Higher neuronal activity higher electrical activity
 - Electroencephalography (EEG)
- Detection of regional blood flow
 - Higher neuronal activity increased blod flow
 - Single photon emission tomography (SPECT)
 - Positron emission tomography (PET)
 - Functional magnetic resonance imaging (fMRI)

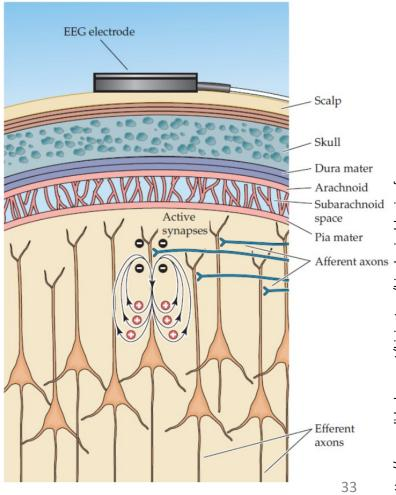
EEG

- Detection of neuronal electrical activity
- monopolar arrangement:
 - active electrode
 - indifferent electrode
 - = referential recording
- bipolar recording
 - lead (channel)
 - ground electrode
- EEG voltage in microvolts (*vs.* in mV in neurons)



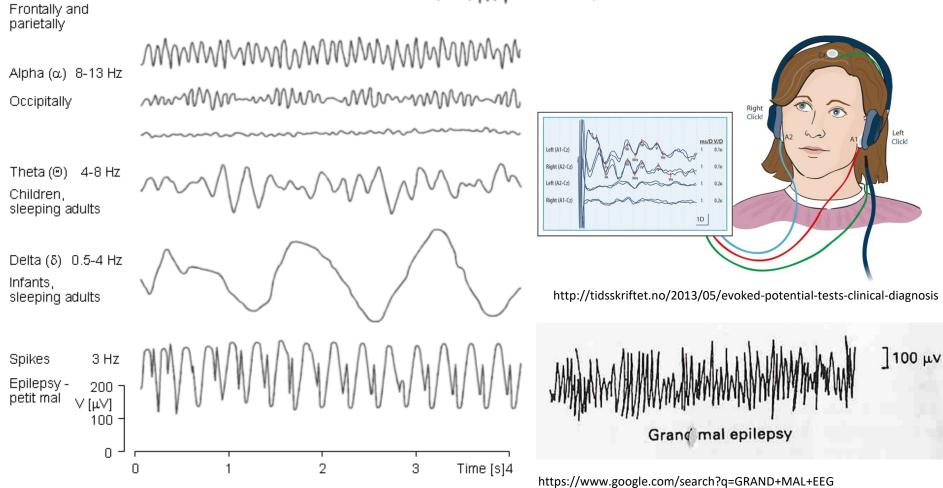
http://www.mdpi.com/sensors/sensors-12-01211/article_deploy/html/images/sensors-12-01211f1-1024.png







Evoked potentials



http://www.slideshare.net/akashbhoi12/eeg-53489764

Beta (β) 13-30 Hz

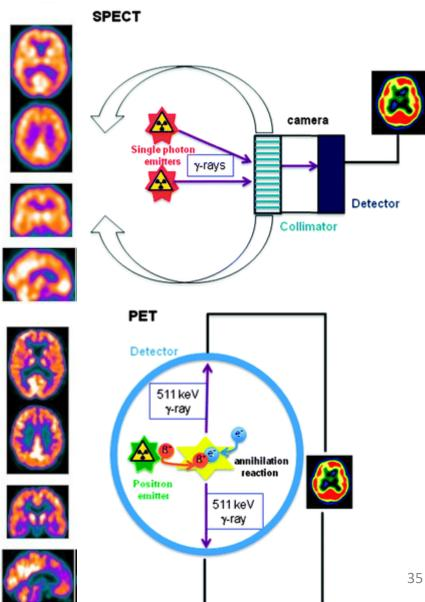
https://www.google.com/search?q=GRAND+MAL+EEG &source=lnms&tbm=isch&sa=X&ved=0ahUKEwjyr82I m6veAhUliaYKHfquClkQ_AUIDigB&biw=1222&bih=574 #imgrc=nCNGCX88H3K7ZM:

34

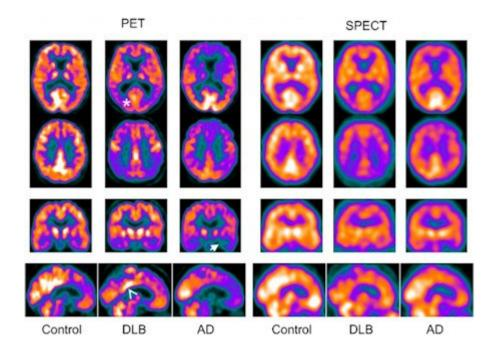
http://pubs.rsc.org/services/images/RSCpubs.ePlatform.Service.FreeContent.ImageService.svc/Ima geService/Articleimage/2013/CS/c3cs60086f/c3cs60086f-f4.gif

PET a SPECT

- Injection of radionuclide labeled substances
- Short half live of radionuclide
 - Necessary to prepare shortly before application
 - Nuclear medicine department
- SPECT
 - Single photon emission computer tomograhy
 - radionuclide is the source of gamma rays
 - Low resolution (around 1 cm)
- PET
 - Positron emission tomography
 - radionuclide is the source of positrons
 - Positron annihilation produces two gamma photons – higher resolution (around 2mm)

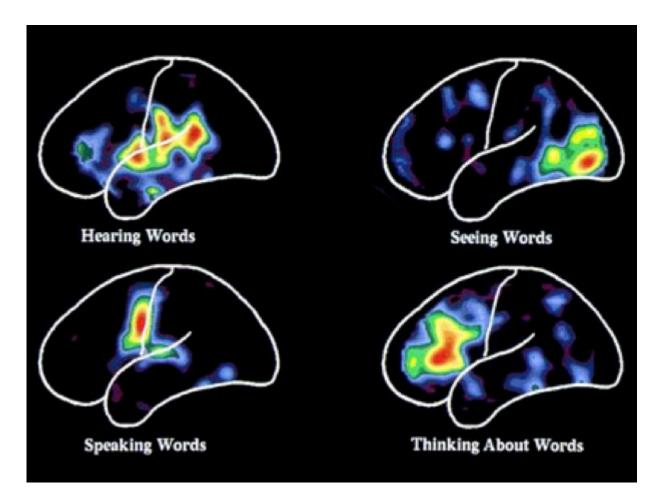


PET and SPECT resolution



http://www.auntminnie.com/user/images/content_images/sup_mol/2014_11_13_1 7_25_44_197_JNM_PET_SPECT_Alz_DLB_images_450.jpg

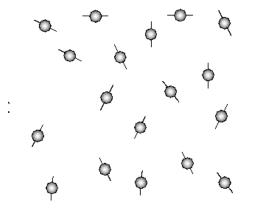
Functional regions of te brain

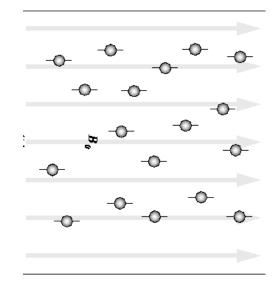


http://www.chroniclebooks.com/blog/wp-content/uploads/brain-scan.png

fMRI

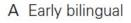
- Different atoms (nuclei) have various magnetic properties when exposed to strong magnetic field
- Hydrogen
- fMRI uses different magnetic properties of oxy- and deoxyhemoglobin
- reduced hemoglobin becomes paramagnetic, change the signal emitted by blood, we can measure the amount of oxy- and deoxyhemoglobin as an indicator of the blood flow
- High resolution (up to1mm)
- No radiation

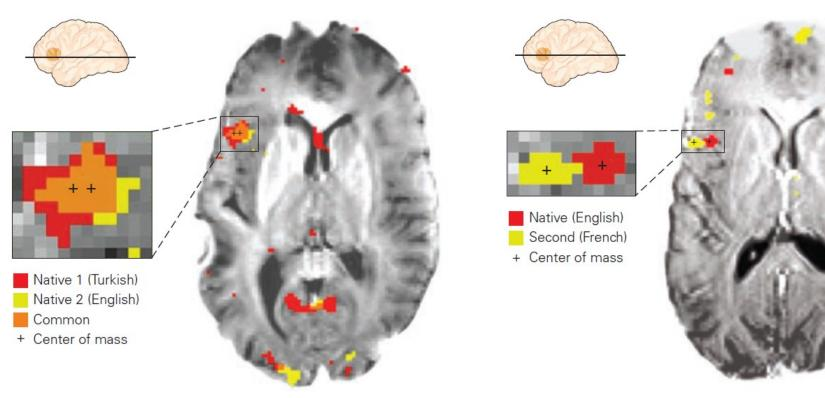




fMRI

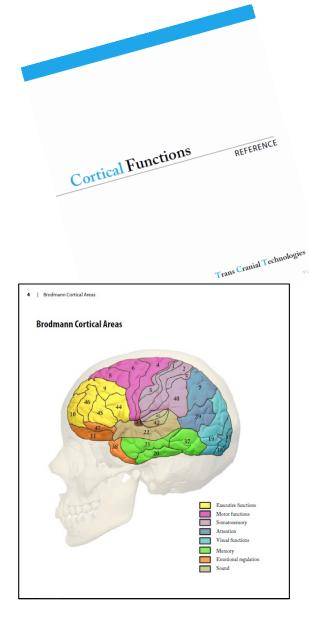
B Late bilingual





Kim, K. H. S., Relkin, N. R., Lee, K.-M. & Hirsch, J. Distinct cortical areas associated with native and second languages. *Nature* **388**, 171–174 (1997).

39



12 | Brodmann Cortical Areas

Area 4 – Primary Motor Cortex

The human primary motor cortex is located on the anterior wall of the central sulcus. It also extends anteriorly out of the sulcus partly onto the precentral gyrus. Anteriorly, the primary motor cortex is bordered by a set of areas that lie on the precentral gyrus.

Clinical significance

Lesions of the precentral gyrus result in paralysis of the contralateral side of the body (facial palsy, arm-/ leg monoparesis, hemiparesis).

Notes

According to functional neuroimaging techniques area 4 participates in three different groups of functions: Motor, somatosensory, and "others" ("verbal encoding during a non-semantic process", "attention to action", and "motor memory for visual landmarks").

Motor function is the traditional function, and occasionally it has been reported that the primary motor cortex reacts to sensory stimulation. Nonetheless, in these cases the primary motor activation is found in addition to a more extensive pattern of activation, obviously including sensory areas; that is, area 4 may some times be included in a brain circuitry supporting sensory perception; area 4 activation may reflect in those cases the implicit representation of a potential movement.

This implicit representation of movements can also account for "attention to action" and "motor memory".

The participation in "verbal encoding during a nonsemantic process" is probably tangential, considering that it becomes activated (in addition to frontal and

<u>https://www.trans-</u> cranial.com/local/manuals/cortical <u>functions_ref_v1_0_pdf.pdf</u>

