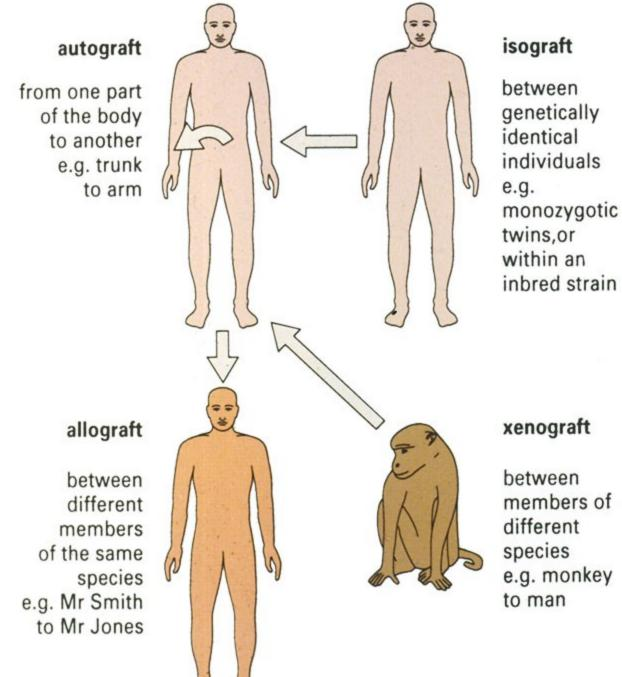
Immunology of transplantation

Types of transplantation

- Autotransplantation within one organism
- Allotransplantation- between one species
- Xenotransplantation- between two different species

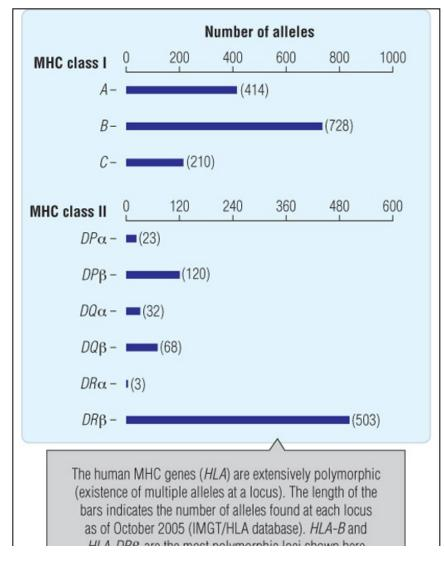


members of e.g. monkey

Success rate of transplantation in humans

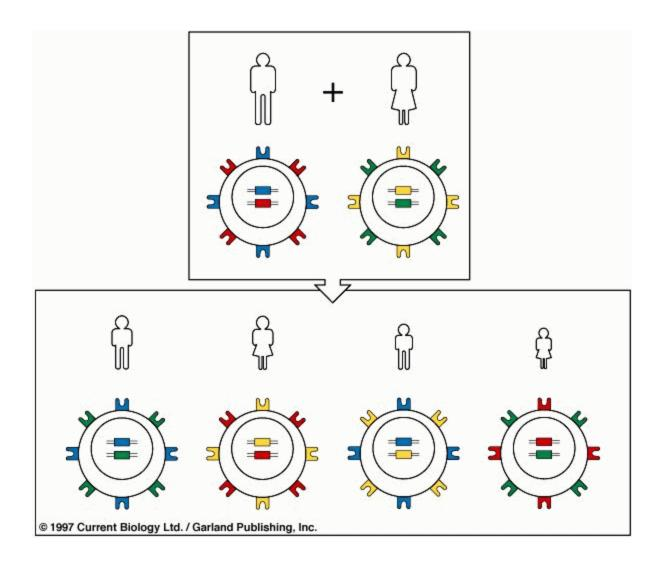
Tissue transplanted	5-year graft survival*	No. of grafts in USA (1999)
Kidney	80-90%	13,429 (12,483)
Liver	40-50%	4698
Heart	70%	2234 (2185)
Lung	30–40%	934 (885)
Comea	~ 70%	~40,000†
Bone marrow	80%	23,500‡

Polymorphism of HLA antigens



© Elsevier. Nairn & Helbert: Immunology for Medical Students 2e - www.studentconsult.com

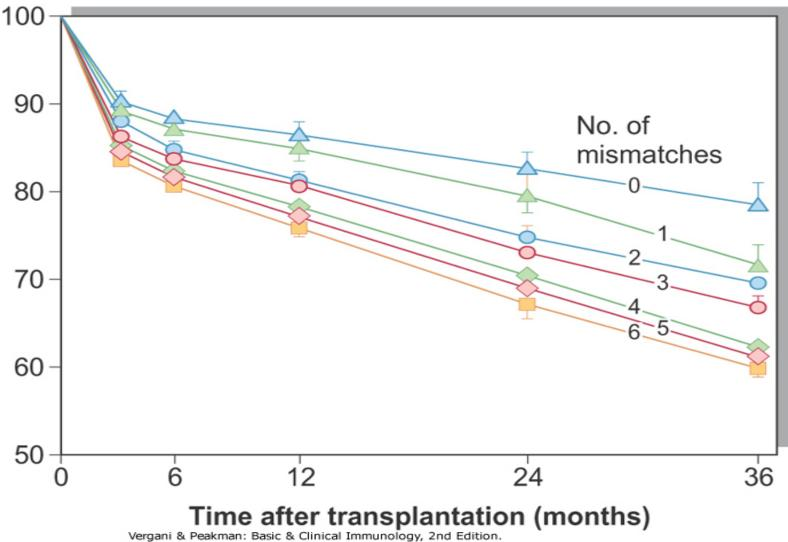
Co-dominant expression of HLA genes



Requirements before solid organ transplantation

- ABO blood groups compatibility
- Negativity of cross match test
- HLA "similarity" (does not play a significant role in heart and liver transplantation)

Effect of HLA-identity on kidney graft survival Graft-survival rate (% total grafts)



Copyright © 2009 by Churchill Livingstone, an imprint of Elsevier, Ltd. All rights reserved.

Cross match test

- Used for detection of recipient's antibodies against donor's antigens (mainly HLA antigens)
- Donor's leukocytes + patient's plasma
- Positivite antibodies bind to leukocytes can be detected e.g. by flow cytometry
- Positivity contraindicates transplantation

Types of graft rejection

- <u>Hyperacute</u> minutes to hours after transplantation. Caused by pre-formed recipient antibodies against HLA antigens of the donor. Irreversible.
- <u>Acute</u> -several days to months after transplantation. Mainly T-cell mediated. Usually reversible by aggressive immunosuppression.
- <u>Chronic</u> years after transplantation.
 Continuous decrease in graft function.
 Irreversible. Mechanism unknown.

The most frequent types of organ transplantation

- Heart
- Kidney
- Liver
- Lungs
- Pancreas
- Cornea
- Many other organs
- Extremities, face...

Hematopoietic stem cells transplantation

- Indications: malignancies, bone marrow failure, primary immunodeficiencies.
- "Whole" bone marrow or separated CD34+ cells can be used.
- The most significant complication: graftversus host reaction (GVHR).
- Optimal HLA-matched donor is required.

Graft-versus host reaction (GVHR)

- Immunological reaction of transplanted T-cells against recipients (HLA) antigens.
- Skin, liver, intestine predominantly affected.
- Milder forms can be treated by immunosuppression, severe forms may be fatal.
- Can be induced by transfusion of non-irradiated blood to immunodeficient patients (primary immunodeficiencies, leukemia...).