

Pharmacotherapy in children, elderly, in pregnant women and in lactation

Alena Máchalová



Overview of factors affecting drug effects

A.Factors related to drug:

Physical and chemical properties Dose Drug form Combination of drugs Food administered together with a drug Repeated administration

B. Factors related to organism:

Age Gender Weight and body constitution Circadian rhytms Pathological state of organism Genotype/fenotype (Race group/ethnic group)





Administration of medicinal product (MP)

to children to elderly people



Administration of MP to children

A child is not small adult

particularities of PD particularities of PK



Changes of PK of drugs in young age - A

- Higher pH in stomach
- Large surface area/volume ration + thinner skin increased skin absorption



TABLE 59-3 Oral drug absorption (bioavailability) of various drugs in the neonate compared with older children and adults.

Drug	Oral Absorption		
Acetaminophen	Decreased		
Ampicillin	Increased		
Diazepam	Normal		
Digoxin	Normal		
Penicillin G	Increased		
Phenobarbital	Decreased		
Phenytoin	Decreased		
Sulfonamides	Normal		



Changes of PK of drugs in young age - D

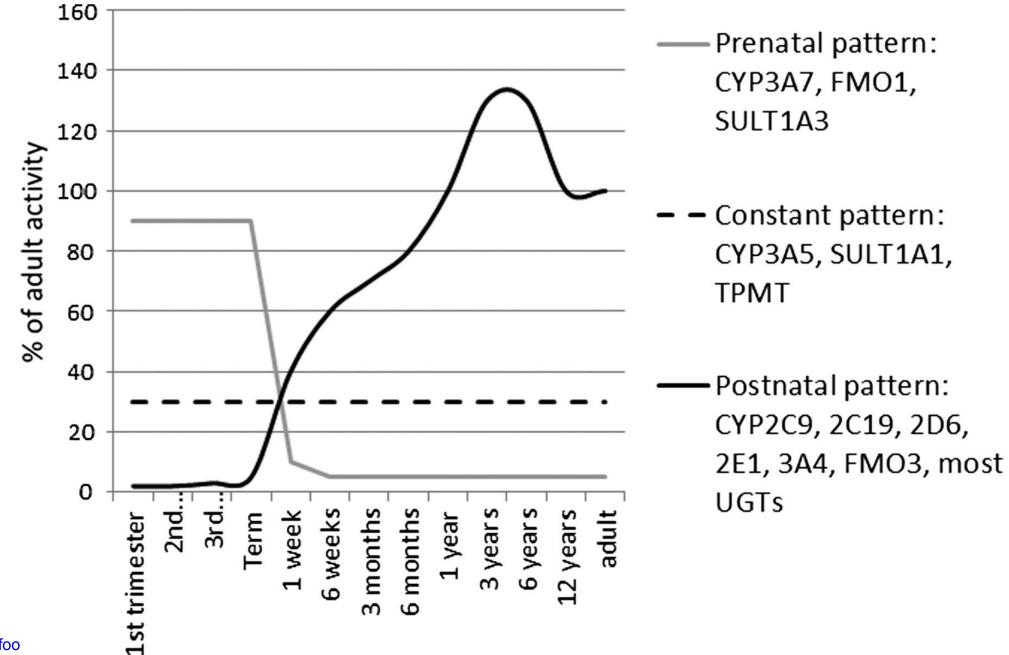
- Higher total body water
- Increase of body fat with age
- Lower plasma proteins in infants
- Unfinished development of HEB
- \rightarrow increased Vd
- \rightarrow obese children higher risk in drugs not distributed into fat
- \rightarrow higher distribution and lower peak concentrations of protein-bound drugs



Changes of PK of drugs in young age - M

- The most complex difference between adults and children
- Activity of CYP begins in foetus and increases with age (in 2 y exceeds adult levels)
- Glucuronidation takes at least 3 years to mature
- Liver blood flow is relatively higher
- \rightarrow higher first pass effect
- \rightarrow without adjustment of dose and dosing intervals there is a risk of cummulation and toxicity especially in newborns







9 Define foo

Changes of PK of drugs in young age - E

- Decreased GF, but still is more advanced than TS
- Decreased TS (aminoglycosides!!)

 \rightarrow preterm infants develop renal excretion pathways more slowly than term neonates



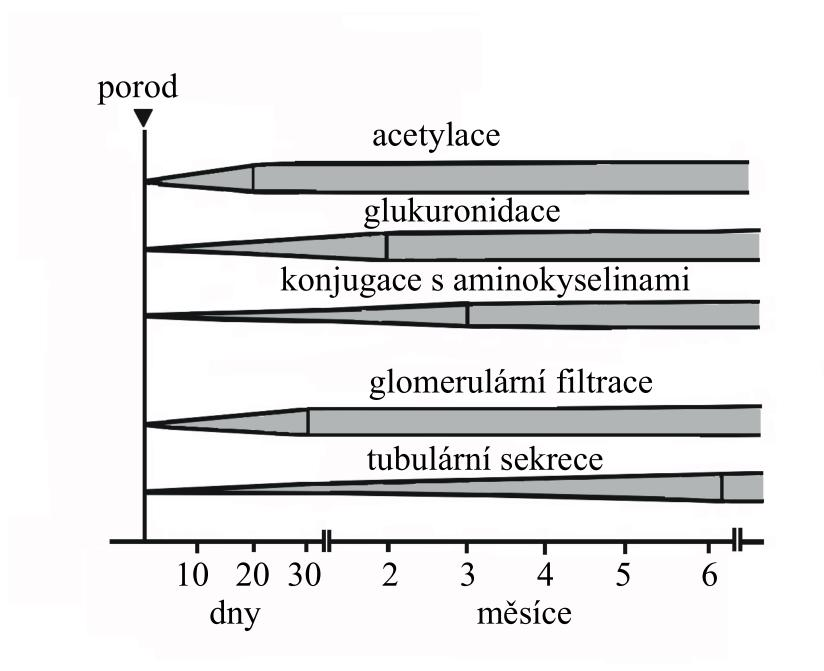


TABLE 59-4 Comparison of elimination half-lives of various drugs in neonates and adults.

Drug	Neonatal Age	Neonates t _{1/2} (hours)	Adults t _{1/2} (hours)
Acetaminophen		2.2-5	0.9-2.2
Diazepam		25-100	40-50
Digoxin		60-70	30-60
Phenobarbital	0-5 days	200	64-140
	5-15 days	100	
	1-30 months	50	
Phenytoin	0-2 days	80	12-18
	3-14 days	18	
	14-50 days	6	
Salicylate		4.5-11	10-15
Theophylline	Neonate	13-26	5-10
	Child	3-4	



Changes of PD in children

Antihistamins:

In adult patient sedation (sleppines, tiredness) In children excitation (cramps)

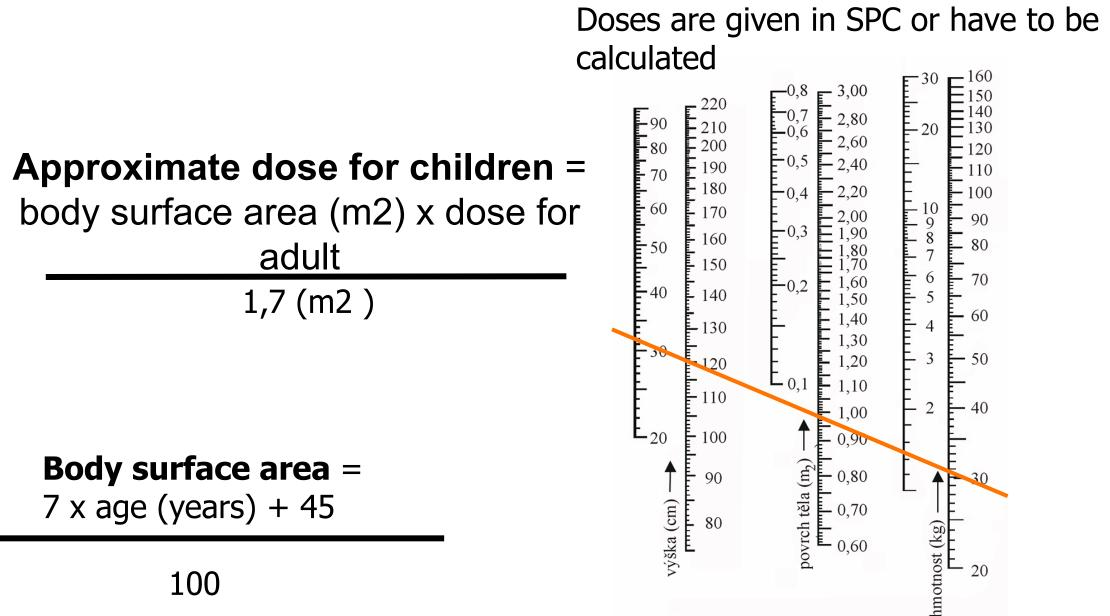
<u>Chloramphenicol</u> – gray baby syndrome

Salicylates – Reye syndrome

Barbiturates - paradoxical reaction (excitation, agressivity)



Administration of MP to children





Administration of MP to old people

Seniors represent 14% of population but use 35% of drugs "Young" senior 60 – 64y 83% use medicines "Middle" senior 65 – 74y..... 89% use medicines "Old" senior above 75y..... 91-98% use medicines

Avarage amount of used preparations increase with age Ambulant seniors 4-6 Hospitalised 5-8 prep



Administration of MP to old people

- physiological changes (organs lose their functional reserve)
- worse adaptability to changes in inner or external conditions
- polymorbidity (concomitant diseases or cause-effect chain)
- polypragmasia (administration of many drugs together, risk of drug interactions is increasing)
- higher incidence and severity of adverse effects



Characteristics of morbidity in old age

- Microsymptomatology asymptomatology (lack of typical symptoms – fever, leucocytosis, silent AMI)
- Mono(oligo)symptomatology (tachyfibrillation in thyreotoxicosis)
- Non-specific symptoms (tiredness, loss of appetite, weightloss)
- Syndrom of secondary impairment (symptoms of another organ than which is the cause of disease e.g. disease of kidney leads to delirant state)
- Cascade reaction (chain of diseases)
- Atypic reactions to drugs



Changes of PD in old age

Very variable Tissue hypoxia Dysfunction of regulatory mechanisms Change of sensibility of target structures

= hyperergic or paradoxical reactions



Changes of PD in old age - examples

ATB aminoglycosides:

lower doses in case of lower GF (correction according to CL CR)

Antihypertensives:

orthostatic hypotension, psychical alternations (confusion)

Anticoagulants:

bleeding from GIT (decreased absorption of vitamin K and decreased synthesis of prothrombin)

NSAID:

in 25% hematemesis

Anticholinergic drugs:

higher toxicity, depression, confusion



The most often mistakes in prescription in old age

underprescribing

not prescribing drugs with proven benefit (statins, AD, ACE-I)

overprescribing

drugs which are not indicated (hypnotics, BZD, peripheral vazodilatants, nootropics

• "imperative drugging"

prescribing drugs for each disease per se

- prescription with risk of interactions
- prescription of drugs with **risky profile**

drugs CI due to comorbidities (β -blockers + COPD)



Drugs not suitable in old age

Mark H. Beers, 54, Expert on Drugs Given to Elderly, Dies Feb 28, 2009

Beers' List — Potentially Inappropriate Medications for the Elder

Fick DM, Cooper JW, Wade WE, Waller JL, Maclean JR, Beers MH. Updating the Beers criteria for potentially inappropriate medication use in older adults: results of a US consensus panel of experts. Arch Intern Med. 2003;163:2716-2724





Women are in general more sensitive to effects of some drugs, e.g. because of lower weight, but also of lower CL (olanzapine)

Specific periods are: menstruation gravidity lactation menopause



Pregnancy

- slowed stomach and intestinal motility
- increased volume of plasma
- body water can be raised by up to 8 litres
- occupancy rate of plasma proteins by hormones,
- relative hypoalbumineamia
- increased blood flow through kidneys and increase of GFR
- changed liver enzymes activity (some stimulated, some inhibited)



Safety of medication in pregnancy

Consider

- Dose
- Lenght of therapy
- Ability of drug to cross placentar barrier
- Ability of the baby to eliminate the drug
- Cummulation of the drug in the baby or in the water
- Period of gestation when the drug is administered



Safety of medication in pregnancy

- **1) Period of implantation** all or nothing (14 days)
- Organogenesis the most sensitive period to teratogenic effects of drugs (till 12th week)
- 3) Fetal period relatively safer when considering teratogenic effects, but risky in toxic eff.
- 4) Last month of gravidity long acting drugs can affect newborn !
- 5) Lactation



FDA Pharmaceutical Pregnancy Categories			
Category A	Adequate and well-controlled human studies demonstrate no risk.		
Category B	Animal studies demonstrate no risk, but no human studies have been performed. OR Animal studies demonstrate a risk, but human studies have demonstrated no risk.		
Category C	Animal studies demonstrate a risk, but no human studies have been performed. Potential benefits may outweigh the risks.		
Category D	Human studies demonstrate a risk. Potential benefits may outweigh the risks.		
Category X	Animal or human studies demonstrate a risk. The risks outweigh the potential benefits.		



Teratogenic drugs include: remember of "TERATOWA"

Thalidomide Epileptic medications (Valproic acid, Phenytoin) Retinoid (Vitamin A) ACE inhibitors, ARBs Third element (Lithium) **O**ral contraceptives, Hormones Warfarin Alcohol

General recommendations

Prescription for women in fertile age

- 1. Prescribe medicines which were tested for teratogenicity
- 2. Newly registered drugs should be prescribed only if older (timeproven) drugs cannot be used
- 3. If known teratogenic drug cannot be avoided, contraception is necessary



General recommendations

Prescription for pregnant women

- Choose proven medication before pregnancy if chronic therapy is necessary
- 2. Sudden discontinuation may provoke worsening of the condition with possible severe consequences for both mother and child
- 3. Prefer monotherapy with the lowest dose possible



Lactation

Almost all of the drugs given to mother gets into her milk (apart from big molecules), however often **in very small amount**

- depends on characteristics of the molecule (size, lipophility, binding to proteins in mother's plasma, ionisation)
- milk is mildly acidic
- drugs which cross the barrier easiest are typically small molecules, lipophylic, weak bases and non-ionised



Lactation

- drugs given to mother only locally or in small amount (nose or eye drops, inhalant sprays, topical preparations applied on small area) do not reach the baby in significant concentrations

- the **relative infant dose** is the dose received via breast milk (mg/kg/day) relative to the mother's dose (mg/kg/day). It is expressed as a percentage.

- A relative dose of 10% or above is the notional level of concern, but this is rare (e.g. Lithium)



Safety of medication during lactation

Possible risk for breast-fed child depends on

- Amount of the drug fed in breast-milk to the baby
- **PK** of the drug in the baby (t1/2)
- Safety profile of the drug
- Health state of the baby



General recommendations

1. Adjust **time of administrations and feeding –** Generally the most suitable pattern is to feed baby 1-3h after administration of the drug (exceptions - amoxicilin 4-6 h, metylprednisolon 8 h, caffeine 0,5 h).

2. The safest is to use drugs, which can be administered **once a day**

3. In this case the drug should be given **after evening feeding**, before child's longest sleep



Drugs Contraindicated During Breastfeeding

- Amiodarone
- Antineoplastic agents
- · Chloramph.
- Ergotamine
- Gold salts
- Lithium
- Phenindione

- Hypothyroidism reported
- Possible immune suppression, effect on growth
- (May-->idiosyncratic BM supp. at high conc. in breast milk)
- Vomiting,diarr.,convulsion (dose>migraine)
- Possible facial edema in one infant 3 mo. after Rx in mother
- Severe rash reported
- Increased PT & PTT in 1 infant

Drugs stimulating milk production = galactogogues

Domperidone and metoclopramide

- D antagonists
- used off-label to stimulate prolactin and enhance milk supply
- do not have high evidence of efficacy for this indication, risk of arrhytmias!

Other drug increasing milk production – side effects Imipramine, fenothiazin, sulpirid, haloperidol, reserpin, metyldopa, TSH

Drugs decreasing milk production

Estrogens, ergot alkaloids (very strong effect)

androgens, tamoxifen, bromocriptine, levodopa, barbiturates, apomorphin,

⁵ diuretics,1st generation of antihistaminics, pyridoxin (in very high doses)



Where to look for information? Product information - SPC

State-based obstetric drug information services provide detailed advice on the use of drugs during lactation and should be able to advise about past clinical experience with the drug.

LactMed11 is a freely accessible, well-resourced and peer-reviewed online database. It is updated to keep pace with new information, including published studies and drug approvals. It also incorporates information on complementary treatments. Drugs and Lactation Database (LactMed) - NCBI Bookshelf (nih.gov)



Drugs used in dentistry

Generic Name	Brand Name	Pregnancy	Potential Risk
		Category	
ocal Anesthetics			
Articaine with epinephrine	Septocaine	с	
Bupivacaine with epinephrine	Marcaine	с	Fetal bradycardia
Lidocaine with epinephrine	Xylocaine Carbocaine	BC	Catal bradysaudia
Mepivicaine plain Mepivicaine with levonordefrin	Carbocaine with	c	Fetal bradycardia
Mephylcame with levonordernin	Neo-Cobefrin	C	
Prilocaine plain	Citanest	в	Potential methemoglobinemia
Prilocaine with epinephrine	Citanest Forte	c	Potential methemoglobinemia
Benzocaine Topical	Orajel	С	Potential methemoglobinemia
Peripherally Acting Analgesics			
Acetaminophen	Tylenol	в	
Aspirin	Bayer	C/D3	Postpartum hemorrhage; premature closure of
			ductus arteriosus
Ibuprofen	Advil, Motrin	B/D ³	Postpartum hemorrhage; premature closure of
			ductus arteriosus
Ketorolac	Toradol	B/D ³	Postpartum hemorrhage; premature closure of
			ductus arteriosus
Naproxen	Aleve, Anaprox	B/D ³	Postpartum hemorrhage; premature closure of ductus arteriosus
			000103 01010303
Centrally Acting Opioid Analgesics			
Codeine with Acetaminophen	Tylenol with Codeine		Neonatal respiratory depression and opioid withdrawa
Hydrocodone with Acetaminophen	Vicodin	C/D3	Neonatal respiratory depression and opioid withdrawa
Hydrocodone with Ibuprofen Oxycodone	Vicoprofen Oxycontin	C/D3 B/D3	Neonatal respiratory depression and opioid withdrawa Neonatal respiratory depression and opioid withdrawa
Oxycodone with Acetaminophen	Percocet	C/D ³	Neonatal respiratory depression and opioid withdrawa Neonatal respiratory depression and opioid withdrawa
Oxycodone with Ibuprofen	Combunox	C/D3	Neonatal respiratory depression and opioid withdrawal;
		-, -	premature closure of ductus arteriosus
Tramadol	Ultram	С	
Antibiotics			
Amoxicillin	Amoxil	в	
Amoxicillin and Clavulanate	Augmentin	в	
Azithromycin	Zithromax, Z-Pack	в	
Cephalexin	Keflex	в	
Clindamycin	Cleocin	в	
Doxycycline	Doryx	D	Tooth discoloration and inhibition of bone development
Erythromycin base	E-mycin	в	Avoid estolate salt
Fluconazole	Diflucan	С	Fetal brachycephaly, cleft palate, thinning of bones
Gentamicin	Garamycin	C/D ³	Ototoxicity potential in fetus
Metronidazole	Flagyl Duasaia Miasaia	B	Consolited examples and example in the second
Minocycline Repicillin V	Dynacin, Minocin	DB	Congenital anomalies and enamel hypoplasia
Penicillin V Tetracycline	Pen-Vee K Tetracycline generic		Maternal hepatoxicity and enamel hypoplasia;
· · · · · · · · · · · · · · · · · · ·			tooth discoloration
Sedatives/Anxiolytics			
Alprazolam	Xanax	D	Congenital malformations, withdrawal symptoms
Diazepam	Valium	D	Congenital malformations, withdrawal symptoms
Lorazepam	Ativan	D	Congenital malformations, withdrawal symptoms
Midazolam	Versed	D	Congenital malformations, withdrawal symptoms
Triazolam	Halcion	x	Congenital malformations, withdrawal symptoms
Other			
Diphenhydramine	Benadryl	в	
Epinephrine	Epinephrine	C	Potential for fetal hypoxemia
Flumazenil	Romazicon	c	Avoid during labor and delivery
Phentolamine	OraVerse	c	Avoid during labor and delivery

D3 = Avoid in third trimester. Designated D3 drugs are considered Pregnancy Category D when taken in third trimester.



37

TABLE 2

AGENT	FDA PR*	SAFE DURING	SAFE DURING
AGENT	CATEGORY	PREGNANCY?	BREAST-FEEDING?
Analgesics and Anti-inflammatories [†]			
Acetaminophen	В	Yes	Yes
Aspirin	C/D	Avoid	Avoid
Codeine	C	Use with caution	Yes
Glucocorticoids (dexamethasone, prednisone)	C	Avoid [‡]	Yes
Hydrocodone	C	Use with caution	Use with caution
Ibuprofen [§]	C/D	Avoid use in third trimester	Yes
Oxycodone	В	Use with caution	Use with caution
Antibiotics ^{1#}			
Amoxicillin	В	Yes	Yes
Azithromycin	В	Yes	Yes
Cephalexin	В	Yes	Yes
Chlorhexidine (topical)	В	Yes	Yes
Clarithromycin	C	Use with caution	Use with caution
Clindamycin	В	Yes	Yes
Clotrimazole (topical)	В	Yes	Yes
Doxycycline	D	Avoid	Avoid
Erythromycin	В	Yes	Use with caution
Fluconazole	C/D	Yes (single-dose regimens)	Yes
Metronidazole	В	Yes	Avoid; may give breast milk an unpleasant taste
Nystatin	C	Yes	Yes
Penicillin	В	Yes	Yes
Terconazole (topical)	В	Yes	Yes
Tetracycline	D	Avoid	Avoid
Local Anesthetics			
Articaine	C	Use with caution	Use with caution
Bupivacaine	С	Use with caution	Yes
Lidocaine (with or without epinephrine)	В	Yes	Yes
Mepivacaine (with or without levonordefrin)	С	Use with caution	Yes
Prilocaine	В	Yes	Yes
Benzocaine (topical)	С	Use with caution	Use with caution
Dyclonine (topical)	C	Yes	Yes
Lidocaine (topical) Tetracaine (topical)	B	Yes Use with caution	Yes Use with caution
		Ose with caution	Ose with caution
Sedatives	D/X	Avoid	Avoid
Benzodiazepines Zaleplon	C D/X	Use with caution	Use with caution
Zolpidem	c	Use with caution	Yes
• • • • • • • • • • • • • • • • • • • •	-	ose with caution	.05
Emergency Medications			N
Albuterol	С	Steroid and β ₂ -agonist inhalers are safe	Yes
Diphenhydramine	В	Yes	Avoid
Epinephrine	C	Use with caution	Yes
Flumazenil	С	Use with caution	Use with caution
Naloxone	С	Use with caution	Use with caution
Nitroglycerin	C	Use with caution	Use with caution

* FDA PR: U.S. Food and Drug Administration Pregnancy Risk. See Table 1 for FDA PR category definitions.

† In the case of combination products (such as oxycodone with acetaminophen), the safety with respect to either pregnancy or breast-feeding is dependent on the highest-risk moiety. In the example of oxycodone with acetaminophen, the combination of these two drugs should be

used with caution, because the oxycodone moiety carries a higher risk than the acetaminophen moiety.

[‡] Oral steroids should not be withheld from patients with acute severe asthma.

§ Ibuprofen is representative of all nonsteroidal anti-inflammatory drugs. In breast-feeding patients, avoid cyclooxygenase selective inhibitors such as celecoxib, as few data regarding their safe use in this population are available, and avoid doses of aspirin higher than 100 milligrams because of risk of platelet dysfunction and Reye syndrome.

Antibiotic use during pregnancy: The patient should receive the full adult dose and for the usual length of treatment. Serious infections should be treated aggressively. Penicillins and cephalosporins are considered safe. Use higher-dose regimens (such as cephalexin 500 mg three times per day rather than 250 mg three times per day), as they are cleared from the system more quickly because of the increase in glomerular filtration rate in pregnancy.

Antibiotic use during breast-feeding: These agents may cause altered bowel flora and, thus, diarrhea in the baby. If the infant develops a fever, the clinician should take into account maternal antibiotic treatment.

Thank you for your attention

amachal@med.muni.cz

