Introduction to **Pathophysiology** as an integrating medical discipline

- Terms and concepts
- Definition of health vs. disease/illness
- Terminology and concepts
 - in relation to aetiology and pathogenesis of disease
- Problem how to define normality in medicine



Distinction between allied disciplines

- Body has a structure and function and a large capacity to maintain a **balance/homeostasis**
 - various levels though organism, tissue or cellular homeostasis
 - the capacity to maintain the balance gest worse as we age, therefore aging is the strongest risk factor of disease
 - with some exceptions such as monogenic diseases, traumas, some infections and few others
- Pathos = feeling/suffering, -ology = study of
 - pathology is a study of disease (structural aspects)
 - pathology describes what anatomical changes disease produces
- Physis = nature/origin
 - physiology is a study of function
 - physiology describes how the prototypical/textbook healthy body works
- Pathophysiology (PP) is a study of dysfunction
 - pathophysiology explains how the real ill body works (or it does not)
 - PP is "physiology of altered health"
 - PP explains causes and functional consequences of a disease process
 - PP has to consider interindividual variability in disease susceptibility, onset, rate of progression, response to therapy, ...
- Epidemiology = focuses on population/public health



 $\mathsf{M} \vdash \mathsf{I}$



Pathophysiology (PP) as a medical discipline

- PP is a medical science dealing with the study of disease, in particular how the disease develops and progresses (i.e. aetiology and pathogenesis) and also how the cells, tissues, organ systems and whole body react in time (i.e. adaptation and compensation and, later, the disease manifestation
- PP studies namely two processes
 - disease (a)etiology i.e. what causes the disease to develop
 - disease pathogenesis how the disease develops
- PP bridges basic medical sciences with clinical medicine
- PP knowledge on etiopathogenesis of disease is based on:
 - basic research and experimental approach
 - molecular biology, genetics, immunology, ...
 - models (in vitro, animals, humans)
 - human samples (DNA, proteins, fluids, tissues)
 - clinical observation, evidence and trials
 - observational studies no intervention, just observation of natural history
 - interventional studies intervention in controlled settings (drugs, surgery, behavioural therapy, ...)





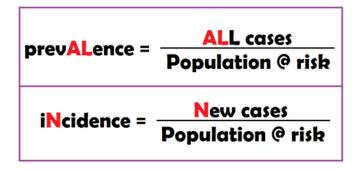
How does PP differs from previous disciplines?

- Physiology and other previous subjects mainly focuses/assumes
 - a prototypical human being (e.g. 70kg healthy man of unknown age)
 - and isolated processes (healthy or pathological)
- PP on the contrary tries to bring the knowledge close to clinics and general population by accounting for:
 - variability (intra- and inter-individual)
 - e.g. chronobiology (incl. rhythms, seasonal variations etc.)
 - temporal dynamics of disease (time course, aging, exposures etc.)
 - spatial dynamics of disease (e.g. from initially local process to systemic)
 - e.g. progression from local coronary AS to systemic congestive heart failure
 - complexity (single disease is a rare situation, very often comorbidities)
 - gender (and possibly ethnic or other) differences
- PP has a unique position in a medical curriculum enabling to
 - synthetize all preclinical knowledge
 - morphology, biochemistry, physiology, immunology etc.
 - document its clinical relevance
 - extent particular information to general one (generalisation) and vice versa
 - many diseases share the same etiopathogenetic mechanisms analogy
 - we do not need to repeat them again and again
 - thereby we can use the time effectively



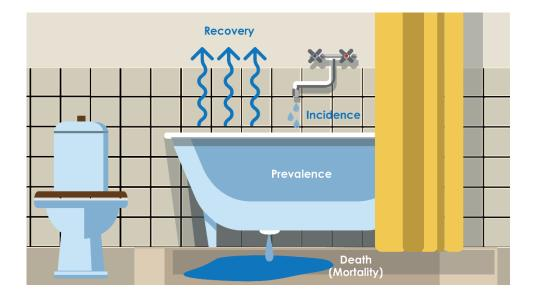
PP of population = epidemiology

- studying diseases within populations
- incidence vs. prevalence
 - rate of occurrence (of diagnosing the disease) per unit of time (usually a year) for a given population unit (e.g. 100.000 subjects)
 - vs. percentage of population affected by given disease at the time in a population unit (e.g. 100.000 subjects)



disease spread

- endemic (regular to a small area) vs.
- epidemic (larger area, widespread) vs.
- pandemic (multiple occurrences, world-wide)





PP as a medical discipline

• What we are going to study?


- General PP

- deals with general pathologic processes and mechanisms that are involved in pathogenesis of more than one disease
- in fact, majority of diseases are a mixture of just a few pathologic processes
 - hypoxia/ischemia, abnormal cell proliferation (too much or too little), inflammation, various metabolic abnormalities inducing toxic or hypo-nutritive environment, effect of external factors (such as temperature, mechanical forces, radiation, ...) etc.
- there are also powerful defensive mechanisms in body operating together with disease mechanisms
 - innate and adaptive immunity, atrophy/hypertrophy, cellular and tissue remodelling, hypo-/hyperfunction, altered homeostasis etc.

 $\mathsf{M} \vdash \mathsf{D}$

- Special (organ, systems) PP

- explanation of pathomechanisms involved in functional disturbances of the organs and systems of the organism
- Pathophysiology help us to understand the logic of life during development of pathological processes



HEALTH vs. DISEASE



Distinction between health and disease

- In order to study diseases we have to be able to distinguish between health and disease
 - the pragmatic reason who should be given a health care
 - on the other hand many physiological conditions are a subject of health care system
 - childhood paediatric care, pregnancy, preventive measures, aesthetic reasons (dentistry, surgery, dermatology), ...
 - the philosophical/ethical reason
 - to say that somebody has a disease/is ill can have a profound mental, social, economic consequences for the individual, however, distinction is not always easy
- Disease is perceived both subjectively
 - "I am not feeling well", anxiety, fear, failure, ...
- and objectively by medical specialists
 - to some extent independently from the subject
- WHO definition of health



 $M \vdash D$

- Health is a state of complete physical, mental and social well-being and not merely the absence of disease or infirmity
 - preamble to the Constitution of the World Health Organization as adopted by the International Health Conference, New York, 19-22 June, 1946
 - signed on July 22, 1946 by the representatives of 61 member states (Official Records of the World Health Organization, no. 2, p. 100) and entered into force on 7 April 1948
 - this definition has not been amended since 1948

Disease vs. Illness

- It is not "just" a discussion of semantics it's about clarity
 - these two words are often used interchangeably, but this is incorrect
- Disease is an objectively detectable state, very often a subject of a screening or prevention
 - an abnormal condition/process affecting cell, tissue, organ or organism (quite often in this order)
 - could be due to infection, degeneration of tissue, injury/trauma, toxic exposure, development of cancer, etc.
 - disease does not need to be accompanied by subjective symptoms (asymptomatic, latent)
- **Illness** best refers to the feelings that might come with having a disease, it borders the patient, creates reason for treatment
 - pain, fatigue, weakness, discomfort, distress
 - illness is profoundly affected by many factors such as education, cultural and socioeconomical circumstances, experience, mentality, age etc.
- Disease and illness are mutually interconnected possible scenarios:
 - disease leads to illness = following asymptomatic phase (of variable length) symptoms appear
 - disease without illness = e.g. mild hypertension, hypercholesterolemia or compensated illness
 - illness without disease = e.g. surgery, trauma, "psychosomatic" diseases

"Disease is something an organ has; illness is something a man has" (Eric J. Cassell, 1978)

 Illness is the reason to seek the doctor, disease is what stays afterwards

Example of approaches to definition of disease

• Neutral (objective) - closer to PP and clinical <u>disease</u> concept

- each organ and organ system in our body has its function (that is usually measurable e.g. cardiac output, GFR, pO_2/CO_2 , ...) and when the function is impaired, there is a disease
 - health equals to the ability of an organism (and its parts/organs and systems) to perform all the functions under the typical circumstances with at least typical efficiency (closely related terms are adaptation and homeostasis)
 - it is necessary to define normality (reference population/reference interval statistical approach) *
 - disease is a state that is a subject of healthcare
 - does not take into account the subjective feelings of a subjects, although, at some time point, nearly every disease can cause discomfort, disability, pain, suffering and be thus perceived subjectively
 - on the contrary there are plethora of situations when the same feelings are not considered pathological (such as dentition, menstruation, pregnancy etc.)
 - more close to the current medicine paradigm

• Normative (subjective) – closer to <u>illness</u> concept

- if the person is not limited by his/her condition and can achieve the desired goals than he/she is healthy
 - blindness, dwarfism or autism are therefore not diseases if the person suffering from it does not feel limited in any way

 $M \vdash D$

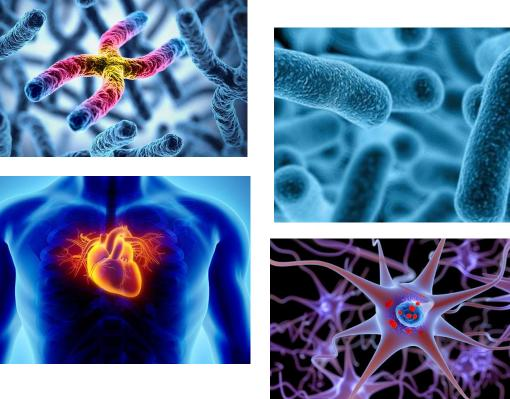
Disease and health are however natural and cultural phenomena incl. their historical context

- Historical stigma very often rare conditions
 - albinism, dwarfism, ...
- Perfect body ideal
 - asthenic vs. obesity
 - mutilations/body decorations
- Age-related changes can become unacceptable
 - e.g. post-menopausal complaints
 - osteoporosis
 - skin, hair, dental age-related changes
- On the contrary, some conditions no longer considered diseases
 - e.g. homosexuality, transgender, ...
- And new ones are emerging
 - ADHD, dyslexia, ...



 $M \vdash 1$

Alison Lapper (8 months) by Marc Quinn (2000). This sculpture caused controversy in UK when it was chosen as one of two pieces to occupy the vacant fourth plinth in Trafalgar Square, London.



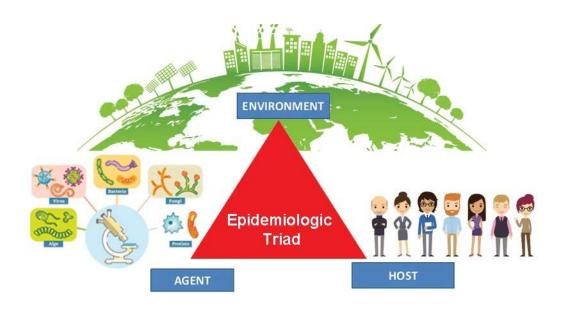
ETIOLOGY and PATHOGENESIS OF DISEASE





Disease etiology

- endogenous = internal factors
 - congenital
 - hereditary/genetic (monogenic as well as polygenic)
 - inborn malformations due to prenatal exposure to viruses of toxins or aneuploidy
 - fetal programing
 - acquired
 - metabolic
 - immune
 - circulatory
 - neoplastic
- exogenous = external factors
 - physical
 - mechanical, thermal, irradiation, electricity, ...
 - chemical
 - xenobiotics incl. drugs
 - toxins and poisons
 - environmental contaminant
 - smoke
 - excess or deficit of nutrients
 - biological
 - infections (bacterial, viral, fungal, parasites, ...)
 - toxins
 - prions
 - psychological and social
 - mental trauma (PTSD), stress, social or emotional deprivation, ...
- **iatrogenic** = caused by treatment
- **nosocomial** = sick/disease acquired in health care environment
- idiopathic = no known cause



majority of diseases are multifactorial in origin and in majority of disease genetics play a certain role

Diseases from one single cause vs. multifactorial $(\Rightarrow alternative vs. continuous model of disease)$

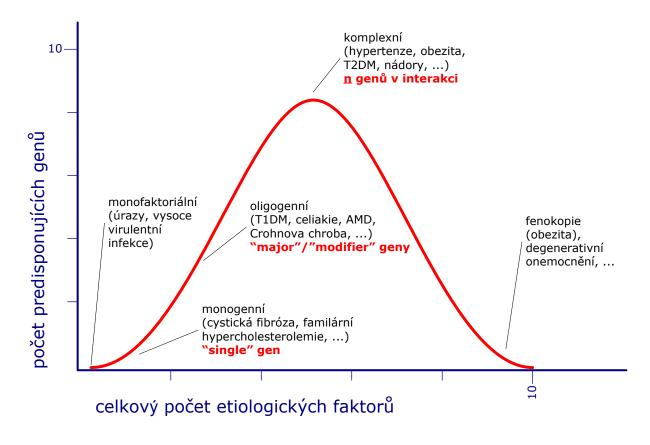
Monofactorial

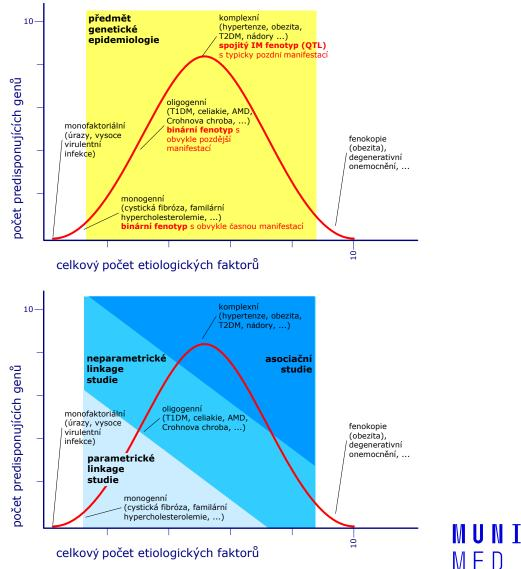
- one single cause potent enough to cause disease
- diagnosis often based on qualitative parameters
 - e.g. X-ray visible fracture, wound, malformations, ...
- easy to distinguish between health and disease
- environment and lifestyle play generally minor role
- examples
 - trauma
 - highly virulent infection
 - poisoning
 - monogenic disease
 - chromosomal abnormalities (i.e. aneuploidy)
 - trisomy autosomal (Down sy)
 - trisomy of monosomy gonosomal (i.e. Turner, Klinefelter sy)

- Multifactorial (= complex)
 - products of concomitant exposure to internal and external factors with typically equal role of both, so called "diseases of civilization"
 - diagnosis often based on quantitative parameters (disease is a continuum of health)
 - e.g. normal BP/hypertension, normal glycaemia/diabetes
 - often difficult to distinguish between health and disease
 - examples
 - obesity
 - diabetes
 - atherosclerosis
 - allergy
 - cancer

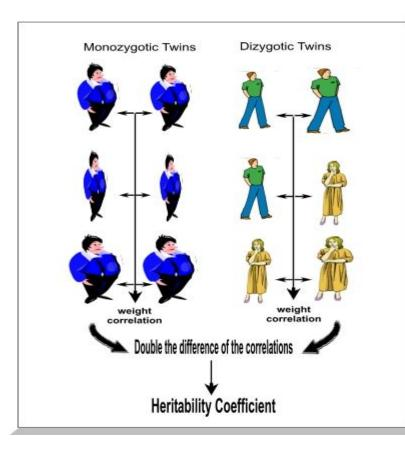
	Factors		
	Large effect	Small effects	
Non-genetic	severe trauma, intoxications, highly virulent infections, highly penetrant population environmental exposures (e.g. nuclear catastrophe)	common environmental exposures, physical activity, dietary factors, stress, drugs, aging,	
Genetic	monogenic diseases due to mutations (= rare alleles)	gender, contribution of genetic polymorphism (= common alleles)	
4			

Diseases according to the number of ethiological factors and genetic contribution





What indicates that disease is, at least partly, genetically conditioned ??



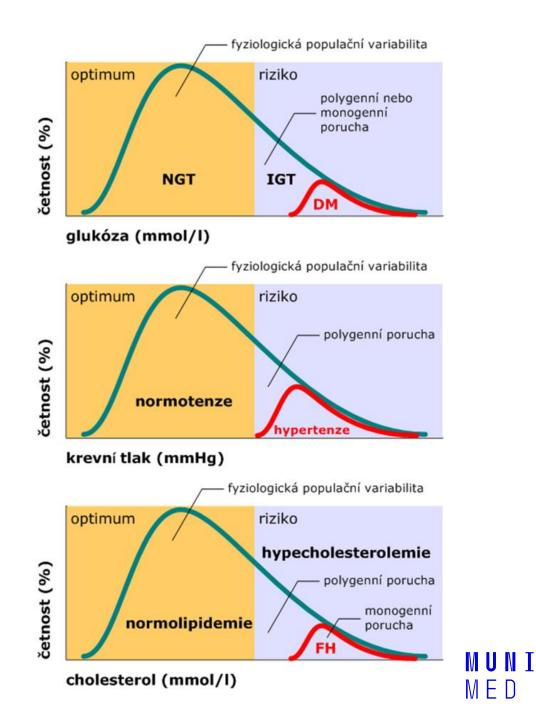
- binary phenotype (yes/no)
 - familiar aggregation
 - prevalence of affected probands in families >>> prevalence in general population
 - true for monogenic as well as complex diseases
 - segregation analysis
 - finding the mode of inheritance of given phenotype in families (i.e. recessive or dominant)
 - only for monogenic ("major" genes)
- continuous phenotype (how much)
 - intra-family correlation coefficient
 - proportion of overall variability in phenotype caused by variability between families
 - heritability
 - percentage of variability in phenotype due to variability in genotype (twin studies MZT, DZT)

MFD

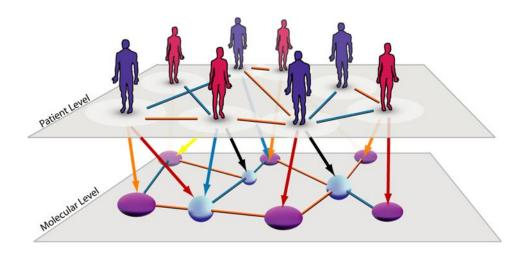
Complex diseases

tvpically continuous traits !!!

examples of complex diseases: essential hypertension (BP, ...), diabetes (glycaemia, insuliniaemia, C-peptide, ...), dyslipidaemia (TCH, LDL, HDL, ...), obesity (BMI, WHR, ...), allergy (provocation tests, circulating cells, cytokines, ...), atherosclerosis (coronarography, ...), Alzheimer disease and other types of dementia (scales, grading systems, ...), others



Complex diseases



- diseases developing due to the ethiopathogenic "complex" of genetic, epigenetic and environmental factors
 - phenotype does not follow Mendel rules (i.e. dominant or recessive mode of inheritance)
- "predisposing genes/alleles" increase probability to become affected, however, do not determine unequivocally disease development
 - effect of non-genetic factors is a necessary modifier
 - diet, physical activity, smoking,
 - genes interact between themselves
- typical features of complex diseases
 - incomplete penetrance of pathological phenotype
 - some subjects who inherited predisposing alleles never become ill if not exposed to environmental factors
 - existence of "phenocopies"
 - pathological phenotype can develop in subjects not predisposed, entirely due to the exposure to non-genetic factors (e.g. massive overeating leading to obesity despite the genetics)
 - genetic heterogeneity (locus and allelic)
 - manifestation (clinical) is not entirely specific but the same syndrome can develop as a consequence of various loci (= locus heterogeneity) in which there could be several variants (= allelic heterogeneity)
 - e.g. many loci contributing to the regulation of blood pressure = essential hypertension likely not a homogenous PP entity

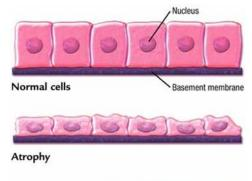
MUNT

MFD

- polygenic inheritance
 - predisposition to disease is significantly increased only in the presence of a set of several risk alleles (polymorphisms), hence their high population frequency
 - in isolated occurrence the effect is mild, therefore no genetic selection
- other modes of transmission
 - mitochondrial, imprinting (<1% of all alleles in genome), epigenetics

Disease pathogenesis

- Response of the body to the action of etiological factor(s)
 - adaptation = no change in functional abilities = no disease
 - tissue atrophy / hypertrophy
 - BUT brain atrophy in Alzheimer disease is late, however, very significant disease stage
 - lie and dissimulation could be considered protective mechanisms of a kind
 - adaptation to a new situation
 - dysadaptation = impairment of function = disease
 - dysplasia, metaplasia
- Pathogenesis of disease
 - sequence of molecular, cellular, tissue and organ events taking the place from the initial contact/exposure to etiological factor(s) until the expression of disease
 - organ-centered
 - limited to a single organ (system)
 - however, usually only at the beginning of the disease
 - later , majority of diseases become systemic, i.e. having systemic signs
 - for example tumors, liver steatosis and fibrosis, ...
 - systemic
 - some diseases are widespread/systemic from the very beginning





Hypertrophy



Hyperplasia



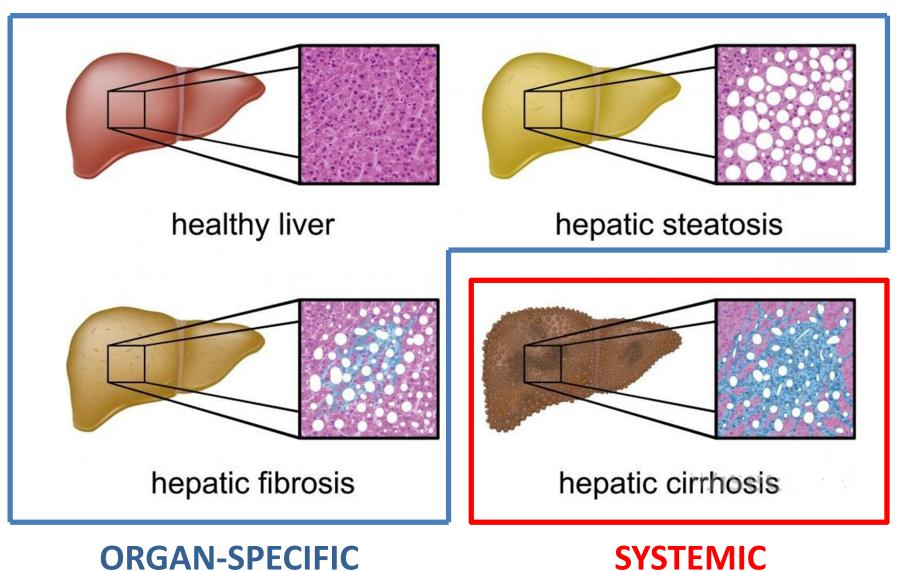
Metaplasia





Example – liver disease and its manifestations (initially

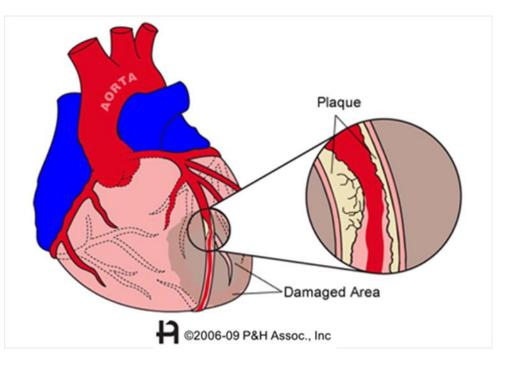
adaptation, later dysadaptation on organ and then systemic level = a disease)



MFD


Common misconceptions

- Atherosclerosis might be cited as a etiology of ischemic heart diseases
 - angina or MI typically manifested by chest pain (= illness)
- However, progression of the process from initial clinically unapparent lesion (fatty streak) to manifest occlusive vessel disease (on coronarography) is a continuum of pathogenesis
 - AS is a disease, IHD illness
- The very cause(s) of atherosclerosis are generally unknown and subjects of research with many identified etiologic contributors (risk factors)
 - external diet, exercise, smoking,
 - internal genetic susceptibility, metabolic, inflammation,
 ...
- IHD is therefore a late clinical manifestation/stage of atherosclerosis



Clinical manifestation of diseases

- diagnosis = giving a label to disease or illness
 - based on the recognition and proper interpretation of symptoms and signs at diseases manifestation
 - prevention* aims to recognize and interfere earlier (see the next slide)
 - symptom = feature recognized subjectively by the patient
 - e.g. pain, anxiety, dyspnoea, nausea, vertigo, ...
 - sign = objective (by physical examination), measurable (by diagnostic method such as laboratory, X-ray, ultrasound, ...)
 - e.g. temperature, fracture, vomiting, swelling, hyperglycaemia, ...
- a typical cluster of signs and symptoms present usually together creates a syndrome*
 - however, many conditions can present by the same syndrome, therefore one must test multiple working hypotheses as to what led to this particular state = differential diagnosis

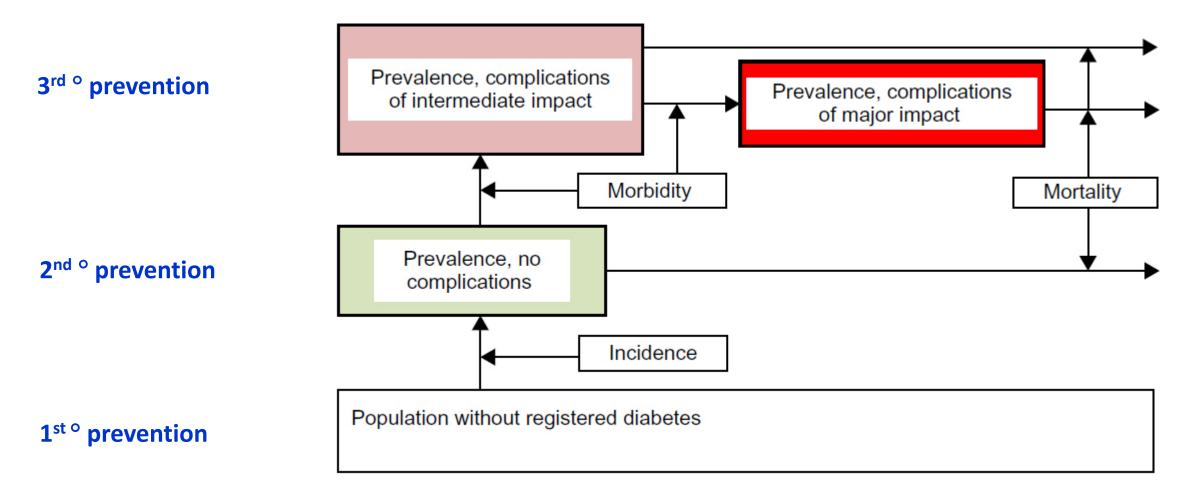


*Disease prevention

Primary Prevention	Secondary Prevention	Tertiary Prevention
Preventing disease before it happens Modifying existing risk factors: Bike helmets Tobacco cessation reventing development of risk factors: Bike trails located away from vehicles olicies limiting youth from purchasing tobacco	Identifying disease before problems become serious Newborn screening Mammography Regular check ups for people who smoke BMI screening Blood pressure measurement	Preventing complications of disease Post-stroke rehabilitation Blood sugar-lowering medications for diabetes Physical therapy for back injury
	emerging medical approach	

MUNI Med

Example - diabetes

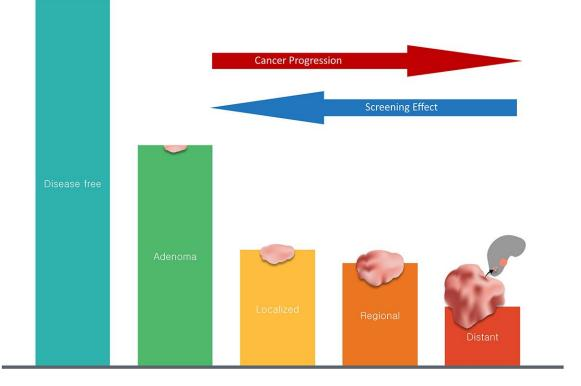


MUNI Med

(Asymptomatic) disease screening – where PP may help

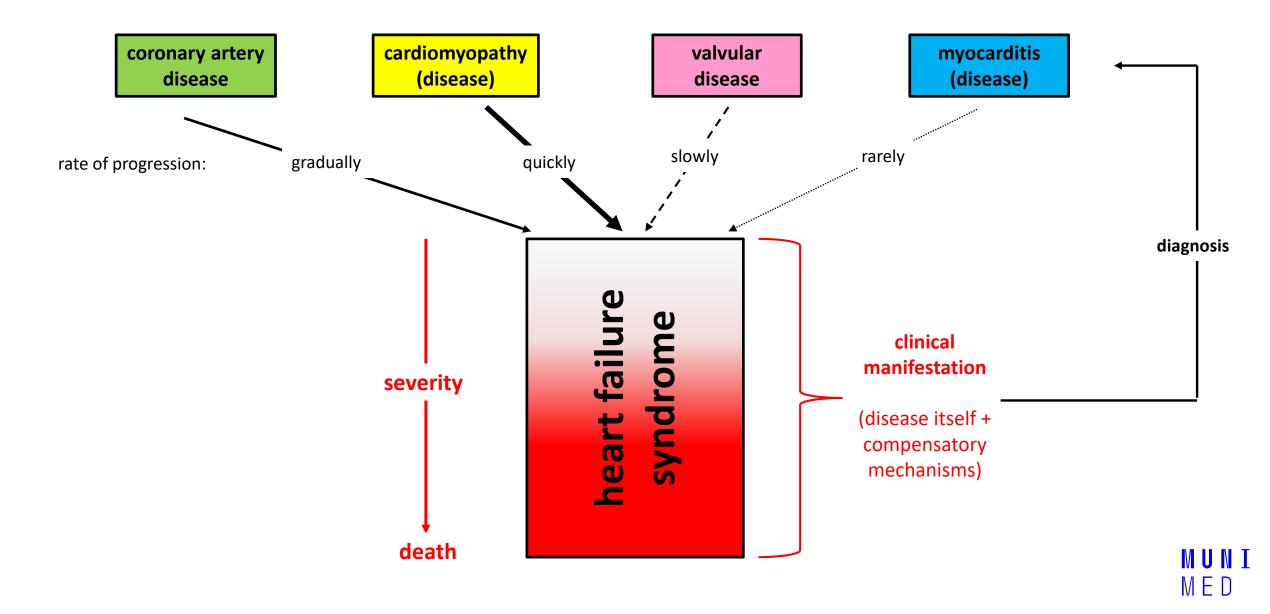
- Wilson's criteria for screening
 - the condition should be an important health problem
 - the natural history of the condition should be understood
 - there should be a recognisable latent or early symptomatic stage
 - there should be a test that is easy to perform and interpret, acceptable, accurate, reliable, sensitive and specific
 - there should be an accepted treatment recognised for the disease
 - druggable target identified
 - treatment should be more effective if started early
 - there should be a policy on who should be treated
 - diagnosis and treatment should be cost-effective
 - case-finding should be a continuous process



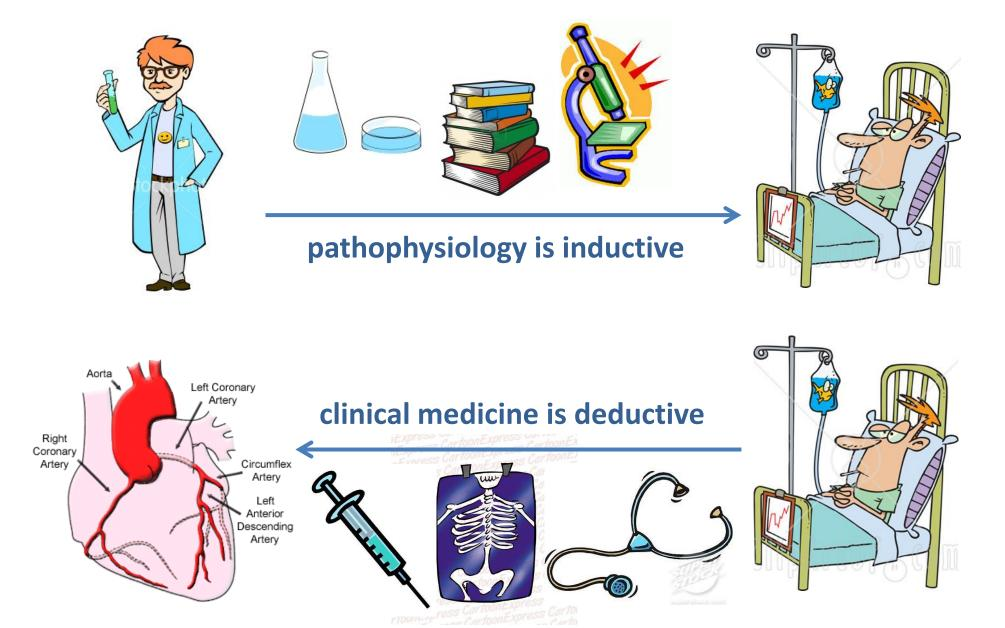


Model of a successful screening program. The widely accepted concept is that colonic neoplasia progress from less advanced to more advanced stages (from adenoma to localized to regional to distant) and become more symptomatic as they progress. As screening quality is improved and more people are being screened, as has been the case in the US since 2000, we expect a screening effect that reduces the incidence rates of all stages of disease. This model predicts that a successful screening program would exert its largest reduction in incidence on distant CRC. From Augustus, Gaius & Roe, Denise & Jacobs, Elizabeth & Lance, Peter & Ellis, Nathan. (2018). Is increased colorectal screening effective in preventing distant disease? PLOS ONE. 13. e0200462.

**Disease vs. syndrome



Pathophysiology vs. clinical medicine

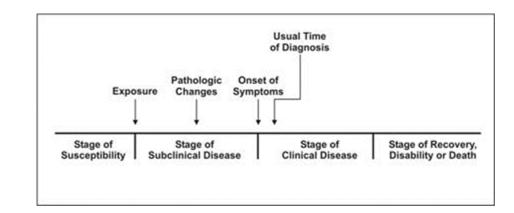


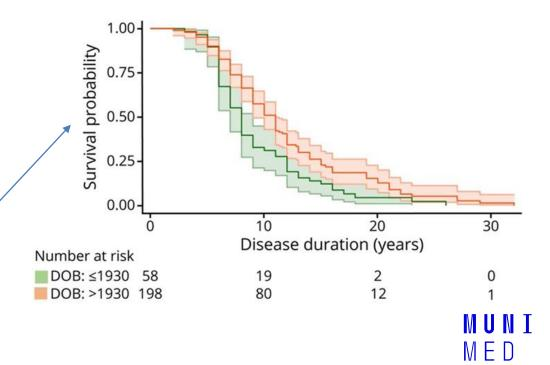
MUNT

MED

Natural history of disease (clinical course)

- refers to the progression of a disease process in an individual over time in the absence of treatment
 - this is how the PP is usually taught
 - also classifies the modes of prevention
- (1) susceptibility ("disease background")
 - individual constitution (incl. genetic susceptibility and lifelong fitness) matters,
 i.e. the same etiological factor will not have the same effect in various people
- (2) exposure to risk factors
 - variable exposure due to environment (incl. geographical location, altitude, climate etc.), individual lifestyle, history and social habits etc.
- (3) pre- or subclinical stage
 - asymptomatic no symptoms but disease has started
 - latent/silent manifest only in increased load/demand
 - prodromal usually unspecific signs of upcoming disease
 - e.g. fatigue, weakness, nausea, anorexia, pain, fever, dizziness
- **morbidity** = disease rate
 - diagnosed disease contributes to the population morbidity
 - polymorbidity = the patient suffers from multiple diseases
 - comorbidity = one disease is clinically more significant, the rest are comorbidities
- prognosis = forecasting the outcome based on current knowledge and means
 - evidence-based medicine (EBM)
 - no guarantee of the actual outcome, but probability/likehood (EBM)





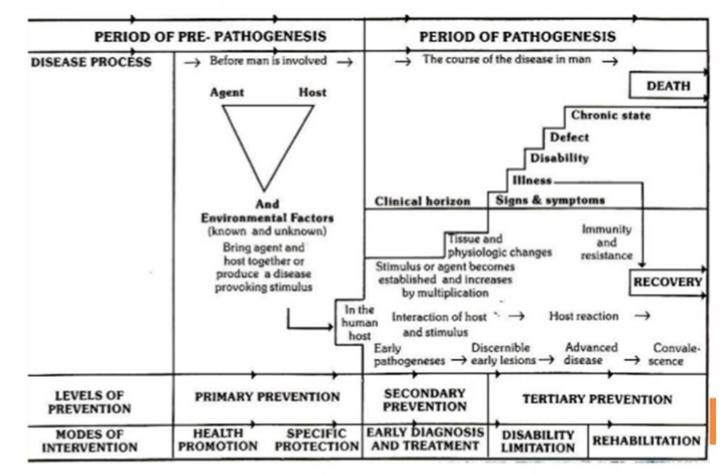
Natural history of disease - the lenght/duration

cinical manifestation

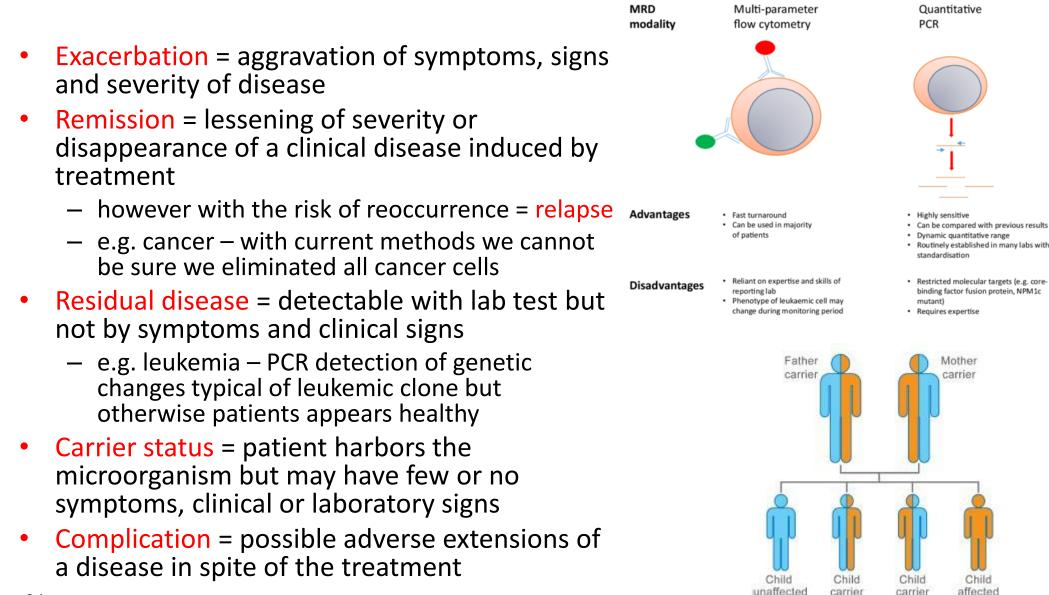
- acute illness (limited number of days, can be 1 day to 1 month)
 - could be severe or abrupt (fulminant) but self-limiting
 - it can lead to death or restitution
 - convalescence could be prolonged
- chronic illness (longer than typical for a given disease)
 - long-term, continuous process (with variable intensity)
 - it can follow the acute stage
 - the disease was not eliminated completely due to various reasons (e.g. immune deficiency, persistent injury)
 - chronic from the very beginning
 - e.g. due to pathogen making itself inaccessible (intracellular), or targeting the very means of body defence (immune deficit), auto-aggressive (autoimmune) or the damage is perpetual (mechanical damage, chemical irritation, smoking ...)
- subacute = between acute and chronic

	Acute Illness	Chronic Illness
Duration of disease	Short	Long-term-may be lifelong
Goal of treatment	Cure-return to normal life	 Adapt to a changed life Manage day-to-day symptoms
Patient's role	Comply with the treat- ment plan	Self-manage treatments, diet, medications, etc.
Staff's role	Provide medical care	 Provide medical care Prepare patients to self-manage

NATURAL HISTORY OF DISEASE



Chronic disease - intensity



Can be used in many subtypes of AML
 In ongoing development and interpretation,

Next generation

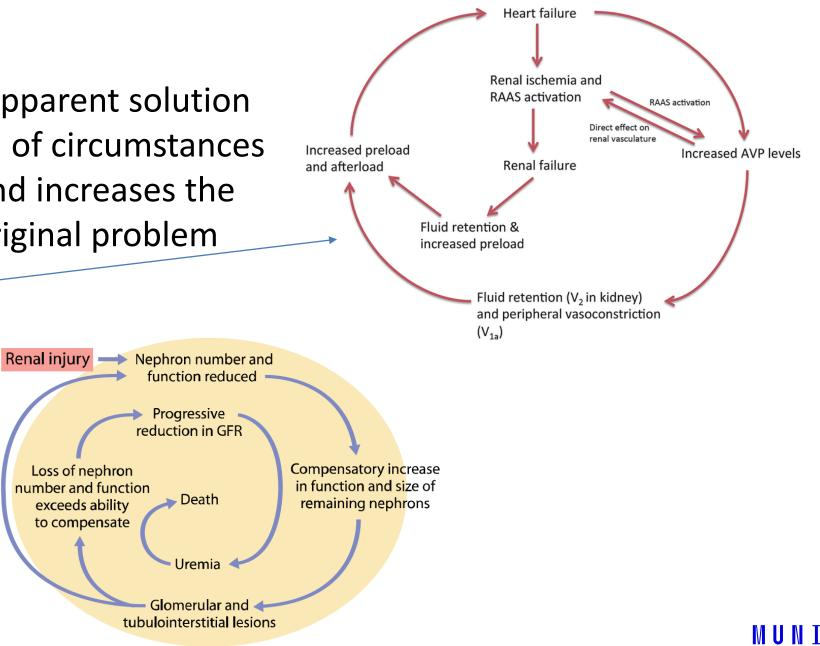
sequencing

- In ongoing development and interpretation, dependent on many factors including gene in question
- Sensitivity limited at present but is improving
 Requires expertise

MUNI Med

Vicious cycle

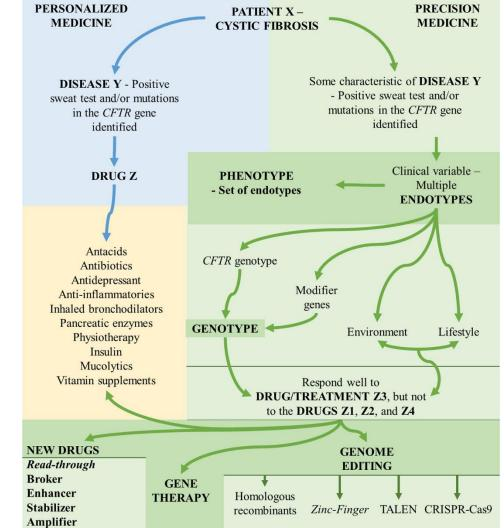
- A situation in which the apparent solution of one problem in a chain of circumstances creates a new problem and increases the difficulty of solving the original problem
- Many examples in PP



MFD

PP typically presents a prototypical disease course unaffected by treatment

- reality is of course much more complex
 - diagnosis at different time points/disease stages
 - different mode of treatment (EBM)
 - interind. variability
 - comorbidities
- "complex patient" concept
- personalised vs. precision medicine
 - historically synonyms
 - undesired interpretation of the word "personalised" ("tailored")
 - there is still EBM paradigm!!!
 - moreover, economically unfeasible
 - recently dominance of the term "precision"
 - personalisation = for the patient (his/her symptoms)
 - considering age, gender, comorbidities, personal preferences
 - precision = for the disease (choice of treatment modalities)
 - gene expression, mutations, pharmacogenetics, ...



MFD


(Front. Pharmacol., 20 June 2017 | https://doi.org/10.3389/fphar.2017.00390)

Evidence-based medicine (EBM)

- **EBM** = the conscientious, explicit and judicious use of current best evidence in making decisions about the care of individual patients
 - EBM guidelines for the therapy of given disease/condition
 - to select the best option among available approaches with the strongest evidence for efficiency
 - evidence is provided by most commonly by randomised, controlled (placebo or else) multicentre studies and their meta-analyses
 - in order to judge the evidence one needs to grasp at lest the essentials of biostatistics!!!
- However, real-world data (RWD) and real-world evidence (RWE) are playing an increasing role in health care decisions
 - for example FDA uses RWD and RWE to monitor post-market safety and adverse events and to make regulatory decisions
 - RWD and RWE can support clinical trial designs (e.g., large simple trials, pragmatic clinical trials)
 - the use of computers, mobile devices, wearables and other biosensors to gather and store huge amounts of health-related data has been rapidly accelerating. This data holds potential to allow us to better design and conduct clinical trials and studies in various settings to answer questions previously though infeasible. In addition, with the development of sophisticated, new analytical capabilities, we are better able to analyze these data and apply the results of our analyses to medical product development and approval.
 - RWD can come from a number of sources, for example:
 - Electronic health records (EHRs)
 - Claims and billing activities
 - Product and disease registries
 - Patient-generated data including in home-use settings
 - Data gathered from other sources that can inform on health status, such as mobile devices
- Personalised vs. precision medicine







MUNI Med

Mortality (death rate) VS. lethality (case fatality rate)

- mortality = death rate in the population or subpopulation (age group, geographical area, gender, ...)
 - when particular disease occurs often it might increase mortality
- lethality = proportion of deceased from the group of affected by given event
 - for example disease or traffic accident



Mortality Rate vs Case Fatality Rate



MUNT

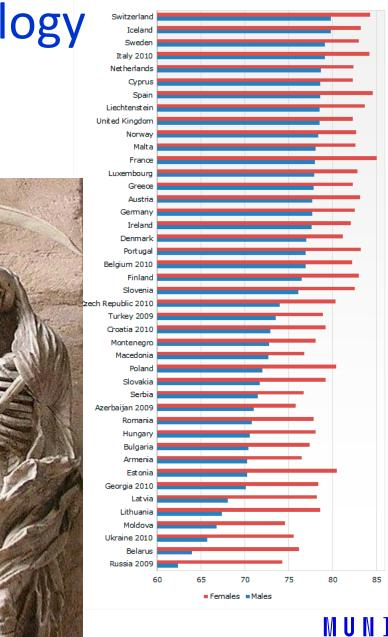
MED



Death (exitus) – definition and terminology

Death (of organism) - is the permanent, irreversible cessation of all biological functions that sustain a living organism

- inevitable fate of all living organisms
- cardiac and respiratory arrest plus brain death (no spontaneous EEG activity) is sometimes used as a legal definition of death
 - can be problematic for example neo-cortical death (apalic syndrome) due to hypoxia affecting evolutionary younger parts
 - apnoe test
- cardiac and respiratory arrest leads to clinical death (a potentially reversible state with CPR)
- partial death tissue (infarction) or cell death (necrosis, apoptosis and other types)
- **dying** is a gradual process leading to death
 - subjects of palliative medicine/care
 - thanatology science on dying and death
- causes of death
 - natural
 - consequence of aging
 - starts after puberty (see theories of aging mutations, senescence, telomers, ...)
 - life span is characteristic for each species and reflects the genetics and environment
 - » longevity as an exception
 - life expectancy of humans is getting longer in most parts of the world (nutrition, health care, hygiene and healthy lifestyle)
 - succumbing to (lethal) disease/injury
 - unnatural
 - predation (by man or other predator)
 - execution (death sentence)
 - suicide
 - euthanasia passive, active



MFD

Mean life expectancy in Europe 2011

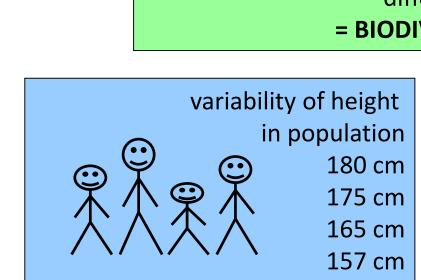


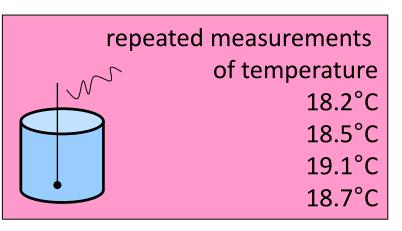
PROBLEM WITH NORMALITY IN MEDICINE

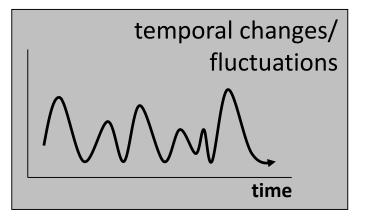


Inter-individual variability makes definition of normality (and therefore distinction between health and disease) problematic

diversity in biological populations inter-population or ethnical differences = **BIODIVERZITY**









Interindividual variability

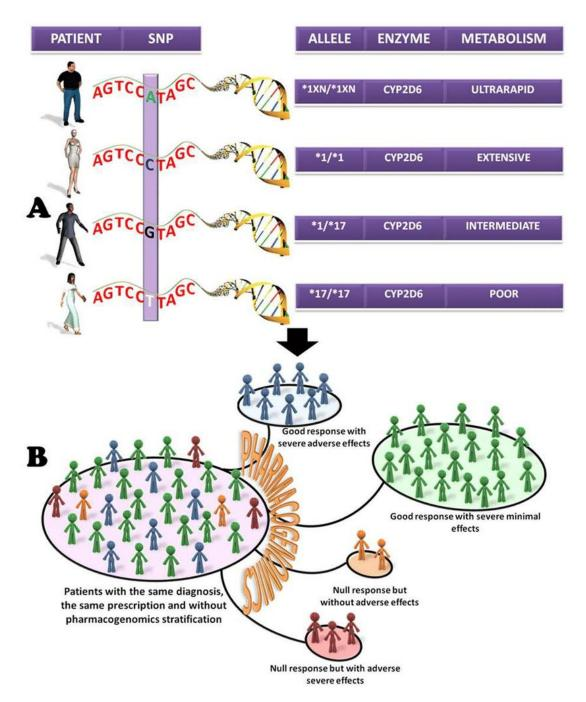
- physiological interindividual variability of phenotypes/traits is consequence of genetic variability and variable exposure external factors
 - higher the number of independent factors affecting the given trait more likely "normal" the population distribution is
 - if the effect of one factor dominates over the others or there are significant interactions the distribution becomes asymmetrical
- interindividual variability of a given trait is present in the whole population incl. healthy as well as diseases subjects!
 - both all healthy and all ill people are not the same
 - disease as a "continuous function of the trait"
- etiology of diseases (see earlier)
 - "monofactorial" incl. monogenic
 - even here the subjects affected by the same disease are not the same
 - allelic heterogeneity e.g. familiar hypercholesterolemia
 - mosaicism vs. classical Down syndrome
 - complex ("multifactorial" incl. polygenic diseases)
 - classical example of interindividual variability and "disease as a continuation of the continuous trait" model



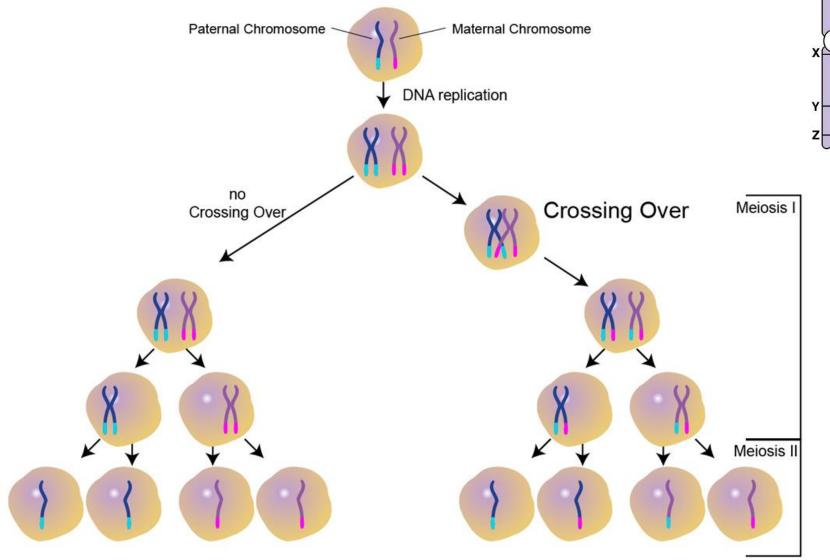
 $M \vdash 1$

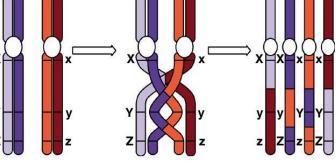
Genetic variability

- one particular gene/locus is typically present in several variants/alleles in population which can be variably frequent
 - genetic variability is a result of several processes
 - 1) sexual reproduction
 - inbreeding as risk factor for monogenic diseases
 - 2) independent meiotic segregation
 - 23 chromosome pairs \rightarrow 2²³ combinations = 8,388,608 different gametes
 - 3) meiotic recombination (crossing-over)
 - there is a >> combinations than 8 millions
 - 4) de novo mutations
 - replication errors
 - proof-reading ability of DNA polymerase and mismatch DNA repair are not 100% error free)
 - exposure to mutagens (more typical for somatic cells, but germinal cells exposed as well)
 - 5) genetic drift
 - 6) natural selection
 - cave eugenics!
- the terminology genetic mutation vs. polymorphism is based on population allele frequency
 - genetic polymorphism = existence of several (at least 2) alleles for given gene, in which less one common has a frequency at least 1%
 - mutation = population frequency <1%
- types
 - genomic
 - alteration of the number of chromosomes or of the whole sets (aneuploidy, polyploidy)
 - chromosomal aberrations
 - structural anomaly of individual chromosomes (duplication, deletion, insertion, inversion, translocation)
 - genetic (mutations or polymorphisms)
 - shorter changes (1 thousand base pairs)
 - SNPs single nucleotide polymorphisms



Meiotic recombination (crossing-over)






MED

Statistical approach to defining normality / health

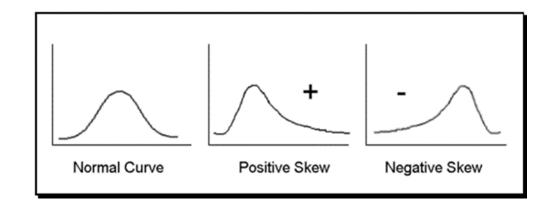
(1) simple lie
(2) treacherous lie
(3) statistics



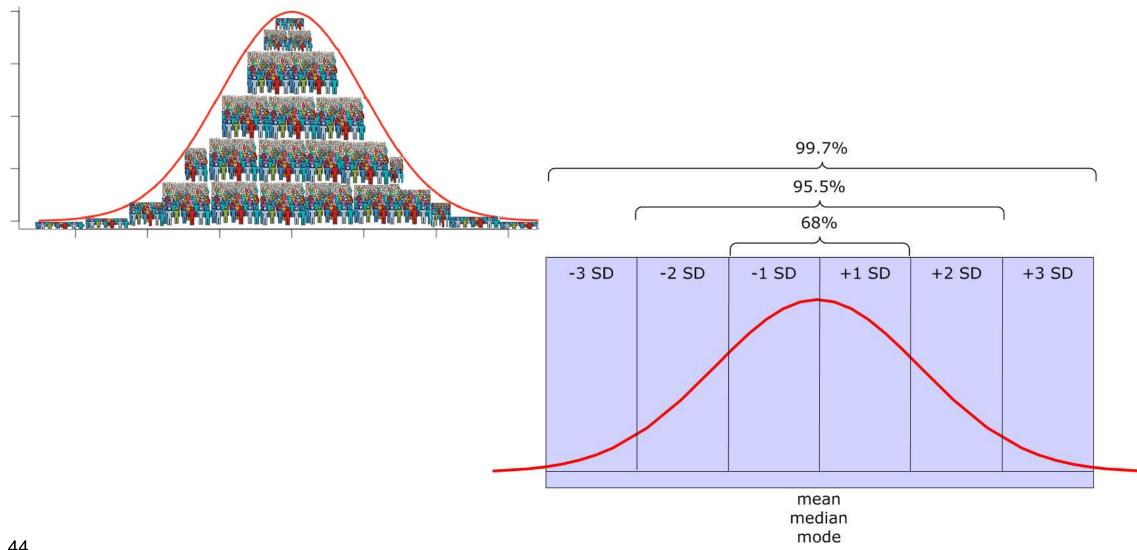
MUNI Med

Diagnosis of disease – problem with "normality"

- parametrs/traits used as diagnostic parameters might be
 - qualitative
 - alternatives yes/no
 - e.g. cleft palate, congenital valve disease etc.
 - quantitative
 - measurable
 - continuous distribution in population
 - typically influenced by many factors
 - problem to distinguish what is normal and what is not
- alternative vs. continuous model of disease
- practical approach = reference intervals
 - mean \pm 2 SD (for normally distributed parameters)
 - 95% of values in a given population

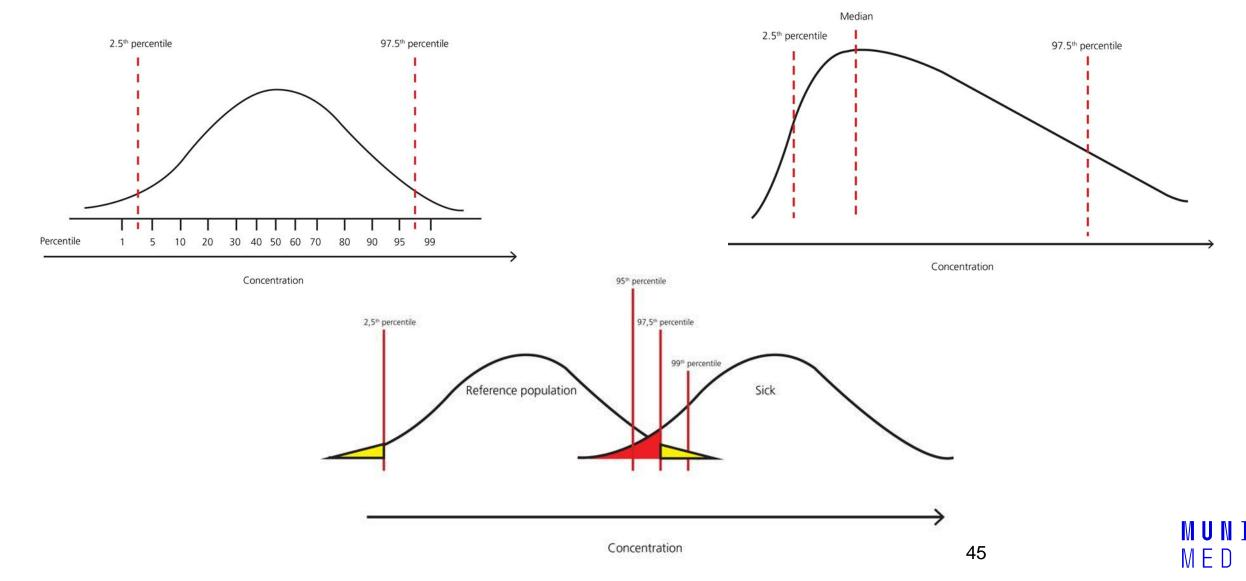


Normal distribution is rare in biology/medicine

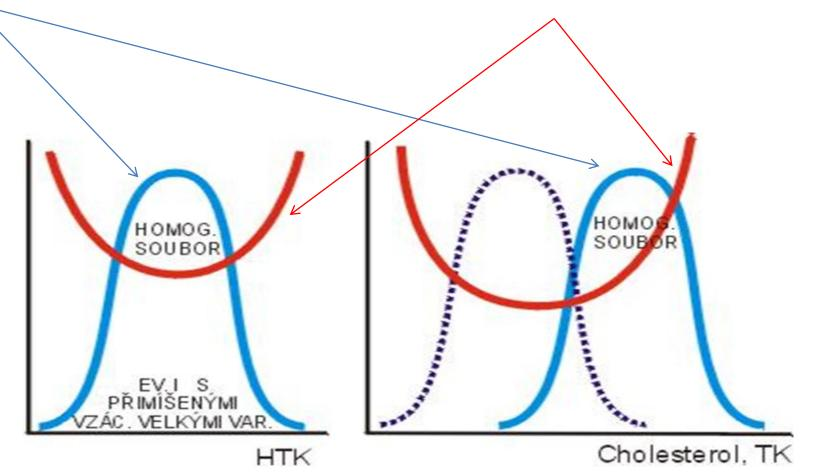


MED

Reference interval ("normal range") - implications of eliminating extreme results from reference intervals

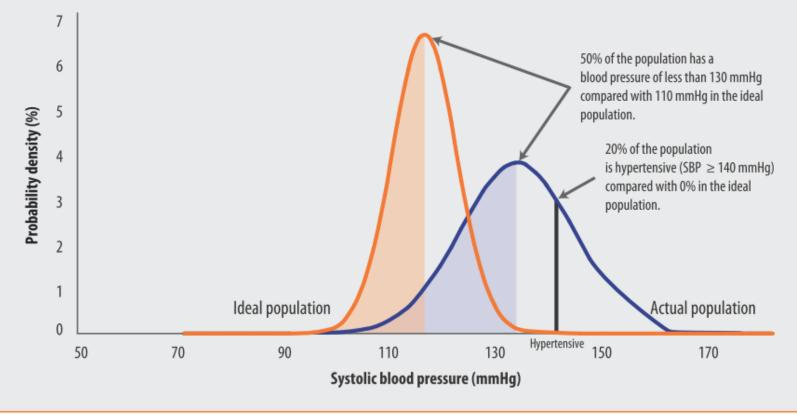


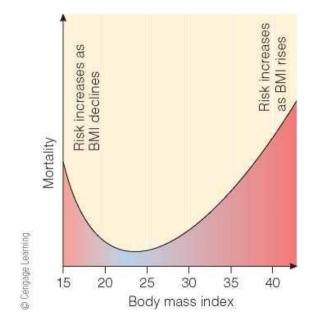
Distribution vs. selection (mortality)

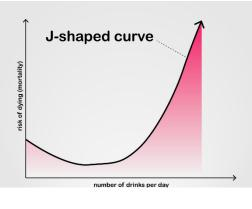


Reference range (or upper or lower cut-offs) can be further modified by mortality/morbidity data

Figure 3: An observed population distribution of average systolic blood pressure (SBP, right-hand distribution) and the ideal population distribution of average systolic blood pressure (left-hand distribution).







MED

Summary - why is pathophysiology important for medical students and physicians

- It helps them to find answers to important questions related to disease processes:
 - What is the **cause/causes** of the disease, and why the disease is developing
 - What are the mechanisms responsible for disease onset, progression, and recovery
 - What are the mechanisms responsible for development of symptoms and signs of disease
- If doctors are able to understand the causes and mechanisms of the disease, then they are able to find the way how to influence them rationally