MUNI NED

MUNI MED

6

Somatosensitivity, viscerosensititvity, proprioception and pain II

2 Somatosensitivity, viscerosensititvity, proprioception and pain II

Viscerosensitivity

- An information from visceral and cardiovascular system
- Linked to the autonomic nervous system
- The most of information does not reach higher structures than hypothalamus
- The most of information does not reach consciousness

Viscerosensitivity

- An information from visceral and cardiovascular system •
- Linked to the autonomic nervous system •
- ✓ Parasympathetic nervous system (VII., IX., **X., sacral PNS**) The most of information does not reach higher structures • - "Operational information" (blood pressure, pO2, pCO2) than hypothalamus

_____,Potential danger" (pressure, pain, cold)

The most of informatio • Sympathetic nervous system

Somatosensitivity, viscerosensititvity, proprioception and pain II

Proprioception

- Information from muscles, tendons and joints
- Important for precise coordination of movements
- Overload protection
- More will be discused in lecture about motor system

- Three systems
- (Archispinothalamic)
 - Interconnection of adjacent segments (tr. Spinospinalis)
- Paleospinothalamic
 - tr. Spinoreticularis, tr. Spinotectalis...
- Neospinothalamic
 - tr. Spinothalamicus
- Dorsal column system
 - tr. Spinobulbaris

- Three systems •
- ۲
- •
- Evolutionary old structures have not been replaced by new Evolutionary old structures nave not been replaced and the Dors ones during evolution, but the old has been kept and the new added • — tr.

Somatosensitivity, viscerosensititvity, proprioception and pain II

- Paleospinothalamic
 - Low resolution dull, diffuse pain ("slow pain")
- Neospinothalamic
 - High resolution sharp, localized pain ("fast pain"), temperature
 - Low resolution touch
- Dorsal column system
 - High resolution fine touch

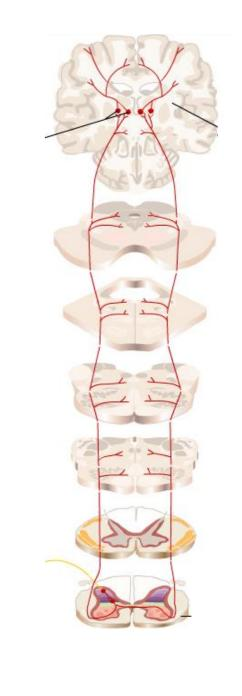
- Paleospinothalamic •
 - Low resolution dull, diffuse pain ("slow pain")
- Neospinothalamic •
 - Long-term survival - High resolution – sharp, localized pain ("fast pain"), temperature

Immediate survival

 $M \vdash 1$

- Low resolution touch ____
- Dorsal column system ۲
 - High resolution fine touch

• Tr. Spinoreticularis, spinotectalis...

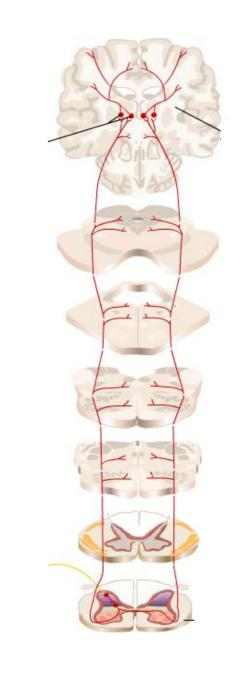


MUNI

MED

10 Somatosensitivity, viscerosensititvity, proprioception and pain II

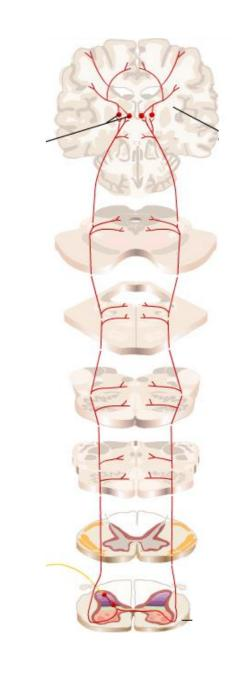
- Tr. Spinoreticularis, spinotectalis...
- Evolved before neocortex



MUNI

MED

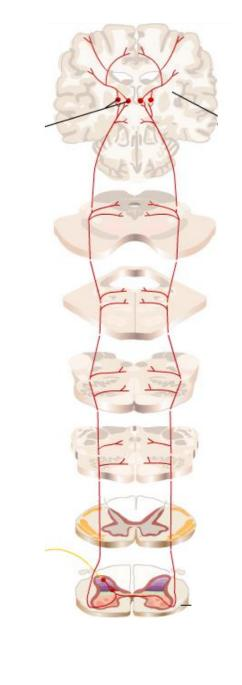
- Tr. Spinoreticularis, spinotectalis...
- Evolved before neocortex
- The primary connection to the subcortical structures



MUNT

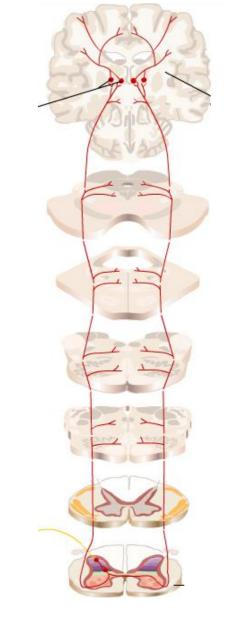
MED

- Tr. Spinoreticularis, spinotectalis...
- Evolved before neocortex
- The primary connection to the subcortical structures
- Basic defensive reactions and reflexes vegetative response, reflex locomotion opto-acoustic reflexes etc.

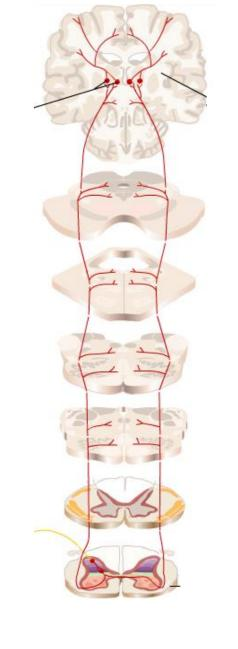


 $M \vdash 1$

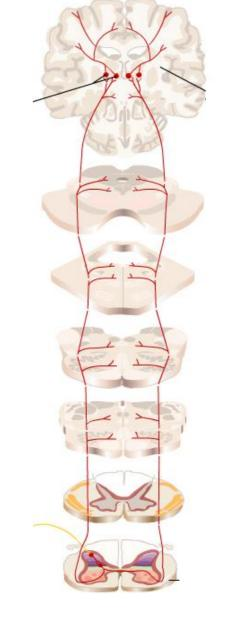
- Tr. Spinoreticularis, spinotectalis...
- Evolved before neocortex
- The primary connection to the subcortical structures
- Basic defensive reactions and reflexes vegetative response, reflex locomotion opto-acoustic reflexes etc.
- Secondarily connected to cortex (after its evolution; tr. Spinoreticulo-thalamicus), but this system has a small resolutions – dull diffuse pain



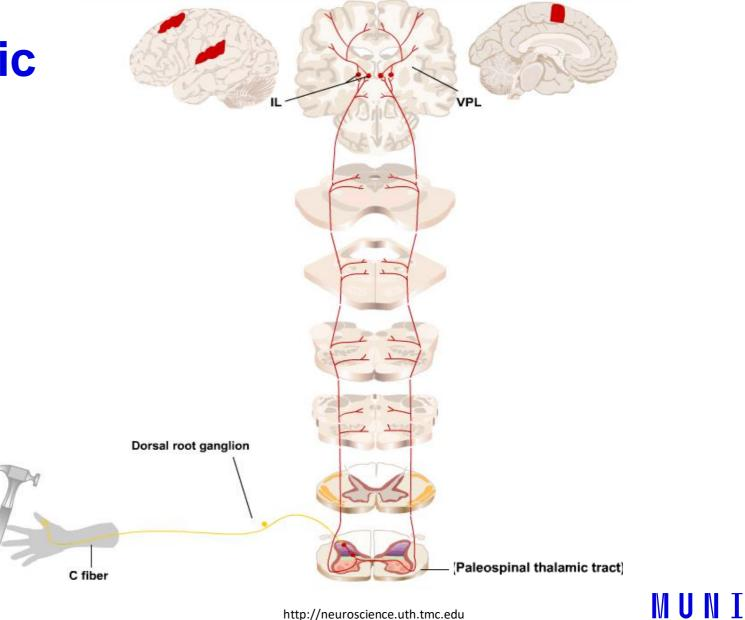
- Tr. Spinoreticularis, spinotectalis...
- Evolved before neocortex
- The primary connection to the subcortical structures
- Basic defensive reactions and reflexes vegetative response, reflex locomotion opto-acoustic reflexes etc.
- Secondarily connected to cortex (after its evolution; tr. Spinoreticulo-thalamicus), but this system has a small resolutions – dull diffuse pain
- This tract is not designed for "such a powerful processor as neocortex"



- Tr. Spinoreticularis, spinotectalis...
- Evolved before neocortex
- The primary connection to the subcortical structures
- Basic defensive reactions and reflexes vegetative response, reflex locomotion opto-acoustic reflexes etc.
- Secondarily connected to cortex (after its evolution; tr. Spinoreticulo-thalamicus), but this system has a small resolutions – dull diffuse pain
- This tract is not designed for "such a powerful processor as neocortex"
- Approximately half of the fibers cross the midline



M U N I M E D

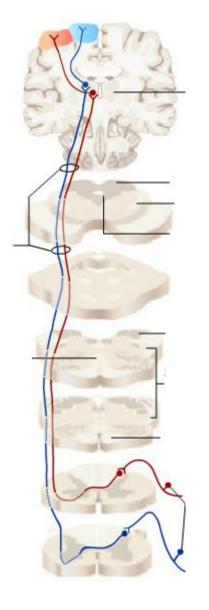


Somatosensitivity, viscerosensititvity, proprioception and pain II 17

http://neuroscience.uth.tmc.edu

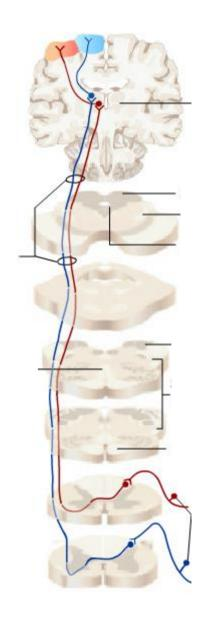
MED

• Tr. Spinothalamicus



MUNI Med

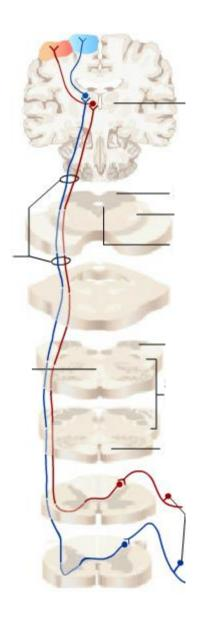
- Tr. Spinothalamicus
- Younger structure primarily connected to neocortex
- "High capacity/resolution"



MED

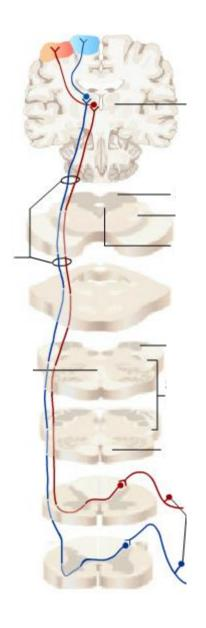
19 Somatosensitivity, viscerosensititvity, proprioception and pain II

- Tr. Spinothalamicus
- Younger structure primarily connected to neocortex
- "High capacity/resolution"
- Detail information about pain stimuli (sharp, localized pain)
- Information about temperature

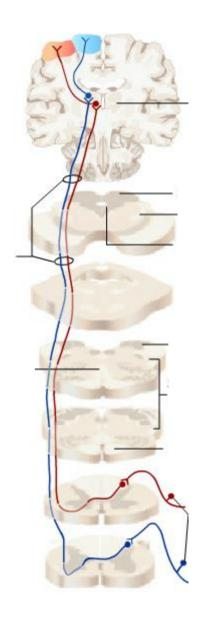


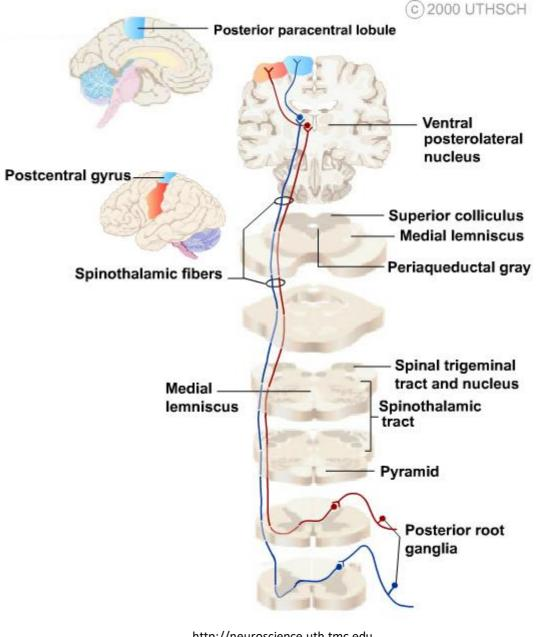
 $M \vdash D$

- Tr. Spinothalamicus
- Younger structure primarily connected to neocortex
- "High capacity/resolution"
- Detail information about pain stimuli (sharp, localized pain)
- Information about temperature
- Crude touch sensation



- Tr. Spinothalamicus
- Younger structure primarily connected to neocortex
- "High capacity/resolution"
- Detail information about pain stimuli (sharp, localized pain)
- Information about temperature
- Crude touch sensation
- The fibers cross midline at the level of entry segment

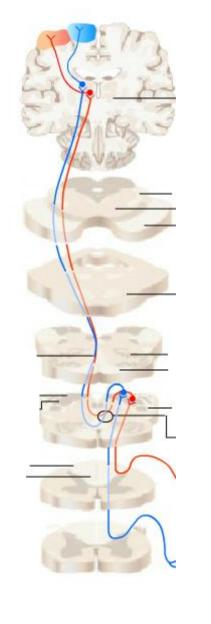




MUNI

MED

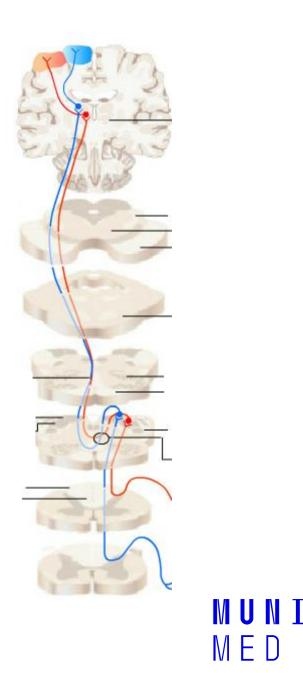
• Tr. Spinobulbaris



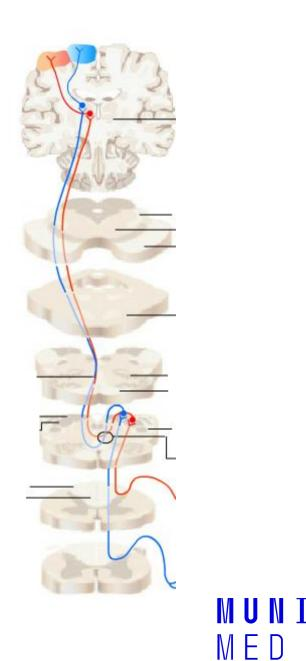
24 Somatosensitivity, viscerosensititvity, proprioception and pain II

MUNI Med

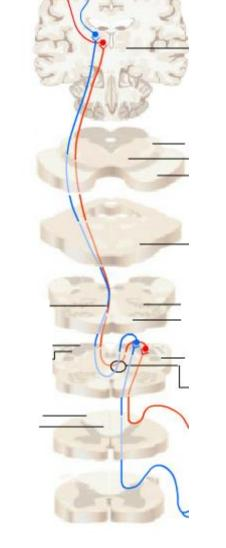
- Tr. Spinobulbaris
- The youngest system
- High capacity



- Tr. Spinobulbaris
- The youngest system
- High capacity
- Tactile sensation
- Vibration



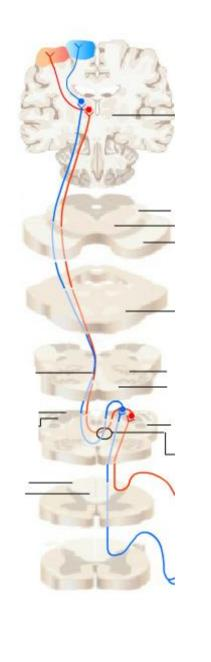
- Tr. Spinobulbaris
- The youngest system
- High capacity
- Tactile sensation
- Vibration
- Fine motor control
- Better object recognition
- Adaptive value



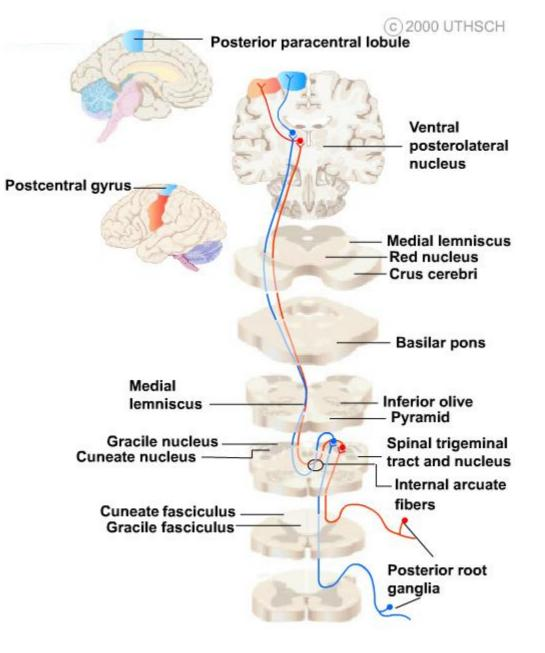
27 Somatosensitivity, viscerosensititvity, proprioception and pain II

MUNI MED

- Tr. Spinobulbaris
- The youngest system
- High capacity
- Tactile sensation
- Vibration
- Fine motor control
- Better object recognition
- Adaptive value
- The fibers cross midline at the level of medulla oblongata



 $M \in D$

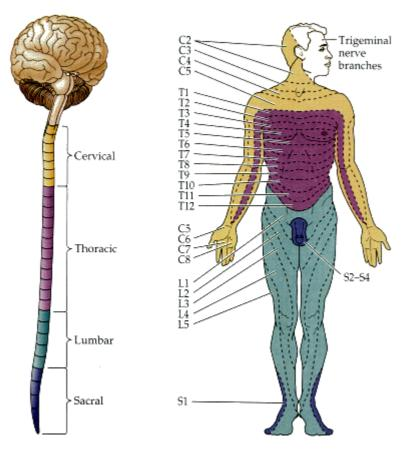


MUNI

MED

Dermatoms

• Somatotopic organization somatosensitve nerves

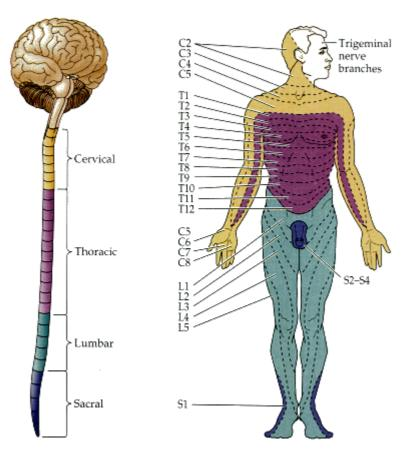


http://www.slideshare.net/drpsdeb/presentations

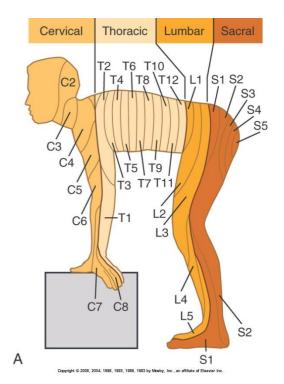
MUNI MED

Dermatoms

• Somatotopic organization somatosensitve nerves



http://www.slideshare.net/drpsdeb/presentations



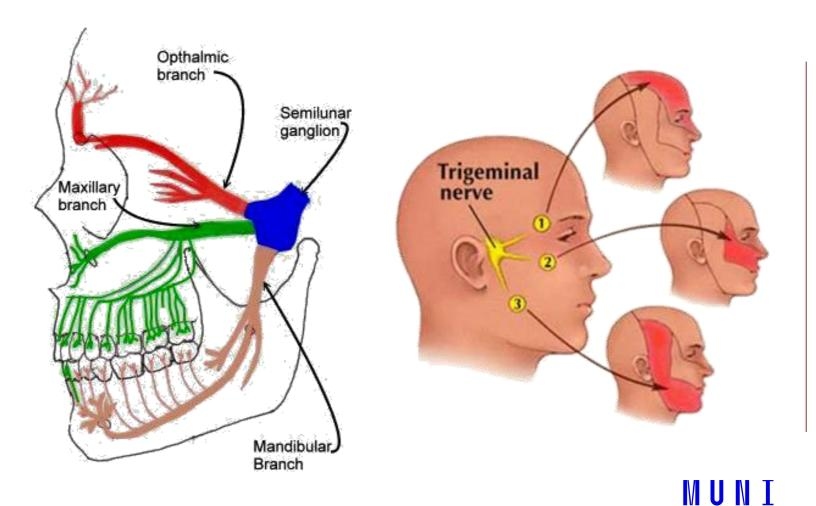
http://www.slideshare.net/CsillaEgri/presentations

MUNI

MED

Trigeminal system

- Spinal TS
 - Pain, temperature
- Main sensory TS
 - Touch, proprioception



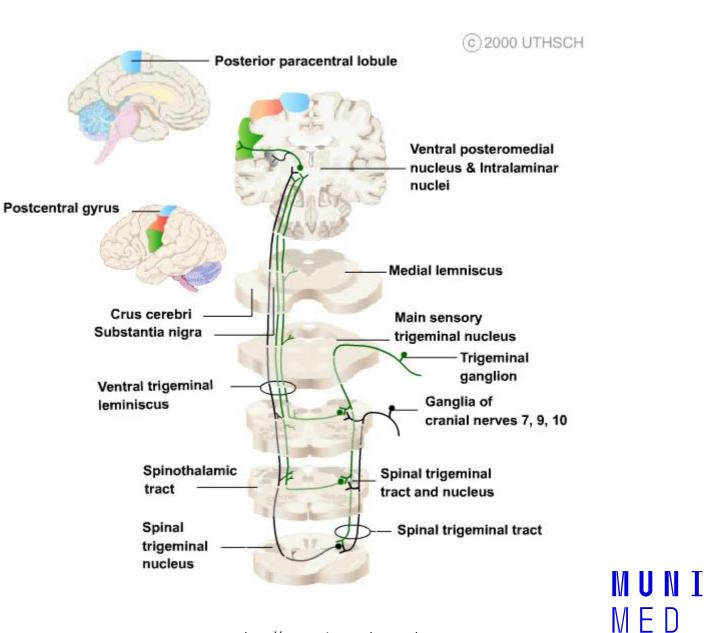
MED

Table IThe Sensory Modalities Represented by the Somatosensory Systems				
Modality	Sub Modality	Sub-Sub Modality	Somatosensory Pathway (Body)	Somatosensory Pathway (Face)
Pain	sharp cutting pain		Neospinothalamic	Spinal Trigeminal
	dull burning pain		Paleospinothalamic	
	deep aching pain		Archispinothalamic	
Temperature	warm/hot		Paleospinothalamic	
	cool/cold		Neospinothalamic	
Touch	itch/tickle & crude touch		Paleospinothalamic	
	discriminative touch	touch	Tr. spinobulbaris	Main Sensory Trigeminal
		pressure		
		flutter		
		vibration		
Proprioception	Position: Static Forces	muscle length		
		muscle tension		
		joint pressure		
	Movement: Dynamic Forces	muscle length		
		muscle tension		
		joint pressure		
		joint angle		

http://neuroscience.uth.tmc.edu/s2/chapter02.html

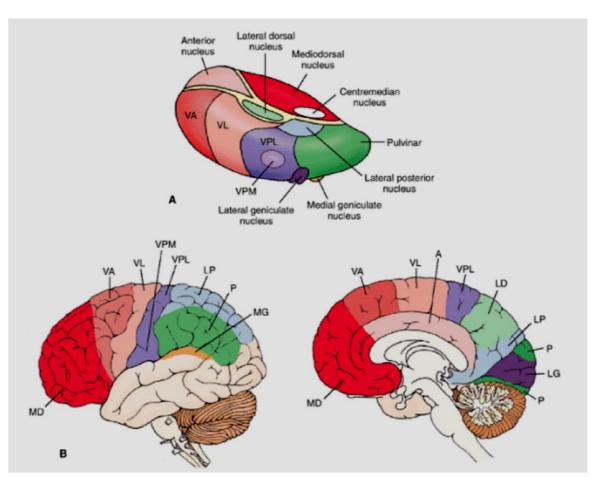
Trigeminal system

- Spinal TS
 - Pain, temperature
- Main sensory TS
 - Touch, proprioception



Thalamus and neocortex

- Almost all the afferent information gated in the thalamus
- Olfaction is an exception
- Bilateral connections between neocortex and thalamus

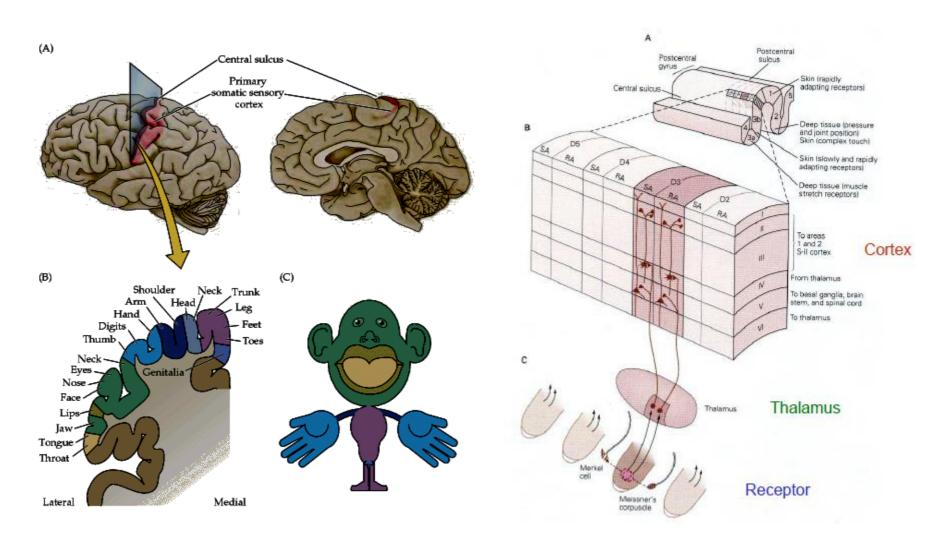


http://www.slideshare.net/drpsdeb/presentations

MUNI MED

Neocortex

- Somatotopic organization
- Cortical
 magnification



http://www.slideshare.net/drpsdeb/presentations

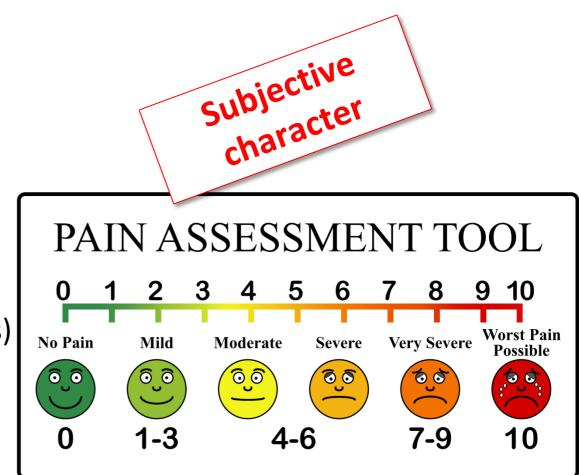
http://www.shadmehrlab.org/Courses/physfound_files/wang_5.pdf

MUNT

MED

Pain

- Distressing feeling associated with real or potential tissue damage
- Sensor x psychological component
- Physiological pain (nociceptor activation)
- Pathological pain (not mediated by nociceptors)
- Acute (up to 6months) "activiting"
- Chronic (more than 6 months) "devating"

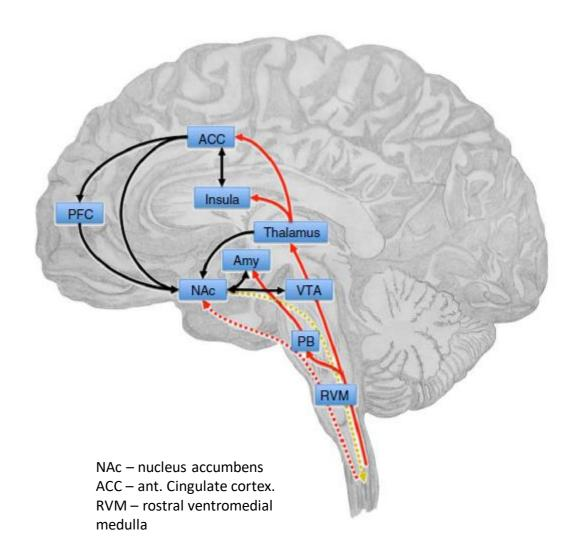


https://www.cheatography.com/uploads/davidpol_1460561912_Pain_Scale__Arvin61r58.png

Pain and limbic system

Navratilova E, Porreca F. Reward and motivation in pain and pain relief. *Nat Neurosci*. 2014;17:1304–1312.

Figure 1 The corticolimbic circuit integrates motivationally salient information, including pain, and makes decisions about action selection. The NAc receives afferent nociceptive information through connections with the thalamus, parabrachial area (PB), amygdala (Amy) and ACC. Direct projections from the spinal cord to the NAc may be postulated on the basis of findings in rodents⁴⁷ (red lines). VTA dopaminergic inputs to the NAc signal saliency, as well as the value of pain or relief. Corticostriatal connections from prefrontal, orbitofrontal and anterior cingulate cortices contribute to affective, emotional and cognitive control of pain perception and are involved in motivational decision-making. In the NAc, glutamatergic outputs from the amygdala converge on dopaminergic terminals from the VTA and influence motivated behavior in response to stress and anxiety (black lines). A descending pathway from the NAc that can modulate spinal nociceptive signals, possibly via the RVM, has been suggested¹⁰⁹ (gold dotted line). Chronic pain states are characterized by anatomical and functional reorganization of the corticolimbic circuit, including changes in gray matter density in the PFC, ACC and NAc and increased functional connectivity between the PFC and NAc108.

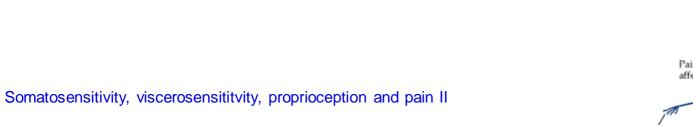


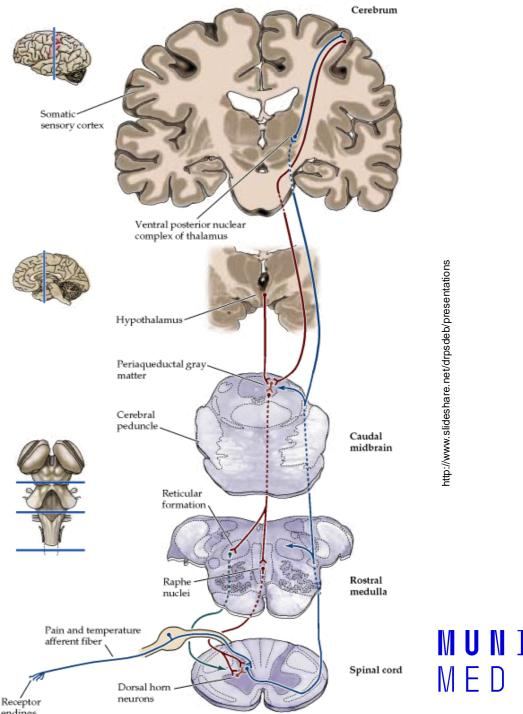
MUNI MED

Descendent pathways modulating pain

- Somatosemcoric cortex
- Hypotalamus
- Periaquaeductal gray
- Nuclei raphe

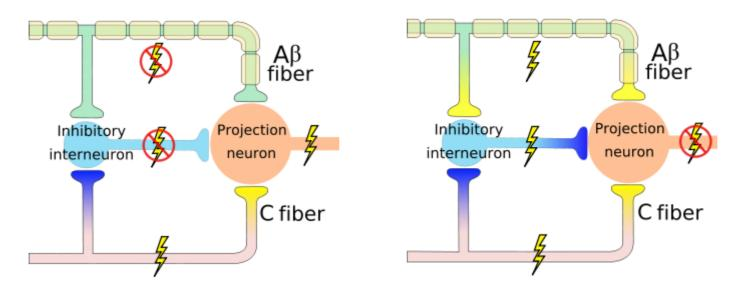
39





Pain modulation on the spinal level

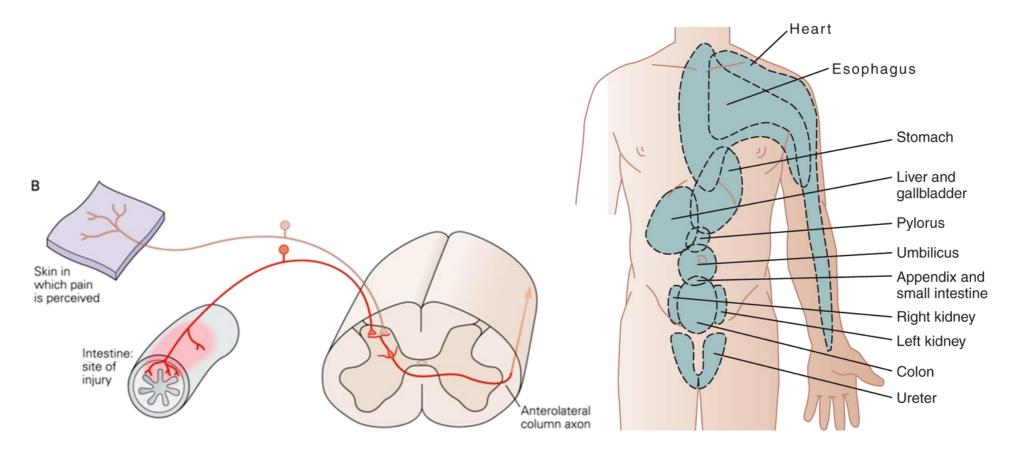
Gate control theory of pain



MED

https://en.wikipedia.org/wiki/Gate_control_theory

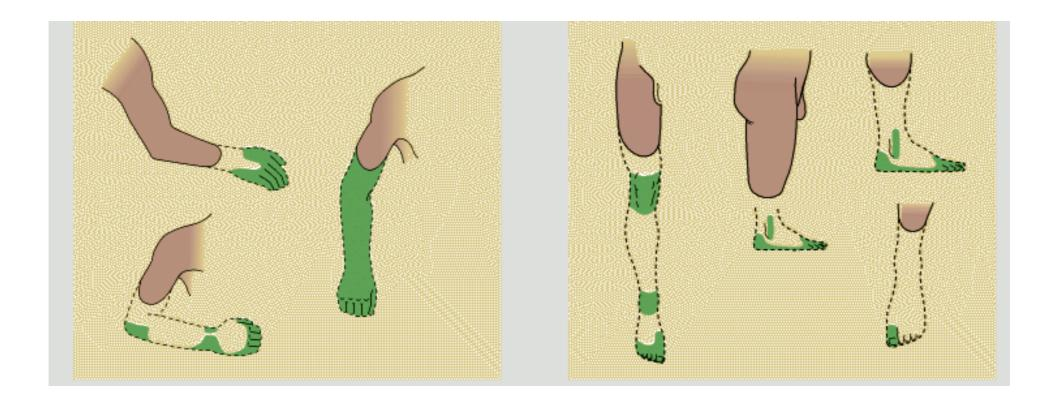
Referred pain



http://www.slideshare.net/drpsdeb/presentations

MUNI MED

Phantom limb pain



http://www.slideshare.net/drpsdeb/presentations

MUNI MED

MUNI MED

73. Basic functional comparison of somatosensitivity, viscerosensitivity and proprioception, the importance of sensitivity for immediate and long-term survival

- ✓ Somatosensitivty vs. viscerosensitivty vs. proprioception
 - Definition, fuctional comparison
- ✓ Somatosensory pathways (three systems)
 - Function/resolution
 - Importance for survival (i.e. pain for immediate, proprioceptirn for better adaptation)
- ✓ Optionaly brief overview of proprioception
 - Muscle spindles vs. Golgi tendon organs (Motor system I)

MUNI MED

74. Pain

- ✓ Definition of pain
- ✓ Classification of pain (physiological, pathological, acute, chronic)
- ✓ Somatosensory pathways involved in pain perception
 - Fast vs. slow pain
- ✓ Pain modulation
 - Overview of structures involved in pain modulation
 - Gate control theory
- ✓ Referred pain vs. phantom limb pain

MUNI NED