

Anticonvulsive drugs (antiepileptics)

Epilepsy

-brain disorder characterized by an enduring predisposition to generate epileptic seizures and by the neurobiologic, cognitive, psychological, and social consequences of this condition

-Seizures

- -manifestation of abnormal hypersynchronous or hyperexcitable discharges of cortical neurons
- —many causes, including a genetic predisposition for certain types of seizures, head trauma, stroke, brain tumors, alcohol or drug withdrawal, repeated episodes of metabolic insults, such as hypoglycemia

-Prevalence 0,5–1 %

Types of seizures



Types of seizures



Factors lowering seizure threshold

- -Sleep deprivation
- -Alcohol withdrawal
- —Television flicker
- -Epileptogenic
 - drugs
- -Systemic infection
- —Head trauma
- -Recreational
 - drugs
- -Non-compliance
- -Menstruation
- -Dehydration

- -Barbiturate withdrawal
- -Benzodiazepine
 - withdrawal
- -Hyperventilation
- -Flashing lights
- —Diet and missed meals

 $M \vdash D$

- —Stress
- -Intense exercise

Pharmacotherapy

- —The goal to achieve a seizure-free status without adverse effects
- Monotherapy is desirable avoids drug interactions
 Many of the older anticonvulsant agents have hepatic enzyme inducing properties
- —Main mechanism to stabilize membrane of neuron and to decrease the excitability

	Drug	International abbreviation	Date of introduction in market
First generation	Bromide	-	1857
	Phenobarbital	PB	1912
	Phenytoin	PHT	1960
	Primidone	PRM	1960
	Sulthiame	STM	1960
	Carbamazepine	CBZ	1965
	Valproate	VPA	1970
Second generation	Clobazam	CLB	1979
	Vigabatrin	VGB	1989
	Oxcarbazepine	OXC	1990
	Lamotrigine	LTG	1991
	Gabapentin	GBP	1994
	Felbamate	FBM	1994
	Topiramate	TPM	1995
	Tiagabine	TGB	1996
	Levetiracetam	LEV	2000
	Pregabalin	PGB	2005
	Zonisamide	ZNS	2007
	Stiripentol	STP	2007
	Rufinamide	RUF	2007
Third generation	Eslicarbazepine (acetate)	ESL	2010
	Lacosamide	LCM	2010
	Retigabine/ezogabine	RTG/EZG	2011
	Perampanel	PER	2012
	Everolimus	EVR	2017 An Pediatr (Barc).
	Brivaracetam	BRV	2019;91(6):415.e1
	Cannabidiol	CBD	2019 -415.e10

Mechanisms of action

-Classical

—Enhancement of GABA mainly via GABA-A rc

-Inhibition of sodium channel function

-Inhibition of calcium channel function

-Mechanisms of newer drugs

- -Inhibition of glutamate release
- -Inhibition of GABA uptake
- -AMPA receptor antagonism
- -Synaptic vesicle protein SV2A

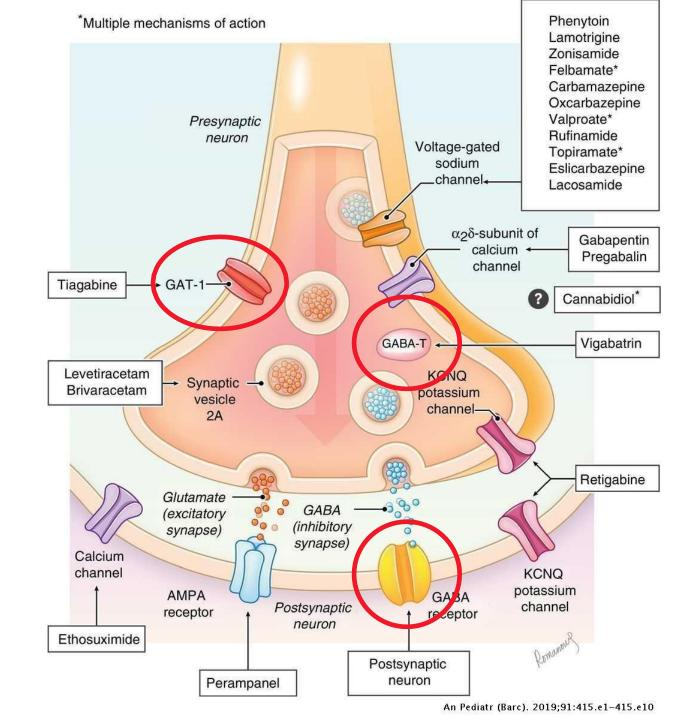
-(multiple mechanisms)

GABA-ergic drugs

- -Barbiturates (phenobarbital), BZD
- —Tiagabine inhibitor of GABA transporter (increases
 - extracellular GABA)

-Stiripentol

- -increases GABA effect similarly as barbiturates and inhibits lactate dehydrogenase, which may reduce metabolic energy production requiered to mainain the seizure, used as adjunctive treatment in children
- -GABAergics may exacerbate absences

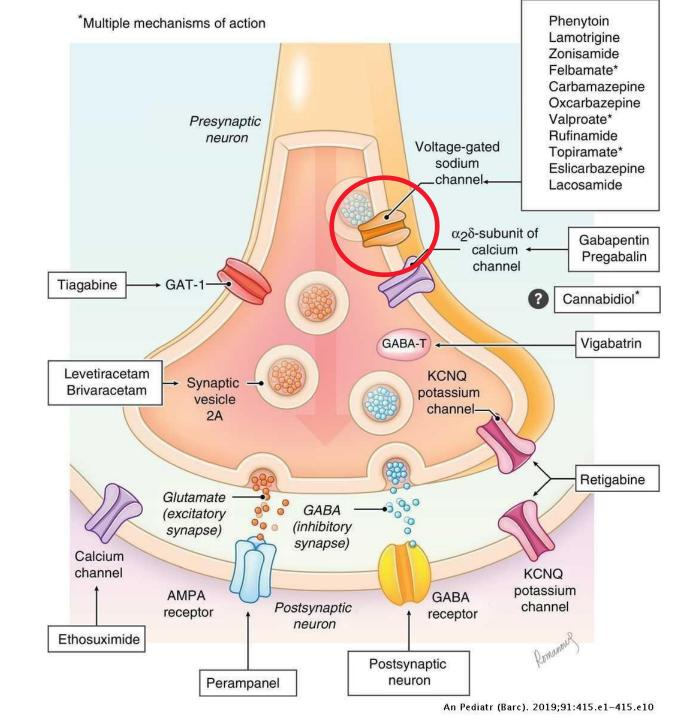


An Pediatr (Barc). 2019;**91(6)**:415.e1---415.e10

Na+ channel inhibitors

- -Carbamazepine
- -Lamotrigine
- -Phenytoin
- -Lacosamide

-Bind preferentially to incativated channels and lower the number of functional channels able to generate action potential



An Pediatr (Barc). 2019;**91(6)**:415.e1---415.e10

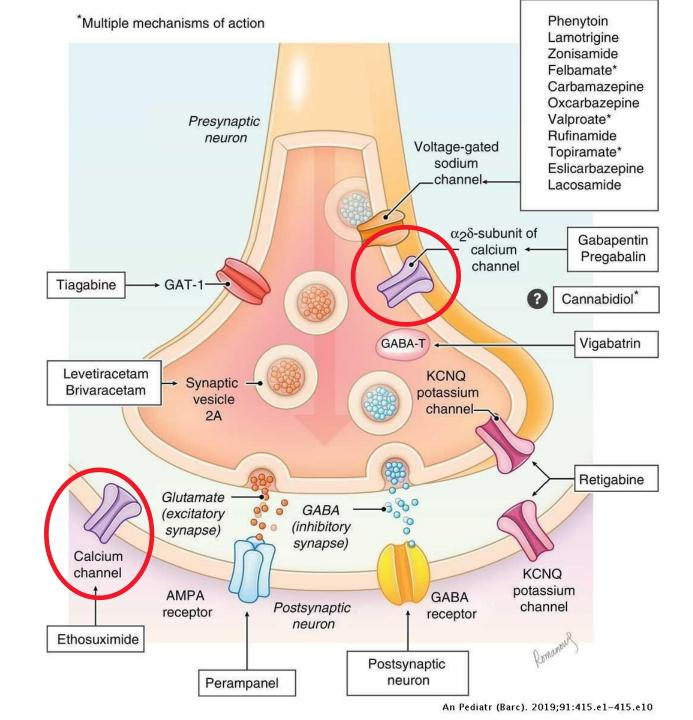
Ca2+ channel inhibitors

-Ethosuximide, valproate

—Act primarily on T type channels in the thalamus, which are responsible for absences

-Gabapentin, pregabalin

- -GABA analogues, act primarily on P/Q type channels
- —Lower trafficking of the channels to the membrane reduce the calcium entry to the cell
 - reduce neurotransmitter release



An Pediatr (Barc). 2019;**91(6)**:415.e1---415.e10

Other mechanisms

-Levetiracetam, brivaracetam

—Bind to SV2A protein and probably have also other mechanisms

- —Perampanel, topiramate (multiple mechanisms)
 - —AMPA antagonism

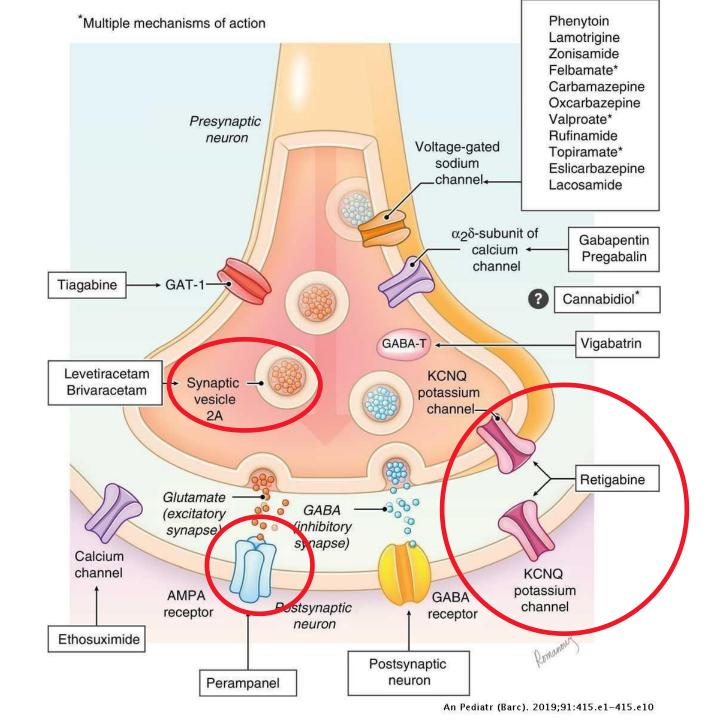
-Rufinamide

-Inhibition of GABA reuptake

-Retigabine

-Opens KCNQ/Kv7 potassium channels

MUNI Med



An Pediatr (Barc). 2019;**91(6)**:415.e1---415.e10

Multiple mechanisms

-Valproate

—Inhibition of both sodium and calcium channels (T type), GABA transaminase

-All types of seizures

-Felbamate

—Inhibition of both sodium and calcium channels, GABA-A and NMDA rc

-Lennox-Gastaut sy

-Topiramate

- -Inhibition of both sodium and calcium channels, GABA-A and AMPA rc
- -Lennox-Gastaut sy

-Zonisamide

- -Inhibition of both sodium and calcium channels, GABA-A rc
- -Partial seizures

Choice of anticonvulsant agent

<u>https://pathways.nice.org.uk/pathways/epilepsy#path=view%3A/pathways/epilepsy/anti-epileptic-drugs-to-offer-based-on-presenting-epilepsy-seizure-types.xml&content=view-node%3Anodes-absence-seizures</u>

All types of seizures

-All but absence

-Carbamazepine (oxcarbazepine, eslicarbazepine), phenytoin, phenobarbital (primidon)

-All

-Vigabatrin, lamotrigine, valproate

Treatment of specific types of seizures

-Absence

- -ethosuximide or valproate
- -lamotrigine

-Partial (focal) seizures

- -Carbamazepine or lamotrigine
- -Valproate, levetiracetam, clobazam, gabapentin, topiramate

-Generalised tonic-clonic seizures

- -Valproate, carbamazepine or lamotrigine
- -Topiramate, levetiracetam

-Myoclonic seizures

-Valproate, topiramate, levetiracetam

Status epilepticus

- -Critical, life threatening condition, one seizure comes after another without recovery, lasts at least 30 min, fatal in 5-10% patients
 - —Shall be distinguished from a series of seizures with recovery in between
- —Causes frontal lobe lesion (including stroke), head trauma, anticonvulsant discontinuation, alcohol withdrawal, metabolic
 - disturbances, pregnancy
 - —Requires inpatient treatment energetically demanding condition, hypoglycaemia, lung edema, hyperthermia, excitotoxicity, …
- -Lorazepam IV or midazolam IM or diazepam rectally

Epilepsy resistant to monotherapy

—Consider combination therapy when:

- -Treatment with two first line AEDs has failed
- —The first well-tolerated drug substantially improves seizure control, but fails to produce seizure freedom at maximal dosage.
- —The choice of drugs in combination should be matched to the patient's seizure type(s) and should be limited to two or at most three AEDs.

-Gabapentin, lacosamide, lamotrigine, levetiracetam, pregabalin, topiramate, zonisamide (alphabetical order) may be considered as adjunctive therapy dependent on patient and seizure type.

Other uses on antiepileptic drugs

Bipolar disorder (valproate, carbamazepine, oxcarbazepine, lamotrigine, topiramate)
Prophylaxis of migraine (valproate, gabapentin, topiramate)

- —Anxiety disorders (gabapentin, pregabalin)
- —Neuropathic pain (gabapentin, pregabalin, carbamazepine, lamotrigine)

Generic substitution

-Changing the formulation or brand of AED is NOT recommended because different preparations may vary in bioavailability or have different pharmacokinetic profiles and, thus, increased potential for reduced effect or excessive side effects.