Poll in ZOOM

Bingo

Regularly reads the Nutrition Facts Label	Has a home- cooked dinner on most nights	Made half their plates fruit and vegetables yesterday	Eat fruit more than three times per day
Has fruit for dessert often	Chooses fat-free or low-fat milk and dairy products	Doesn't drink soda	Chooses whole- grain products when available
Eat breakfast every day	Eat multiple coloured vegetable every day	Drink water more than 1L per day	Avoids salty foods
Eat dietary supplements	Avoids oversized portions	Avoids fast food	Fat off of meat

2. Determinants of People Nutrition

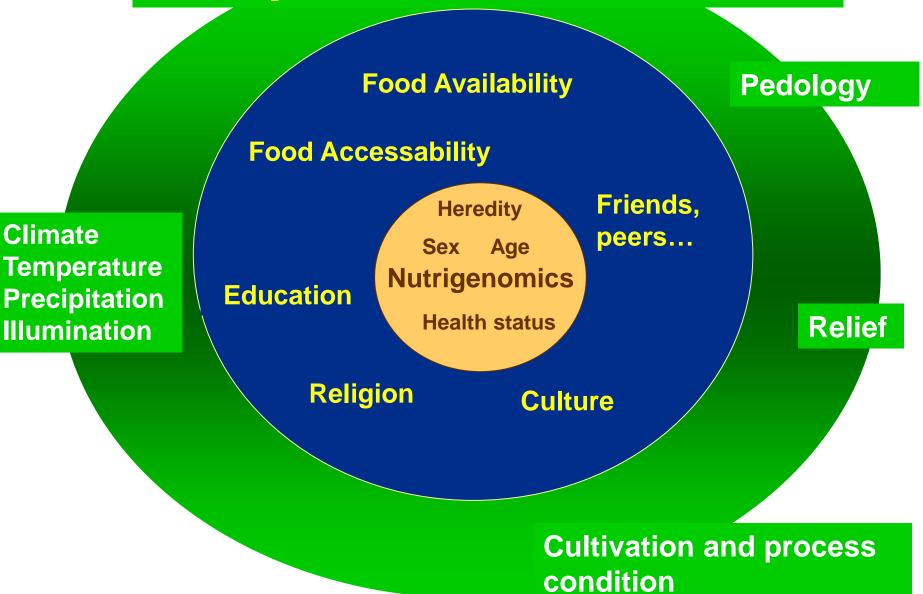


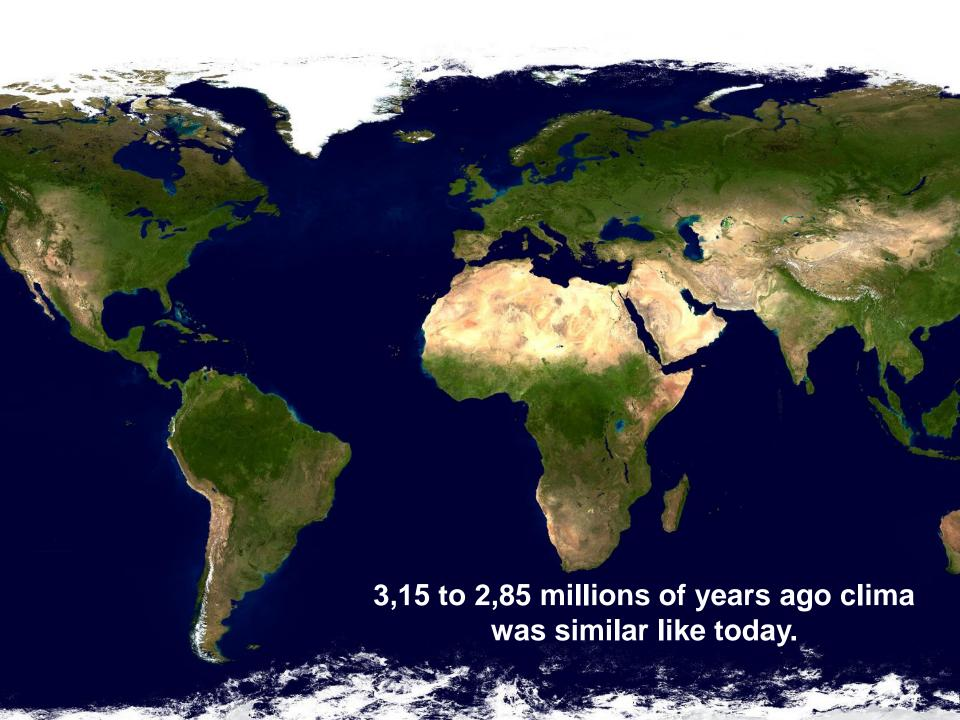
Contents

- 1. Nutrition in Time and Space
- PALEOLITHIC
- NEOLITHIC
- NUTRITION TODAY

 North and South Europe, Slovenia

Space Determinants




























Homo habilis

Homo erectus (1,6 million years)





H. neandertalensis350 000 to 30 000 years



Homo sapiens250 000 years



Year 2018

Paleolithic


■ 1 000 000 to 8 000 BC

Living place: caves



■ Tools of stone, bone and wood

Using fire, hunting and gatherer



- Meat
- Fish, shell, snail, crab
- Insects
- Fruit
- Vegetables
- Nuts



ARTICLE

A Palaeolithic diet improves glucose tolerance more than a Mediterranean-like diet in individuals with ischaemic heart disease

- S. Lindeberg T. Jönsson Y. Granfeldt •
- E. Borgstrand · J. Soffman · K. Sjöström · B. Ahrén

Received: 1 May 2007 / Accepted: 4 May 2007 / Published online: 22 June 2007

© Springer-Verlag 2007

Neolithic or New Stone age 8 000 to 2 000 BC

- Metal tool (cooper, bronze, iron)
- Farming
- Agriculture





Contents lists available at ScienceDirect

Comptes Rendus Biologies

www.sciencedirect.com

Review/Revue

Last hunter-gatherers and first farmers of Europe

Les derniers chasseurs-cueilleurs et les premiers agriculteurs en Europe

Anne Tresset *, Jean-Denis Vigne

UMR 7209 CNRS, archéozoologie, archéobotanique, Muséum national d'histoire naturelle, 55, rue Buffon, 75005 Paris, France

ARTICLE INFO

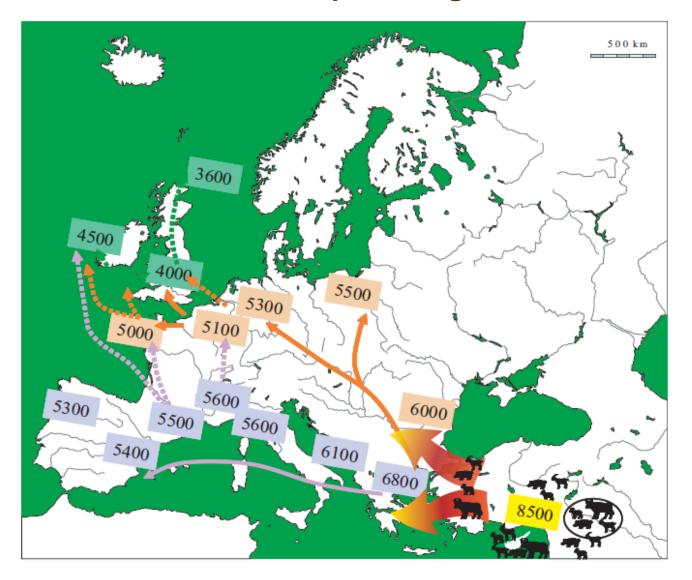
ABSTRACT

Keywords: Europe

The Neolithisation of Europe has seen the transformation of hunting-gath into farming communities. At least partly exogenous in its origins, this proce transformations in many aspects of life-styles, such as social structures, land involved the arrival of new human populations and gave way to the intentional or unwanted of many non-European animal and plant species. It

Neolithic Domesticates

Chronology and main routes of dissemination of domesticates in Europe during the Neolithic



Source: A. Tresset, J.-D. Vigne / C. R. Biologies 334 (2011) 182-189



Chemical Geology 218 (2005) 103-116



www.elsevier.com/locate/chemgeo

Paleodietary reconstruction of a Neolithic population in Slovenia: A stable isotope approach

Nives Ogrinca,*, Mihael Budjab

Lozef Stefan" Institute, Dept. Environ. Sci., Jamova 39, 1000 Ljubljana, Slovenia
Department of Archaeology, University of Ljubljana, 1000 Ljubljana, Slovenia

Received 27 February 2004; received in revised form 2 December 2004; accepted 26 January 2005

Abstract

The nutritional habits of Neolithic farmers living during the period 6400 to 5300 years cal BP in the interior of Slovenia were determined using stable isotopes of carbon and nitrogen. Human and domesticated and wild animals bone collagen samples found in Ajdovska jama cave, as well as food residuals composed of wheat grains and plants in associated ceramics were isotopically analyzed. The results indicate that the human diet was based on foods of terrestrial origin consisting primarily of cereals and herbivores, most probably the domestic animals raised at that time. The significantly higher δ^{15} N values found in infants and young children indicate "nursing effects". The pattern of dietary habits rapidly changed in older children accorded similar dietary status as their parents.

© 2005 Elsevier B.V. All rights reserved.

Keywords: Paleodiet; Stable carbon; Nitrogen; Collagen; Neolithic population; Slovenia



The diet was based mostly on:



- Cereals (wheat, barley; 39 %)
- Domestic animals (sheep, goat; 44 %)
- Wild animals (17 %)

The significantly higher 15N values found in infants and young children indicate nursing effects.




Thirty thousand-year-old evidence of plant food processing

Anna Revedin,^{a,1} Biancamaria Aranguren,^b Roberto Becattini,^a Laura Longo,^c Emanuele Marconi,^d Marta Mariotti Lippi,^e Natalia Skakun,^f Andrey Sinitsyn,^f Elena Spiridonova,^g and Jiří Svoboda^{h,i}

<u>Author information</u> ► <u>Copyright and License information</u> ►

"The three sites suggest that vegetal food processing, and possibly the production of flour, was a common practice, widespread across Europe from at least ~30,000 y ago."



Picture A: Grindstone and pestle grinder

What we are eating today?

- Milk and dairy products
- Cereal and cereal product
- Oil, margarine
- Salt
- Sugar

... 70 % of all food in North Europe

What the World Eats

■ The first family visited by photographer Peter Menzel and journalist Faith D'Alusio was the Çelik family from Turkey in January 2000. Since then the pair have interviewed and photographed families from all over the world. The last family to be photographed were the Sturms in Germany in June 2013. Three Norwegian families have been portrayed for the exhibition at the Nobel Peace Center.

Source:

<u>http://www.nobelpeacecenter.org/en/exhibitions/hungry-planet/</u> (February, 2014)

WHAT THE WORLD EATS


Germany: 325.81 \$



Japan: 317.25 \$



Chad: 1.23 \$



Kuwait: 221.45 \$



Mexico: 189.09 \$



China: 155.06 \$











Italy: 260.11 \$



Egypt: 68.53 \$



Mongolia: 40.02 \$



Ecuador: 31.55 \$



India: 39.27 \$



Mali: \$26.39



Greenland: 277.12 \$



Turkey: 145.88 \$



Australia: 376.45 \$













Brno, 2007

Joensuu, 2018








< 35 % muscle

> 25 % (M) and > 35 % (W) muscle



1 000 000 years ago

2018

Find a Job M&S Wine Feedback Like 394k Follow @MailOnline

Monday, Sep 30 2013 12PM 14°C 25 3PI

MailOnline




Home News U.S. Sport TV&Showbiz Femail Health

Science | Money | RightMinds | Coffee Break | Trave

Kredito

Health Home | Health Directory | Health Boards | Diets | MyDish Recipe Finder



Parents may soon outlive obese children

Site Web

by JAMES CHAPMAN and TIM UTTON, Daily Mail.

Parents could soon begin to outlive their children because of an epidemic of obesity afflicting the younger generation.

Many youngsters are now so grossly overweight they face premature death caused by a heart attack or stroke.

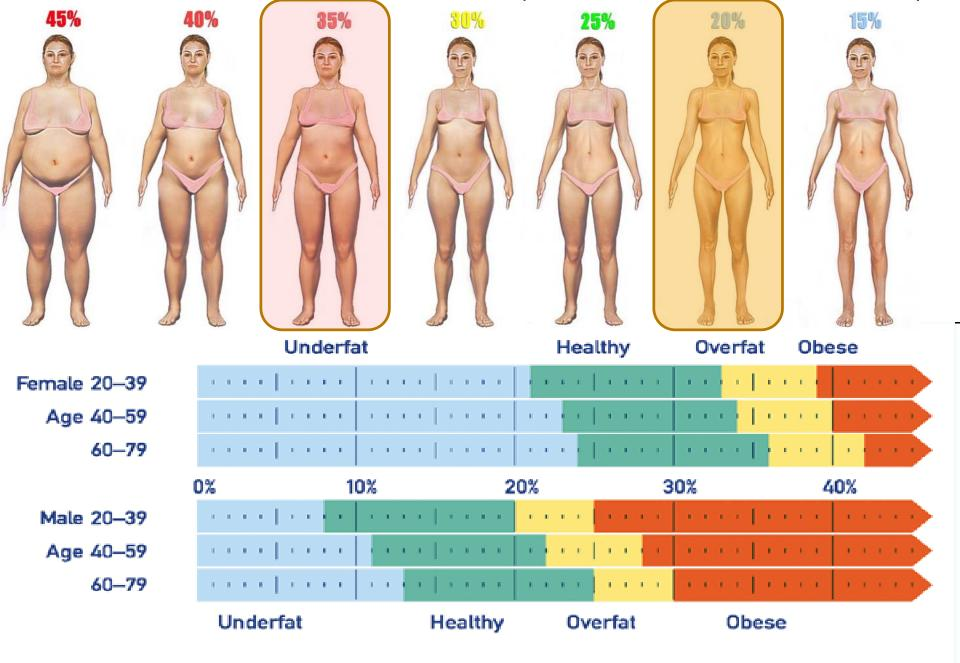
The impending health disaster is blamed on the rise of aggressively-marketed, fat-laden fast food and couch potato lifestyles.



C Retna

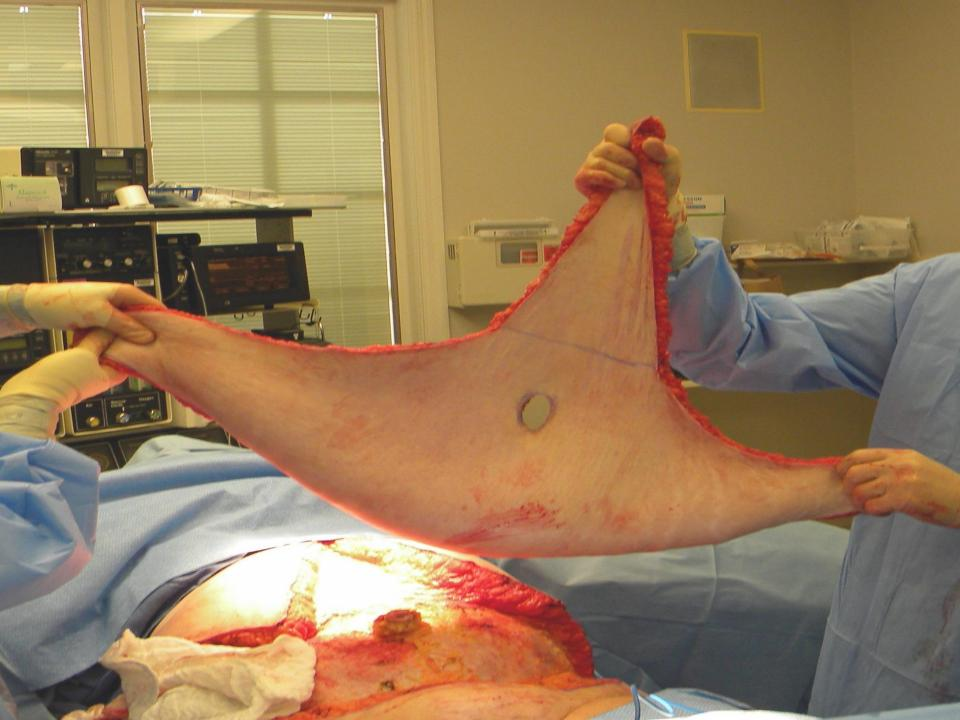






Healthy body fat percentage for standard adults 1,2

- Based on NIH/WHO BMI Guidelines.
- 2. As reported by Gallagher et al at NY Obesity Research Centre.



Trends in adult body-mass index in 200 countries from 1975 to 2014: a pooled analysis of 1698 population-based measurement studies with 19.2 million participants



NCD Risk Factor Collaboration (NCD-RisC)*

<u>oa</u>

Summary

Background Underweight and severe and morbid obesity are associated with highly elevated risks of adverse health outcomes. We estimated trends in mean body-mass index (BMI), which characterises its population distribution, and in the prevalences of a complete set of BMI categories for adults in all countries.

Methods We analysed, with use of a consistent protocol, population-based studies that had measured height and weight in adults aged 18 years and older. We applied a Bayesian hierarchical model to these data to estimate trends from 1975 to 2014 in mean BMI and in the prevalences of BMI categories ($<18.5 \text{ kg/m}^2$ [underweight], 18.5 kg/m^2 to $<20 \text{ kg/m}^2$, 20 kg/m^2 , 25 kg/m^2 , 25 kg/m^2 to $<30 \text{ kg/m}^2$, 30 kg/m^2 , 35 kg/m^2 , 35 kg/m^2 to $<40 \text{ kg/m}^2$, $\ge40 \text{ kg/m}^2$ [morbid obesity]), by sex in 200 countries and territories, organised in 21 regions. We calculated the posterior

Lancet 2016; 387: 1377-96 See Comment page 1349

*NCD Risk Factor Collaboration members are listed at the end of the paper

Correspondence to: Prof M ajid Ezzati, School of Public Health, Imperial College London, London W 2 1PG, UK majid.ezzati@Imperial.ac.uk

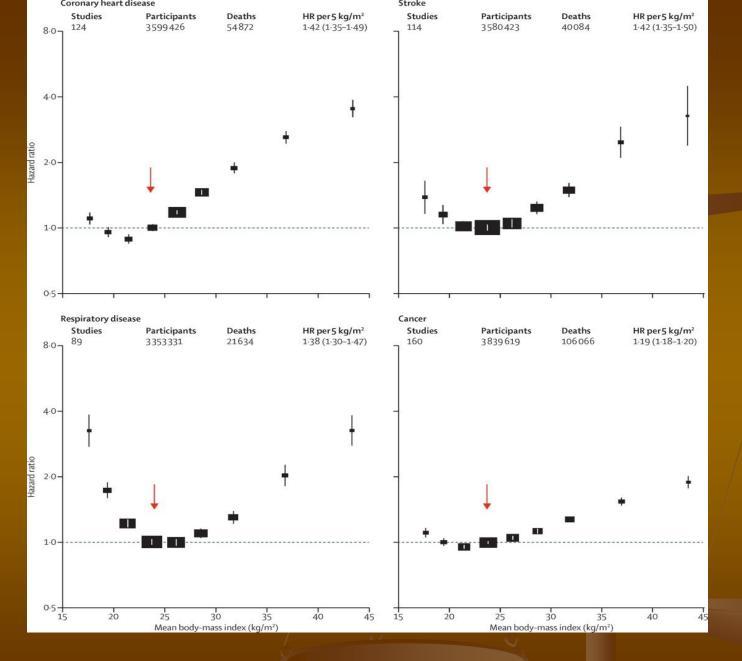
Interpretation If post-2000 trends continue, the probability of meeting the global obesity target is virtually zero. Rather, if these trends continue, by 2025, global obesity prevalence will reach 18% in men and surpass 21% in women; severe obesity will surpass 6% in men and 9% in women. Nonetheless, underweight remains prevalent in the world's poorest regions, especially in south Asia.

Interpretation If post-2000 trends continue, the probability of meeting the global obesity target is virtually zero. Rather, if these trends continue, by 2025, global obesity prevalence will reach 18% in men and surpass 21% in women; severe obesity will surpass 6% in men and 9% in women. Nonetheless, underweight remains prevalent in the world's poorest regions, especially in south Asia.

F a ii f Body-mass index and all-cause mortality: individualparticipant-data meta-analysis of 239 prospective studies in four continents

The Lancet
Volume 388, Issue 10046, Pages 776-786 (August 2016)
DOI: 10.1016/S0140-6736(16)30175-1







Copyright © 2016 The Author(s). Published by Elsevier Ltd. This is an Open Access article under the CC-BY license Terms and Conditions



DEPTOR Cell-Autonomously Promotes Adipogenesis, and Its Expression Is Associated with Obesity

Mathieu Laplante, 1,2 Simon Horvat, 4,5 William T. Festuccia, 6 Kivanç Birsoy, 1,2 Zala Prevorsek, 4 Alejo Efeyan, 1,2 and David M. Sabatini 1,2,3,*

http://dx.doi.org/10.1016/j.cmet.2012.07.008

Source: Cell Metabolism 16, 202–212, August 8, 2012

¹Whitehead Institute for Biomedical Research, Nine Cambridge Center, Cambridge, MA 02142, USA

²Howard Hughes Medical Institute, Department of Biology, Massachusetts Institute of Technology, Cambridge, MA 02139, USA

³Koch Center for Integrative Cancer Research at MIT, 77 Massachusetts Avenue, Cambridge, MA 02139, USA

⁴Department of Animal Science, Biotechnical Faculty, University of Ljubljana, Groblje 3, 1230, Domzale, Slovenia

⁵National Institute of Chemistry, Hajdrihova 19, SI-1001 Ljubljana, Slovenia

⁶Department of Physiology and Biophysics, Institute of Biomedical Sciences, University of São Paulo, 1524 Avenue Prof. Lineu Prestes, São Paulo 05508-900, Brazil

^{*}Correspondence: sabatini@wi.mit.edu



HHS Public Access

Author manuscript

Nat Med. Author manuscript; available in PMC 2017 July 24.

Published in final edited form as:

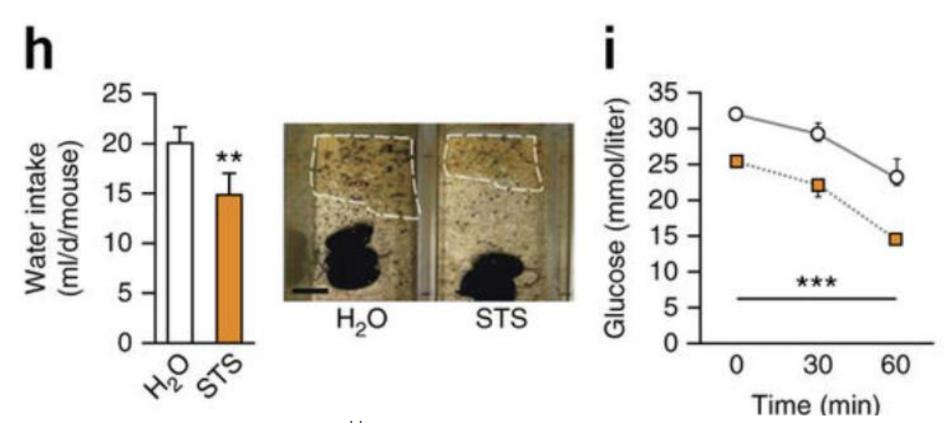
Nat Med. 2016 July; 22(7): 771-779. doi:10.1038/nm.4115.

Genetic identification of thiosulfate sulfurtransferase as an adipocyte-expressed anti-diabetic target in mice selected for leanness

Nicholas M. Morton^{1,*}, Jasmina Beltram², Roderick N. Carter¹, Zoi Michailidou¹, Gregor Gorjanc², Clare Mc Fadden¹, Martin E. Barrios-Llerena¹, Sergio Rodriguez-Cuenca³, Matthew T. G. Gibbins¹, Rhona E. Aird¹, José Maria Moreno-Navarrete^{4,5}, Steven C. Munger⁶, Karen L. Svenson⁶, Annalisa Gastaldello¹, Lynne Ramage¹, Gregorio Naredo¹, Maximilian Zeyda⁷, Zhao V. Wang⁸, Alexander F. Howie⁹, Aila Saari¹⁰, Petra Sipilä¹¹, Thomas M. Stulnig⁷, Vilmundur Gudnason¹², Christopher J. Kenyon¹, Jonathan R. Seckl¹, Brian R. Walker¹, Scott P. Webster¹, Donald R. Dunbar¹, Gary A. Churchill⁶, Antonio Vidal-Puig³, José Manuel Fernandez-Real^{4,5}, Valur Emilsson^{12,13}, and Simon Horvat^{2,14}

Nicholas M. Morton ... Simon Horvat

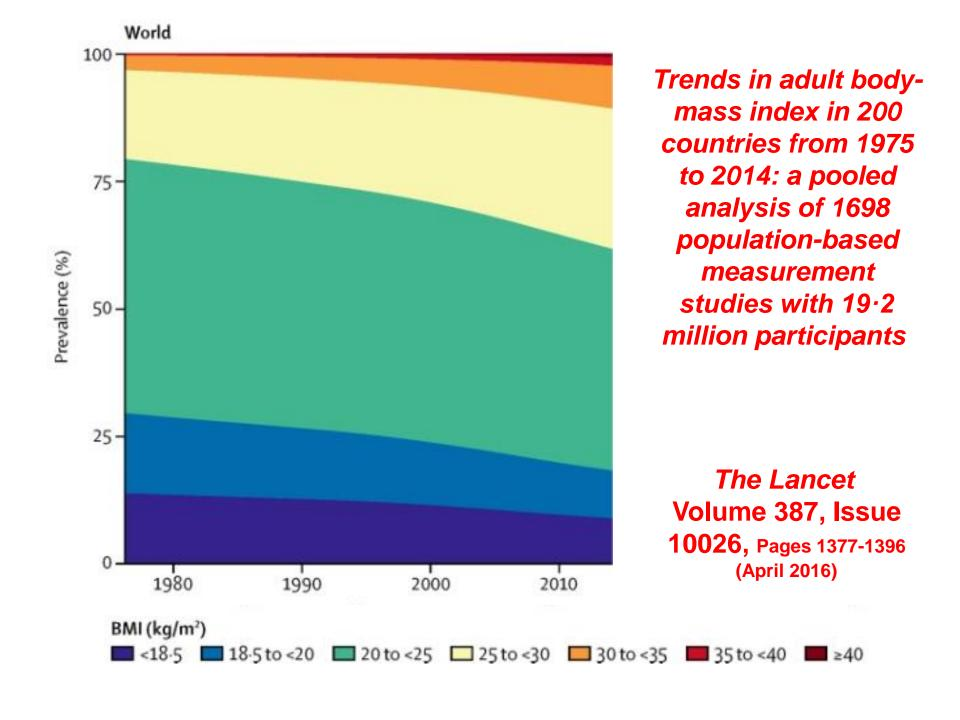
Genetic identification of thiosulfate sulfurtransferase as an adipocyteexpressed anti-diabetic target in mice selected for leanness Nat Med. 2016 Jul; 22(7): 771–779

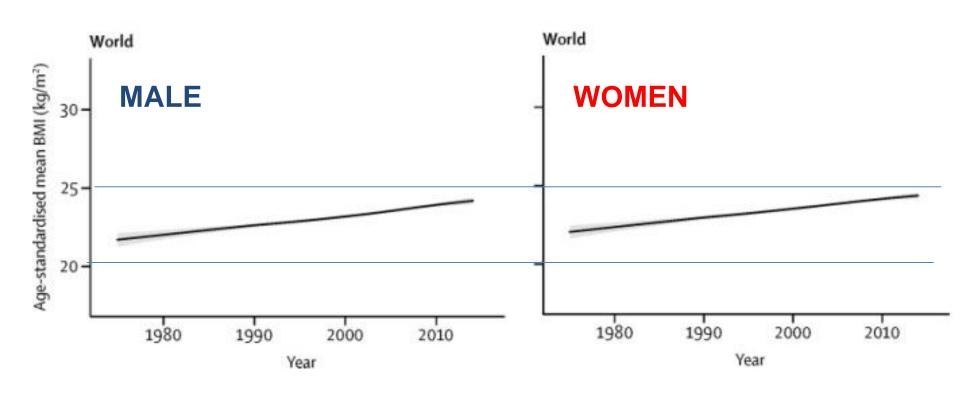


administration (n = 6 mice per group). $^{\dagger\dagger}P < 0.01$ and $^{\ast}P < 0.05$ by two-way ANOVA. (**h**) Quantification of water intake (left) and illustrative images of urine output in the cages (right) of C57BL/KsJ- $Lepr^{db/db}$ mice administered water (H₂O; n = 5) or thiosulfate (STS; n = 6). Scale bar, 5 cm. (**i**,**j**) insulin tolerance (**i**) and



Source: http://www.dailymail.co.uk/video/sciencetech/video-1042557/Scientists-control-hunger-mice-using-LASERS.html





The Lancet, Volume 387, Issue 10026, Pages 1377-1396 (April 2016)

The prevalence of excess weight and obesity in Slovenian children and adolescents from 1991 to 2011

Marjeta Kova

University of Ljubljana, marjeta.kovac@fsp.uni-lj.si

Gregor Jurak

University of Ljubljana, gregor.jurak@fsp.uni-lj.si

Bojan Lesko ek

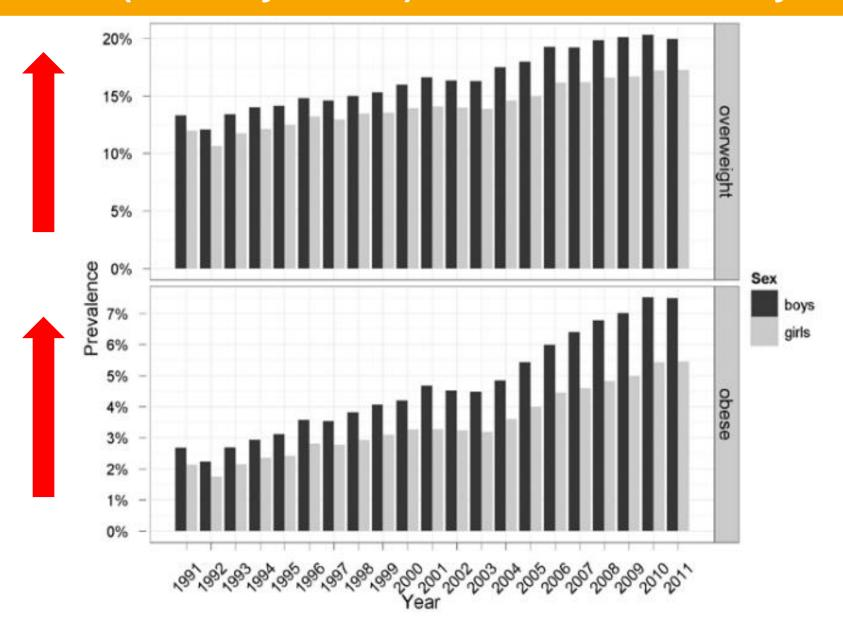
University of Ljubljana, bojan.leskosek@fsp.uni-lj.si

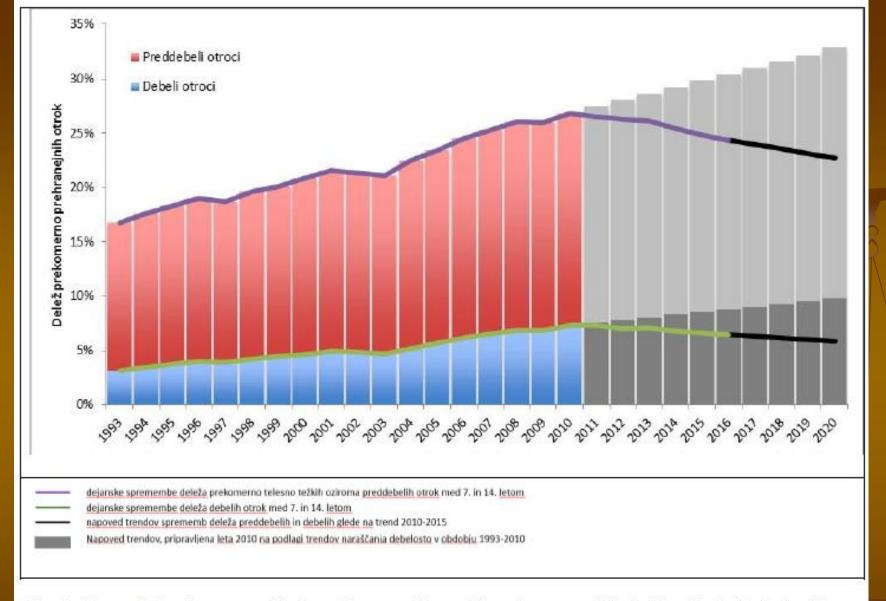
Abstract

The proportion of overweight children and adults has been growing rapidly in recent years in many Europe an and other countries. The survey examined excess weight and obesity in a population of Slovenian boys and girls aged seven through eighteen from 1991 to 2011 with the use of an annually repeated cross-sectional study of data from the SLOFIT fitness evaluation system. The BMI cut-off points of the International Obesity Taskforce were used to identify excess weight and obesity. During 1991–2011 period, excess weight and obesity have become clearly more prevalent in Slovenian children. The proportion of excess weight and obesity is more obvious in boys than in girls, especially among adolescents.

Source: ANTHROPOLOGICAL NOTEBOOKS, 18 (1): 91–103. © Slovene Anthropological Society 2012

Prevalence of excess weight and obesity in Slovenia Youth (7 to 18 year old) from 1991 to 2011 by sex

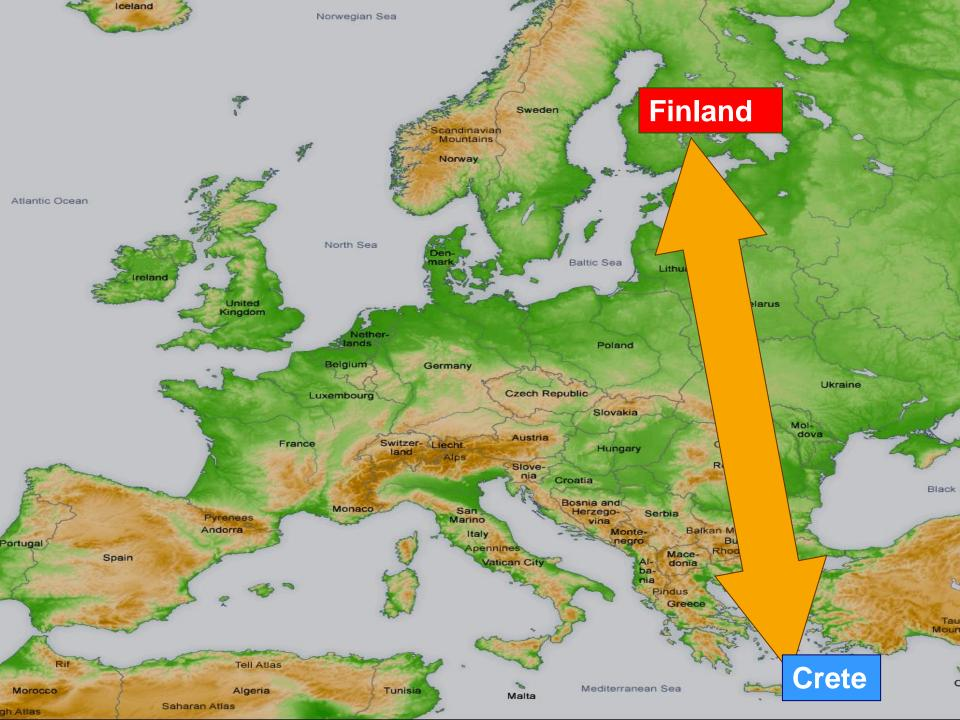




Slika 5: Napovedi trendov za zmanjšanje prekomerne telesne teže oziroma preddebelost in debelosti pri otrocih v Sloveniji, na podlagi podatkov SLOFIT. Vir: Starc G, Kovač M, Jurak G, Strel J (2016). The outcomes of the Healthy Lifestyle intervention on children's physical fitness: A case of Slovenia.Launch Conference of the EU Strategy for the Alpine region. Ljubljana: Fakulteta za šport

North and South Europe...





NORTH EUROPE

- · forests, mountains, humidity
- · meat, animal fats
- · "Barbarian culture"

SOUTH EVROPE

- · sea, Mediterranean climate
- vegetables, fruits, fish, olive oil
- vegetarian-oriented diet

Finland 1960



- Fat in diet
- High level of holesterol and high blood pressure
- High risk for CVD
- The highest rate of heart disease in the world

Successful prevention of non-communicable diseases: 25 year experiences with North Karelia Project in Finland

Pekka Puska

Abstracts

The paper describes the experiences and results of 25 years of noncommunicable disease prevention in Finland in framework of the North Karelia Project: from demonstration project to national activity. The successful experiences emphasize the need for theory based sustained activity, within a national policy framework. The paper discusses, n only the marked changes in target risk factors and reduction in NCD rates in the population, but also the general experiences: constraints and keys for success. Some general recommendations and conclusions are drawn.

Keywords

noncommunicable diseases, coronary heart disease, lifestyle, community based prevention, national activity.

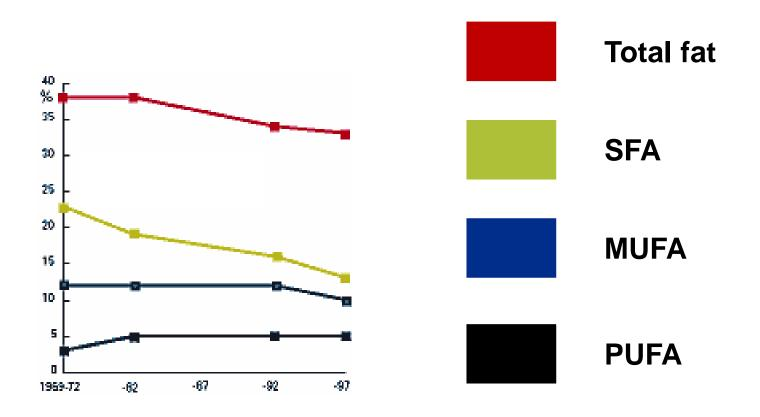
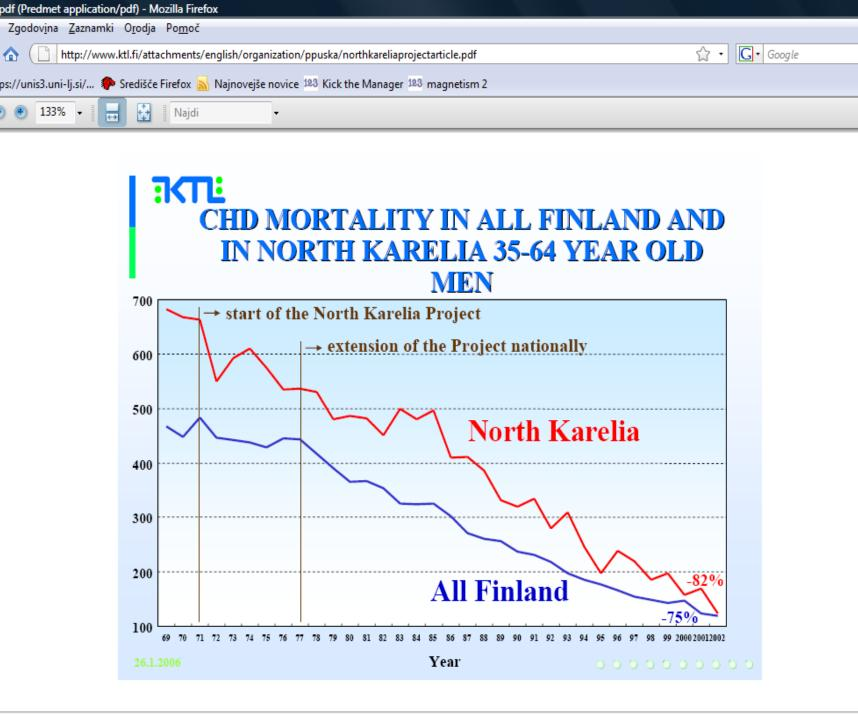



Figure 6: Intake of total fat, and saturated (SFA), monounsaturated (MUFA) nad polyunsaturated (PUFA) fatty acids. Source: National Public Health Institute and Social Insurance Institution





ven

Healthy Aspects of the Nordic Diet Are Related to Lower Total Mortality^{1,2}

Anja Olsen,3* Rikke Egeberg,3 Jytte Halkjær,3 Jane Christensen,3 Kim Overvad,4,5 and Anne Tjønneland3

Abstract

... fish, cabbages, rye bread, oatmeal, apples, pears, root vegetables.

Health-promo

님 배 시

10.87 in

to existing healthy dietary habits cultures. The aim of the study was to develop a food index based on traditional Nordic food items with experience of panes. Detailed information about diet, in the aim of the study was provided by 57,053 Danes aged 50–64 y. During 12 y of follow-up, 4126 of the cohort participants died. A healthy Nordic food index, consisting of traditional Nordic food items with expected health-promoting effects (fish, cabbages, rye bread, oatmeal, apples and pears, and root vegetables), was extracted and associated with mortality by Cox proportional hazard models. Mortality rate ratios (MRR) with 95% CI were used to associate the index to mortality. In an adjusted model, a 1-point higher index score was associated with a significantly lower MRR for both men [0.96 (0.92–0.99)] and women [0.96 (0.92–1.00)] (*P* = 0.03). When the index components were evaluated separately, whole grain rye bread intake was the factor most consistently associated with lower mortality in men. In conclusion, an index based on traditional healthy Nordic foods was found to be related to lower mortality among middle-aged Danes, in particular among men. This study indicates that traditional, healthy food items should be considered before public recommendations for major dietary changes are made. J. Nutr. 141: 639–644, 2011.

³Institute of Cancer Epidemiology, Danish Cancer Society, Copenhagen 2100, Denmark; ⁴Department of Epidemiology, School of Public Health, Aarhus University, Aarhus 8000, Denmark; and ⁵Department of Cardiology, Aalborg Hospital, Aarhus University Hospital, Aalborg 9000, Denmark

Crete 1960



- 40 % of fat in diet, olive oil!
- High monousaturated fatty acids (25 %), low saturated fatty acids
- Omega-3 fatty acids (1 % energy)
- Low prevalence of CVD
- High life expectancy






- PLANT FOOD!

- Green vegetables (360g/day; 2-3 cups/day)
- Legumes (30 g/day)
- Nut (30 g/day)
- Fruit (460 g/day)
- Whole wheat (450 g/day)
- Low animal fat and saturated fatty acids

The Traditional Healthy Mediterranean Diet Pyramid



Am J Clin Nutr. 1997 Jun;65(6):1882-6.

Heart disease risk-factor status and dietary changes in the Cretan population over the past 30 y: the Seven Countries Study.

Kafatos A, Diacatou A, Voukiklaris G, Nikolakakis N, Vlachonikolis J, Kounali D, Mamalakis G, Dontas AS. Department of Social Medicine, University of Crete School of Medicine, Iraklion, Greece. Kafatos@med.uch.gr

Abstract

A follow-up study was conducted to identify the heart disease risk-factor status and dietary changes of surviving elderly subjects in Crete who took part in the Seven Countries Study in 1960. In 1991, data were obtained from 245 of the 686 original male participants (169 of the original 40-49-y age group and 76 men 50-59 y age group). In 1991, the men were 70-79 and 80-89 y old. There was a significant (11.5%) increase in serum total cholesterol concentrations between 1960 and 1991. Body mass index and systolic and diastolic blood pressures also increased significantly, and all age groups were characterized by central obesity. A representative subsample of 21 men took part in a 3-d weighed food record study. Dietary data indicated increases in the intake of saturated fat and decreases in monounsaturated fat over the 30-y period. Comparison with a 1962 representative Cretan sample indicated a significantly increased concentration of adipose palmitic acid (16:0) in our surviving sample. The observed changes occurred during a period when many developed countries were observing a decline in most heart disease risk factors.

Life expectancy at birth is longest in Czech Republic than in Slovenia?

A. YES

B. NO

Country comparison Slovenia ↔ Czech Republic

Life expectancy 2018 (year)

Slovenia

80.92



Czech Republic

79.17

World Rank: 27 World Rank: 31

Japan Saudi Arabia Central Africa 84.17 **74.75 53.04**

World Rank: 1

World Rank: 84

World Rank: 182

Death Rate Per 100 000 (2018)

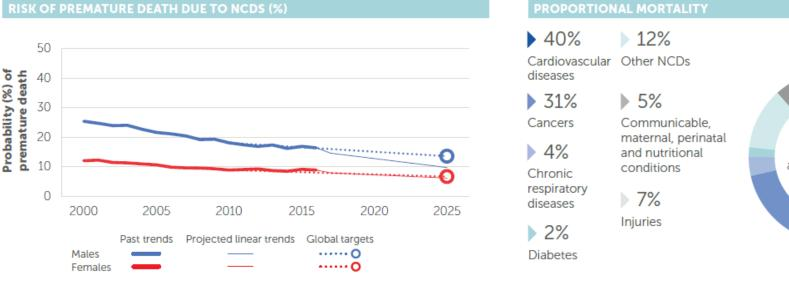
	All Cancers	Coronary Heart Disease	Diabetes Mellitus
SI	150.61	85.67	7.34
CZ	134.31	152.37	17.14

Source: www.worldlifeexpectancy.com

SLOVENIA

2016 TOTAL POPULATION: 2 078 000

2016 TOTAL DEATHS: 20 000





of all deaths.

300 LIVES CAN BE SAVED BY 2025 BY IMPLEMENTING ALL OF THE WHO "BEST BUYS"



Food and population

Holodomor in Ukraine

- **морити голодом**, "to kill by starvation" (1932-1933)
- killed about three million people (?)

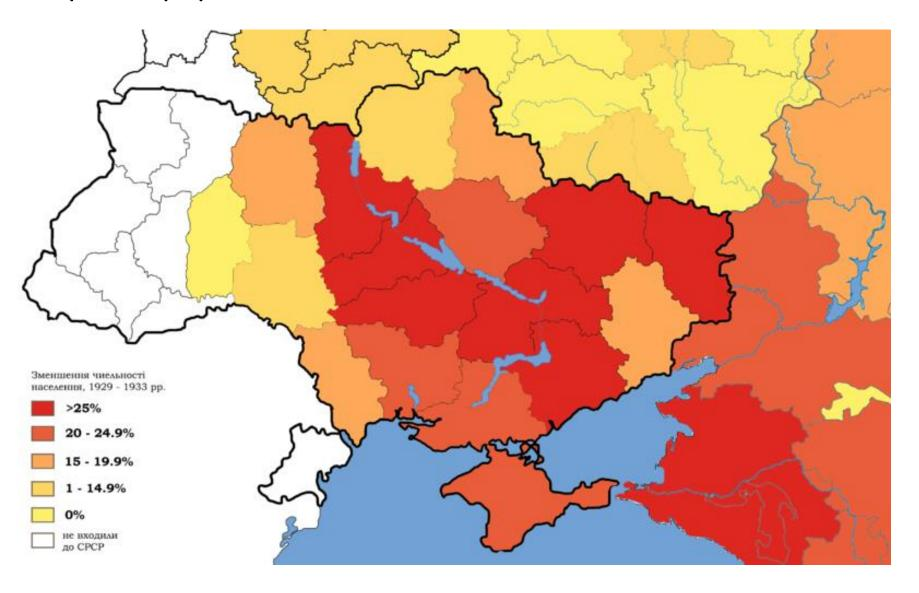




In Harkov 1933

Source: https://en.wikipedia.org/wiki/Holodomor

Map of depopulation of Ukraine and southern Russia, 1929–33.




Source: https://en.wikipedia.org/wiki/Holodomor

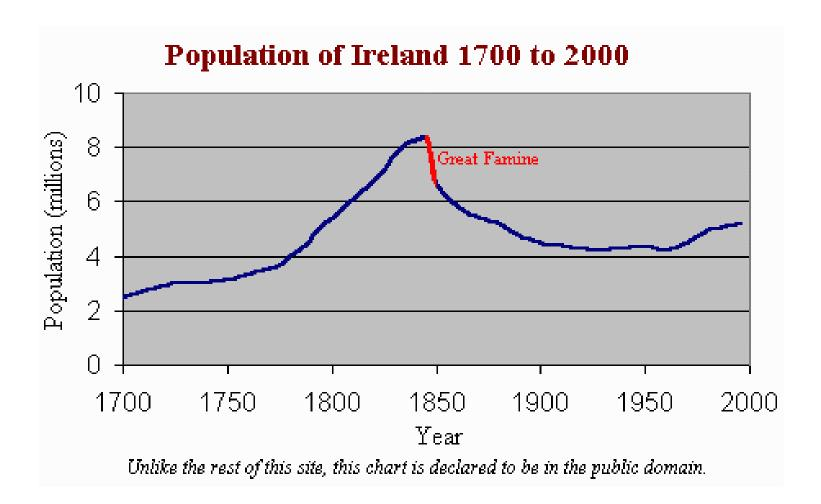


FORUM NO. 54 - SPRING, 1983

Great Famine - Ireland (1845)





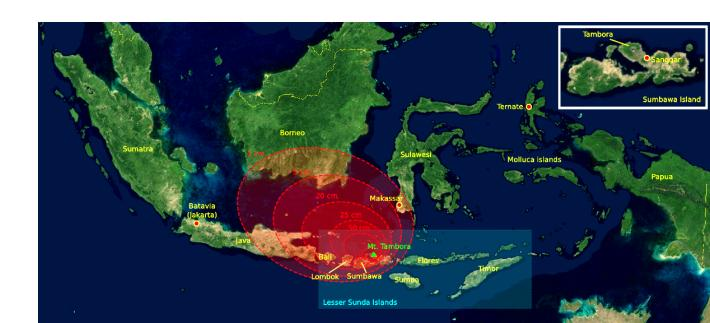




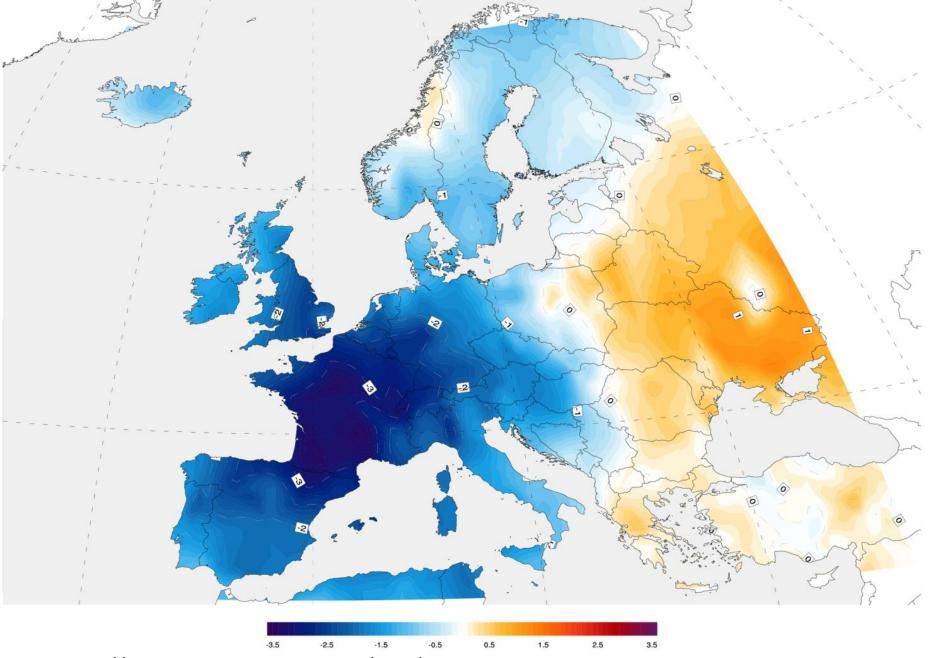
Vir: http://www.bbc.com/news/uk-northern-ireland-34369080

Year Without a Summer (1816)

- The massive eruption of Mount Tambora in the Dutch East Indies (Indonezija), April 1815
- Temperatures fell worldwide bec
- ause less sunlight passed through the stratosphere.
- In the Earth's average land temperature of about 1 °C.



1816 Summer Temperature Anomaly



Vir: https://commons.wikimedia.org/wiki/File:1816_summer.png

The Year Without a Summer.

In the year 1816 there was a sharp frost in every month. It was known as the "year without a summer." The farmers used to refer to it as "eighteen hundred and starve to death." In May ice formed half an inch thick, buds and flowers were frozen and corn killed. Frost, ice and snow were common in June. Almost every green thing was killed, and the fruit was nearly all destroyed. Snow fell to the depth of three inches in New York and Massachusetts, and ten inches in Maine. July was accompanied with frost and ice. On the fifth ice was formed of the thickness of window glass in New York, New England and Pennsylvania, and corn was nearly all destroyed in certain sections. August ice formed half an inch thick. cold northern wind prevailed nearly summer. Corn was so frozen that a great deal was cut down and dried for fodder. Very little ripened in New England, and scarcely any even in the Middle States. Farmers were obliged to pay four or five dollars a bushel for corn of 1815, for seed for the next spring's planting.

Vir: http://oldnews.aadl.org/node/169151

INTERNATIONAL JOURNAL OF CLIMATOLOGY



Research Article

Iberia in 1816, the year without a summer

Ricardo M. Trigo ☑, José M. Vaquero, Maria-João Alcoforado, Mariano Barriendos, João Taborda, Ricardo García-Herrera, Juerg Luterbacher

First published: 15 April 2008 Full publication history

"The decade from 1811 to 1820 was marked by serious socioeconomic impacts resulting from this poor agricultural production, with malnutrition and the increase of epidemics in Europe and Mediterranean countries. Low temperatures, freezing temperatures in Spring and heavy precipitation between 1816 and 1817 affected the growth of many crops very

badlv.