

Design and chemical composition of the Bohemian glass produced from 14th till 18th century



Dana Rohanová, Jan Frolík*

Introduction

Gothic style (14th - 15th AD)

Department of Glass and Ceramics, Institute of Chemical Technology Prague, Technická 5, 166 28 Prague 6 *Institute of Archaeology of the AS CR, v.v.i., Letenská 4, 118 01 Prague 1, Czech Republic

Beginning of the glass production in Bohemia area is dated to the 12th century AD. The source of technological knowledge came from west Europe, where the potassium glass (K₂O-CaO-SiO₂) production started around 8th century AD [1-3]. In Bohemia, so called woodash glass (from two compounds) was not produced, but our forefathers produced woodash-potash glass very early (potash was leaching mainly from beech ash)[2]. Our laboratory had a possibility to restore and analyze the archaeological glasses from the houses waste sumps from the towns Chrudim, Hradec Králové, Opava and castle Košumberk. Chemical analyses were made both by SEM/EDS (in case of too small amount of sample) and XR Fluorescence methods (in case of the glass pieces without any corrosion symptom and a sufficient sample amount).

Renaissance style (16th - 17th AD)









Chemical composition, average values [wt%]


SEM/EDS, XRF

oxide	SiO ₂	K ₂ O	CaO	MgO	Na ₂ O	MnO	Al ₂ O ₃	P_2O_5	Fe ₂ O ₃	SO ₃	Cl	As ₂ O ₃	K ₂ O/CaO
gothic	58,0	19,9	15,4	2,5	0,2	0,9	1,5	1,0	0,3	0,3	0,1		1,3
renaissance	60,7	13,7	17,2	2,2	1,1	1,0	1,8	1,0	0,5	0,2	0,2		0.8

Corrosion symptoms







Baroque style (18th AD)

Ratios of raw materials in the batch [weight portions] on 100 kg SiO_2]

Conclusions

Raw materials [3]: SiO₂ (mainly quartz): beech ash: potash, later CaCO₃ or Ca(OH)₂

Style/ingredients	SiO ₂	beech-ash	potash	CaCO ₃	As ₂ O ₅	MnO ₂	NaCl
gothic	100	70/80	30/20	0	0	0	0
renaissance	100	40/50	20/20	10/20	0	0	0
baroque	100	0	25	25	0,5	0,34*	0,25

* [3]

• chemical composition of the bohemian drinking glasses have been changed

- simultaneously with the historical style changes (gothic, renaissance, baroque)
- the content of P_2O_5 (around 1 wt%) in the archaeological glass is the most
- important indicator of using beech ash
- gothic glass has the worst chemical durability, corrosion is heaviest (total corrosion and pitting) dana.rohanova@vscht.cz

Reference

[1] Wedepohl K.H.: Glastech.ber.Glass Sci.tecnol.70(8) 246-255, 1997.

[2] Cílová Z.: Sklář a keramik, 60(910-12): 199-204, 2010. [3] Drahotová O., et al: Historie sklářské výroby v českých zemích I, Academia, Praha, 2005.

Acknowledgments

This work was supported by **GAČR : P 405/12/1411** Authors thanks for restoration work to students of the ICT Prague at the program: Conservation and restoration of historical object from glass and ceramics (R. Kozáková, L. Klikarová, P. Dudková, V. Kumstová, L. Jeníková, V. Šimková, T. Hüttnerová, T. Syrovátková)