## Single-particle matter wave pulses

#### Adolfo del Campo and Juan Gonzalo Muga

Departamento de Química-Física, Universidad del País Vasco, Apdo. 644, Bilbao, Spain

E-mail: qfbdeeca@lg.ehu.es and jg.muga@ehu.es

Received 3 August 2005, in final form 27 September 2005 Published 26 October 2005 Online at stacks.iop.org/JPhysA/38/9803

#### Abstract

We study the properties of quantum single-particle wave pulses created by sharp-edged or apodized shutters with single or periodic openings. In particular, we examine the following: the visibility of diffraction fringes depending on evolution time and temperature; the purity of the state depending on the opening-time window; the accuracy of a simplified description which uses 'source' boundary conditions instead of solving an initial value problem; and the effects of apodization on the energy width.

PACS numbers: 03.75.-b, 03.65.Yz

#### 1. Introduction

Diffraction in time was first discussed by Moshinsky [1]. The hallmark of this phenomenon consists of temporal oscillations, deviating from the classical regime, of Schrödinger, matter waves released in one or several pulses from a preparation region in which they are initially confined. The original setting consisted of a sudden opening of a shutter to release a semiinfinite beam, and provided a quantum, temporal analogue of spatial Fresnel-diffraction by a sharp edge [1]; later more complicated shutter windows, initial confinements and time-slit combinations have been considered [2], in particular two temporal slits and the corresponding interferences. Experimental observations have been carried out with ultracold neutrons [3] and with ultracold atoms [4-6]. Recently, it has also been observed for electrons in a double temporal-slit experiment [7]. The 'shutter problem' has indeed important applications, as it is the modelization of turning on and off a beam of atoms as done, for example, in integrated atomoptical circuits or a planar atom waveguide [8], and may allow us to translate the principles of spatial diffractive light optics to the time domain for matter waves [9]. In addition, it provides a time–energy uncertainty relation [10, 11] which has been verified experimentally for atomic waves, by realizing a Young interferometer with temporal slits [4–6]. The Moshinsky shutter has also been discussed with the Wigner function and tomographic probabilities [12], for relativistic equations [1, 13, 14], with dissipation [15, 16], in relation to Feynman paths [17], or for time-dependent barriers [18], including the time dependence of states initially confined in a box when the walls are suddenly removed [19, 20]. With adequate interaction potentials added to the model, it has been used to study and characterize transient dynamics of tunnelling matter waves [14, 21–27], and the transient response to abrupt changes of the interaction potential in semiconductor structures and quantum dots [28, 29].

Within the source boundary approximation, in which the form of the wave is imposed for all times at a source point or surface, many works have been carried out within the field of neutron interferometry [30, 31], considering also triangular aperture functions [30, 32], atom-wave diffraction [33], tunnelling dynamics [14, 25, 34–38], and absorbing media, in which an ultrafast peak-propagation phenomenon has been recently described [16].

The importance of pulse formation is nowadays enhanced due to the possibilities of controlling the aperture function of optical shutters in atom optics, and to the development of atom lasers. For such devices some of the first mechanisms proposed explicitly implied periodically switching off and on the cavity mirrors, that is, the confining potential of the lasing mode. As an outcome, a pulsed atom laser is obtained. Much effort has been devoted to design a continuous atom laser, whose principle has been demonstrated using Raman transitions [39, 40]. With this output coupling mechanism, an atom initially trapped suffers a transition to a nontrapped state, receiving a momentum kick during the process due to the photon emission. These transitions can be mapped to the pulse formation, so that the 'continuous' nature of the laser arises as a consequence of the overlap of such pulses. There is, in summary, a strong motivation for a thorough understanding of matter wave pulse creation, even at an elementary single-particle level.

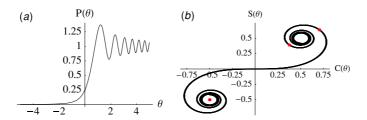
In this paper, we aim to describe the characteristics of one-dimensional, matter wave pulses within the approximation in which interatomic interactions can be neglected, as it is usually the case in standard low-pressure atomic beams. This will be useful as a reference and first step to consider the interacting case later on. While the most idealized pulses have been studied in several works since the seminal paper of Moshinsky [1], some aspects of realistic pulse production have not been examined with enough detail yet, such as the effects of statistical mixing in the preparation beam, or the fact that optical shutters do not have absolutely sharp edges, and could be tailored for designing the pulse features. The other main objective of the paper is to compare two ways to model boundary conditions: as a standard initial value problem where the wave is specified in the preparation region at time t=0, or according to the 'source approach' in which the wavefunction is given for all times at the source point.

The organization of the paper is as follows: In section 2 we review the Moshinsky shutter, whose main feature—diffraction in time—is quantified by means of the fringe visibility in section 3; section 4 deals with the evolution of finite pulses; in section 5 the exact results are compared with the usual 'source' approximation, and, finally, in section 6 the aperture function is modified for different types of apodization and the time—energy uncertainty product is evaluated. We also consider periodical shutter apertures and find analytical solutions for the wavefunction.

#### 2. Moshinsky shutter

In this section, we review the 'Moshinsky shutter' [1, 10, 41] and discuss its physical interpretation. Consider a plane wave impinging from the left on a totally absorbing infinite potential barrier located at the origin (shutter) which is suddenly turned off at time zero. For t = 0 one has the initial condition

$$\psi(x, t = 0) = e^{ipx/\hbar}\Theta(-x),$$



**Figure 1.** (a) Diffraction in time seen in  $P(\theta)$ , see (3), for an initial cut-off plane wave state. (b) Cornu spiral. The points associated with the maximum and minimum of the largest fringe are plotted. They correspond to a maximum and a minimum of the distance to (-1/2, -1/2).

where  $\Theta$  is the step function, whereas for t > 0 the wavefunction can be written using the free-particle Green's function,

$$\psi(x,t) = \int_{-\infty}^{0} dx' \,\mathcal{G}_0(x,t;x',0)\psi(x,0) = \frac{e^{\frac{imx^2}{2\hbar}}}{2} w[-u(p,t)],\tag{1}$$

where

$$\mathcal{G}_{0}(x,t;x',0) := \sqrt{\frac{m}{2\pi i\hbar t}} e^{i\frac{m(x-x')^{2}}{2\hbar t}}, \qquad u(p,t) := \frac{1+i}{2} \sqrt{\frac{t}{m\hbar}} \left(p - \frac{mx}{t}\right), \tag{2}$$

and

$$w(z) := e^{-z^2} \operatorname{erfc}(-iz) = \frac{1}{i\pi} \int_{\Gamma} du \frac{e^{-u^2}}{u - z},$$

is the w or 'Faddeyeva' function [42, 43]. The contour  $\Gamma_{-}$  goes from  $-\infty$  to  $\infty$  passing below the pole.

The associated 'density'  $|\psi(x,t)|^2$  exhibits diffraction in time, namely, a characteristic oscillation in time, and also in the space domain, see figure 1(a), in contrast with the simple step function for a spatially homogeneous ensemble of classical particles with momentum p released at time t=0. Thanks to the relation between the w-function and Fresnel integrals [43],

$$C(\theta) + iS(\theta) = \frac{1+i}{2} \left[ 1 - e^{i\pi\theta^2/2} w \left( \frac{1+i}{2} \pi^{1/2} \theta \right) \right],$$
  
$$\theta = \left( \frac{t}{m\hbar\pi} \right)^{1/2} (p - mx/t) = \frac{1-i}{\pi^{1/2}} u(p, t),$$

the solution may also be rewritten as

$$|\psi(x,t)|^2 = P(\theta) = \frac{1}{2} \left\{ \left[ S(\theta) + \frac{1}{2} \right]^2 + \left[ C(\theta) + \frac{1}{2} \right]^2 \right\},\tag{3}$$

and therefore be mapped onto the Cornu spiral, which is plotted in figure 1(b). The 'density' can then be read as half the square of the distance from the point (-1/2, -1/2) to any other point of the spiral; and the origin corresponds to the classical particle with momentum p released at time t=0 from the shutter position.

Suppose now that the shutter is closed suddenly at time  $\tau$ . The integrated 'density'  $N_+(\tau) := \int_0^\infty \mathrm{d}x |\psi(x,\tau)|^2$  grows continuously with  $\tau$  and may reach arbitrarily large values, obviously greater than 1. Moreover,  $|\psi(x,t)|^2$  is dimensionless, so  $N_+$  cannot be taken as a

Actually  $|\psi(x,t)|^2$  is a relative density with respect to the asymptotic, long-time, stationary value.

probability in any case. This poses the question of physically interpreting the mathematical results. Clearly, we face analogous problems to interpret a plane wave or stationary scattering states, which are not in Hilbert space. The solution is then found similarly, by assuming that  $\psi(x,t)$ , except for a normalization factor, is just a component of a normalizable state in Hilbert space, to be determined by the experimental preparation set-up. A consistent interpretation for several—noninteracting—particles requires the appropriate quantum symmetrization [44], which will be treated elsewhere. In the present paper, we shall limit ourselves to the simplest case and consider only one-particle states.

For a shutter with a non-zero reflectivity, the cut-off plane wave of opposite momentum has to be taken into account, so the initial state takes the form [1]

$$\psi_p^{(\mathcal{R})}(x, t = 0) := (e^{ip/\hbar x} + \mathcal{R} e^{-ip/\hbar x})\Theta(-x). \tag{4}$$

The cases  $\mathcal{R} = \{1, 0, -1\}$  turn out to be the most relevant. We will refer to  $\mathcal{R} = -1$  as *sine* initial conditions, which arise when the shutter is totally reflective; and to  $\mathcal{R} = 1$  as *cosine* initial conditions. This last case may seem hard to implement but, surprisingly, it is related to the usual *source* boundary condition,

$$\psi_p^s(x=0,t) = e^{-i\omega t}\Theta(t), \qquad \psi_p^s(x>0,t\leqslant 0) = 0,$$
(5)

where  $\omega = p^2/(2m\hbar)$ , and is more tractable mathematically than the *sine* case. As we shall see,  $\psi_p^s(x,t) = \psi_p^{(1)}(x,t)$ .

#### 3. Visibility of main diffraction fringe

Let us examine first the time evolution from a cut-off plane wave initial condition, i.e.,  $\mathcal{R} = 0$ , as in equations (1) and (3). The motion of points of constant 'density' is obtained by imposing a constant value of  $\theta$ , according to (3). In particular, for the maximum and nearby minimum, see figure 1(b),

$$x_{\max}(t) = pt/m - \sqrt{\frac{\pi\hbar t}{m}}\theta_{\max}, \qquad x_{\min}(t) = pt/m - \sqrt{\frac{\pi\hbar t}{m}}\theta_{\min},$$

where  $\theta_{\rm max}=1.217$  and  $\theta_{\rm min}=1.872$  are universal for  $\mathcal{R}=0$ . Since the probability is exclusively  $\theta$  dependent, see (3),  $P_{\rm max}=1.370$ , and  $P_{\rm min}=0.778$ , independent of time, mass or momentum, and therefore the fringe visibility, defined as

$$\mathcal{V}(T) = \frac{P_{1\text{st max}} - P_{1\text{st min}}}{P_{1\text{st max}} + P_{1\text{st min}}},\tag{6}$$

is concluded to be universal (equal to 0.276 for  $\mathcal{R}=0$ ), and of course time independent.

Another important fringe feature is the width of the main peak. It can be computed from the intersection with the classical probability density (for a cut-off beam of particles released at time 0 with momentum p) [1, 10],

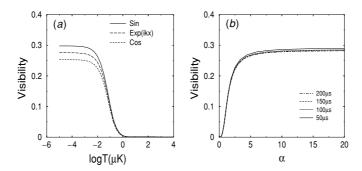
$$\Delta x \simeq 0.85 \left(\frac{\pi \hbar t}{m}\right)^{1/2}.\tag{7}$$

Next, we consider an initial state given by a statistical mixture,

$$\rho(t=0) := \int dp \, f(p) |\psi_p^{(R)}(t=0)| \langle \psi_p^{(R)}(t=0)|,$$
 (8)

and focus our attention on the effect of temperature and evolution time on the diffraction pattern. Let us assume, by integrating out the y, z-degrees of freedom of a Maxwell–Boltzmann momentum distribution [45], that the Gaussian momentum probability density

$$f_{\rm MB}(p) = \frac{1}{\sqrt{2\pi m k_B T}} e^{-\frac{(p-p_c)^2}{2m k_B T}},\tag{9}$$



**Figure 2.** (a) Visibility as a function of temperature and the reflectivity of the shutter for a beam of argon with the distribution (9).  $p_c/m = 10 \text{ cm s}^{-1}$ ,  $t = 20 \,\mu\text{s}$ . (b) Visibility as a function of the  $\alpha$  parameter for an argon atom with a velocity  $p_c/m = 10 \text{ cm s}^{-1}$ . Each curve is computed by varying the temperature for a given opening time.  $\mathcal{R} = -1$ .

holds for the momentum in the x-direction. The introduction of a non-zero mean average momentum  $p_c$  implies that the atomic ensemble, say in a magneto-optical trap, is launched along the x-axis with a velocity  $p_c/m$ . This is realized, for example, in the 'moving molasses technique' [50] within an atomic fountain clock. We shall generally assume that the contribution of negative p in (9) is negligible.

Figure 2(a) shows the effect of the temperature on the visibility of the main diffraction fringe for statistical mixtures weighted by the distribution (9), with  $\mathcal{R} = \{0, \pm 1\}$ . It is clear that the diffraction peaks are more visible for *sine* conditions than for the isolated cut-off plane wave and *cosine* conditions, the difference being more noticeable at small temperatures. As expected, there is a suppression of the diffraction pattern when the temperature increases. A possible criterion for this suppression is a small value of the ratio,  $\alpha$ , between the width of the fringe  $\Delta x$  and the separation  $\Delta x_{cl}$  of the classical arrival points corresponding to fast and slow components of the statistical mixture, namely,

$$\alpha := \frac{\Delta x}{\Delta x_{\rm cl}} = \frac{0.85}{\Delta p} \sqrt{\frac{m\pi\hbar}{t}}.$$

For the Gaussian distribution, equation (9), one can choose  $\Delta p$  as the full width at half maximum (FWHM), that is,  $2\sqrt{2ln2mk_BT}$ , so that

$$\alpha = 0.36 \sqrt{\frac{\pi \hbar}{K_B T t}}.$$

According to figure 2(b), the visibility grows with  $\alpha$  for small values and saturates for large  $\alpha$ , i.e., for small times and/or temperatures.

Moreover, if instead of (9), the momentum distribution of an effusive atomic beam is used [46, 45],

$$f_{\text{beam}}(p) = \frac{p^3}{2(mk_BT)^2} e^{-\frac{p^2}{2mk_BT}} \Theta(p),$$
(10)

then  $\langle p \rangle = \sqrt{9\pi m k_B T/8}$ , and the upshot is a complete suppression of the diffraction-in-time phenomena for all times and temperatures. This fact points out the relevant role played by the momentum distribution, that is, by the experimental preparation set-up being considered.

Summing it up, the fringe visibility, at variance with the pure state case, becomes time dependent for mixed states. The characteristic oscillations of diffraction in time tend to be

washed out with the observation time after opening the shutter, and also by increasing the temperature, or for the momentum distribution of an effusive beam.

#### 4. Evolution of a finite pulse

In this section, we focus on the formation and evolution of a matter wave, single-particle pulse. Suppose that the shutter is opened at the instant t=0 and closed at the instant  $\tau$ . We will refer to the duration  $\tau$  as the 'opening time'. It is, in other words, the width of the time slit. The notation  $\psi_{p_0,\tau}^{(R)}(t)$  will denote the state formed in that manner, at time  $t \ge \tau$ , from the initial state of (4) with main momentum  $p_0$ .<sup>2</sup>

For an initially pure state the time evolution of the pulse can be written in terms of the inner products with the eigenstates of the free Hamiltonian which vanish at the origin,

$$\langle x|\phi_E\rangle = \sqrt{\frac{2m\hbar}{\pi p}}\sin\left(px/\hbar\right), \qquad E = p^2/(2m).$$
 (11)

They obey orthonormality and completeness relations,

$$\langle \phi_{E'} | \phi_E \rangle = \delta(E - E'), \qquad \int_0^\infty dE |\phi_E\rangle \langle \phi_E| = \hat{1}.$$

As shown by Moshinsky [10], the overlap between these eigenstates and the state that results from a state formed after an opening time  $\tau$  with  $\mathcal{R} = 0$  is

$$\langle \phi_E | \psi_{p_0,\tau}^{(0)}(t=\tau) \rangle = \sqrt{\frac{mp\hbar}{2\pi}} \left\{ \frac{w[-u_0(p_0,\tau)]}{p^2 - p_0^2} - \frac{w[-u_0(p,\tau)]}{2p(p-p_0)} - \frac{w[-u_0(-p,\tau)]}{2p(p+p_0)} \right\},$$

where

$$u_0(p,\tau) := \frac{1+\mathrm{i}}{2} \sqrt{\frac{\tau}{m\hbar}} p,\tag{12}$$

to be compared with (2).  $(u_0(p, \tau))$  is a particular case of  $u(p, \tau)$  in which x = 0.) The overlaps for the cases  $\mathcal{R} = \pm 1$  are obtained easily from (12).

Writing the final time of observation as  $t = \tau + \Delta t$ , the evolved pulse can then be calculated as

$$\psi_{p_0,\tau}^{(\mathcal{R})}(x,t) = \int_0^\infty dE \, e^{-iE\Delta t/\hbar} \langle x|\phi_E\rangle \langle \phi_E|\psi_{p_0,\tau}^{(\mathcal{R})}(t=\tau)\rangle. \tag{13}$$

This expression is not well-behaved numerically, but such a problem can be swiftly solved by modifying the contour of integration in the complex p-plane, since several terms can be written as w-functions (see appendices A and B for details), and for the rest we gain an integrand with Gaussian decay. Explicitly, for  $\mathcal{R} = -1$ ,

$$\psi_{p_{0},\tau}^{(-1)}(x,t) = \frac{e^{\frac{imx^{2}}{2\hbar\hbar}}}{2} \{ [w[-u(p_{0},t)] + w[-u(-p_{0},t)] \} 
- \frac{e^{-i\frac{p_{0}^{2}\tau}{2m\hbar}} - w[u_{0}(p_{0},\tau)]}{2} e^{\frac{imx^{2}}{2\Delta\hbar\hbar}} \{ w[-u(p_{0},\Delta t)] + w[-u(-p_{0},\Delta t)] \} 
- \frac{i}{2\pi} \int_{\Gamma_{+}} dp \, e^{-i\frac{p^{2}\tau}{2m\hbar} + ipx/\hbar} \left\{ \frac{w[u_{0}(-p,\tau)]}{p + p_{0}} + \frac{w[u_{0}(p,\tau)]}{p - p_{0}} \right\},$$
(14)

Another way to form a pulse is to remove at time t=0 the potential walls that confine a state which is initially stationary. For an infinite-wall square box the result is the subtraction of two semi-infinite  $\mathcal{R}=-1$  pulses, i.e., at least for free motion, a simple combination of w-functions. For applications of this idea in free-motion cases or scattering configurations, see [19, 20, 26, 44, 47].

where the contour passes above the poles. This result is so far exact. The integral term,  $\mathcal{Y}$ , can be rewritten by integrating in the u variable,

$$\mathcal{Y} = -\frac{i e^{\frac{i m x^2}{2 \Delta n n}}}{2 \pi} \int_{\Gamma_u} du \, e^{-u^2} \left[ \frac{w \left( \sqrt{\frac{\tau}{\Delta t}} u + v \right)}{u - u(p_0, t)} + \frac{w \left( -\sqrt{\frac{\tau}{\Delta t}} u - v \right)}{u - u(-p_0, t)} \right], \tag{15}$$

see appendix A, with

$$v = \frac{1 + i}{2} \sqrt{\frac{\tau}{m\hbar}} \frac{mx}{\Delta t}.$$
 (16)

A way of dealing with this kind of integral to excellent accuracy was discussed by Brouard and Muga in [21]. It consists in extracting the singularities of the integrand, which we shall denote as g(u), in the following way:

$$g(u) = \sum_{i} \frac{A_{i}}{u - u_{i}} + h(u). \tag{17}$$

 $A_i$  is the residue of g(u) at the pole  $u_i$  and h(u) is an entire function which admits a power series expansion convergent in the whole u-plane,

$$\int_{-\infty}^{\infty} h(u) e^{-u^2} du = \sqrt{\pi} \left[ h(u=0) + \sum_{n=1}^{\infty} \frac{(2n-1)!!}{2^n (2n)!} h^{(2n)}(u=0) \right].$$

Retaining just the first term of the previous expansion leads to

$$\int_{\Gamma_u} du \, g(u) \simeq \sum_i A_i \left[ -i\pi w(-u_i) + \frac{\sqrt{\pi}}{u_i} \right] + \sqrt{\pi} g(u = 0). \tag{18}$$

In particular.

$$\mathcal{Y} \simeq -\frac{e^{\frac{imx^2}{2\Delta t \hbar}}}{2} \left\{ w[u_0(p_0, \tau)]w[-u(p_0, \Delta t)] + w[-u_0(p_0, \tau)]w[-u(-p_0, \Delta t)] \right\} + \frac{i e^{\frac{imx^2}{2\Delta t \hbar}}}{2\sqrt{\pi}} \left\{ \frac{w(v) - w[u_0(p_0, \tau)]}{u(p_0, \Delta t)} + \frac{w(-v) - w[-u_0(p_0, \tau)]}{u(-p_0, \Delta t)} \right\},$$
(19)

which we shall use later in section 5 to compare the initial value problem and source approaches.

# 4.1. Purity of the chopped state: coherence creation from incoherent mixtures by using small opening times

It is possible to 'create coherence' from statistical mixtures, simply by means of small opening times. This was seen experimentally with cold atoms by Dalibard and coworkers [6]. To quantify this effect we use the purity, defined by

$$\mathcal{P}_t := \operatorname{Tr} \rho_{N_\tau}^2(t),$$

where  $\rho_{N,\tau}(t)$  is the normalized density operator at time t for an opening time  $\tau$ . Our starting point is the unnormalized state

$$\rho_{\tau}(t) := \int dp \, f(p) \, \left| \psi_{p,\tau}^{(0)}(t) \right| \left\langle \psi_{p,\tau}^{(0)}(t) \right|. \tag{20}$$

Thanks to the invariance under cyclic permutations of the trace and unitarity of the time evolution, the purity is invariant for  $t \ge \tau$ , so it can be calculated in particular at  $t = \tau$ ,

$$\mathcal{P}_{\tau} = \frac{1}{N^2} \iint dp \, dp' \, f(p) f(p') \left| \left\langle \psi_{p,\tau}^{(0)} \middle| \psi_{p',\tau}^{(0)} \right\rangle \right|^2, \tag{21}$$

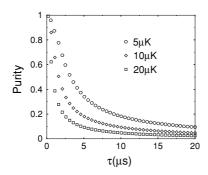


Figure 3. Variation of purity versus the opening time for different temperatures. An effusive beam of argon atoms is considered, see (10).  $\mathcal{R} = 0$ .

where N is given by

$$N = \text{Tr}\,\rho_{\tau} = \int dp \, f(p) \langle \psi_{p,\tau}^{(0)} | \psi_{p,\tau}^{(0)} \rangle. \tag{22}$$

Considering the case of an effusive atomic beam,  $f(p) = f_{\text{beam}}(p)$ , equation (10), figure 3 shows that the purity  $\mathcal{P}_t$  decreases as a function of the opening time and temperature. For short opening times a highly coherent state is created in spite of the mixed preparation state. This result, in the limit  $\tau \to 0$ , may be understood as follows. As long as a (pure state) wavefunction vanishes in x > 0 at time t = 0, the wavefunction for t > t' > 0 can be written as [47]

$$\psi(x,t) = \int_0^t dt' K_+(t,x;t',x'=0) \psi(x'=0,t'), \tag{23}$$

where

$$K_{+}(t, x; t', x' = 0) = \frac{\hbar}{mi} \frac{\mathrm{d}}{\mathrm{d}x} \mathcal{G}_{0}(x, t; 0, t') = \left[ \frac{m}{\mathrm{i}h(t - t')^{3}} \right]^{1/2} x \, \mathrm{e}^{\mathrm{i}mx^{2}/2\hbar(t - t')}.$$

By performing a Taylor series expansion in t' around t' = 0, one finds that

$$\psi(x,t) = tK_{+}(t,x;0,0) + \mathcal{O}(t^{2})$$
(24)

for  $\psi(x=0,t'=0)=1$ . Since  $\psi_{p,\tau}^{(0)}(x=0,t'=0)=1$  for all p, then to first order all the momenta that form the preparation mixture give the same contribution, in other words,  $|\psi_{p,\tau}(t)\rangle$  in (20) becomes independent of p, and thus the resulting state tends to be independent of the initial distribution f(p), and totally coherent (pure) in the limit of small opening times. For the case of the Gaussian distribution in (9), the same qualitative behaviour (monotonic decay from 1 in the same time scale) is observed.

### 5. Comparison between 'source' and 'initial value problem' approaches

Golub and Gähler [30] tackled the diffraction-in-time problem in two dimensions using the Green's function formalism, working within the Fraunhoffer limit, and imposed source boundary conditions. This approach was later thoroughly implemented for different combinations of time and space rectangular slits by Brukner and Zeilinger [33]. Other works have used the simple source boundary conditions of (5) in one dimension, see [38] and references therein. In [47] the relations between source boundary conditions and the initial value problem (IVP) were examined and equivalence conditions established.

In order to compare pulses formed by source or IVP approaches let us introduce the window function  $\chi_{[0,\tau]}(t) = \Theta(t)\Theta(\tau - t)$  and impose the source boundary condition

$$\psi_{p_0,\tau}^s(x=0,t) = e^{-i\omega_0 t} \chi_{[0,\tau]}(t), \tag{25}$$

(the wavefunction is also assumed to vanish at x > 0 for all  $t \le 0$ ) with Fourier transform

$$\widehat{\psi}_{p_0,\tau}^s(x=0,\omega) = \frac{i}{\sqrt{2\pi}} \frac{1}{\omega - \omega_0} [1 - e^{i(\omega - \omega_0)\tau}].$$

At a later time one finds, for x > 0, that

$$\psi_{p_0,\tau}^s(x,t) = \frac{\mathrm{i}}{2\pi} \int_{-\infty}^{\infty} \mathrm{d}\omega \, \frac{\mathrm{e}^{\mathrm{i}px/\hbar - \mathrm{i}\omega t}}{\omega - \omega_0} [1 - \mathrm{e}^{\mathrm{i}(\omega - \omega_0)\tau}],$$

where Im  $p \ge 0$ . This can be written in the complex *p*-plane by introducing the contour of integration  $\Gamma_+$  which goes from  $-\infty$  to  $\infty$  passing above the poles,

$$\begin{split} \psi^{s}_{p_{0},\tau}(x,t) &= \frac{\mathrm{i}}{2\pi} \int_{\Gamma_{+}} \mathrm{d}p \, 2p \frac{\mathrm{e}^{\mathrm{i}px/\hbar - \mathrm{i}\frac{p^{2}t}{2m\hbar}}}{p^{2} - p_{0}^{2}} [1 - \mathrm{e}^{\mathrm{i}(\omega - \omega_{0})\tau}] \\ &= \frac{\mathrm{i}}{2\pi} \int_{\Gamma_{+}} \mathrm{d}p \, \left( \frac{1}{p + p_{0}} + \frac{1}{p - p_{0}} \right) \mathrm{e}^{\mathrm{i}px/\hbar - \mathrm{i}\frac{p^{2}t}{2m\hbar}} [1 - \mathrm{e}^{\mathrm{i}(\omega - \omega_{0})\tau}]. \end{split}$$

The integral can be carried out exactly using appendix A,

$$\psi_{p_0,\tau}^s(x,t) = \frac{e^{\frac{imx^2}{2t\hbar}}}{2} \{ w[-u(p_0,t)] + w[-u(-p_0,t)] \}$$
$$-\frac{e^{-i\frac{p_0^2\tau}{2m\hbar} + \frac{imx^2}{2\Delta t\hbar}}}{2} \{ w[-u(p_0,\Delta t)] + w[-u(-p_0,\Delta t)] \},$$

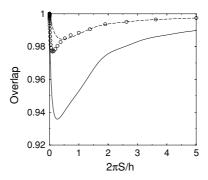
so the time evolution is straightforward and given by a difference of w-functions (in fact, expressing the window function as a difference of step functions  $\chi_{[0,\tau]}=\Theta(t)-\Theta(t-\tau)$ , the solution can be foreseen to be given by the difference of one *source* open at t=0 and a second one at a later time  $t=\tau$ , with the associated phase taken into account). The nice thing about this approach is that it allows a clear and intuitive interpretation of the different contributions to the total wavefunction, and it is easy to implement complicated combinations of time and space windows. The flip side is that deviations from the exact result of the initial value problem arise, specially for the back part of the wavefunction cut by the chopper, except in the case  $\mathcal{R}=1$ . Although the calculation is somewhat tedious—see appendix C—it can be proved that for *cosine* initial conditions, the wavefunction that results from a shutter opened between 0 and  $\tau$ ,  $\psi_{p_0,\tau}^{(1)}(x,t)$ , is *exactly* equivalent to using source boundary conditions in that interval, i.e., to (26). The difference with the solution for the reflecting shutter ( $\mathcal{R}=-1$ ) can be written as

$$\psi_{p_0,\tau}^{(-1)}(x,t) - \psi_{p_0,\tau}^{(1)}(x,t) \simeq \frac{e^{\frac{imx^2}{2\Delta t \hbar}}}{2} \{ w[u_0(p_0,\tau)] - w[-u_0(p_0,\tau)] \} w[-u(-p_0,\Delta t)]$$

$$+ \frac{ie^{\frac{imx^2}{2\Delta t \hbar}}}{2\sqrt{\pi}} \left( \frac{w(v) - w[u_0(p_0,\tau)]}{u(p_0,\Delta t)} + \frac{w(-v) - w[-u_0(p_0,\tau)]}{u(-p_0,\Delta t)} \right),$$
 (26)

where we have used equations (14), (19) and (26). The overlap probability between pulses generated for different values of  $\mathcal{R}$  and fixed  $\tau$  and  $p_0$ ,

$$\mathcal{O}^{(\mathcal{R},\mathcal{R}')} := \frac{|\langle \psi^{(\mathcal{R})} | \psi^{(\mathcal{R}')} \rangle|^2}{\langle \psi^{(\mathcal{R}')} | \psi^{(\mathcal{R}')} \rangle \langle \psi^{(\mathcal{R})} | \psi^{(\mathcal{R})} \rangle},\tag{27}$$



**Figure 4.** Overlap probability between the wavefunction of one argon atom associated with *sine* and *cosine* initial conditions (the continuous line), cut-off plane wave and sine conditions (circles), and cut-off plane wave and *cosine* conditions (the dashed line), as a function of the phase  $S/\hbar := \tau p_0^2/(2m\hbar)$ , see (27).

is independent of the evolution time t, and can be calculated exactly at  $t = \tau$ . It turns out to be a function of the adimensional phase  $S/\hbar := \tau p_0^2/(2m\hbar)$ , see figure 4. The overlaps tend to 1 as  $\tau \to 0$ ,  $\infty$ . Remarkably, there is a lower bound which is 93.56% between *sine* and *cosine* source conditions. We may conclude that, in general, the result of using source boundary conditions is not at all a bad approximation to the solution of the initial value problem with reflecting or absorbing conditions, except when very accurate results are required.

#### 6. Apodization of matter wave pulses

Apodization is a technique long used in light optics to avoid the diffraction effect in several devices. To put it simply, it consists in suppressing high-frequency components by smoothing the aperture function (or 'window' for short) of the pulse [48]. The price to pay is a slight broadening of the energy distribution. An important step in this direction was given in [30, 32], where the case of a mechanical shutter with a triangular aperture function was treated. In this section, apodization is applied to matter wave pulses within the source approach. In particular, the case of a sine-type aperture function can be analytically solved in terms of w-functions. Let us consider in (25), instead of the sudden, rectangular shape, a sine aperture function.

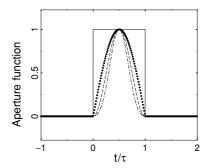
$$\chi_{[0,\tau]}(t) = \sin(\Omega t) \Theta(t) \Theta(\tau - t) \tag{28}$$

with  $\tau = \pi \Omega^{-1}$ . (Note that the 'sine' aperture function has nothing to do with *sine* initial conditions.) Then, defining  $\omega_{\pm} = \omega_0 \pm \Omega$  and the corresponding momenta  $p_{\pm} = \sqrt{2m\hbar\omega_{\pm}}$ , with the branch cut taken along the negative imaginary axis of  $\omega_{\pm}$ , it is found that

$$\widehat{\psi}^s_{p_0,\tau}(x=0,\omega) = \frac{1}{\sqrt{8\pi}} \left[ \frac{1-\mathrm{e}^{\mathrm{i}(\omega-\omega_-)\tau}}{\omega-\omega_-} - \frac{1-\mathrm{e}^{\mathrm{i}(\omega-\omega_+)\tau}}{\omega-\omega_+} \right],$$

and the wavefunction is (we shall distinguish apodized pulses from the rectangular aperture pulses used so far by means of a tilde)

$$\begin{split} \widetilde{\psi}_{p_0,\tau}^s(x,t) &= \frac{-1}{2\pi} \sum_{\alpha = \pm} \alpha \int_{-\infty}^{\infty} d\omega \, \mathrm{e}^{-\mathrm{i}\omega t + \mathrm{i}px/\hbar} \left[ \frac{1 - \mathrm{e}^{\mathrm{i}(\omega - \omega_{\alpha})\tau}}{\omega - \omega_{\alpha}} \right] \\ &= \frac{-1}{2\pi} \sum_{\alpha = \pm} \alpha \int_{\Gamma_{+}} \mathrm{d}p \, \mathrm{e}^{\mathrm{i}px/\hbar} (\mathrm{e}^{-\mathrm{i}\omega t} - \mathrm{e}^{-\mathrm{i}\omega\Delta t - \mathrm{i}\omega_{\alpha}\tau}) \left( \frac{1}{p + p_{\alpha}} + \frac{1}{p - p_{\alpha}} \right) \end{split}$$



**Figure 5.** Different aperture function studied. The smoothness at the edges increases in this order: rectangular (the continuous line), sine (the dotted line), Hanning (the dashed line) and Blackman (the long dashed line).

$$\begin{split} &=\frac{\mathrm{i}}{2}\sum_{\alpha=\pm}\alpha\left(\mathrm{e}^{\frac{\mathrm{i}mx^2}{2t\hbar}}\left\{w[-u(p_\alpha,t)]+w[-u(-p_\alpha,t)]\right\}\\ &-\mathrm{e}^{-\mathrm{i}\frac{p_\alpha^2\tau}{2m\hbar}+\frac{\mathrm{i}mx^2}{2\Delta t\hbar}}\left\{w[-u(p_\alpha,\Delta t)]+w[-u(-p_\alpha,\Delta t)]\right\}\right)\\ &=\mathrm{i}\sum_{\alpha=\pm}\alpha\psi_{p_\alpha,\tau}^s(x,t). \end{split}$$

As it is clear from the last line, the apodization with the sine aperture function is equivalent to the introduction of two different momenta components whose values are related to the length of the pulse. Pictorially, a sine window pulse is equivalent to the coherent difference of two simultaneous pulses produced with sudden rectangular windows from speeded up and decelerated sources.

Similarly, other window functions, as those shown in figure 5 can be worked out. For instance, the Hanning aperture function,

$$\chi_{[0,\tau]}(t) = \sin^2(\Omega t) \Theta(t) \Theta(\tau - t) = \frac{1}{2} (1 - \cos 2\Omega t) \Theta(t) \Theta(\tau - t), \quad (29)$$

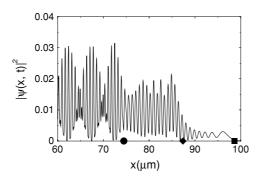
after introducing  $p_{\beta} = \sqrt{2m\hbar(\omega_0 \pm 2\Omega)}$  with  $\beta = \pm$ , leads to

$$\widetilde{\psi}_{p_0,\tau}^s(x,t) = \frac{1}{2} \left[ \psi_{p_0,\tau}^s(x,t) - \frac{1}{2} \sum_{\beta = \pm} \psi_{p_\beta,\tau}^s(x,t) \right],\tag{30}$$

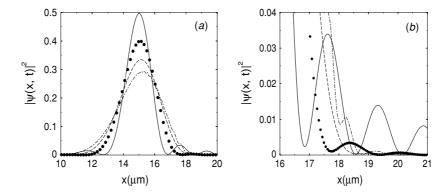
where the effect of the apodization is to subtract from the pulse with the source momentum two other matter wave trains associated with  $p_{\beta}$ , all of them formed with rectangular aperture functions.

A related configuration which can be solved analytically in terms of w-functions is the source apodized periodically to create successive pulses. The case of two rectangular slits has already been been discussed in [31, 33]. Here we extend (29) to all positive times, which allows us to consider an arbitrary number of apodized slits. The result is

$$\begin{split} \widetilde{\psi}_{p_0,\tau}^s(x,t) &= \frac{\mathrm{e}^{\frac{\mathrm{i}mx^2}{2t\hbar}}}{4} \{ w[-u(p_0,t)] + w[-u(-p_0,t)] \} \\ &- \frac{1}{8} \sum_{\beta = \pm} \mathrm{e}^{\frac{\mathrm{i}mx^2}{2t\hbar}} \{ w[-u(p_\beta,t)] + w[-u(-p_\beta,t)] \}. \end{split}$$



**Figure 6.** Front part of the probability density for the periodic Hanning function at t=1.2 ms, with an aperture time  $\tau=10~\mu s$ . The circle, diamond and square mark, respectively, the classical position of the slow  $(p_-)$ , original  $(p_0)$  and accelerated  $(p_+)$  components.  $p_0/m=10~{\rm cm~s^{-1}}$ .



**Figure 7.** (a) Probability density of a pulse of ultracold argon atoms  $(p_0/m = 10 \text{ cm s}^{-1})$ , with  $\tau = 10 \,\mu\text{s}$  registered at  $t = 200 \,\mu\text{s}$  for different window functions: rectangular (the continuous line), sine (the dotted line), Hanning (the dashed line) and Blackman (the dot-dashed line). (b) Detail of the sidelobes of the previous figure.

Note again the intervention of three different momenta. A consequence is that the *w*-function for the fastest component will eventually separate spatially as a smoother—rather than pulsed—forerunner, see figure 6.

Also suitable for suppression of the sidelobes is the so-called Blackman aperture function,

$$\chi_{[0,\tau]}(t) = 0.42 - 0.5\cos(2\Omega t) + 0.08\cos(4\Omega t). \tag{31}$$

Using the  $p_{\beta}$  defined above and the momenta

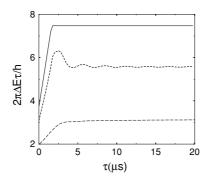
$$p_{\nu} = \sqrt{2m\hbar(\omega_0 \pm 4\Omega)},\tag{32}$$

with  $\beta$ ,  $\gamma = \pm$ , one can write the time evolved wavefunction in terms of 20 w-functions,

$$\widetilde{\psi}^s_{p_0,\tau}(x,t) = 0.42 \psi^s_{p_0,\tau}(x,t) - 0.25 \sum_{\beta=\pm} \psi^s_{p_\beta,\tau}(x,t) + 0.04 \sum_{\gamma=\pm} \psi^s_{p_\gamma,\tau}(x,t).$$

So, once again, the smoothed shutter is related to a combination of different pulses from rectangular time slits.

The probability density for a single pulse and the details of the secondary diffraction peaks for four different aperture functions are illustrated in figure 7, where all states are normalized



**Figure 8.** Uncertainty product,  $\Delta E \tau$ , for a pulse of ultracold argon atoms  $(p_0/m = 10 \text{ cm s}^{-1})$ : sine aperture function and  $\Delta E = \text{FWHM}$  (the solid line); sine aperture function and  $\Delta E = \sigma_E$  (the long-dashed line); rectangular aperture function with  $\Delta E = \text{FWHM}$  (the dashed line).

to one. As expected, the smoother the time window function, the higher the suppression of the sidelobes. Note that the Blackman apodized pulse is slightly more advanced that the other ones due to the faster components induced by this particular apodization.

#### 6.1. Time-energy uncertainty relation

A time–energy uncertainty relation was discussed for the shutter problem by Moshinsky, who calculated the energy distribution of a particle after closing the shutter [10]. Using *cosine* conditions with energy E and taking the overlap of the wavefunction with the free-particle eigenstates which vanish at the origin, he calculated the energy distribution when the shutter was open at time  $\tau$ ,

$$\wp(E, E', \tau) = \mathcal{N}\sqrt{E'} \frac{\sin^2[(E - E')\tau/2\hbar]}{(E - E')^2},$$
(33)

with  $\mathcal{N}$  being the normalization constant. Then it was concluded that, for some measure of the energy width [10] (see [11] for a comprehensive review of time-energy uncertainty relation),

$$\Delta E \tau \simeq \hbar.$$
 (34)

In fact, if one introduces the root of the variance as the measure of energy spreading,  $\Delta E = \sigma_E$ , such an uncertainty relation cannot be established since  $\sigma_E$  diverges. This is in consonance with the non-existence of the average displacement,  $\langle x \rangle$ , for sharply cut waves [49]. One can also calculate the energy distribution for the case of a sine aperture function and source boundary conditions, equation (28), analytically. It turns out to be slightly broadened, but the variance is now well defined as a consequence of the suppression of high-frequency sidelobes.

Alternatively, as done in [6], the FWHM can be taken as the measure of energy spread. One observes that in both cases, sudden and smooth shutter, both measures of the spread decrease with the opening time. The uncertainty product is represented versus the opening time in figure 8. Note the two regimes, first a linear growth and then saturation, separated by the characteristic time required for a classical particle to travel a de Broglie wavelength,

$$T = \frac{hm}{p_0^2}. (35)$$

#### 7. Concluding remarks

Starting with a brief review of the Moshinsky shutter problem, we have examined several one-dimensional, matter wave pulse characteristics such as the visibility of the diffraction-in-time fringes versus evolution time and temperature, or the creation of coherence by small aperture times. Moreover, a longstanding missed comparison among several initial conditions used in previous works, which differed on the reflected components in the preparation region, has been carried out. We have studied several apodizations of the aperture function, and obtained analytical expressions for the time evolution of the corresponding pulses, also in the periodic case. The effects of apodization to suppress secondary diffraction peaks and in the energy width have been discussed.

The present work is the first step towards a more ambitious objective, namely, tailoring the pulses for particular needs, including the case in which interatomic interaction is important. Applications for laser atoms, in particular, will require in general considering non-linear effects. Physically, optical shutters formed by effective potentials due to detuned lasers offer a unique opportunity, not available with mechanical shutters, to control the formation and subsequent behaviour of the pulse.

#### Acknowledgments

We thank Gastón García-Calderón for valuable comments. This work has been supported by Ministerio de Educación y Ciencia (BFM2003-01003), and UPV-EHU (00039.310-15968/2004). AC acknowledges a fellowship from the Basque Government (BF104.479).

#### Appendix A. Integrals

Consider the following integral along a contour which goes from  $-\infty$  to  $\infty$  passing above the pole at  $p_0$ ,

$$\mathcal{I} = \int_{\Gamma_{\bullet}} dp \frac{e^{-iap^2 + ibp}}{p - p_0}, \qquad a > 0.$$
(A.1)

The saddle point is at  $p_s = b/2a$ . By completing the square, one is led to introduce the variable

$$u = u(p) = \frac{1+i}{\sqrt{2}} \left( \sqrt{a}p - \frac{b}{2\sqrt{a}} \right). \tag{A.2}$$

Deforming the contour to go along the steepest descent path from the saddle, which in the *u*-plane is at the origin,

$$\mathcal{I} = e^{i\frac{b^2}{4a}} \int_{\Gamma_u} du \frac{e^{-u^2}}{u - u(p_0)},$$
(A.3)

If  $C_0$  denotes a counterclockwise circle around the pole  $u(p_0)$ , then  $\Gamma_u = (-\infty, \infty) \cup C_0$  if the pole has been crossed (Im(u) > 0) and the real line of u otherwise. We can immediately recognize this integral as a Faddeyeva function since the following equalities hold thanks to Cauchy's theorem,

$$\frac{1}{i\pi} \int_{\Gamma_{+}} du \frac{e^{-u^{2}}}{u - u(p_{0})} = \frac{1}{i\pi} \int_{\Gamma_{-}} du \frac{e^{-u^{2}}}{u - u(p_{0})} - 2e^{-[u(p_{0})]^{2}}$$
$$= w[u(p_{0})] - 2e^{-[u(p_{0})]^{2}} = -w[-u(p_{0})],$$

where  $\Gamma_+$  and  $\Gamma_-$  go from  $-\infty$  to  $\infty$  passing above and below the pole, respectively. One concludes that

$$\mathcal{I} = -i\pi e^{i\frac{b^2}{4a}} w[-u(p_0)]. \tag{A.4}$$

#### Appendix B. sine initial conditions

After opening the shutter and closing it at time  $\tau$ , the wavefunction for a reflecting shutter,  $\mathcal{R} = -1$ , is given by

$$\psi_{p,\tau}^{(-1)}(x,t) = \psi_{p,\tau}^{(0)}(x,t) - \psi_{-p,\tau}^{(0)}(x,t),$$

which is a difference of w-functions.

Since, using equations (12) and (13),

$$\begin{split} \psi_{p,\tau}^{(0)}(x,t) &= \frac{1}{2\pi} \int_{-\infty}^{\infty} \mathrm{d}p' p' \, \mathrm{e}^{-\mathrm{i} \frac{p'^2 \Delta t}{2m\hbar}} \sin(p'x/\hbar) \\ &\times \left\{ \frac{w[-u_0(p,\tau)]}{p'^2 - p^2} - \frac{w[-u_0(p',\tau)]}{2p'(p'-p)} - \frac{w[-u_0(-p',\tau)]}{2p'(p'+p)} \right\}, \end{split}$$

the wavefunction can be written as

$$\begin{split} \psi_{p,\tau}^{(-1)}(x,t) &= \frac{\mathrm{i}}{8\pi} \int_{-\infty}^{\infty} \mathrm{d}p' \, \mathrm{e}^{-\mathrm{i}\frac{p'^2\Delta t}{2m\hbar}} (\mathrm{e}^{\mathrm{i}p'x/\hbar} - \mathrm{e}^{-\mathrm{i}p'x/\hbar}) \\ &\times \left\{ \frac{w[u_0(p',\tau)] - w[-u_0(p',\tau)] - w[-u_0(p,\tau)] + w[u_0(p,\tau)]}{p' + p} \right. \\ &+ \frac{w[-u_0(p',\tau)] - w[u_0(p',\tau)] - w[-u_0(p,\tau)] + w[u_0(p,\tau)]}{p' - p} \right\}. \end{split}$$

Using the symmetry under  $p' \rightarrow -p'$  the previous expression is simplified to

$$\begin{split} \langle x | \psi_{p,\tau}^{(-1)}(t) \rangle &= \frac{\mathrm{i}}{4\pi} \int_{-\infty}^{\infty} \mathrm{d}p' \, \mathrm{e}^{-\mathrm{i} \frac{p'^2 \Delta t}{2m\hbar} + \mathrm{i}p'x/\hbar} \\ &\times \left\{ \frac{w[u_0(p',\tau)] - w[-u_0(p',\tau)] - w[-u_0(p,\tau)] + w[u_0(p,\tau)]}{p' + p} \right. \\ &+ \frac{w[-u_0(p',\tau)] - w[u_0(p',\tau)] - w[-u_0(p,\tau)] + w[u_0(p,\tau)]}{p' - p} \right\}, \end{split}$$

where the relation

with

$$w(z) + w(-z) = 2e^{-z^2}$$
(B.1)

can be applied leading to

$$\begin{split} \psi_{p,\tau}^{(-1)}(x,t) &= \frac{-\mathrm{i}}{2\pi} \int_{-\infty}^{\infty} \mathrm{d}p' \, \mathrm{e}^{-\mathrm{i} \frac{p'^2 \Delta t}{2m\hbar} + \mathrm{i}p'x/\hbar} \\ &\times \left\{ \mathrm{e}^{-\mathrm{i} \frac{p^2 \tau}{2m\hbar}} - w[u_0(p,\tau)] - \mathrm{e}^{-\mathrm{i} \frac{p'^2 \tau}{2m\hbar}} \right\} \left( \frac{1}{p'+p} + \frac{1}{p'-p} \right) + \mathcal{Y}, \end{split} \tag{B.2}$$

 $\mathcal{Y} = -\frac{\mathrm{i}}{2\pi} \int_{-\infty}^{\infty} \mathrm{d}p' \, \mathrm{e}^{-\mathrm{i}\frac{p'^2 \Delta t}{2m\hbar} + \mathrm{i}p'x/\hbar} \left\{ \frac{w[u_0(p',\tau)]}{p'-p} + \frac{w[-u_0(p',\tau)]}{p'+p} \right\}.$ 

The resulting integrals, but for the term  $\mathcal{Y}$ , are of the form solved in appendix A. The final result is (14).

#### Appendix C. cosine initial conditions

The solution to the Moshinsky shutter with cosine initial conditions,  $\mathcal{R} = 1$ ,

$$\psi_p^{(1)}(x,t) = \frac{e^{\frac{imx^2}{2t\hbar}}}{2} \{ w[-u(p,t)] + w[-u(-p,t)] \}, \tag{C.1}$$

is immediately computed from (1). The same result is obtained using the source boundary conditions of (5) and following the steps leading to (25).

In fact the same agreement can be extended to finite opening times  $\tau$ . The procedure to obtain  $\psi_{p_0,\tau}^{(1)}(x,t)$  is very much the same as for the *sine* case. Using

$$\psi_{p,\tau}^{(1)}(x,t) = \psi_{p,\tau}^{(0)}(x,t) + \psi_{-p,\tau}^{(0)}(x,t),$$

the expressions for the  $\psi_{\pm p,\tau}^{(0)}(t)$  in (B.1), the identity in (B.1), and  $t=\tau+\Delta t$ , one finds that

$$\psi_{p,\tau}^{(1)}(x,t) = \frac{\mathrm{i}}{4\pi} \int_{-\infty}^{\infty} \mathrm{d}p' \Big( \mathrm{e}^{-\mathrm{i}\frac{p'^2t}{2m\hbar}} - \mathrm{e}^{-\mathrm{i}\frac{p'^2}{2m\hbar}} \, \mathrm{e}^{-\mathrm{i}\frac{p'^2\Delta t}{2m\hbar}} \Big) (\mathrm{e}^{\mathrm{i}p'x/\hbar} - \mathrm{e}^{-\mathrm{i}p'x/\hbar}) \left( \frac{1}{p'+p} + \frac{1}{p'-p} \right).$$

Due to the symmetry under  $p' \to -p'$  the term with  $-e^{-ip'x/\hbar}$  is equal to that with  $e^{ip'x/\hbar}$  and the resulting integral can be carried out by completing the square and deforming the contour of integration in the complex p-plane as described in appendix A, so new Faddeyeva functions can be identified. This leads to the same expression found in (26).

#### References

- [1] Moshinsky M 1952 Phys. Rev. 88 625
- [2] Kleber M 1994 Phys. Rep. 236 331
- [3] Hils T, Felber J, Gähler R, Gläser W, Golub R, Habicht K and Wille P 1998 Phys. Rev. A 58 4784
- [4] Steane A, Szriftgiser P, Desbiolles P and Dalibard J 1995 Phys. Rev. Lett. 74 4972
- [5] Arndt M, Szriftgiser P, Dalibard J and Steane A M 1996 Phys. Rev. A 53 3369
- [6] Szriftgiser P, Guéry-Odelin D, Arndt M and Dalibar J 2003 *Phys. Rev. Lett.* 77 4
- [7] Lindner F et al 2005 Preprint quant-ph/0503165
- [8] Schneble D, Hasuo M, Anker T, Pfau T and Mlynek J 2003 J. Opt. Soc. Am. B 20 648
- [9] Bernet S, Abfalterer R, Keller C, Schmiedmayer J and Zelinger A 1998 J. Opt. Soc. Am. B 15 2817
- [10] Moshinsky M 1976 Am. J. Phys. 44 1037
- [11] Busch P 2002 Time in Quantum Mechanics ed J G Muga, R Sala and I Egusquiza (Berlin: Springer) chapter 3
- [12] Mánko V, Moshinsky M and Sharma A 1999 Solid State Commun. 94 979
- [13] García-Calderón G, Rubio A and Villavicencio J 1999 Phys. Rev. A 59 1758
- [14] Delgado F, Muga J G, Ruschhaupt A, García-Calderón G and Villavicencio J 2003 Phys. Rev. A 68 032101
- [15] Moshinsky M and Schuch D 2001 J. Phys. A: Math. Gen. 34 4217
- [16] Delgado F, Muga J G and Ruschhaupt A 2004 Phys. Rev. A 69 022106
- [17] García-Calderón G, Villavicencio J and Yamada N 2003 Phys. Rev. A 67 052106
- [18] Scheitler G and Kleber M 1988 Z. Phys. D **9** 267
- [19] Gerasimov A S and Kazarnovskii M V 1976 Sov. Phys.—JETP 44 892
- [20] Godoy S 2002 Phys. Rev. A 65 042111
- [21] Brouard M and Muga J G 1996 Phys. Rev. A 54 3055
- [22] García-Calderón G and Rubio A 1997 Phys. Rev. A 55 3361
- [23] García-Calderón G and Villavicencio J 2001 Phys. Rev. A 64 012107
- [24] García-Calderón G, Villavicencio J, Delgado F and Muga J G 2002 Phys. Rev. A 66 042119
- [25] Stevens K W H 1980 Eur. J. Phys. 1 98 Stevens K W H 1983 J. Phys. C: Solid State Phys. 16 3649
- [26] Teranishi N, Kriman A M and Ferry D K 1987 Superlatt. Microstruct. 3 509
- [27] Jauho A P and Jonson M 1989 Superlatt. Microstruct. 6 303
- [28] Delgado F, Cruz H and Muga J G 2002 J. Phys. A: Math. Gen. 35 10377
- [29] Delgado F, Muga J G, Austing D G and García-Calderón G 2005 J. Appl. Phys. 97 013705
- [30] Gähler R and Golub R 1984 Z. Phys. B **56** 5

- [31] Felber J, Gähler R and Golub R 1988 Physica B 151 135
- [32] Felber J, Müller G, Gähler R and Golub R 1990 Physica B 162 191
- [33] Brukner C and Zeilinger A 1997 Phys. Rev. A 56 3804
- [34] Ranfangi A, Mugnai D, Fabeni P and Pazzi P 1990 Phys. Scr. 42 508
- [35] Ranfangi A, Mugnai D and Agresti A 1991 Phys. Lett. A 158 161
- [36] Moretti P 1992 Phys. Scr. 45 18
- [37] Büttiker M and Thomas H 1998 Superlatt. Microstruct. 23 781
- [38] Muga J G and Büttiker M 2000 Phys. Rev. A 62 023808
- [39] Moy G M, Hope J J and Davage C M 1997 Phys. Rev. A 55 3631
- [40] Hagley E W, Deng L, Kozuma M, Wen J, Helmerson K, Rolston S L and Phillips W D 1999 Science 283 1706
- [41] Moshinsky M and Sadurní E 2005 Symmetry Integrability Geom.: Methods Appl. 1 003
- [42] Faddeyeva V N and Terentev N M 1961 Mathematical Tables: Tables of the Values of the Function w(z) for Complex Argument (New York: Pergamon)
- [43] Abramowitz A and Stegun I A 1965 Handbook of Mathematical Functions (New York: Dover)
- [44] Stevens K W H 1984 J. Phys. C: Solid State Phys. 17 5735
- [45] Metcalf H J and van der Straten P 1999 Laser Cooling and Trapping (New York: Springer)
- [46] Ramsey N F 1956 Molecular Beams (London: Oxford)
- [47] Baute A D, Egusquiza I L and Muga J G 2001 J. Phys. A: Math. Gen. 34 4289
- [48] Fowles G R 1968 Introduction to Modern Optics (New York: Dover)
- [49] Marchewka A and Schuss Z 2005 Preprint quant-ph/0504105
- [50] Clairon A, Laurent P, Nadir A, Drewsen M, Grison D, Lounis B and Salomon C 1992 EFTF: Proc. 6th European Frequency and Time Forum