

Úvod do terénní zoologie bezobratlých

Stano Pekár

Arachnofauna



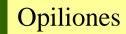
Pseudoscorpiones



Araneae



Acari




Habitat


	Araneae	Opiliones	Acari	Pseudoscorpiones
soil				
litter				
epigeon				
vegetation				
s hrubs				
trees				
air				
water				
cave				
building				

present
absent

Literature



Southwood R. & Henderson P.A. (2000). Ecological Methods. Blackwell.



Dykyjová D. a kol. (1989). Metody studia ekosystémů. Academia.

Figure 3 mpling

Population sampling

Study:

- extensive large area will be sampled once \rightarrow faunistic survey
- intensive repeated observation of area \rightarrow ecological survey

Timing of sampling:

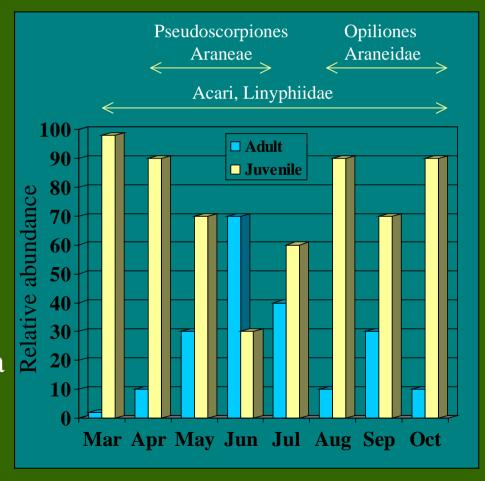
depends on phenology

Size of sampled area:

• large for rare, small for abundant species

Population estimates:


- absolute density per unit area
- relative catch per unit time



Relative methods

Hand sampling

- to sample arachnids under stones, from cracks, on bark, on rocks, in caves, on walls
- using pooter (aspirator), brush, pincer, tube or a suction gun



Catch per unit effort

- observation of a spider
- used for conspicuous (large) species, webs, retreats, eggsacs











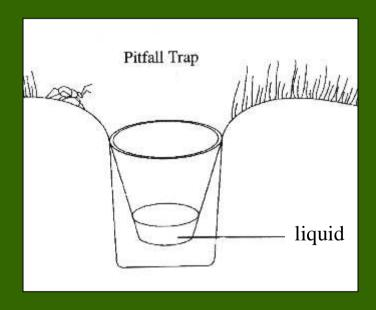
Aerial sampling

- to sample ballooning individuals (aeroplankton)
- using special sucking aerial traps: Johnson-Taylor, rotary trap
- segregate capture in time



Pitfall sampling

- to sample arachnids mobile upon epigeon
- using pitfall traps consisting of a jar with a cover
- filled with salt water, 4% formaldehyde, ethyleneglycol + detergent






- traps collect continuously
- cheap, low effort
- activity depends on sex, circadian activity, weather, reproduction, dispersal
- arranged in a grid or in a row
- with exclusion barriers
- diameter of the trap selects captured individuals
- efficiency 0-40 %
- with timing device





Shelter sampling

- to sample individuals on tree trunks during overwintering
- using corrugated paper bands



Absolute methods

Sweeping

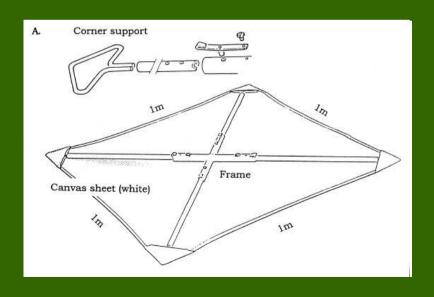
- to sample arachnids on low vegetation
- using round sweeping net



Beating

- to sample arachnids on tree crowns and bushes
- using beating tray and rubber/wooden stick or shaking by hand
- colour of the cloth should be light
- in the bottom with a container
- not used after rain, during fruit maturation or leaf falling





Chemical knock-down

- to sample arachnids on tall tree crowns and bushes
- using sprayer (mist-blower) with a pyrethrin insecticide
- sheet of cloth spread below tree



Suction sampling


- to sample arachnids in epigeon, on plants and on branches
- using D-VAC garden blower with a net
- efficiency 50-70%, ineffective for mobile species
- not used on wet soil, tall (> 15 cm) and dense (grassland) vegetation





Photoeclectors

- to sample arachnids from low vegetation
- muslim-covered tent




Dry sieving

- to sample arachnids in litter
- using a sieve and a cloth or tray



Berlese-Tullgren funnel

- to sample arachnids from soil, litter, moss
- using funnel extraction



Specimen transport

Dead specimens

- put in ependorf tubes, plastic tubes, filled with ethanol
- live are put in plastic tubes with piece of grass, leaf, moistened cloth with rubber or foam stop

Labelling

- labelled using permanent ink-pen
- use pencil on labels of tubes with ethanol

Transport

- in the plane, bus, car, train
- put in plastic bag to keep humidity and at cold place

Storage

Labels


- locality, GPS coordinates, habitat, date, hour (?), collector (leg.), identified (det.)
- print on cardboard paper using inkjet printer or write with a pencil or black-ink

Database

• Excel, Access, faunistic software (Fauna 2000)

Identification

Klíč zviřeny ČSSR IV





Storage

- individually or together into glass tubes
- tubes are put in a jar with a lid with rubber and filled with denaturated or pure 70-90% ethanol



Laboratory rearing

Laboratory rearing

- singly in tubes with a layer of Paris of plaster
- labelled on outside with permanent ink-pen
- moistened regularly (3-5 days) with drops of water
- foam rubber stop or pierced plastic plug
- fed with prey in regular intervals
- kept clean (without prey remnants) to avoid attack by fungi and parasitic mites



Chambers

Physical conditions

- Humidity difficult to control
- Temperature constant between -10 and 40 $^{\circ}\text{C}$
- Light regime light:darkness long day 16:8, short day 10:14

