# 'Omics discussion in Nature

http://www.nature.com/news/big-biologythe-omes-puzzle-1.12484?WT.ec\_id=NATURE-20130228

# SYLICA 2013 Bowater lectures

# Synthetic Biology & Nanotechnology: Tomorrow's Molecular Biology?

# **Bowater Lectures in Brno, Feb. 2013**

4 lectures on linked topics will be delivered during the coming week:

- Contemporary DNA Sequencing Technologies 26/2/2013 @ 10:00
- Using 'Omic Technologies to Investigate Gene Function – 26/2/2013 @ 14:00
- Biophysical Methods to Study Molecular Interactions - 27/2/2013 @ 10:00
- Synthetic Biology & Nanotechnology: Tomorrow's Molecular Biology? – 28/2/2013 @ 10:00

# Nanotechnology & Synthetic Biology

- Presentation will discuss two overlapping topics:
   Nanotechnology
  - Synthetic Biology (incorporating metabolic engineering and protein engineering)
- These are emerging disciplines, covering vast areas of science – not just biology!
- Here it is only possible to introduce the topics and provide some brief discussion of specific examples

• To ensure that we are all clear where the discussion should start, it is useful to include some definitions....

# Nanotechnology

- Nanotechnology....
  - Literally defined as: Technology that is useful on the nanoscale – 1-100 nm (atom scale = 0.1 nm)
  - For biologists, this is more usefully defined as: manipulation of biological molecules/structures to produce useful materials or devices
- Biological molecules used in such technology must be stable for their required use e.g. uses of proteins will provide different opportunities to nucleic acids
- Requires collaboration of molecular biologists with experts in quantum physics, organic chemistry, surface science, computer science....etc.

# **Synthetic Biology**

The combination of engineering with biology to engineer living things to create novel: Fuels, Medicines , and Materials

The overall aims are to solve the Grand Challenges of the 21<sup>st</sup> Century

Explanation on Youtube: http://www.youtube.com/wat ch?v=rD5uNAMbDaQ

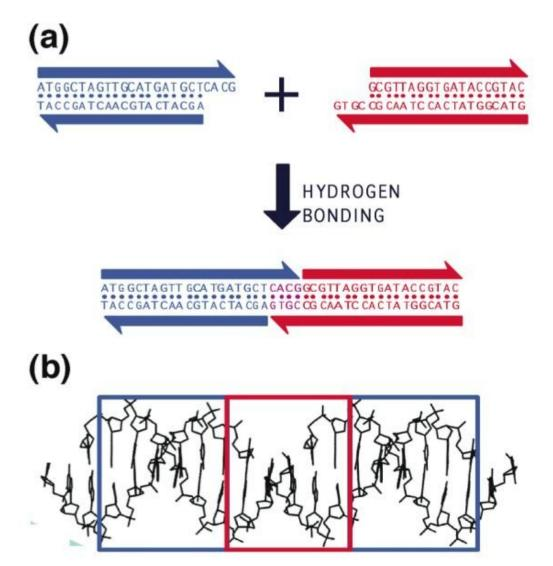




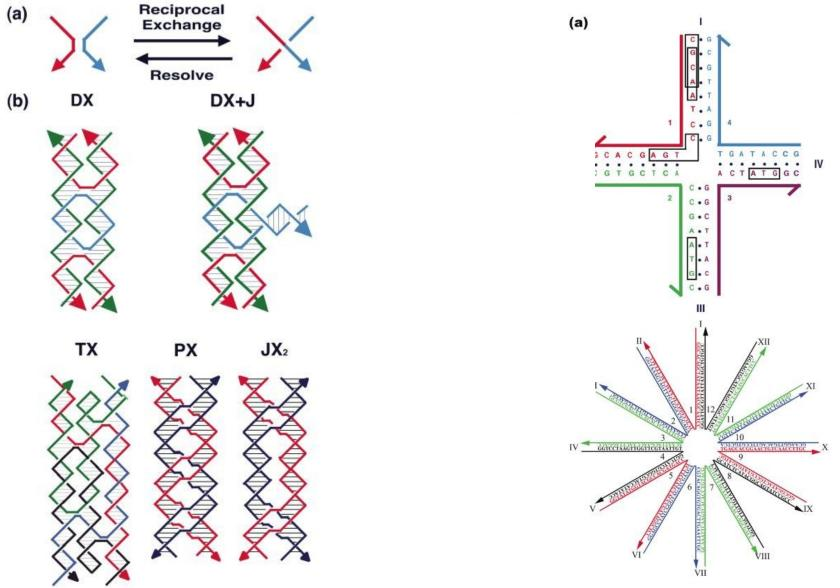
# **DNA Nanotechnology**

- DNA is appropriate for nanotechnological methods for several reasons:
  - It is a (relatively) stable chemical, which exists in different forms (nucleotides, nucleic acids)
  - >As a polymer it can form very long molecules
  - >It has a well defined, repetitive structure
  - "Rules" for determining the structure are simple and well-understood
  - Within the molecule many atoms are available to form useful interactions/modifications

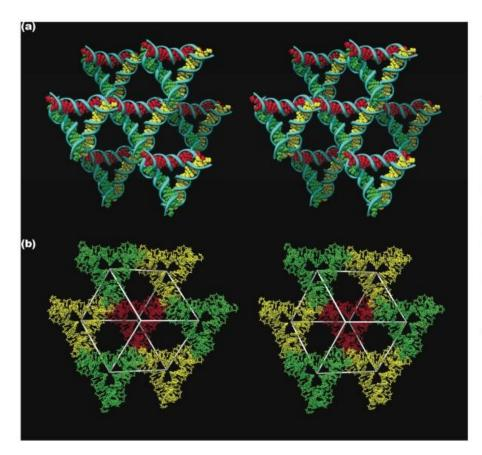
- During the 1980's, studies of DNA highlighted that complex structures could be formed
- Since these structures are stabilised by base pairs in the molecule, it became clear that the complex structures could be created using carefully-designed DNA sequences
- Importantly, the complex structures can be built up from simpler molecules

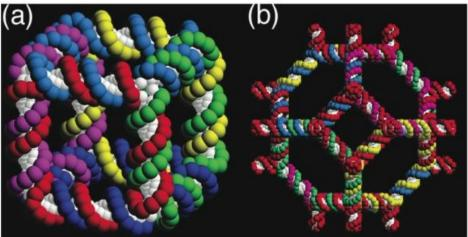


Seeman, 2010, Ann. Rev. Biochem., 79, 65-87



Seeman, 2010, Ann. Rev. Biochem., 79, 65-87





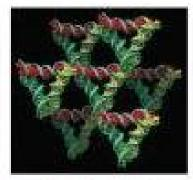
Seeman, 2010, Ann. Rev. Biochem., 79, 65-87


#### **DNA Origami: Examples**

\_ **b** 







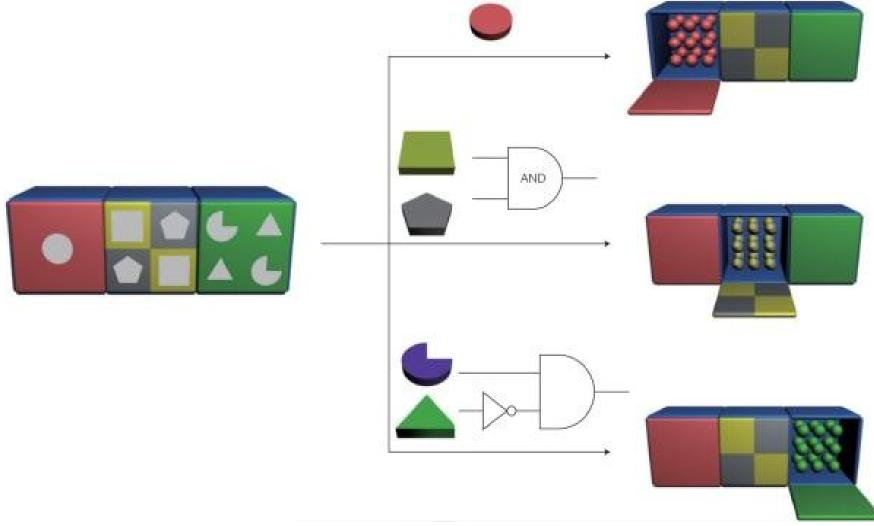


SYLICA Synthetic Biology – Bowater Feb 2013

Pinheiro *et al.*, 2011, *Nat. Nanotech.*, **6**, 763-772

# **Applications of DNA Nanotechnology**

• Not just for creating beautiful pictures....



# **Synthetic Biology**

**General Definition:** 

# A) the design and construction of new biological parts, devices, and systems, and

B) the re-design of existing, natural biological systems for useful purposes.



**J. Craig Venter** 

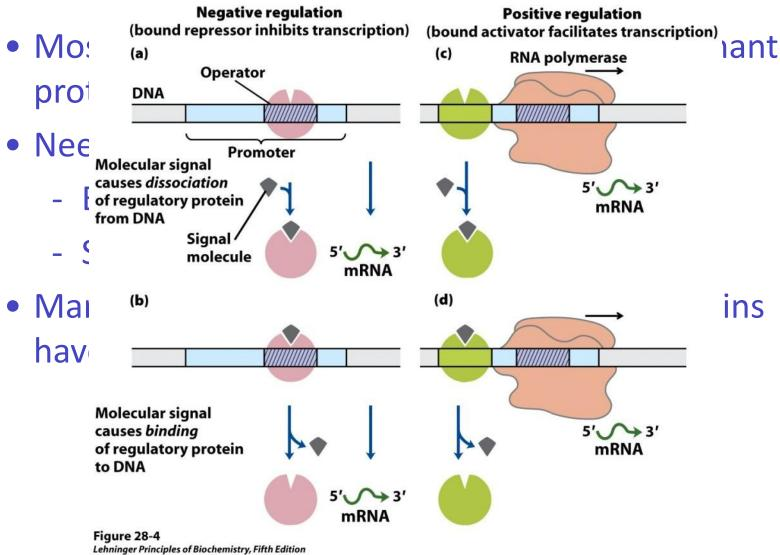


Unnumbered 9 p322 Lehninger Principles of Biochemistry, Fifth Edition © 2008 W. H. Freeman and Company

# Synthia: a Synthetic Bacterium

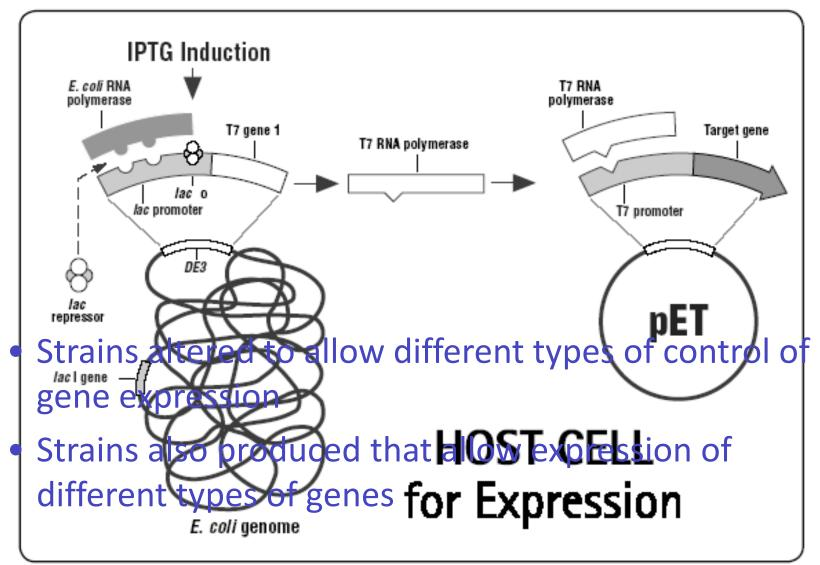
- This paper reported the design, synthesis, and assembly of the 1.08–mega–base pair *Mycoplasma mycoides* JCVI-syn1.0 genome
- The genome was chemically synthesised and transplanted into a *M. capricolum* recipient cell
- The new *M. mycoides* cells are controlled by the synthetic chromosome, which also includes "watermark" sequences, designed gene deletions and polymorphisms, and mutations acquired during the building process
- The new cells have expected phenotypic properties and are capable of continuous self-replication

### **Expression Systems**

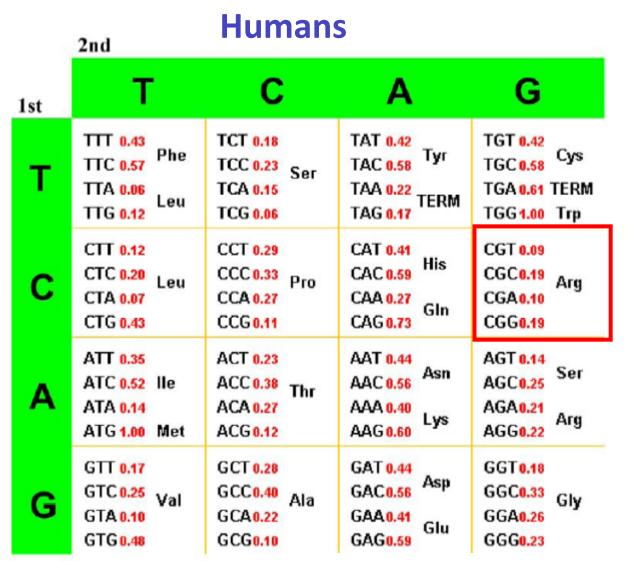


© 2008 W.H. Freeman and Company

# **Bacterial Expression Strains**



# **Codon Bias**



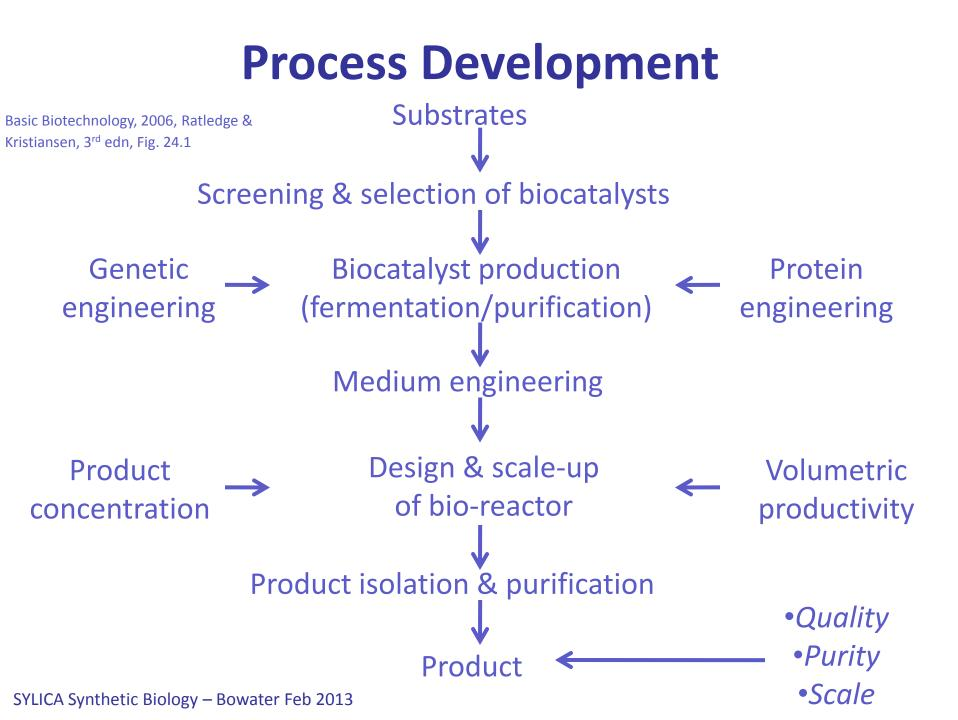
http://www.kazusa.or.jp/java/codon\_table\_java/

# **Other Expression Strains**

- *E. coli* expression systems are very powerful but sometimes have problems
- A better approach can be to try to express protein in native cell (or something similar)
  - Different types of bacteria
  - Yeast are widely used e.g. Pichia pastoris
  - Insect cells in culture
  - Mammalian cells in culture

# **Metabolic Engineering**

- Metabolic Engineering or "Biotransformations" – relates to use of biological catalysts to produce specific, desired products
- Usually enzymes, but can be whole organisms
- Industry uses this to produce food, pharmaceuticals, detergents, agricultural chemicals, etc.



# **Metabolic Engineering - Advantages**

- Use of enzymes/organisms has number of possible advantages compared to what can be achieved by chemical industry:
  - Simpler
  - Less raw materials and energy
  - Higher quality products
  - Higher yields
  - Decrease toxic wastes and wastewater
  - Lower costs and environmentally friendly??

# Compounds Produced by Commercialscale Bioprocesses

- Alcohols
- Amino acids
- Antibiotics
- Polymers
  - Starch
  - Polyurethane
- Sweeteners
- Vitamins

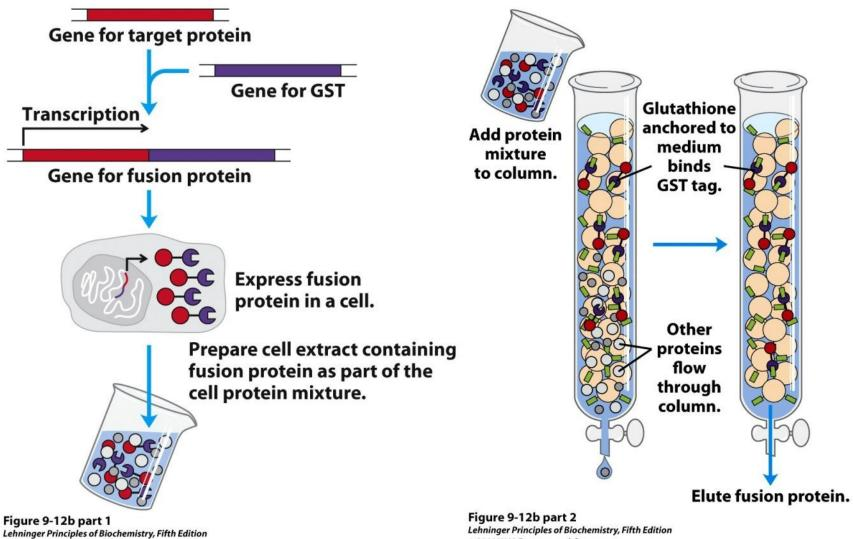
# **Prokaryotes used in Biotransformations**

- Wide range of prokaryotes used in biotransformations, including:
  - Escherichia coli: Gamma-proteobacteria; widely used in development processes, produce amino acids
  - Mycobacterium spp: Actinobacteria; various agricultural and medical compounds
  - *Rhodococcus rhodochrous*: produces acrylamide
  - Streptomyces coelicolor: Actinobacteria; antibiotics + wide range of other metabolites

# **Prokaryotes used in Biotransformations**

- A number of diverse bacteria used as models for metabolic engineering
- Microbial genome sequences have revealed many examples of 'cryptic' or 'orphan' biosynthetic gene clusters
- Have potential to direct the production of novel, structurally complex natural products
- Synthetic biology will provide new mechanisms, roles and specificities for natural product biosynthetic enzymes

# **Tagged Proteins**



© 2008 W. H. Freeman and Company

© 2008 W. H. Freeman and Company

# **Different Types of Tags**

TABLE 9–3	Commonly Used Protein Tags	
Tag protein/ peptide	Molecular mass (kDa)	lmmobilized ligand
Protein A	59	Fc portion of IgG
(His) <sub>6</sub>	0.8	Ni <sup>2+</sup>
Glutathione-S- transferase (G	26 ST)	Glutathione
Maltose-binding protein	g 41	Maltose
eta-Galactosidase	116	<i>p</i> -Aminophenyl-β- D-thiogalactoside (TPEG)
Chitin-binding domain	5.7	Chitin

 Table 9-3

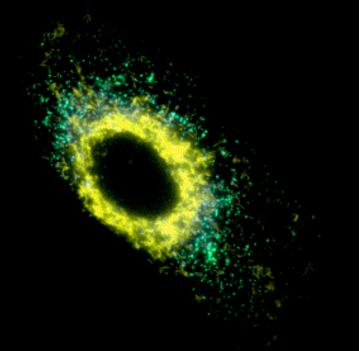
 Lehninger Principles of Biochemistry, Fifth Edition

 © 2008 W. H. Freeman and Company

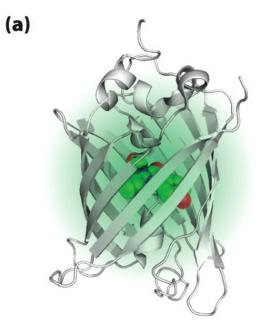
# **Fluorescently-tagged Proteins**

- Combination of molecular and cell biological studies analyse *in vivo* localisation of proteins expressed with a fluorescent "tag"
- Important that "tag" does not interfere with protein activity
- Can examine localisation of proteins containing different fluorophores

Bastiaens & Pepperkok (2000) TiBS, 25, 631-637



### **GFP–Tagged Protein Localization**



**Figure 9-16** *Lehninger Principles of Biochemistry*, Sixth Edition © 2013 W. H. Freeman and Company

# **Biotechnological Applications**



Figure 9-33 Lehninger Principles of Biochemistry, Fifth Edition © 2008 W. H. Freeman and Company SYLICA Synthetic Biology – Bowater Feb 2013

# **Medical Applications**

TABLE 9-4         Some Recombinant DNA Products in Medicine	
Product category	Examples/uses
Anticoagulants	Tissue plasminogen activator (TPA); activates plasmin, an enzyme involved in dissolving clots; effective in treating heart attack patients.
Blood factors	Factor VIII; promotes clotting; it is deficient in hemophiliacs; treatment with factor VIII produced by recombinant DNA technology eliminates infection risks associated with blood transfusions.
Colony-stimulating factors	Immune system growth factors that stimulate leukocyte production; treatment of immune deficiencies and infections.
Erythropoietin	Stimulates erythrocyte production; treatment of anemia in patients with kidney disease.
Growth factors	Stimulate differentiation and growth of various cell types; promote wound healing.
Human growth hormone	Treatment of dwarfism.
Human insulin	Treatment of diabetes.
Interferons	Interfere with viral reproduction; used to treat some cancers.
Interleukins	Activate and stimulate different classes of leukocytes; possible uses in treatment of wounds, HIV infection, cancer, and immune deficiencies.
Monoclonal antibodies	Extraordinary binding specificity is used in: diagnostic tests; targeted transport of drugs, toxins, or radioactive compounds to tumors as a cancer therapy; many other applications.
Superoxide dismutase	Prevents tissue damage from reactive oxygen species when tissues briefly deprived of O <sub>2</sub> during surgery suddenly have blood flow restored.
Vaccines	Proteins derived from viral coats are as effective in "priming" an immune system as is the killed virus more traditionally used for vaccines, and are safer; first developed was the vaccine for hepatitis B.

#### Table 9-4

Lehninger Principles of Biochemistry, Fifth Edition © 2008 W.H. Freeman and Company

# **Protein Engineering**

- In all cells proteins have:
  - Enzyme activities
  - Structural roles
- In past 50 years scientists have learned how to prepare large amounts of pure proteins
- Allows detailed *in vitro* studies
- Proteins can also be made to do useful operations both *in vitro* and in cells
- Protein engineering involves processes that modify or improve proteins

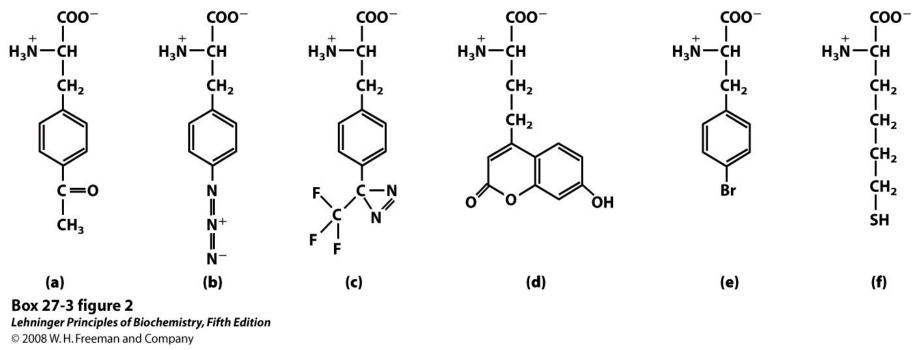
# **Improving Proteins**

- Quite dif coofor any р н₃n – сн
- Can repl; Can repl;
- Recent a SeH
   Selenocysteine
  - Selen forma
    - perox
  - Pyrro Archa

Box 27-3 Lehninger Principles of Biochemistry, Fifth Edition © 2008 W.H. Freeman and Company

oroteins COOefficient!  $H_3N - CH$ CH<sub>2</sub> eins  $CH_2$ of novel or CH<sub>2</sub>  $CH_2$ cells (e.g. сн<sub>3</sub>utathione NH oup of **Pyrrolysine** 

# **Uncommon Amino Acids**



(a) ketone; (b) azide; (c) photocrosslinker; (d) highlyfluorescent; (e) heavy atom for use in crystallography;(f) long-chain cysteine analogue

# **Tomorrow's Molecular Biology: Overview**

- Biology offers a range of molecules that can be manipulated to produce useful materials or devices
- Synthetic biology incorporates "engineering" approaches to take advantage of and improve biological systems to tackle specific problems
- Protein Engineering manipulates protein production, incorporating modifications to "improve" proteins
- Recombinant proteins can provide much information about protein function both *in vitro* and *in vivo*
- Engineered proteins have huge potentials in biotechnology and medicine
- Important ethical and moral issues to overcome

# **iGEM:** What is it?



#### A Global Synthetic Biology Competition for Undergraduate Students

# What is Involved in iGEM?

- The team (Students + Advisers) develop a Synthetic Biology Project that must be completed during the summer months
- Teams compete to win medals (Gold, Silver or Bronze) and prizes
- Genetic engineering must be perfromed within the project, following quite strict criteria
- Also must involve Human Practices (outreach) and consideration of ethical issues related to the project

# In October 2011 the UEA-JIC\_iGEM Team attended the iGEM Jamboree in Amsterdam





#### Find out what we did:

Facebook: www.facebook.com/UEAJIC.IGEN Twitter: www.twitter.com/UEAJIC\_IGEM ...'iki: http://2011.igem.org/Team:UEA-JIC Norwich



## **NRP-UEA iGEM Team 2012**



In 2012 we organised the 2<sup>nd</sup> iGEM team based on the Norwich Research Park

For info: see http://2012.igem.org/ Team:NRP-UEA-Norwich



Our team included 7 undergraduate students from BIO

We were predominantly based at the School of Biological Sciences at UEA